

List of variables

Ifo World Economic Survey

Data: 1983-Q1 2016

As of March 2016

Contents page 1-5
Description of variables page 6-168

LMU-ifo Economics & Business Data Center (EBDC)

Poschingerstr. 5 81679 München





List of variables World Economic Survey

1. Identification variables

2. Standard questions

1. Identification variables

Nr.	Name	Label	Label
1.1)	year	year	Jahr
1.2)	month	month	Monat
1.3)	id	ID-code, 8-digit: 1600xxxx	ID, 8-stellig: 1600xxxx
1.4)	fbv	survey mode	Umfragemodus
1.5)	country	country code	Land
1.6)	ig	income group	Einkommensgruppe
1.7)	noq_1	number of the questionnaire (part of the identifier)	Fragebogennummer (Teil der ID)
1.8)	noq_2	number of the questionnaire (part of the identifier)	Fragebogennummer (Teil der ID)
1.9)	affiliation	current affiliation	derzeitige Zugehörigkeit
1.10)	institution	institution	Institution
1.11)	runnum	running number	Laufende Nummer
1.12)	cweight	country weight	Gewichtung Land
1.13)	weight	expert weight	Expertengewichtung
1.14)	rt	record type	record type

2. Standard questions

Nr.	Name	Label	Label
		Edoci	Lubei
2.1)	gson	judgement, present economic situation	Einschätzung allgemeine aktuelle Wirtschaftslage
2.2)	gsop	economic situation compared to last year	Allgemeine Wirtschaftslage im Vergleich zu letztem Jahr
2.3)	gsof	economic situation end of next 6 months	Allgemeine aktuelle Wirtschaftslage ende der nächsten 6 Monate
2.4)	gscn	judgement, present economic situation	Investitionen (aktuelle Einschätzung)
2.5)	gscp	economic situation compared to last year	Investitionen (im Vergleich zu letztem Jahr)
2.6)	gscf	economic situation end of next 6 months	Investitionen (nächste 6-12 Monate)
2.7)	gspn	judgement, present economic situation	Privatkonsum (aktuelle Einschätzung)
2.8)	gspp	economic situation compared to last year	Privatkonsum (im Vergleich zu letztem Jahr)
2.9)	gspf	economic situation end of next 6 months	Privatkonsum (nächste 6-12 Monate)
2.10)	tvex	foreign trade volume export	Außenhandelsvolumen Exporte
2.11)	tvim	foreign trade volume import	Außenhandelsvolumen Importe
2.12)	tbal	trade balance	Handelsbilanz
2.13)	cprice	consumer prices	Konsumentenpreise
2.14)	infl	inflation rate	Inflationsrate
2.15)	infr	inflation rate in %	Inflationsrate in %
2.16)	irst	interest rate short-term	kurzfristige Zinsen
2.17)	irlt	interest rate long-term	langfristige Zinsen
2.18)	cuus	currencies US \$	Währungen US\$
2.19)	cude	currencies DM / Euro-DM (10/2000) / DM-Euro (1/2001-	Währungen DM / Euro-DM (10/2000) / DM-Euro (1/2001-
		-10/2001) / Euro (from 1/2002)	-10/2001) / Euro (ab 1/2002)
2.20)	cuuk	currencies UK L	Währungen UK L
2.21)	cujp	currencies YEN	Währungen YEN
2.22)	vaus	value of US \$	Wert US \$
2.23)	dspl	domestic share prices	Aktienkurse Inland
2.24)	ep01	problem government policy	Problem: Politik der Regierung
2.25)	ep02	problem insufficient demand	Problem: unzureichende Nachfrage
2.26)	ep03	problem unemployment	Problem: Arbeitslosigkeit
2.27)	ep04	problem inflation	Problem: Inflation
2.28)	ep05	problem competitiveness	Problem: Wettbewerbsfähigkeit
2.29)	ep06	problem trade barriers	Problem:: Handelsbarrieren
2.30)	ep07	problem skilled labour	Problem: ausgebildete Arbeit
2.31)	ep08	problem public deficits	Problem: öffentliches Haushaltsdefizit
2.32)	ep09	problem foreign debts	Problem: Auslandsschulden
2.33)	ep10	problem capital shortage	Problem: Kapitalmangel
2.34)	ep11	problem corruption	Problem: Karruption
2.35)	cfi1	climate foreign investors, at present	Klima Ausländische Investoren: aktuell
2.36)	cfi2	climate foreign investors, next 6 months	Klima Ausländische Investoren: nächste 6 Monate
2.37)	cfi3	climate foreign investors, at present, legal	Klima Ausländische Investoren: aktuell, gesetzlich
2.38)	cfi4	climate foreign investors, at present, regul	Klima Ausländische Investoren: aktuell, polititsch
2.39)	cfi5	climate foreign investors, next 6 months, legal	Klima Ausländische Investoren: nächste 6 Monate, gesetzlich
2.40)	cfi6	climate foreign investors, next 6 months, political	Klima Ausländische Investoren: nächste 6 Monate, politisch
2.41)	imep	important measures of economic policy	Wichtige Maßnahmen der Wirtschaftspolitik
2.42)	cstrcred	constraint on supply of bank credit to firms	Eingeschränkte Bankenkredite an Firmen
2.43)	gdpn	growth of GDP (%) (with decimal points)	BIP-Wachstum (%) (mit Dezimalpunkt)
2.44)	gdpf	expected growth of real GDP	Erwartetes Wachstum des realen BIP
2.44)	gdpfpct	· · · · ·	Erwartete Wachstum des realen GDP
2.46)		expected growth rate of real GDP	
2.40)	gson_vas click1	VAS present situation	Aktuelle Situation
-	gsof_vas	clicks gson_vas	Klicks gson_vas
2.44)	click2	VAS expectations	Erwartungen
2.49)		clicks gsof_vas	Klicks gsof_vas
2.50)	gson_vasb	VAS present situation (test)	Aktuelle Situation (Test)
2.51)	click1b	clicks gson_vasb (test)	Klicks gson_vas (Test)
2.52)	gsof_vasb	VAS expectations (test)	Erwartungen (Test)
2.53) 2.54)	click2b infm	clicks gsof_vasb (test)	Klicks gsof_vas (Test)
	1111111	expected inflation medium term	Erwartete mittelfristige Inflation

3. Special questions

Nr.	Name	Label	Label
3.1)	rq_1	default treatment question 1	Behandlung bei Zahlungsunfähigkeit Frage 1
3.2)	rq_2	default treatment question 2	Behandlung bei Zahlungsunfähigkeit Frage 2
3.3)	rq_3	default treatment question 3	Behandlung bei Zahlungsunfähigkeit Frage 3
3.4)	rq_4	default treatment question 4	Behandlung bei Zahlungsunfähigkeit Frage 4
3.5)	rq_5	default treatment question 5	Behandlung bei Zahlungsunfähigkeit Frage 5

2.6	ra 6		
3.6)	rq_6	default treatment question 6	Behandlung bei Zahlungsunfähigkeit Frage 6
3.7)	rq_7	default treatment question 7	Behandlung bei Zahlungsunfähigkeit Frage 7
3.8)	rq_8	default treatment question 8	Behandlung bei Zahlungsunfähigkeit Frage 8
3.9)	rq_9	default treatment question 9	Behandlung bei Zahlungsunfähigkeit Frage 9
3.10)	sq_198503_1	gdp growth 10 years	BIP Wachstum 10 Jahre
3.11)	sq_198503_2	gdp growth 10 years influence: public capital expenditures	Einfluss BIP Wachstum 10 Jahre: öffentliche Kapitalausgaben
3.12)	sq_198503_3	gdp growth 10 years influence: private capital expenditures	Einfluss BIP Wachstum 10 Jahre: private Kapitalausgaben
3.13)	sq_198503_4	gdp growth 10 years influence: private consumption	Einfluss BIP Wachstum 10 Jahre: privater Konsum
3.14)	sq 198503 5	gdp growth 10 years influence: exports	Einfluss BIP Wachstum 10 Jahre: Exporte
3.15)	sq_198503_6	gdp growth 10 years influence: supply of skilled labour	Einfluss BIP Wachstum 10 Jahre: Angebot an qualifizierter Arbeit
3.16)	sq_198503_7	gdp growth 10 years influence: costs of production	Einfluss BIP Wachstum 10 Jahre: Produktionskosten
3.10)	sq_198503_8		
-		gdp growth 10 years influence: technical progress	Einfluss BIP Wachstum 10 Jahre: Technischer Fortschritt
3.18)	sq_198503_9	gdp growth 10 years influence: natural resources	Einfluss BIP Wachstum 10 Jahre: Natürliche Ressourcen
3.19)	sq_198503_10	gdp growth 10 years influence: environmental problems	Einfluss BIP Wachstum 10 Jahre: Umweltprobleme
3.20)	sq_198503_11	gdp growth 10 years influence: political stability	Einfluss BIP Wachstum 10 Jahre: Politische Stabilität
3.21)	sq_199004_1	competitiveness due to eastern liberalization	Wettbewerbsfähigkeit durch Ost-liberalisierung
3.22)	sq_199004_2	increased competitiveness: foreign investments	Gesteigerte Wettbewerbsfähigkeit: Auslandsinvestitionen
3.23)	sq_199004_3	increased competitiveness: liberalization at home	Gesteigerte Wettbewerbsfähigkeit: Inländische liberalisierung
3.24)	sq 199004 4	increased competitiveness: foreign demand	Gesteigerte Wettbewerbsfähigkeit: Auslandsnachfrage
3.25)	sq 199004 5	decreased competitiveness, competition from: East Germany	Gesunkene Wettbewerbsfähigkeit, Wettbewerb aus: Ostdeutschland
	sq_199004_6		-
3.26)	-	decreased competitiveness, competition from: Hungary	Gesunkene Wettbewerbsfähigkeit, Wettbewerb aus: Ungarn
3.27)	sq_199004_7	decreased competitiveness, competition from: Poland	Gesunkene Wettbewerbsfähigkeit, Wettbewerb aus: Polen
3.28)	sq_199004_8	decreased competitiveness, competition from: Romania	Gesunkene Wettbewerbsfähigkeit, Wettbewerb aus: Rumänien
3.29)	sq_199004_9	decreased competitiveness, competition from: Bulgaria	Gesunkene Wettbewerbsfähigkeit, Wettbewerb aus: Bulgarien
3.30)	sq_199004_10	decreased competitiveness, competition from: CSSR	Gesunkene Wettbewerbsfähigkeit, Wettbewerb aus: CSSR
3.31)	sq_199004_11	decreased competitiveness, competition from: USSR	Gesunkene Wettbewerbsfähigkeit, Wettbewerb aus: der UdSSR
3.32)	sq_199004_12	capital inflow due to eastern liberalization	Kapitalzufluss durch Ost-liberalisierung
3.33)	sq_199004_13	economy due to eastern liberalization	Wirtschaft durch Ost-liberalisierung
		foreign investment due to eastern liberalization: mainly Eastern	·
3.34)	sq_199004_14	Germany	Auslandsinvestitionen durch Ost-liberalisierung: v.A. Ostdeutschland
2.25	cg 100004 15		Auslandsinvestitionen durch Ost-liberalisierung: v.A. Ungarn
3.35)	sq_199004_15	foreign investment due to eastern liberalization: mainly Hungary	Auslandsinvestitionen durch Ost-liberalisierung: v.A. Polen
3.36)	sq_199004_16	foreign investment due to eastern liberalization: mainly Poland	-
3.37)	sq_199004_17	foreign investment due to eastern liberalization: mainly Romania	Auslandsinvestitionen durch Ost-liberalisierung: v.A. Rumänien
3.38)	sq_199004_18	foreign investment due to eastern liberalization: mainly Bulgaria	Auslandsinvestitionen durch Ost-liberalisierung: v.A. Bulgarien
3.39)	sq_199004_19	foreign investment due to eastern liberalization: mainly CSSR	Auslandsinvestitionen durch Ost-liberalisierung: v.A. CSSR
3.40)	sq_199004_20	foreign investment due to eastern liberalization: mainly USSR	Auslandsinvestitionen durch Ost-liberalisierung: v.A. UdSSR
3.41)	sq_199004_21	foreign investment due to eastern liberalization: no answer possible	Auslandsinvestitionen durch Ost-liberalisierung: keine Antwort möglich
3.42)	sq_199010_1	oil price below 20 US\$	Ölpreis unter 20 US\$
3.43)	sq_199010_2	oil price between 20 and 25 US\$	Ölpreis zwischen 20 und 25 US\$
3.44)	sq_199010_3	oil price between 26 and 30 US\$	Ölpreis zwischen 26 und 30 US\$
3.45)	sq_199010_4	oil price above 30 US\$	Ölpreis über 30 US\$
	sq_199010_5	·	•
3.46)		impact of gulf crisis on economic growth	Einfluss der Golfkrise auf das Wirtschaftswachstum
3.47)	sq_199010_6	impact of gulf crisis on private investment	Einfluss der Golfkrise auf private Investitionen
3.48)	sq_199010_7	impact of gulf crisis on employment opportunities	Einfluss der Golfkrise auf Arbeitsmöglichkeiten
3.49)	sq_199010_8	impact of gulf crisis on private sector profits	Einfluss der Golfkrise auf Gewinne im Privatsektor
3.50)	sq_199010_9	impact of gulf crisis on inflation rate	Einfluss der Golfkrise auf die Inflationsrate
3.51)	sq_199010_10	impact of gulf crisis on interest rates	Einfluss der Golfkrise auf Zinsen
3.52)	sq_199010_11	impact of gulf crisis on public finance	Einfluss der Golfkrise auf öffentliche Finanzen
3.53)	sq_199010_12	impact of gulf crisis on trade balance	Einfluss der Golfkrise auf die Handelsbilanz
			5-Jahres Beurteilung: Großes Welthandelswachstum durch recht offene Märkte
3.54) 3.55)	sq_199101_1 sq_199101_2	5 year assessment: high growth of world trade by fairly open markets 5 year assessment: increasing protectionism of USA	5-Jahres Beurteilung: Steigender Protektionismus der USA
/	- 1	5 / car accessment more as make proceed on the more as a second more as a	
3.56)	sq_199101_3	5 year assessment: increasing protectionism of European community	5-Jahres Beurteilung: Steigender Protektionismus der EG
3.57)	sq_199101_4	5 year assessment: increasing protectionism of Japan	5-Jahres Beurteilung: Steigender Protektionismus von Japan
3.58)	sq_199101_5	5 year assessment: increasing protectionism of supur	5-Jahres Beurteilung: Steigender Protektionismus dieser Region
3.59)	sq_199101_6	5 year assessment: negative impact due to protectionism	5-Jahres Beurteilung: Negative Auswirkungen durch Protektionismus
3.60)	sq_199101_7	5 year assessment: more intensive integration of trade and investment	E Jahros Pourtoilung: Intensivere Integration von Handel und Investitionen
3.00)		3 year assessment. More intensive integration of trade and investment	5-Jahres Beurteilung: Bessere Integration dieser region in den Welthandel
3.61)	sq_199101_8	5 year assessment: better integration of this region into world trade	Sames beartening, bessere integration dieser region in den weithdilder
3.62)	sq_199101_9	5 year assessment: emergence of tri-polar world	5-Jahres Beurteilung: Entstehung einer tripolaren Welt
3.63)	sq_199204_1	European currency facilitates capital movements	Europäische Währung erleichtert Kapitalfluss
3.64)	sq_199204_2	European currency reduces relative importance of US\$	Europäische Währung reduziert die relative Bedeutung des US\$
3.65)	sq_199204_3	European currency facilitates international trade	Europäische Währung erleichtert internationalen Handel
	_		
3.66)	sq_199204_4	European currency facilitates tourism and personal movement	Europäische Währung erleichtert Turismus und persönliche Beweglichkeit
3.67)	sq_199204_5	European currency has other effects	Europäische Währung hat andere Effekte
3.68)	sq_199204_6	EMU will stimulate trade	EMU regt Handel an
3.69)	sq_199204_7	EMU will lead to more protectionism	EMU führt zu mehr Protektionismus
3.70)	sq_199204_8	EMU will stimulate world trade	EMU regt Welthandel an
3.71)	sq 199204 9	EMU will not impact foreign trade volumes	EMUS wird Auslandshandelsvolumina nicht beeinflussen
3.71)	sq_199204_10	impact Maastricht convention 10 years	Einfluss Maastricht Konvention 10 Jahre
	sq_199204_10	·	
3.73)		obstacles to EMU: inflation rates	EMU Hindernisse: Inflationsraten
3.74)	sq_199204_12	obstacles to EMU: budget deficit	EMU Hindernisse: Haushaltsdefizit
3.75)	sq_199204_13	obstacles to EMU: high unemployment	EMU Hindernisse: Hohe Arbeitslosigkeit
3.76)	sq_199204_14	obstacles to EMU: income level	EMU Hindernisse: Einkommensniveau
3.76b)	sq_199204_14b	obstacles to EMU: inflation rates	EMU Hindernisse: Inflationsraten
3.77)	sq_199204_15	EMU impact: inflation	EMU Einfluss: Inflation
3.78)	sq_199204_16	EMU impact: trade with EC members	EMU Einfluss: Handel mit EG Mitgliedern
3.79)	sq_199204_17	EMU impact: trade with non-EC countries	EMU Einfluss: Handel mit nicht-EG Ländern
3.80)	sq_199204_18	EMU impact: foreign ivestment	EMU Einfluss: Auslandsinvestitionen
3.81)	sq_199204_19	EMU impact: economic growth	EMU Einfluss: Wirtschaftswachstum
3.82)	sq_199804_1	Asian crisis impact: domestic price competition	Einfluss Asienkrise: Inländischer Preiswettbewerb
3.83)	sq_199804_2	Asian crisis impact: export market price competititon	Einfluss Asienkrise: Exportmarkt Preiswettbewerb
3.84)	sq_199804_3	Asian crisis impact: reduced domestic profit margins	Einfluss Asienkrise: verkleinerte inländische Gewinnspannen
3.85)	sq_199804_4	Asian crisis impact: reduced profit margins in export markets	Einfluss Asienkrise: verkleinerte Gewinnspannen in Exportmärkten
3.86)	sq_199804_5	Asian crisis impact: dampened economic growth	Einfluss Asienkrise: gedämpftes Wirtschaftswachstum
3.87)	sq_199804_6	expected gdp growth without asian crisis	Erwartetes BIP Wachstum ohne Asienkrise
	sq_199807_1	chances euro is important reserve currency for central banks	Wahrscheinlichkeit, dass der Euro wichtige Reserve für Zentralbanken ist Wahscheinlichkeit, dass der Euro ein wichtiges transkationsmedium für private
3.88)			-
	sq 199807 2	chances euro is important transaction medium for nrivate investors	IIIVESTOTEITIST
3.89)	sq_199807_2 sq_199807_3	chances euro is important transaction medium for private investors expected euro/USS exchange rate 12 months	Investoren ist Erwarteter Euro/USS Wechselkurs 12 Monate
3.89) 3.90)	sq_199807_3	expected euro/US\$ exchange rate 12 months	Erwarteter Euro/US\$ Wechselkurs 12 Monate
3.89) 3.90) 3.91)	sq_199807_3 sq_199807_4	expected euro/US\$ exchange rate 12 months expected euro/US\$ exchange rate 3 years	Erwarteter Euro/US\$ Wechselkurs 12 Monate Erwarteter Euro/US\$ Wechselkurs 3 Jahre
3.89) 3.90) 3.91) 3.92)	sq_199807_3 sq_199807_4 sq_199807_5	expected euro/US\$ exchange rate 12 months expected euro/US\$ exchange rate 3 years country's foreign trade in euros by the end of 1999	Erwarteter Euro/US\$ Wechselkurs 12 Monate Erwarteter Euro/US\$ Wechselkurs 3 Jahre Außenhandel des Landes in Euro zu Ende 1999
3.89) 3.90) 3.91) 3.92) 3.93)	sq_199807_3 sq_199807_4 sq_199807_5 sq_199807_6	expected euro/US\$ exchange rate 12 months expected euro/US\$ exchange rate 3 years country's foreign trade in euros by the end of 1999 country's foreign trade in euros in 3-5 years	Erwarteter Euro/US\$ Wechselkurs 12 Monate Erwarteter Euro/US\$ Wechselkurs 3 Jahre Außenhandel des Landes in Euro zu Ende 1999 Außenhandel des Landes in Euro in 3-5 Jahren
3.89) 3.90) 3.91) 3.92)	sq_199807_3 sq_199807_4 sq_199807_5	expected euro/US\$ exchange rate 12 months expected euro/US\$ exchange rate 3 years country's foreign trade in euros by the end of 1999	Erwarteter Euro/US\$ Wechselkurs 12 Monate Erwarteter Euro/US\$ Wechselkurs 3 Jahre Außenhandel des Landes in Euro zu Ende 1999

3.95) 3.96)	sq_200204_2 sq_200204_3	accountancy standards and implementation need to be more rigorous accountancy standard implementation needs improvement	Buchhaltungsstandards und deren Ausführung müssen strenger sein Implementation von Buchhaltungsstandards muss verbessert werden
3.90)	sq_200204_3	not necessary changing accountancy standards nor implementation	Nicht notwendig Buchhaltungsstandards oder deren Implementation zu verändern
3.98)	sq_200204_5	improved financial reporting by stronger regulation	verbesserte Finanzauskunft durch stärkere Regulierung
3.99)	sq_200204_6	improved financial reporting by stronger corporate governance	verbesserte Finanzauskunft durch stärkere Unternehmensführung
3.100)	sq_200301_1	threat of global deflation	Bedrohung durch globale Deflation
3.101) 3.102)	sq_200301_2 sq_200304_1	threat of local deflation impact of anti terrorist measures on business	Bedrohung durch lokale Deflation Einfluss von Anti-Terror Maßnahmen auf das Geschäft
3.103)	sq_200304_2	satisfaction with cooperation with business for security	Zufriedenheit mit Geschäftskooperation für Sicherheit
3.104)	sq_200304_3	satisfaction with emphasis on international security measures coordination	Zufriedenheit mit Betonung auf Koordination internationaler Sicherheitsmaßnahmen
3.105)	sq_200307_1	impact of SARS on economic growth	Einfluss von SARS auf das Wirtschaftswachstum
3.106)	sq_200307_2	business travel cut due to SARS	Geschäftsreisen reduziert aufgrund von SARS
3.107) 3.108)	sq_200307_3 sq_200310_1	expected negative impact of SARS on business relationships effect of spam on legitimate online marketing	Erwarteter negativer Einfluss von SARS auf Geschäftsbeziehungen Einfluss von Spam auf seriöses online Marketing
3.109)	sq_200310_2	spam: legitimate online marketing constrained	Spam: seriöses online Marketing beschränkt
3.110) 3.111)	sq_200310_3 sq_200401_1	spam: hampering your business fear of terrorism affects business prospects	Spam: Behinderung Ihres Geschäfts Angst vor Terrorismus beeinflusst Geschäftserwartungen
3.112)	sq_200401_2	cost increases from anti-terrorism security measures	Kostensteigerungen durch Anti-Terror-Sicherheitsmaßnahmen
.113) .114)	sq_200401_3 sq_200404_1	economic prospects 1-2 years importance that Doha round gets back on track	Wirtschaftserwartungen 1-2 Jahre Wichtigkeit, dass Doha-Runde wieder auf Kurs kommt
3.115)	sq_200404_1 sq_200404_2	satisfaction with containment of protectionism	Zufriedenheit über Eindämmung von Protektionismus
.116)	sq_200407_1	impact of globalization on economy (country)	Einfluss der Globalisierung auf die Wirtschaft (Land)
.117) .118)	sq_200407_2 sq_200407_3	impact of globalization on economic welfare (country) impact of globalization on economic welfare (world)	Einfluss der Globalisierung auf die wirtschaftliche Wohlfahrt (Land) Einfluss der Globalisierung auf die wirtschaftliche Wohlfahrt (Welt)
.119)	sq_200410_1	official unemployment rate	Offizielle Arbeitslosenrate
.120)	sq_200410_2	persons seeking work compared to official unemployment rate	Arbeitssuchende im vergelich zu offizieller Arbeitslorenrate
.120)	sq_200410_2 sq_200410_3	approx. effective unemployment rate	Näherungsweise effektive Arbeitslosenrate
.122)	sq 200410 4	employment next year vs. this year	Beschäftigung nächstes Jahr im Vergeleich zu Beschäftigung dieses Jahr
.123)	sq_200501_1	ip theft problem for business (general)	Problem des Diebstahls von geistigem Eigentum (allgemein)
.124)	sq_200501_2 sq_200501_3	ip theft problem for business (country)	Problem des Diebstahls von geistigem Eigentum (Land)
.125) .126)	sq_200501_3 sq_200501_4	ip theft protection by government necessary (general) ip theft protection by government necessary (country)	Notwendigkeit, dass Regierung geistiges Eigentum schützt (allgemein) Notwendigkeit, dass Regierung geistiges Eigentum schützt (Land)
.127)	sq_200504_1	necessity G8 ensuring Doha round conclusion	Notwendigkeit, dass G8 Entschluss der Doha-Runde gewährleistet
.128)	sq_200504_2	Doha round contributes to achieve Millenium Development Goals	Doha-Runde trägt zur Erreichung der Millenium Entwicklungsziele bei
.129)	sq_200504_3	private sector important for climate change solutions	Privatsektor wichtig für Lösungen für den Klimawandel
.130) .131)	sq_200507_1 sq_200507_2	importance of internet for private use importance of internet for business	Bedeutung des Internets für Privatgebrauch Bedeutung des Internets für Geschäfte
.132)	sq_200507_3	degree of digital divide	Grad der digitalen Kluft
.133) .134)	sq_200507_4 sq_200507_5	internet best as of now with stakeholders internet best with shift in responsibility to governments	Intenet am besten wie jetzt mit Stakeholdern Internet-Verantwortlichkeit sollte zu Regierungen übergehen
.135)	sq_200510_1	importance of WTO consensus in agriculture	Beduetung eines WTO-Konsens für Landwirtschaft
.136)	sq_200510_2	importance of WTO consensus in market access of industrial goods	Bedeutung eines WTO-Konsens für den Marktzugang von Industriegütern
.137)	sq_200510_3	importance of WTO consensus in service sector	Bedeutung eines WTO-Konsens für den Dienstleistungssektor
.138)	sq_200510_4 sq_200510_5	importance of WTO consensus in trade facilitation	Bedeutung eines WTO-Konsens für Handelserleichterungen
3.139) 3.140)	sq_200510_5 sq_200601_1	importance of WTO consensus in special country treatments impact of rising oil prices on company operations	Bedeutung eines WTO-Konsens wegen speziellen Behandlungen Einfluss steigender Ölpreise auf Geschäfte
1 4 4 1 \	ca 200601 2		Firmen versuchen Energieeffizienz wegen steigender Ölpreise zu verbessern
3.141) 3.142)	sq_200601_2 sq_200604_1	companies trying to improve energy efficiency due to rising oil prices volume of counterfeit products	Volumen von Fälschungen
.143)	sq_200604_2	understanding of counterfeiting risks	Verständnis des Risikos durch Fälschungen
.144) .145)	sq_200604_3 sq_200607_1	foreign investment in not ip protecting countries concern about intergovernemntal internet involvement	Auslandsinvestitionen in Länder ohne Schutz geistigen Eigentums Bedenken bezüglich zwischenstaatlicher Internet-Verwicklung
.146)	sq_200607_2	importance of business shaping internet governance	Bedeutung, dass Führung des Internets geschäftsgeprägt ist
.147) .148)	sq_200610_1 sq_200610_2	WTO negotiation suspension concerns WTO negotiation suspension concerns: export opportunities	Bedenken bzgl. WTO Verhandlungsaufschub Bedenken bzgl. WTO Verhandlungsaufschub: Exportmöglichkeiten
.149)	sq_200610_2 sq_200610_3	WTO negotiation suspension concerns: export opportunities WTO negotiation suspension concerns: protectionism	Bedenken bzgl. WTO Verhandlungsaufschub: Protektionismus
.150)	sq_200610_4	WTO negotiation suspension concerns: trade disputes	Bedenken bzgl. WTO Verhandlungsaufschub: Handels-Streitigkeiten
.151) .152)	sq_200610_5 sq_200701_1	WTO negotiation suspension concerns: bilateral agreements public debate based on evidence: economic growth	Bedenken bzgl. WTO Verhandlungsaufschub: zweiseitige Übereinkünfte Öffentliche Debatte beweisgestützt: Wirtschaftswachstum
.153)	sq_200701_2	public debate based on evidence: financial conditions	Öffentliche Debatte beweisgestützt. Finanzbedingungen
.154) .155)	sq_200701_3 sq_200701_4	public debate based on evidence: public finance public debate based on evidence: knowledge economy	Öffentliche Debatte beweisgestützt: Öffentliche Finanzen Öffentliche Debatte beweisgestützt: Wissensökonomie
.156)	sq_200701_5	public debate based on evidence: environment/energy	Öffentlich Debatte beweisgestützt: Wissensokonomie
.157)	sq_200701_6	public debate based on evidence: labour market	Öffentliche Debatte beweisgestützt: Arbeitsmarkt
.158) .159)	sq_200701_7 sq_200701_8	public debate based on evidence: social conditions public debate based on evidence: security and safety	Öffentliche Debatte beweisgestützt: Soziale Bedingungen Öffentliche Debatte beweisgetützt: Sicherheit
.160)	sq_200701_9	quality of information source: report	Qualität der Informationsquellen: Bericht
.161) .162)	sq_200701_10 sq_200704_1	quality of information source: website investment protectionism concerns	Qualität der Informationsquellen: Website Bedenken bezüglich Investitionsprotektionismus
163)	sq_200704_2	investment protectionism concerns: investment climate	Bedenken bezüglich Investitonsprotektionismus: Investitonsklima
.164) .165)	sq_200704_3 sq_200704_4	investment protectionism concerns: costs	Bedenken bezüglich Investitionsprotektionismus: Kosten
.105)	34_200704_4	investment protectionism concerns: competitiveness	Bedenken bezüglich Investitionsprotektionismus: Wettbewerbsfähigkeit
.166)	sq_200704_5	investment protectionism concerns: forcing into alt. markets	Bedenken bezüglich Investitionsprotektionismus: Drängen in alternative Märk
.167) .168)	sq_200707_1 sq_200707_2	necessary to have comprehensive picture of counterfeiting actions against counterfeiting required	Notwendig ein umfassendes Bild von Produktfälschung zu haben Handlungen gegen Fälschungen notwendig
.169)	sq_200707_3	more resources and enforcement required against counterfeiting	mehr Ressourcen und Vollstreckung gegen produktfälschung notwendig
.170)	sq_200707_3 sq_200710_1	sovereign wealth funds concerns	Staatsfonds Bedenken
.171)	sq_200801_1	sub-prime credit crisis effects in first half of 2008	Effekte der Subprime-Kredit Krise in der ersten Hälfte von 2008
.172) .173)	sq_200801_2 sq_200801_3	sub-prime credit crisis effects in second half of 2008 internet shutdown impact	Effekte der Subprime-Kredit krise in der Zweiten Hälfte von 2008 Einfluss eines Internet-Ausfalls
.174)	sq_200801_4	stakeholders developing internet functioning policies	Stakeholder in Entwicklung von Politiken bzgl Internetfunktionalität
.175) .176)	sq_200804_1 sq_200804_2	impact of successful Doha round negotiations	Einfluss erfolgreiche Doha-Runden Verhandlungen
.176) .177)	sq_200804_2 sq_200807_1	no conclusion due to lack of political will negative effect of oil prices	Keine Einigung aufgrund fehlendem politischem Willen negativer Einfluss auf Ölpreise
•	sq_200807_2	other technologies due to oil prices	Andere Technologien aufgrund von Ölpreisen
		fossil fuel prices challenge energy needs	Preise für fossile Brennstoffe sind eine Herausforderung für Energiebedarfsdeckung
.178)	sq 200807 3		=s. p
.178) .179) .180)	sq_200807_3 sq_200807_4	account imbalances due to oil prices	Bilanzungleichheit aufgrund von Ölpreisen
.178) .179) .180)		disequilibrium due to oil prices	Ungleichgewicht aufgrund von Ölpreisen
.178) .179) .180) .181)	sq_200807_4	·	• • • • • • • • • • • • • • • • • • • •
.178) .179) .180) .181) .182)	sq_200807_4 sq_200807_5	disequilibrium due to oil prices	Ungleichgewicht aufgrund von Ölpreisen

3.185)	sq_200901_2	gov. should refrain from protectionist measures	Regierungen sollten keine Protektionsmaßnahmen ergreifen
3.186)	sq_200901_3	gov. should expand gaurantees to exporters	Regierungen sollten Garantien an Exporteure erweitern
3.187)	sq_200904_1	losses due to piracy and counterfeiting	Verlust aufgrund von Piraterie und Fälschungen
	sq_200904_2		
3.188)		investment against piracy and counterfeiting	Investitionen gegen Piraterie und Fälschungen
3.189)	sq_200904_3	raise ip awareness	Erhöhen des Bewusstseins bzgl. Geistigen Eigentums
3.190)	sq_200907_1	policy measures against crisis	Politikmaßnahmen gegn Krise
3.191)	sq_200907_2	impact of recession on anti corruption measures	Einfluss der Rezession auf Anti-Korruptionsmaßnahmen
3.192)	sq_200910_1	low carbon economy opportunities	Möglichkeiten Dekarbonisierung
3.193)	sq_200910_2	guidelines support the fight against climate change	Leitfäden unterstützen den Kampf gegen den Klimawandel
3.194)	sq_201001_1	G20 leads to better coordination	G20 führt zu besserer Koordination
	sq_201004_1		
3.195)		impact of stimulus package debt on economic recovery	Einfluss der Anreizpaketschuld auf wirtschaftliche Erholung
3.196)	sq_201007_1	cross-border trade vital for economic recovery	Grenzübergreifender Handel essentiell für wirtschaftliche Erholung
			Grenzübergreifendnen Handel/Investitionen erhöhen: Protektionismus
3.197)	sq_201007_2	increasing cross-border trade/investment: eliminating protectionism	eliminieren
3.198)	sq_201007_3	increasing cross-border trade/investment: trade terms	Grenzübergreifenden handel/Investitionen erhöhen: Handelsbedingungen
3.199)	sq_201007_4	increasing cross-border trade/investment: trade finance	Grenzübergreifenden Handel/investitionen erhöhen: Handelsfinanz
•			
3.200)	sq_201007_5	increasing cross-border trade/investment: consumer demand	Grenzübergreifenden Handel/investitionen erhöhen: Konsumentennachfrage
3.200)	34_201007_3	increasing cross-border trade/investment. consumer demand	
2 204)	am 201007 C		Grenzübergreifenden Handel/investitionen erhöhen: Währungsbewertungen
3.201)	sq_201007_6	increasing cross-border trade/investment: currency valuations	
3.202)	sq_201010_1	common rules/standards facilitate int. trade	einheitliche Regelungen/Standards erleichtern Handel
3.203)	sq_201010_2	implementing Incoterms rules into legislation	Incoterms Regelungen in die Gesetzgebung implementieren
3.204)	sq_201101_1	currency wars signal of protectionism being a threat	Währungskriege sind Zeichen, dass Protektionismus eine Bedrohung ist
			G20 sollte führende Rolle spielen um: globale wirtschaftliche Ungleichheiten zu
3.205)	sq_201104_1	G20 should play leadership role to: reduce global econ. imbalances	reduzieren
,			
3 206)	sq_201104_2	G20 should play leadership role to: promote regulatory convergence	G20 sollte führende Rolle spielen um: regulatorische Annäherung zu fördern
3.206)	J4_201104_2	G20 should play leadership role to: promote regulatory convergence	
2.20=1	ca 201104 2	COO and within a court of Colors and the Colors and	G20 und Privatsektoren bekämpfen Korruption für Wirtschaftswachstum
3.207)	sq_201104_3	G20 and private sectors fighting corruption for economic growth	
	sq_201107_1	G20 priorities: fighting protectionism	G20 Prioritäten: Protektionismus bekämpfen
3.209)	sq_201107_2	G20 priorities: internat. monetary system reform	G20 Prioritäten: Reform des internationalen monetären Systems
3.210)	sq_201107_3	G20 priorities: improving fiancial regulation	G20 Prioritäten: Finanzielle Regulierung verbessern
3.211)	sq_201107_4	G20 priorities: green growth	G20 Prioritäten: grünes Wachstum
3.212)	sq_201107_5	G20 priorities: combat climate change	G20 Prioritäten: Klimawandel bekämpfen
3.213)	sq_201107_6	G20 priorities: internat. cooperation against corruption	G20 Prioritäten: internationale Kooperation gegen Korruption
3.213)	sq_201107_7	G20 priorities: price volatility	G20 Prioritäten: Preisvolatilität
5.41	J4	020 priorities. price volatility	020 F HOHRACH. F FEISVOIAUIILAL
3.215)	sq 201107 8	G20 priorities: coordination against external payment imbalances	G20 Prioritäten: Koordination gegen internationale Zahlungsungleichheiten
-	·	, , , , , ,	
3.216)	sq_201107_9	G20 priorities: unemployment	G20 Priorotaäten: Arbeitslosigkeit
3.217)	sq_201107_10	G20 priorities: direct investment across frontiers	G20 Prioritäten: Grenzübergreifende Direktinvestititonen
3.218)	sq_201107_11	G20 priorities: other	G20 Prioritäten: andere
3.219)	sq_201110_1	awareness of ICANN programme approvement	Wissen über ICANN Programmzulassung
3.220)	sq_201110_2	sufficiently informed about ICANN programme approvement	Ausreichend informiert über ICANN Programmzulassung
3.221)	sq_201110_3	business opportunities due to ICANN programme	Geschätsmöglichkeiten durch ICANN Programm
3.222)	sq_201201_1	damage due to collapsing Eurozone: short term	Schaden durch Zusammenbrechen der Eurozone: kurze Frist
3.223)	sq_201201_2	damage due to collapsing Eurozone: mid- and long-term	Schaden durch Zusammenbruch der Eurozone: Mittlere und lange Frist
3.223)	34_201201_2	damage due to conapsing Eurozone. mid- and long-term	Schaden durch zusählinenbruch der Eurozone. Mittiere und länge Frist
2 22 4\	ca 201204 1	sufficient multilateral coop. by gov. on environmental issues	Ausreichende mehrseitige Kooperation von Regierungen in Umweltfragen
3.224)	sq_201204_1		
,	204204 2		Erfolgreiche Integration des Umwelteinflusses in Geschäftshandlungen
3.225)	sq_201204_2	successful integration of environmental impact into business practices	
3.226)	sq_201204_3	Rio+20 outcomes: multilat. environmental governance	Rio+20 Ertgebnisse: mehrrseitige Umweltsteuerung
3.227)	sq_201204_4	Rio+20 outcomes: private sector in decision-making	Rio+20 Ergebnisse: Privatsektor im Entscheidungsprozess
3.227	34_201204_4	NIO+20 Outcomes. private sector in decision-making	- 0-1 - 1 - 1 - 1 - 1 - 1 - 1 - 1 - 1 -
3.227		Nio+20 outcomes. private sector in decision-making	
3.228)	sq_201204_5	Rio+20 outcomes: private sector in decision-making Rio+20 outcomes: understanding of conditions for green economy	Rio+20 Ergebnisse: Verstehen der Bedingungen für grüne Wirtschaft
			Rio+20 Ergebnisse: Verstehen der Bedingungen für grüne Wirtschaft
3.228)	sq_201204_5 sq_201207_1	Rio+20 outcomes: understanding of conditions for green economy multilat. agreement for framework of enforceable global rules	Rio+20 Ergebnisse: Verstehen der Bedingungen für grüne Wirtschaft Mehrseitige einigung für Rahmenbedingungen für durchführbare globalöe Regelungen
3.228) 3.229) 3.230)	sq_201204_5 sq_201207_1 sq_201210_1	Rio+20 outcomes: understanding of conditions for green economy multilat. agreement for framework of enforceable global rules emphasis on ethics improving economy	Rio+20 Ergebnisse: Verstehen der Bedingungen für grüne Wirtschaft Mehrseitige einigung für Rahmenbedingungen für durchführbare globalöe Regelungen Betonung auf Ethik-verbessernde Wirtschaft
3.228) 3.229) 3.230) 3.231)	sq_201204_5 sq_201207_1 sq_201210_1 sq_201210_2	Rio+20 outcomes: understanding of conditions for green economy multilat. agreement for framework of enforceable global rules emphasis on ethics improving economy anti-corruption factors: transparency	Rio+20 Ergebnisse: Verstehen der Bedingungen für grüne Wirtschaft Mehrseitige einigung für Rahmenbedingungen für durchführbare globalöe Regelungen Betonung auf Ethik-verbessernde Wirtschaft Anti-Korruptions Faktoren: Transparenz
3.228) 3.229) 3.230) 3.231) 3.232)	sq_201204_5 sq_201207_1 sq_201210_1 sq_201210_2 sq_201210_3	Rio+20 outcomes: understanding of conditions for green economy multilat. agreement for framework of enforceable global rules emphasis on ethics improving economy anti-corruption factors: transparency anti-corruption factors: sectoral initiatives	Rio+20 Ergebnisse: Verstehen der Bedingungen für grüne Wirtschaft Mehrseitige einigung für Rahmenbedingungen für durchführbare globalöe Regelungen Betonung auf Ethik-verbessernde Wirtschaft Anti-Korruptions Faktoren: Transparenz Anti-Korruptions faktoren: sektorielle Initiativen
3.228) 3.229) 3.230) 3.231)	sq_201204_5 sq_201207_1 sq_201210_1 sq_201210_2	Rio+20 outcomes: understanding of conditions for green economy multilat. agreement for framework of enforceable global rules emphasis on ethics improving economy anti-corruption factors: transparency anti-corruption factors: sectoral initiatives anti-corruption factors: private sector in review mechanisms	Rio+20 Ergebnisse: Verstehen der Bedingungen für grüne Wirtschaft Mehrseitige einigung für Rahmenbedingungen für durchführbare globalöe Regelungen Betonung auf Ethik-verbessernde Wirtschaft Anti-Korruptions Faktoren: Transparenz Anti-Korruptions faktoren: sektorielle Initiativen Anti-Korruptions Faktoren: Privater Sektor in Prüfungsmechanismus
3.228) 3.229) 3.230) 3.231) 3.232) 3.233)	sq_201204_5 sq_201207_1 sq_201210_1 sq_201210_2 sq_201210_3 sq_201210_4	Rio+20 outcomes: understanding of conditions for green economy multilat. agreement for framework of enforceable global rules emphasis on ethics improving economy anti-corruption factors: transparency anti-corruption factors: sectoral initiatives anti-corruption factors: private sector in review mechanisms anti-corruption factors: public-private partnerships on capacity-	Rio+20 Ergebnisse: Verstehen der Bedingungen für grüne Wirtschaft Mehrseitige einigung für Rahmenbedingungen für durchführbare globalöe Regelungen Betonung auf Ethik-verbessernde Wirtschaft Anti-Korruptions Faktoren: Transparenz Anti-Korruptions faktoren: sektorielle Initiativen Anti-Korruptions Faktoren: Privater Sektor in Prüfungsmechanismus Anti-Korruptions Faktoren: öffentlich-private Partnerschaft bzgl.
3.228) 3.229) 3.230) 3.231) 3.232) 3.233)	sq_201204_5 sq_201207_1 sq_201210_1 sq_201210_2 sq_201210_3 sq_201210_4 sq_201210_5	Rio+20 outcomes: understanding of conditions for green economy multilat. agreement for framework of enforceable global rules emphasis on ethics improving economy anti-corruption factors: transparency anti-corruption factors: sectoral initiatives anti-corruption factors: private sector in review mechanisms anti-corruption factors: public-private partnerships on capacity- building and training	Rio+20 Ergebnisse: Verstehen der Bedingungen für grüne Wirtschaft Mehrseitige einigung für Rahmenbedingungen für durchführbare globalöe Regelungen Betonung auf Ethik-verbessernde Wirtschaft Anti-Korruptions Faktoren: Transparenz Anti-Korruptions faktoren: sektorielle Initiativen Anti-Korruptions Faktoren: Privater Sektor in Prüfungsmechanismus
3.228) 3.229) 3.230) 3.231) 3.232) 3.233)	sq_201204_5 sq_201207_1 sq_201210_1 sq_201210_2 sq_201210_3 sq_201210_4 sq_201210_5 sq_201210_6	Rio+20 outcomes: understanding of conditions for green economy multilat. agreement for framework of enforceable global rules emphasis on ethics improving economy anti-corruption factors: transparency anti-corruption factors: sectoral initiatives anti-corruption factors: private sector in review mechanisms anti-corruption factors: public-private partnerships on capacity-	Rio+20 Ergebnisse: Verstehen der Bedingungen für grüne Wirtschaft Mehrseitige einigung für Rahmenbedingungen für durchführbare globalöe Regelungen Betonung auf Ethik-verbessernde Wirtschaft Anti-Korruptions Faktoren: Transparenz Anti-Korruptions faktoren: sektorielle Initiativen Anti-Korruptions Faktoren: Privater Sektor in Prüfungsmechanismus Anti-Korruptions Faktoren: öffentlich-private Partnerschaft bzgl.
3.228) 3.229) 3.230) 3.231) 3.232) 3.233)	sq_201204_5 sq_201207_1 sq_201210_1 sq_201210_2 sq_201210_3 sq_201210_4 sq_201210_5	Rio+20 outcomes: understanding of conditions for green economy multilat. agreement for framework of enforceable global rules emphasis on ethics improving economy anti-corruption factors: transparency anti-corruption factors: sectoral initiatives anti-corruption factors: private sector in review mechanisms anti-corruption factors: public-private partnerships on capacity- building and training	Rio+20 Ergebnisse: Verstehen der Bedingungen für grüne Wirtschaft Mehrseitige einigung für Rahmenbedingungen für durchführbare globalöe Regelungen Betonung auf Ethik-verbessernde Wirtschaft Anti-Korruptions Faktoren: Transparenz Anti-Korruptions faktoren: sektorielle Initiativen Anti-Korruptions Faktoren: Privater Sektor in Prüfungsmechanismus Anti-Korruptions Faktoren: öffentlich-private Partnerschaft bzgl. Kapazitätenbildung und-training
3.228) 3.229) 3.230) 3.231) 3.232) 3.233) 3.234) 3.235)	sq_201204_5 sq_201207_1 sq_201210_1 sq_201210_2 sq_201210_3 sq_201210_4 sq_201210_5 sq_201210_6 sq_201301_1 sq_201301_2	Rio+20 outcomes: understanding of conditions for green economy multilat. agreement for framework of enforceable global rules emphasis on ethics improving economy anti-corruption factors: transparency anti-corruption factors: sectoral initiatives anti-corruption factors: private sector in review mechanisms anti-corruption factors: public-private partnerships on capacity- building and training anti-corruption factors: business codes of conduct	Rio+20 Ergebnisse: Verstehen der Bedingungen für grüne Wirtschaft Mehrseitige einigung für Rahmenbedingungen für durchführbare globalöe Regelungen Betonung auf Ethik-verbessernde Wirtschaft Anti-Korruptions Faktoren: Transparenz Anti-Korruptions faktoren: sektorielle Initiativen Anti-Korruptions Faktoren: Privater Sektor in Prüfungsmechanismus Anti-Korruptions Faktoren: öffentlich-private Partnerschaft bzgl. Kapazitätenbildung und-training Anti-Korruptions Faktoren: Geschäfts-Verhaltenskodex
3.228) 3.229) 3.230) 3.231) 3.232) 3.233) 3.234) 3.235) 3.236)	sq_201204_5 sq_201207_1 sq_201210_1 sq_201210_2 sq_201210_3 sq_201210_4 sq_201210_5 sq_201210_6 sq_201301_1	Rio+20 outcomes: understanding of conditions for green economy multilat. agreement for framework of enforceable global rules emphasis on ethics improving economy anti-corruption factors: transparency anti-corruption factors: sectoral initiatives anti-corruption factors: private sector in review mechanisms anti-corruption factors: public-private partnerships on capacity- building and training anti-corruption factors: business codes of conduct SME bank credits affected by financial crisis	Rio+20 Ergebnisse: Verstehen der Bedingungen für grüne Wirtschaft Mehrseitige einigung für Rahmenbedingungen für durchführbare globalöe Regelungen Betonung auf Ethik-verbessernde Wirtschaft Anti-Korruptions Faktoren: Transparenz Anti-Korruptions faktoren: sektorielle Initiativen Anti-Korruptions Faktoren: Privater Sektor in Prüfungsmechanismus Anti-Korruptions Faktoren: öffentlich-private Partnerschaft bzgl. Kapazitätenbildung und-training Anti-Korruptions Faktoren: Geschäfts-Verhaltenskodex SME Bankkredite beeinflusst von der Finanzkrise
3.228) 3.229) 3.230) 3.231) 3.232) 3.233) 3.234) 3.235) 3.236) 3.237)	sq_201204_5 sq_201207_1 sq_201210_1 sq_201210_2 sq_201210_3 sq_201210_4 sq_201210_5 sq_201210_6 sq_201301_1 sq_201301_2	Rio+20 outcomes: understanding of conditions for green economy multilat. agreement for framework of enforceable global rules emphasis on ethics improving economy anti-corruption factors: transparency anti-corruption factors: sectoral initiatives anti-corruption factors: private sector in review mechanisms anti-corruption factors: public-private partnerships on capacity- building and training anti-corruption factors: business codes of conduct SME bank credits affected by financial crisis SME essential for economy	Rio+20 Ergebnisse: Verstehen der Bedingungen für grüne Wirtschaft Mehrseitige einigung für Rahmenbedingungen für durchführbare globalöe Regelungen Betonung auf Ethik-verbessernde Wirtschaft Anti-Korruptions Faktoren: Transparenz Anti-Korruptions faktoren: sektorielle Initiativen Anti-Korruptions Faktoren: Privater Sektor in Prüfungsmechanismus Anti-Korruptions Faktoren: öffentlich-private Partnerschaft bzgl. Kapazitätenbildung und-training Anti-Korruptions Faktoren: Geschäfts-Verhaltenskodex SME Bankkredite beeinflusst von der Finanzkrise SME essentiell für die Wirtschaft Beurteilung der World Trade Agenda Initiative
3.228) 3.229) 3.230) 3.231) 3.232) 3.233) 3.234) 3.235) 3.236) 3.237) 3.238)	sq_201204_5 sq_201207_1 sq_201210_1 sq_201210_2 sq_201210_3 sq_201210_4 sq_201210_5 sq_201210_6 sq_201301_1 sq_201301_2 sq_201304_1	Rio+20 outcomes: understanding of conditions for green economy multilat. agreement for framework of enforceable global rules emphasis on ethics improving economy anti-corruption factors: transparency anti-corruption factors: sectoral initiatives anti-corruption factors: private sector in review mechanisms anti-corruption factors: public-private partnerships on capacity- building and training anti-corruption factors: business codes of conduct SME bank credits affected by financial crisis SME essential for economy assessment of World Trade Agenda initiative	Rio+20 Ergebnisse: Verstehen der Bedingungen für grüne Wirtschaft Mehrseitige einigung für Rahmenbedingungen für durchführbare globalöe Regelungen Betonung auf Ethik-verbessernde Wirtschaft Anti-Korruptions Faktoren: Transparenz Anti-Korruptions faktoren: sektorielle Initiativen Anti-Korruptions Faktoren: Privater Sektor in Prüfungsmechanismus Anti-Korruptions Faktoren: öffentlich-private Partnerschaft bzgl. Kapazitätenbildung und-training Anti-Korruptions Faktoren: Geschäfts-Verhaltenskodex SME Bankkredite beeinflusst von der Finanzkrise SME essentiell für die Wirtschaft
3.228) 3.229) 3.230) 3.231) 3.232) 3.233) 3.234) 3.235) 3.236) 3.237)	sq_201204_5 sq_201207_1 sq_201210_1 sq_201210_2 sq_201210_3 sq_201210_4 sq_201210_5 sq_201210_6 sq_201301_1 sq_201301_2	Rio+20 outcomes: understanding of conditions for green economy multilat. agreement for framework of enforceable global rules emphasis on ethics improving economy anti-corruption factors: transparency anti-corruption factors: sectoral initiatives anti-corruption factors: private sector in review mechanisms anti-corruption factors: public-private partnerships on capacity- building and training anti-corruption factors: business codes of conduct SME bank credits affected by financial crisis SME essential for economy assessment of World Trade Agenda initiative World Trade Agenda initiative elements: trade facilitation agreement	Rio+20 Ergebnisse: Verstehen der Bedingungen für grüne Wirtschaft Mehrseitige einigung für Rahmenbedingungen für durchführbare globalöe Regelungen Betonung auf Ethik-verbessernde Wirtschaft Anti-Korruptions Faktoren: Transparenz Anti-Korruptions faktoren: sektorielle Initiativen Anti-Korruptions Faktoren: Privater Sektor in Prüfungsmechanismus Anti-Korruptions Faktoren: öffentlich-private Partnerschaft bzgl. Kapazitätenbildung und-training Anti-Korruptions Faktoren: Geschäfts-Verhaltenskodex SME Bankkredite beeinflusst von der Finanzkrise SME essentiell für die Wirtschaft Beurteilung der World Trade Agenda Initiative Elemente World Trade Agenda Initiative: Einigung Handelserleichterung
3.228) 3.229) 3.230) 3.231) 3.232) 3.233) 3.234) 3.235) 3.236) 3.237) 3.238)	sq_201204_5 sq_201207_1 sq_201210_1 sq_201210_2 sq_201210_3 sq_201210_4 sq_201210_5 sq_201210_6 sq_201301_1 sq_201301_2 sq_201304_1 sq_201304_2	Rio+20 outcomes: understanding of conditions for green economy multilat. agreement for framework of enforceable global rules emphasis on ethics improving economy anti-corruption factors: transparency anti-corruption factors: sectoral initiatives anti-corruption factors: private sector in review mechanisms anti-corruption factors: public-private partnerships on capacity- building and training anti-corruption factors: business codes of conduct SME bank credits affected by financial crisis SME essential for economy assessment of World Trade Agenda initiative World Trade Agenda initiative elements: trade facilitation agreement World Trade Agenda initiative elements: product coverage of IT	Rio+20 Ergebnisse: Verstehen der Bedingungen für grüne Wirtschaft Mehrseitige einigung für Rahmenbedingungen für durchführbare globalöe Regelungen Betonung auf Ethik-verbessernde Wirtschaft Anti-Korruptions Faktoren: Transparenz Anti-Korruptions faktoren: sektorielle Initiativen Anti-Korruptions Faktoren: Privater Sektor in Prüfungsmechanismus Anti-Korruptions Faktoren: öffentlich-private Partnerschaft bzgl. Kapazitätenbildung und-training Anti-Korruptions Faktoren: Geschäfts-Verhaltenskodex SME Bankkredite beeinflusst von der Finanzkrise SME essentiell für die Wirtschaft Beurteilung der World Trade Agenda Initiative
3.228) 3.229) 3.230) 3.231) 3.232) 3.233) 3.234) 3.235) 3.236) 3.237) 3.238)	sq_201204_5 sq_201207_1 sq_201210_1 sq_201210_2 sq_201210_3 sq_201210_4 sq_201210_5 sq_201210_6 sq_201301_1 sq_201301_2 sq_201304_1	Rio+20 outcomes: understanding of conditions for green economy multilat. agreement for framework of enforceable global rules emphasis on ethics improving economy anti-corruption factors: transparency anti-corruption factors: sectoral initiatives anti-corruption factors: private sector in review mechanisms anti-corruption factors: public-private partnerships on capacity- building and training anti-corruption factors: business codes of conduct SME bank credits affected by financial crisis SME essential for economy assessment of World Trade Agenda initiative World Trade Agenda initiative elements: trade facilitation agreement World Trade Agenda initiative elements: product coverage of IT agreement	Rio+20 Ergebnisse: Verstehen der Bedingungen für grüne Wirtschaft Mehrseitige einigung für Rahmenbedingungen für durchführbare globalöe Regelungen Betonung auf Ethik-verbessernde Wirtschaft Anti-Korruptions Faktoren: Transparenz Anti-Korruptions faktoren: sektorielle Initiativen Anti-Korruptions Faktoren: Privater Sektor in Prüfungsmechanismus Anti-Korruptions Faktoren: öffentlich-private Partnerschaft bzgl. Kapazitätenbildung und-training Anti-Korruptions Faktoren: Geschäfts-Verhaltenskodex SME Bankkredite beeinflusst von der Finanzkrise SME essentiell für die Wirtschaft Beurteilung der World Trade Agenda Initiative Elemente World Trade Agenda Initiative: Produktdeckung der IT Vereinbarung
3.228) 3.229) 3.230) 3.231) 3.232) 3.233) 3.234) 3.235) 3.236) 3.237) 3.238) 3.239)	sq_201204_5 sq_201207_1 sq_201210_1 sq_201210_2 sq_201210_3 sq_201210_4 sq_201210_6 sq_201301_1 sq_201301_2 sq_201304_1 sq_201304_2 sq_201304_3	Rio+20 outcomes: understanding of conditions for green economy multilat. agreement for framework of enforceable global rules emphasis on ethics improving economy anti-corruption factors: transparency anti-corruption factors: sectoral initiatives anti-corruption factors: private sector in review mechanisms anti-corruption factors: public-private partnerships on capacity- building and training anti-corruption factors: business codes of conduct SME bank credits affected by financial crisis SME essential for economy assessment of World Trade Agenda initiative World Trade Agenda initiative elements: trade facilitation agreement World Trade Agenda initiative elements: multilat framework for	Rio+20 Ergebnisse: Verstehen der Bedingungen für grüne Wirtschaft Mehrseitige einigung für Rahmenbedingungen für durchführbare globalöe Regelungen Betonung auf Ethik-verbessernde Wirtschaft Anti-Korruptions Faktoren: Transparenz Anti-Korruptions faktoren: sektorielle Initiativen Anti-Korruptions Faktoren: Privater Sektor in Prüfungsmechanismus Anti-Korruptions Faktoren: öffentlich-private Partnerschaft bzgl. Kapazitätenbildung und-training Anti-Korruptions Faktoren: Geschäfts-Verhaltenskodex SME Bankkredite beeinflusst von der Finanzkrise SME essentiell für die Wirtschaft Beurteilung der World Trade Agenda Initiative Elemente World Trade Agenda Initiative: Einigung Handelserleichterung Elemente World Trade Agenda Initiative: Mehrseitige Rahmenbedingungen für
3.228) 3.229) 3.230) 3.231) 3.232) 3.233) 3.234) 3.235) 3.236) 3.237) 3.238)	sq_201204_5 sq_201207_1 sq_201210_1 sq_201210_2 sq_201210_3 sq_201210_4 sq_201210_5 sq_201210_6 sq_201301_1 sq_201301_2 sq_201304_1 sq_201304_2	Rio+20 outcomes: understanding of conditions for green economy multilat. agreement for framework of enforceable global rules emphasis on ethics improving economy anti-corruption factors: transparency anti-corruption factors: sectoral initiatives anti-corruption factors: private sector in review mechanisms anti-corruption factors: public-private partnerships on capacity- building and training anti-corruption factors: business codes of conduct SME bank credits affected by financial crisis SME essential for economy assessment of World Trade Agenda initiative World Trade Agenda initiative elements: trade facilitation agreement World Trade Agenda initiative elements: product coverage of IT agreement World Trade Agenda initiative elements: multilat framework for internat. investment	Rio+20 Ergebnisse: Verstehen der Bedingungen für grüne Wirtschaft Mehrseitige einigung für Rahmenbedingungen für durchführbare globalöe Regelungen Betonung auf Ethik-verbessernde Wirtschaft Anti-Korruptions Faktoren: Transparenz Anti-Korruptions faktoren: sektorielle Initiativen Anti-Korruptions Faktoren: Privater Sektor in Prüfungsmechanismus Anti-Korruptions Faktoren: öffentlich-private Partnerschaft bzgl. Kapazitätenbildung und-training Anti-Korruptions Faktoren: Geschäfts-Verhaltenskodex SME Bankkredite beeinflusst von der Finanzkrise SME essentiell für die Wirtschaft Beurteilung der World Trade Agenda Initiative Elemente World Trade Agenda Initiative: Einigung Handelserleichterung Elemente World Trade Agenda Initiative: Produktdeckung der IT Vereinbarung Elemente World Trade Agenda Initiative: Mehrseitige Rahmenbedingungen für internationale Investititonen
3.228) 3.229) 3.230) 3.231) 3.232) 3.233) 3.234) 3.235) 3.236) 3.237) 3.238) 3.239) 3.240)	sq_201204_5 sq_201207_1 sq_201210_1 sq_201210_2 sq_201210_3 sq_201210_4 sq_201210_5 sq_201210_6 sq_201301_1 sq_201301_2 sq_201304_1 sq_201304_2 sq_201304_3 sq_201304_4	Rio+20 outcomes: understanding of conditions for green economy multilat. agreement for framework of enforceable global rules emphasis on ethics improving economy anti-corruption factors: transparency anti-corruption factors: sectoral initiatives anti-corruption factors: private sector in review mechanisms anti-corruption factors: public-private partnerships on capacity- building and training anti-corruption factors: business codes of conduct SME bank credits affected by financial crisis SME essential for economy assessment of World Trade Agenda initiative World Trade Agenda initiative elements: trade facilitation agreement World Trade Agenda initiative elements: product coverage of IT agreement World Trade Agenda initiative elements: multilat framework for internat. investment World Trade Agenda initiative elements: multilat and sectoral	Rio+20 Ergebnisse: Verstehen der Bedingungen für grüne Wirtschaft Mehrseitige einigung für Rahmenbedingungen für durchführbare globalöe Regelungen Betonung auf Ethik-verbessernde Wirtschaft Anti-Korruptions Faktoren: Transparenz Anti-Korruptions faktoren: sektorielle Initiativen Anti-Korruptions Faktoren: Privater Sektor in Prüfungsmechanismus Anti-Korruptions Faktoren: öffentlich-private Partnerschaft bzgl. Kapazitätenbildung und-training Anti-Korruptions Faktoren: Geschäfts-Verhaltenskodex SME Bankkredite beeinflusst von der Finanzkrise SME essentiell für die Wirtschaft Beurteilung der World Trade Agenda Initiative Elemente World Trade Agenda Initiative: Einigung Handelserleichterung Elemente World Trade Agenda Initiative: Mehrseitige Rahmenbedingungen für internationale Investitionen Elemente World Trade Agenda Initiative: multilaterale und sektorelle
3.228) 3.229) 3.230) 3.231) 3.232) 3.233) 3.234) 3.235) 3.236) 3.237) 3.238) 3.239)	sq_201204_5 sq_201207_1 sq_201210_1 sq_201210_2 sq_201210_3 sq_201210_4 sq_201210_6 sq_201301_1 sq_201301_2 sq_201304_1 sq_201304_2 sq_201304_3	Rio+20 outcomes: understanding of conditions for green economy multilat. agreement for framework of enforceable global rules emphasis on ethics improving economy anti-corruption factors: transparency anti-corruption factors: sectoral initiatives anti-corruption factors: private sector in review mechanisms anti-corruption factors: public-private partnerships on capacity- building and training anti-corruption factors: business codes of conduct SME bank credits affected by financial crisis SME essential for economy assessment of World Trade Agenda initiative World Trade Agenda initiative elements: trade facilitation agreement World Trade Agenda initiative elements: multilat framework for internat. investment World Trade Agenda initiative elements: multilat and sectoral negotiating approaches	Rio+20 Ergebnisse: Verstehen der Bedingungen für grüne Wirtschaft Mehrseitige einigung für Rahmenbedingungen für durchführbare globalöe Regelungen Betonung auf Ethik-verbessernde Wirtschaft Anti-Korruptions Faktoren: Transparenz Anti-Korruptions faktoren: sektorielle Initiativen Anti-Korruptions Faktoren: Privater Sektor in Prüfungsmechanismus Anti-Korruptions Faktoren: öffentlich-private Partnerschaft bzgl. Kapazitätenbildung und-training Anti-Korruptions Faktoren: Geschäfts-Verhaltenskodex SME Bankkredite beeinflusst von der Finanzkrise SME essentiell für die Wirtschaft Beurteilung der World Trade Agenda Initiative Elemente World Trade Agenda Initiative: Einigung Handelserleichterung Elemente World Trade Agenda Initiative: Produktdeckung der IT Vereinbarung Elemente World Trade Agenda Initiative: Mehrseitige Rahmenbedingungen für internationale Investitionen Elemente World Trade Agenda Initiative: multilaterale und sektorelle Verhandlungs-Herangehensweisen
3.228) 3.229) 3.230) 3.231) 3.232) 3.233) 3.234) 3.235) 3.236) 3.237) 3.238) 3.239) 3.240) 3.241)	sq_201204_5 sq_201207_1 sq_201210_1 sq_201210_2 sq_201210_3 sq_201210_4 sq_201210_5 sq_201210_6 sq_201301_1 sq_201301_2 sq_201304_1 sq_201304_2 sq_201304_3 sq_201304_5	Rio+20 outcomes: understanding of conditions for green economy multilat. agreement for framework of enforceable global rules emphasis on ethics improving economy anti-corruption factors: transparency anti-corruption factors: sectoral initiatives anti-corruption factors: private sector in review mechanisms anti-corruption factors: public-private partnerships on capacity- building and training anti-corruption factors: business codes of conduct SME bank credits affected by financial crisis SME essential for economy assessment of World Trade Agenda initiative World Trade Agenda initiative elements: trade facilitation agreement World Trade Agenda initiative elements: multilat framework for internat. investment World Trade Agenda initiative elements: multilat and sectoral negotiating approaches World Trade Agenda initiative elements: lower barriers for trade of	Rio+20 Ergebnisse: Verstehen der Bedingungen für grüne Wirtschaft Mehrseitige einigung für Rahmenbedingungen für durchführbare globalöe Regelungen Betonung auf Ethik-verbessernde Wirtschaft Anti-Korruptions Faktoren: Transparenz Anti-Korruptions faktoren: sektorielle Initiativen Anti-Korruptions Faktoren: Privater Sektor in Prüfungsmechanismus Anti-Korruptions Faktoren: öffentlich-private Partnerschaft bzgl. Kapazitätenbildung und-training Anti-Korruptions Faktoren: Geschäfts-Verhaltenskodex SME Bankkredite beeinflusst von der Finanzkrise SME essentiell für die Wirtschaft Beurteilung der World Trade Agenda Initiative Elemente World Trade Agenda Initiative: Einigung Handelserleichterung Elemente World Trade Agenda Initiative: Produktdeckung der IT Vereinbarung Elemente World Trade Agenda Initiative: multilaterale und sektorelle Verhandlungs-Herangehensweisen Elemente World Trade Agenda Initiative: geringere Handelsbarrieren für
3.228) 3.229) 3.230) 3.231) 3.232) 3.233) 3.234) 3.235) 3.236) 3.237) 3.238) 3.239) 3.240)	sq_201204_5 sq_201207_1 sq_201210_1 sq_201210_2 sq_201210_3 sq_201210_4 sq_201210_5 sq_201210_6 sq_201301_1 sq_201301_2 sq_201304_1 sq_201304_2 sq_201304_3 sq_201304_4	Rio+20 outcomes: understanding of conditions for green economy multilat. agreement for framework of enforceable global rules emphasis on ethics improving economy anti-corruption factors: transparency anti-corruption factors: sectoral initiatives anti-corruption factors: private sector in review mechanisms anti-corruption factors: public-private partnerships on capacity- building and training anti-corruption factors: business codes of conduct SME bank credits affected by financial crisis SME essential for economy assessment of World Trade Agenda initiative World Trade Agenda initiative elements: trade facilitation agreement World Trade Agenda initiative elements: multilat framework for internat. investment World Trade Agenda initiative elements: multilat and sectoral negotiating approaches	Rio+20 Ergebnisse: Verstehen der Bedingungen für grüne Wirtschaft Mehrseitige einigung für Rahmenbedingungen für durchführbare globalöe Regelungen Betonung auf Ethik-verbessernde Wirtschaft Anti-Korruptions Faktoren: Transparenz Anti-Korruptions faktoren: sektorielle Initiativen Anti-Korruptions Faktoren: Privater Sektor in Prüfungsmechanismus Anti-Korruptions Faktoren: öffentlich-private Partnerschaft bzgl. Kapazitätenbildung und-training Anti-Korruptions Faktoren: Geschäfts-Verhaltenskodex SME Bankkredite beeinflusst von der Finanzkrise SME essentiell für die Wirtschaft Beurteilung der World Trade Agenda Initiative Elemente World Trade Agenda Initiative: Einigung Handelserleichterung Elemente World Trade Agenda Initiative: Produktdeckung der IT Vereinbarung Elemente World Trade Agenda Initiative: Mehrseitige Rahmenbedingungen für internationale Investitionen Elemente World Trade Agenda Initiative: multilaterale und sektorelle Verhandlungs-Herangehensweisen
3.228) 3.229) 3.230) 3.231) 3.232) 3.233) 3.234) 3.235) 3.236) 3.237) 3.238) 3.240) 3.241) 3.242) 3.243)	sq_201204_5 sq_201207_1 sq_201210_1 sq_201210_2 sq_201210_3 sq_201210_4 sq_201210_6 sq_201301_1 sq_201301_2 sq_201304_1 sq_201304_2 sq_201304_3 sq_201304_4 sq_201304_6	Rio+20 outcomes: understanding of conditions for green economy multilat. agreement for framework of enforceable global rules emphasis on ethics improving economy anti-corruption factors: transparency anti-corruption factors: sectoral initiatives anti-corruption factors: private sector in review mechanisms anti-corruption factors: public-private partnerships on capacity- building and training anti-corruption factors: business codes of conduct SME bank credits affected by financial crisis SME essential for economy assessment of World Trade Agenda initiative World Trade Agenda initiative elements: trade facilitation agreement World Trade Agenda initiative elements: product coverage of IT agreement World Trade Agenda initiative elements: multilat framework for internat. investment World Trade Agenda initiative elements: multilat and sectoral negotiating approaches World Trade Agenda initiative elements: lower barriers for trade of environmental goods/services	Rio+20 Ergebnisse: Verstehen der Bedingungen für grüne Wirtschaft Mehrseitige einigung für Rahmenbedingungen für durchführbare globalöe Regelungen Betonung auf Ethik-verbessernde Wirtschaft Anti-Korruptions Faktoren: Transparenz Anti-Korruptions faktoren: sektorielle Initiativen Anti-Korruptions Faktoren: Privater Sektor in Prüfungsmechanismus Anti-Korruptions Faktoren: öffentlich-private Partnerschaft bzgl. Kapazitätenbildung und-training Anti-Korruptions Faktoren: Geschäfts-Verhaltenskodex SME Bankkredite beeinflusst von der Finanzkrise SME essentiell für die Wirtschaft Beurteilung der World Trade Agenda Initiative Elemente World Trade Agenda Initiative: Einigung Handelserleichterung Elemente World Trade Agenda Initiative: Produktdeckung der IT Vereinbarung Elemente World Trade Agenda Initiative: multilaterale und sektorelle Verhandlungs-Herangehensweisen Elemente World Trade Agenda Initiative: geringere Handelsbarrieren für Umweltgüter/-dienstleistungen
3.228) 3.229) 3.230) 3.231) 3.232) 3.233) 3.234) 3.235) 3.236) 3.237) 3.238) 3.239) 3.240) 3.241)	sq_201204_5 sq_201207_1 sq_201210_1 sq_201210_2 sq_201210_3 sq_201210_4 sq_201210_5 sq_201210_6 sq_201301_1 sq_201301_2 sq_201304_1 sq_201304_2 sq_201304_3 sq_201304_5	Rio+20 outcomes: understanding of conditions for green economy multilat. agreement for framework of enforceable global rules emphasis on ethics improving economy anti-corruption factors: transparency anti-corruption factors: sectoral initiatives anti-corruption factors: private sector in review mechanisms anti-corruption factors: public-private partnerships on capacity- building and training anti-corruption factors: business codes of conduct SME bank credits affected by financial crisis SME essential for economy assessment of World Trade Agenda initiative World Trade Agenda initiative elements: trade facilitation agreement World Trade Agenda initiative elements: product coverage of IT agreement World Trade Agenda initiative elements: multilat framework for internat. investment World Trade Agenda initiative elements: multilat and sectoral negotiating approaches World Trade Agenda initiative elements: lower barriers for trade of environmental goods/services World Trade Agenda initiative elements: trade rules compatibility	Rio+20 Ergebnisse: Verstehen der Bedingungen für grüne Wirtschaft Mehrseitige einigung für Rahmenbedingungen für durchführbare globalöe Regelungen Betonung auf Ethik-verbessernde Wirtschaft Anti-Korruptions Faktoren: Transparenz Anti-Korruptions faktoren: sektorielle Initiativen Anti-Korruptions Faktoren: Privater Sektor in Prüfungsmechanismus Anti-Korruptions Faktoren: öffentlich-private Partnerschaft bzgl. Kapazitätenbildung und-training Anti-Korruptions Faktoren: Geschäfts-Verhaltenskodex SME Bankkredite beeinflusst von der Finanzkrise SME essentiell für die Wirtschaft Beurteilung der World Trade Agenda Initiative Elemente World Trade Agenda Initiative: Einigung Handelserleichterung Elemente World Trade Agenda Initiative: Mehrseitige Rahmenbedingungen für internationale Investitionen Elemente World Trade Agenda Initiative: multilaterale und sektorelle Verhandlungs-Herangehensweisen Elemente World Trade Agenda Initiative: geringere Handelsbarrieren für Umweltgüter/-dienstleistungen Elemente World Trade agenda Initiative: Kompatibilität von Handelsregelungen
3.228) 3.229) 3.230) 3.231) 3.232) 3.233) 3.234) 3.235) 3.236) 3.237) 3.238) 3.240) 3.241) 3.242) 3.243) 3.244)	sq_201204_5 sq_201207_1 sq_201210_1 sq_201210_2 sq_201210_3 sq_201210_4 sq_201210_5 sq_201210_6 sq_201301_1 sq_201304_1 sq_201304_2 sq_201304_3 sq_201304_4 sq_201304_5 sq_201304_6 sq_201304_7	Rio+20 outcomes: understanding of conditions for green economy multilat. agreement for framework of enforceable global rules emphasis on ethics improving economy anti-corruption factors: transparency anti-corruption factors: sectoral initiatives anti-corruption factors: private sector in review mechanisms anti-corruption factors: public-private partnerships on capacity- building and training anti-corruption factors: business codes of conduct SME bank credits affected by financial crisis SME essential for economy assessment of World Trade Agenda initiative World Trade Agenda initiative elements: trade facilitation agreement World Trade Agenda initiative elements: multilat framework for internat. investment World Trade Agenda initiative elements: multilat and sectoral negotiating approaches World Trade Agenda initiative elements: lower barriers for trade of environmental goods/services World Trade Agenda initiative elements: trade rules compatibility World Trade Agenda initiative elements: modern negotiating	Rio+20 Ergebnisse: Verstehen der Bedingungen für grüne Wirtschaft Mehrseitige einigung für Rahmenbedingungen für durchführbare globalöe Regelungen Betonung auf Ethik-verbessernde Wirtschaft Anti-Korruptions Faktoren: Transparenz Anti-Korruptions faktoren: sektorielle Initiativen Anti-Korruptions Faktoren: Privater Sektor in Prüfungsmechanismus Anti-Korruptions Faktoren: öffentlich-private Partnerschaft bzgl. Kapazitätenbildung und-training Anti-Korruptions Faktoren: Geschäfts-Verhaltenskodex SME Bankkredite beeinflusst von der Finanzkrise SME essentiell für die Wirtschaft Beurteilung der World Trade Agenda Initiative Elemente World Trade Agenda Initiative: Einigung Handelserleichterung Elemente World Trade Agenda Initiative: Produktdeckung der IT Vereinbarung Elemente World Trade Agenda Initiative: multilaterale und sektorelle Verhandlungs-Herangehensweisen Elemente World Trade Agenda Initiative: geringere Handelsbarrieren für Umweltgüter/-dienstleistungen
3.228) 3.229) 3.230) 3.231) 3.232) 3.233) 3.234) 3.235) 3.236) 3.237) 3.238) 3.240) 3.241) 3.242) 3.243) 3.244) 3.245)	sq_201204_5 sq_201207_1 sq_201210_1 sq_201210_2 sq_201210_3 sq_201210_4 sq_201210_6 sq_201301_1 sq_201304_1 sq_201304_2 sq_201304_3 sq_201304_4 sq_201304_5 sq_201304_6 sq_201304_7 sq_201304_8	Rio+20 outcomes: understanding of conditions for green economy multilat. agreement for framework of enforceable global rules emphasis on ethics improving economy anti-corruption factors: transparency anti-corruption factors: sectoral initiatives anti-corruption factors: private sector in review mechanisms anti-corruption factors: public-private partnerships on capacity- building and training anti-corruption factors: business codes of conduct SME bank credits affected by financial crisis SME essential for economy assessment of World Trade Agenda initiative World Trade Agenda initiative elements: trade facilitation agreement World Trade Agenda initiative elements: product coverage of IT agreement World Trade Agenda initiative elements: multilat framework for internat. investment World Trade Agenda initiative elements: multilat and sectoral negotiating approaches World Trade Agenda initiative elements: lower barriers for trade of environmental goods/services World Trade Agenda initiative elements: trade rules compatibility	Rio+20 Ergebnisse: Verstehen der Bedingungen für grüne Wirtschaft Mehrseitige einigung für Rahmenbedingungen für durchführbare globalöe Regelungen Betonung auf Ethik-verbessernde Wirtschaft Anti-Korruptions Faktoren: Transparenz Anti-Korruptions faktoren: sektorielle Initiativen Anti-Korruptions Faktoren: Privater Sektor in Prüfungsmechanismus Anti-Korruptions Faktoren: öffentlich-private Partnerschaft bzgl. Kapazitätenbildung und-training Anti-Korruptions Faktoren: Geschäfts-Verhaltenskodex SME Bankkredite beeinflusst von der Finanzkrise SME essentiell für die Wirtschaft Beurteilung der World Trade Agenda Initiative Elemente World Trade Agenda Initiative: Einigung Handelserleichterung Elemente World Trade Agenda Initiative: Mehrseitige Rahmenbedingungen für internationale Investitionen Elemente World Trade Agenda Initiative: multilaterale und sektorelle Verhandlungs-Herangehensweisen Elemente World Trade Agenda Initiative: geringere Handelsbarrieren für Umweltgüter/-dienstleistungen Elemente World Trade agenda Initiative: Kompatibilität von Handelsregelungen
3.228) 3.229) 3.230) 3.231) 3.232) 3.233) 3.234) 3.235) 3.236) 3.237) 3.238) 3.240) 3.241) 3.242) 3.243) 3.244)	sq_201204_5 sq_201207_1 sq_201210_1 sq_201210_2 sq_201210_3 sq_201210_4 sq_201210_5 sq_201210_6 sq_201301_1 sq_201304_1 sq_201304_2 sq_201304_3 sq_201304_4 sq_201304_5 sq_201304_5 sq_201304_7 sq_201304_8 sq_201307_1	Rio+20 outcomes: understanding of conditions for green economy multilat. agreement for framework of enforceable global rules emphasis on ethics improving economy anti-corruption factors: transparency anti-corruption factors: sectoral initiatives anti-corruption factors: private sector in review mechanisms anti-corruption factors: public-private partnerships on capacity- building and training anti-corruption factors: business codes of conduct SME bank credits affected by financial crisis SME essential for economy assessment of World Trade Agenda initiative World Trade Agenda initiative elements: trade facilitation agreement World Trade Agenda initiative elements: multilat framework for internat. investment World Trade Agenda initiative elements: multilat and sectoral negotiating approaches World Trade Agenda initiative elements: lower barriers for trade of environmental goods/services World Trade Agenda initiative elements: trade rules compatibility World Trade Agenda initiative elements: modern negotiating	Rio+20 Ergebnisse: Verstehen der Bedingungen für grüne Wirtschaft Mehrseitige einigung für Rahmenbedingungen für durchführbare globalöe Regelungen Betonung auf Ethik-verbessernde Wirtschaft Anti-Korruptions Faktoren: Transparenz Anti-Korruptions Faktoren: sektorielle Initiativen Anti-Korruptions Faktoren: Privater Sektor in Prüfungsmechanismus Anti-Korruptions Faktoren: öffentlich-private Partnerschaft bzgl. Kapazitätenbildung und-training Anti-Korruptions Faktoren: Geschäfts-Verhaltenskodex SME Bankkredite beeinflusst von der Finanzkrise SME essentiell für die Wirtschaft Beurteilung der World Trade Agenda Initiative Elemente World Trade Agenda Initiative: Einigung Handelserleichterung Elemente World Trade Agenda Initiative: Produktdeckung der IT Vereinbarung Elemente World Trade Agenda Initiative: multilaterale und sektorelle Verhandlungs-Herangehensweisen Elemente World Trade Agenda Initiative: geringere Handelsbarrieren für Umweltgüter/-dienstleistungen Elemente World Trade agenda Initiative: Kompatibilität von Handelsregelungen Elemente der World Trade Agenda Initiative: moderne Verhandlungs-
3.228) 3.229) 3.230) 3.231) 3.232) 3.233) 3.234) 3.235) 3.236) 3.237) 3.238) 3.240) 3.241) 3.242) 3.243) 3.244) 3.245)	sq_201204_5 sq_201207_1 sq_201210_1 sq_201210_2 sq_201210_3 sq_201210_4 sq_201210_6 sq_201301_1 sq_201304_1 sq_201304_2 sq_201304_3 sq_201304_4 sq_201304_5 sq_201304_6 sq_201304_7 sq_201304_8	Rio+20 outcomes: understanding of conditions for green economy multilat. agreement for framework of enforceable global rules emphasis on ethics improving economy anti-corruption factors: transparency anti-corruption factors: sectoral initiatives anti-corruption factors: private sector in review mechanisms anti-corruption factors: public-private partnerships on capacity- building and training anti-corruption factors: business codes of conduct SME bank credits affected by financial crisis SME essential for economy assessment of World Trade Agenda initiative World Trade Agenda initiative elements: trade facilitation agreement World Trade Agenda initiative elements: product coverage of IT agreement World Trade Agenda initiative elements: multilat framework for internat. investment World Trade Agenda initiative elements: multilat and sectoral negotiating approaches World Trade Agenda initiative elements: lower barriers for trade of environmental goods/services World Trade Agenda initiative elements: trade rules compatibility World Trade Agenda initiative elements: modern negotiating approaches	Rio+20 Ergebnisse: Verstehen der Bedingungen für grüne Wirtschaft Mehrseitige einigung für Rahmenbedingungen für durchführbare globalöe Regelungen Betonung auf Ethik-verbessernde Wirtschaft Anti-Korruptions Faktoren: Transparenz Anti-Korruptions faktoren: sektorielle Initiativen Anti-Korruptions Faktoren: Privater Sektor in Prüfungsmechanismus Anti-Korruptions Faktoren: öffentlich-private Partnerschaft bzgl. Kapazitätenbildung und-training Anti-Korruptions Faktoren: Geschäfts-Verhaltenskodex SME Bankkredite beeinflusst von der Finanzkrise SME essentiell für die Wirtschaft Beurteilung der World Trade Agenda Initiative Elemente World Trade Agenda Initiative: Einigung Handelserleichterung Elemente World Trade Agenda Initiative: Produktdeckung der IT Vereinbarung Elemente World Trade Agenda Initiative: multilaterale und sektorelle Verhandlungs-Herangehensweisen Elemente World Trade Agenda Initiative: geringere Handelsbarrieren für Umweltgüter/-dienstleistungen Elemente World Trade agenda Initiative: Kompatibilität von Handelsregelungen Elemente der World Trade Agenda Initiative: moderne Verhandlungs-Herangehensweisen
3.228) 3.229) 3.230) 3.231) 3.232) 3.233) 3.234) 3.235) 3.236) 3.237) 3.238) 3.240) 3.241) 3.242) 3.243) 3.244) 3.245) 3.246)	sq_201204_5 sq_201207_1 sq_201210_1 sq_201210_2 sq_201210_3 sq_201210_4 sq_201210_5 sq_201210_6 sq_201301_1 sq_201304_1 sq_201304_2 sq_201304_3 sq_201304_4 sq_201304_5 sq_201304_5 sq_201304_7 sq_201304_8 sq_201307_1	Rio+20 outcomes: understanding of conditions for green economy multilat. agreement for framework of enforceable global rules emphasis on ethics improving economy anti-corruption factors: transparency anti-corruption factors: sectoral initiatives anti-corruption factors: private sector in review mechanisms anti-corruption factors: public-private partnerships on capacity- building and training anti-corruption factors: business codes of conduct SME bank credits affected by financial crisis SME essential for economy assessment of World Trade Agenda initiative World Trade Agenda initiative elements: trade facilitation agreement World Trade Agenda initiative elements: product coverage of IT agreement World Trade Agenda initiative elements: multilat framework for internat. investment World Trade Agenda initiative elements: multilat and sectoral negotiating approaches World Trade Agenda initiative elements: lower barriers for trade of environmental goods/services World Trade Agenda initiative elements: trade rules compatibility World Trade Agenda initiative elements: modern negotiating approaches tax most burdensome for administration	Rio+20 Ergebnisse: Verstehen der Bedingungen für grüne Wirtschaft Mehrseitige einigung für Rahmenbedingungen für durchführbare globalöe Regelungen Betonung auf Ethik-verbessernde Wirtschaft Anti-Korruptions Faktoren: Transparenz Anti-Korruptions faktoren: sektorielle Initiativen Anti-Korruptions Faktoren: Privater Sektor in Prüfungsmechanismus Anti-Korruptions Faktoren: öffentlich-private Partnerschaft bzgl. Kapazitätenbildung und-training Anti-Korruptions Faktoren: Geschäfts-Verhaltenskodex SME Bankkredite beeinflusst von der Finanzkrise SME essentiell für die Wirtschaft Beurteilung der World Trade Agenda Initiative Elemente World Trade Agenda Initiative: Einigung Handelserleichterung Elemente World Trade Agenda Initiative: Produktdeckung der IT Vereinbarung Elemente World Trade Agenda Initiative: multilaterale und sektorelle Verhandlungs-Herangehensweisen Elemente World Trade Agenda Initiative: geringere Handelsbarrieren für Umweltgüter/-dienstleistungen Elemente World Trade agenda Initiative: Kompatibilität von Handelsregelungen Elemente der World Trade Agenda Initiative: moderne Verhandlungs-Herangehensweisen Steuer, die Verwaltung am meisten belastet
3.228) 3.229) 3.230) 3.231) 3.232) 3.233) 3.234) 3.235) 3.236) 3.237) 3.238) 3.240) 3.241) 3.242) 3.243) 3.244) 3.245) 3.246) 3.247)	sq_201204_5 sq_201207_1 sq_201210_1 sq_201210_2 sq_201210_3 sq_201210_4 sq_201210_5 sq_201210_6 sq_201301_1 sq_201304_1 sq_201304_2 sq_201304_3 sq_201304_5 sq_201304_5 sq_201304_6 sq_201304_7 sq_201304_8 sq_201307_1 sq_201307_2	Rio+20 outcomes: understanding of conditions for green economy multilat. agreement for framework of enforceable global rules emphasis on ethics improving economy anti-corruption factors: transparency anti-corruption factors: sectoral initiatives anti-corruption factors: private sector in review mechanisms anti-corruption factors: public-private partnerships on capacity- building and training anti-corruption factors: business codes of conduct SME bank credits affected by financial crisis SME essential for economy assessment of World Trade Agenda initiative World Trade Agenda initiative elements: trade facilitation agreement World Trade Agenda initiative elements: product coverage of IT agreement World Trade Agenda initiative elements: multilat framework for internat. investment World Trade Agenda initiative elements: lower barriers for trade of environmental goods/services World Trade Agenda initiative elements: trade rules compatibility World Trade Agenda initiative elements: modern negotiating approaches tax most burdensome for administration legal tax competition WTO agreement on trade facilitation	Rio+20 Ergebnisse: Verstehen der Bedingungen für grüne Wirtschaft Mehrseitige einigung für Rahmenbedingungen für durchführbare globalöe Regelungen Betonung auf Ethik-verbessernde Wirtschaft Anti-Korruptions Faktoren: Transparenz Anti-Korruptions Faktoren: sektorielle Initiativen Anti-Korruptions Faktoren: Privater Sektor in Prüfungsmechanismus Anti-Korruptions Faktoren: Öffentlich-private Partnerschaft bzgl. Kapazitätenbildung und-training Anti-Korruptions Faktoren: Geschäfts-Verhaltenskodex SME Bankkredite beeinflusst von der Finanzkrise SME essentiell für die Wirtschaft Beurteilung der World Trade Agenda Initiative Elemente World Trade Agenda Initiative: Einigung Handelserleichterung Elemente World Trade Agenda Initiative: Mehrseitige Rahmenbedingungen für internationale Investititonen Elemente World Trade Agenda Initiative: multilaterale und sektorelle Verhandlungs-Herangehensweisen Elemente World Trade Agenda Initiative: geringere Handelsbarrieren für Umweltgüter/-dienstleistungen Elemente World Trade Agenda Initiative: Kompatibilität von Handelsregelungen Elemente der World Trade Agenda Initiative: moderne Verhandlungs-Herangehensweisen Steuer, die Verwaltung am meisten belastet Legaler Steuerwettbewerb WTO Einigung über Handelserleichterung
3.228) 3.229) 3.230) 3.231) 3.232) 3.233) 3.234) 3.235) 3.236) 3.237) 3.238) 3.240) 3.241) 3.242) 3.243) 3.244) 3.245) 3.246) 3.247) 3.248)	sq_201204_5 sq_201207_1 sq_201210_1 sq_201210_2 sq_201210_3 sq_201210_4 sq_201210_6 sq_201301_1 sq_201304_1 sq_201304_2 sq_201304_3 sq_201304_4 sq_201304_5 sq_201304_6 sq_201304_7 sq_201304_7 sq_201307_1 sq_201307_1 sq_201307_2 sq_201310_1	Rio+20 outcomes: understanding of conditions for green economy multilat. agreement for framework of enforceable global rules emphasis on ethics improving economy anti-corruption factors: transparency anti-corruption factors: sectoral initiatives anti-corruption factors: private sector in review mechanisms anti-corruption factors: public-private partnerships on capacity- building and training anti-corruption factors: business codes of conduct SME bank credits affected by financial crisis SME essential for economy assessment of World Trade Agenda initiative World Trade Agenda initiative elements: trade facilitation agreement World Trade Agenda initiative elements: product coverage of IT agreement World Trade Agenda initiative elements: multilat framework for internat. investment World Trade Agenda initiative elements: lower barriers for trade of environmental goods/services World Trade Agenda initiative elements: trade rules compatibility World Trade Agenda initiative elements: modern negotiating approaches tax most burdensome for administration legal tax competition WTO agreement on trade facilitation WTO agreement on negotiating approaches to liberalize multilat.	Rio+20 Ergebnisse: Verstehen der Bedingungen für grüne Wirtschaft Mehrseitige einigung für Rahmenbedingungen für durchführbare globalöe Regelungen Betonung auf Ethik-verbessernde Wirtschaft Anti-Korruptions Faktoren: Transparenz Anti-Korruptions Faktoren: sektorielle Initiativen Anti-Korruptions Faktoren: Privater Sektor in Prüfungsmechanismus Anti-Korruptions Faktoren: öffentlich-private Partnerschaft bzgl. Kapazitätenbildung und-training Anti-Korruptions Faktoren: Geschäfts-Verhaltenskodex SME Bankkredite beeinflusst von der Finanzkrise SME essentiell für die Wirtschaft Beurteilung der World Trade Agenda Initiative Elemente World Trade Agenda Initiative: Einigung Handelserleichterung Elemente World Trade Agenda Initiative: Mehrseitige Rahmenbedingungen für internationale Investititonen Elemente World Trade Agenda Initiative: multilaterale und sektorelle Verhandlungs-Herangehensweisen Elemente World Trade Agenda Initiative: geringere Handelsbarrieren für Umweltgüter/-dienstleistungen Elemente World Trade Agenda Initiative: Kompatibilität von Handelsregelungen Elemente der World Trade Agenda Initiative: moderne Verhandlungs-Herangehensweisen Steuer, die Verwaltung am meisten belastet Legaler Steuerwettbewerb WTO Einigung über Handelserleichterung WTO Einigung über Vehandlungsweisen um multilateralen Welthandel zu
3.228) 3.229) 3.230) 3.231) 3.232) 3.233) 3.234) 3.235) 3.236) 3.237) 3.238) 3.240) 3.241) 3.242) 3.243) 3.244) 3.245) 3.246) 3.247) 3.248)	sq_201204_5 sq_201207_1 sq_201210_1 sq_201210_2 sq_201210_3 sq_201210_4 sq_201210_6 sq_201301_1 sq_201304_1 sq_201304_2 sq_201304_3 sq_201304_5 sq_201304_6 sq_201304_7 sq_201304_8 sq_201307_1 sq_201307_2 sq_201310_1 sq_201310_2	Rio+20 outcomes: understanding of conditions for green economy multilat. agreement for framework of enforceable global rules emphasis on ethics improving economy anti-corruption factors: transparency anti-corruption factors: private sector in review mechanisms anti-corruption factors: public-private partnerships on capacity- building and training anti-corruption factors: business codes of conduct SME bank credits affected by financial crisis SME essential for economy assessment of World Trade Agenda initiative World Trade Agenda initiative elements: trade facilitation agreement World Trade Agenda initiative elements: multilat framework for internat. investment World Trade Agenda initiative elements: multilat and sectoral negotiating approaches World Trade Agenda initiative elements: lower barriers for trade of environmental goods/services World Trade Agenda initiative elements: modern negotiating approaches tax most burdensome for administration legal tax competition WTO agreement on trade facilitation WTO agreement on negotiating approaches to liberalize multilat. world trade	Rio+20 Ergebnisse: Verstehen der Bedingungen für grüne Wirtschaft Mehrseitige einigung für Rahmenbedingungen für durchführbare globalöe Regelungen Betonung auf Ethik-verbessernde Wirtschaft Anti-Korruptions Faktoren: Transparenz Anti-Korruptions Faktoren: Privater Sektor in Prüfungsmechanismus Anti-Korruptions Faktoren: öffentlich-private Partnerschaft bzgl. Kapazitätenbildung und-training Anti-Korruptions Faktoren: Geschäfts-Verhaltenskodex SME Bankkredite beeinflusst von der Finanzkrise SME essentiell für die Wirtschaft Beurteilung der World Trade Agenda Initiative Elemente World Trade Agenda Initiative: Einigung Handelserleichterung Elemente World Trade Agenda Initiative: Produktdeckung der IT Vereinbarung Elemente World Trade Agenda Initiative: multilaterale und sektorelle Verhandlungs-Herangehensweisen Elemente World Trade Agenda Initiative: geringere Handelsbarrieren für Umweltgüter/-dienstleistungen Elemente World Trade Agenda Initiative: kompatibilität von Handelsregelungen Elemente World Trade Agenda Initiative: moderne Verhandlungs- Herangehensweisen Steuer, die Verwaltung am meisten belastet Legaler Steuerwettbewerb WTO Einigung über Handelserleichterung WTO Einigung über Vehandlungsweisen um multilateralen Welthandel zu liberalisieren
3.228) 3.229) 3.230) 3.231) 3.232) 3.233) 3.234) 3.235) 3.236) 3.237) 3.238) 3.240) 3.241) 3.242) 3.243) 3.244) 3.245) 3.246) 3.247) 3.248)	sq_201204_5 sq_201207_1 sq_201210_1 sq_201210_2 sq_201210_3 sq_201210_4 sq_201210_6 sq_201301_1 sq_201304_1 sq_201304_2 sq_201304_3 sq_201304_4 sq_201304_5 sq_201304_6 sq_201304_7 sq_201304_7 sq_201307_1 sq_201307_1 sq_201307_2 sq_201310_1	Rio+20 outcomes: understanding of conditions for green economy multilat. agreement for framework of enforceable global rules emphasis on ethics improving economy anti-corruption factors: transparency anti-corruption factors: sectoral initiatives anti-corruption factors: public-private partnerships on capacity- building and training anti-corruption factors: business codes of conduct SME bank credits affected by financial crisis SME essential for economy assessment of World Trade Agenda initiative World Trade Agenda initiative elements: trade facilitation agreement World Trade Agenda initiative elements: multilat framework for internat. investment World Trade Agenda initiative elements: multilat and sectoral negotiating approaches World Trade Agenda initiative elements: lower barriers for trade of environmental goods/services World Trade Agenda initiative elements: trade rules compatibility World Trade Agenda initiative elements: trade rules compatibility World Trade Agenda initiative elements: modern negotiating approaches tax most burdensome for administration legal tax competition WTO agreement on trade facilitation WTO agreement on negotiating approaches to liberalize multilat. world trade effect of less expansionary US monetary policy on your: GDP	Rio+20 Ergebnisse: Verstehen der Bedingungen für grüne Wirtschaft Mehrseitige einigung für Rahmenbedingungen für durchführbare globalöe Regelungen Betonung auf Ethik-verbessernde Wirtschaft Anti-Korruptions Faktoren: Transparenz Anti-Korruptions Faktoren: sektorielle Initiativen Anti-Korruptions Faktoren: Offentlich-private Partnerschaft bzgl. Kapazitätenbildung und-training Anti-Korruptions Faktoren: Geschäfts-Verhaltenskodex SME Bankkredite beeinflusst von der Finanzkrise SME essentiell für die Wirtschaft Beurteilung der World Trade Agenda Initiative Elemente World Trade Agenda Initiative: Einigung Handelserleichterung Elemente World Trade Agenda Initiative: Mehrseitige Rahmenbedingungen für internationale Investititonen Elemente World Trade Agenda Initiative: multilaterale und sektorelle Verhandlungs-Herangehensweisen Elemente World Trade Agenda Initiative: geringere Handelsbarrieren für Umweltgüter/-dienstleistungen Elemente World Trade Agenda Initiative: Kompatibilität von Handelsregelungen Elemente World Trade Agenda Initiative: moderne Verhandlungs-Herangehensweisen Steuer, die Verwaltung am meisten belastet Legaler Steuerwettbewerb WTO Einigung über Handelserleichterung WTO Einigung über Vehandlungsweisen um multilateralen Welthandel zu
3.228) 3.229) 3.230) 3.231) 3.232) 3.233) 3.234) 3.235) 3.236) 3.237) 3.238) 3.240) 3.241) 3.242) 3.243) 3.244) 3.245) 3.246) 3.247) 3.248) 3.249) 3.250)	sq_201204_5 sq_201207_1 sq_201210_1 sq_201210_2 sq_201210_3 sq_201210_4 sq_201210_6 sq_201301_1 sq_201304_1 sq_201304_2 sq_201304_3 sq_201304_4 sq_201304_5 sq_201304_6 sq_201304_7 sq_201304_7 sq_201307_1 sq_201307_1 sq_201307_2 sq_201310_1 sq_201310_2 sq_201401_1	Rio+20 outcomes: understanding of conditions for green economy multilat. agreement for framework of enforceable global rules emphasis on ethics improving economy anti-corruption factors: transparency anti-corruption factors: sectoral initiatives anti-corruption factors: private sector in review mechanisms anti-corruption factors: public-private partnerships on capacity- building and training anti-corruption factors: business codes of conduct SME bank credits affected by financial crisis SME essential for economy assessment of World Trade Agenda initiative World Trade Agenda initiative elements: trade facilitation agreement World Trade Agenda initiative elements: multilat framework for internat. investment World Trade Agenda initiative elements: multilat and sectoral negotiating approaches World Trade Agenda initiative elements: lower barriers for trade of environmental goods/services World Trade Agenda initiative elements: trade rules compatibility World Trade Agenda initiative elements: modern negotiating approaches tax most burdensome for administration legal tax competition WTO agreement on trade facilitation WTO agreement on negotiating approaches to liberalize multilat. world trade effect of less expansionary US monetary policy on your: exchange rate	Rio+20 Ergebnisse: Verstehen der Bedingungen für grüne Wirtschaft Mehrseitige einigung für Rahmenbedingungen für durchführbare globalöe Regelungen Betonung auf Ethik-verbessernde Wirtschaft Anti-Korruptions Faktoren: Transparenz Anti-Korruptions Faktoren: sektorielle Initiativen Anti-Korruptions Faktoren: öffentlich-private Partnerschaft bzgl. Kapazitätenbildung und-training Anti-Korruptions Faktoren: Geschäfts-Verhaltenskodex SME Bankkredite beeinflusst von der Finanzkrise SME essentiell für die Wirtschaft Beurteilung der World Trade Agenda Initiative Elemente World Trade Agenda Initiative: Einigung Handelserleichterung Elemente World Trade Agenda Initiative: Produktdeckung der IT Vereinbarung Elemente World Trade Agenda Initiative: multilaterale und sektorelle Verhandlungs-Herangehensweisen Elemente World Trade Agenda Initiative: geringere Handelsbarrieren für Umweltgüter/-dienstleistungen Elemente World Trade Agenda Initiative: kompatibilität von Handelsregelungen Elemente World Trade Agenda Initiative: moderne Verhandlungs-Herangehensweisen Elemente der World Trade Agenda Initiative: moderne Verhandlungs-Herangehensweisen Steuer, die Verwaltung am meisten belastet Legaler Steuerwettbewerb WTO Einigung über Handelserleichterung WTO Einigung über Vehandlungsweisen um multilateralen Welthandel zu liberalisieren
3.228) 3.229) 3.230) 3.231) 3.232) 3.233) 3.234) 3.235) 3.236) 3.237) 3.238) 3.240) 3.241) 3.242) 3.243) 3.244) 3.245) 3.246) 3.247) 3.248)	sq_201204_5 sq_201207_1 sq_201210_1 sq_201210_2 sq_201210_3 sq_201210_4 sq_201210_6 sq_201301_1 sq_201304_1 sq_201304_2 sq_201304_3 sq_201304_5 sq_201304_6 sq_201304_7 sq_201304_8 sq_201307_1 sq_201307_2 sq_201310_1 sq_201310_2	Rio+20 outcomes: understanding of conditions for green economy multilat. agreement for framework of enforceable global rules emphasis on ethics improving economy anti-corruption factors: transparency anti-corruption factors: sectoral initiatives anti-corruption factors: private sector in review mechanisms anti-corruption factors: public-private partnerships on capacity- building and training anti-corruption factors: business codes of conduct SME bank credits affected by financial crisis SME essential for economy assessment of World Trade Agenda initiative World Trade Agenda initiative elements: trade facilitation agreement World Trade Agenda initiative elements: product coverage of IT agreement World Trade Agenda initiative elements: multilat framework for internat. investment World Trade Agenda initiative elements: multilat and sectoral negotiating approaches World Trade Agenda initiative elements: lower barriers for trade of environmental goods/services World Trade Agenda initiative elements: trade rules compatibility World Trade Agenda initiative elements: modern negotiating approaches tax most burdensome for administration legal tax competition WTO agreement on rade facilitation WTO agreement on regotiating approaches to liberalize multilat. world trade effect of less expansionary US monetary policy on your: exchange rate per US\$	Rio+20 Ergebnisse: Verstehen der Bedingungen für grüne Wirtschaft Mehrseitige einigung für Rahmenbedingungen für durchführbare globalöe Regelungen Betonung auf Ethik-verbessernde Wirtschaft Anti-Korruptions Faktoren: Transparenz Anti-Korruptions faktoren: sektorielle Initiativen Anti-Korruptions Faktoren: Privater Sektor in Prüfungsmechanismus Anti-Korruptions Faktoren: öffentlich-private Partnerschaft bzgl. Kapazitätenbildung und-training Anti-Korruptions Faktoren: Geschäfts-Verhaltenskodex SME Bankkredite beeinflusst von der Finanzkrise SME essentiell für die Wirtschaft Beurteilung der World Trade Agenda Initiative Elemente World Trade Agenda Initiative: Einigung Handelserleichterung Elemente World Trade Agenda Initiative: Produktdeckung der IT Vereinbarung Elemente World Trade Agenda Initiative: Mehrseitige Rahmenbedingungen für internationale Investititonen Elemente World Trade Agenda Initiative: multilaterale und sektorelle Verhandlungs-Herangehensweisen Elemente World Trade Agenda Initiative: geringere Handelsbarrieren für Umweltgüter/-dienstleistungen Elemente World Trade agenda Initiative: Kompatibilität von Handelsregelungen Elemente der World Trade Agenda Initiative: moderne Verhandlungs-Herangehensweisen Steuer, die Verwaltung am meisten belastet Legaler Steuerwettbewerb WTO Einigung über Handelserleichterung WTO Einigung über Vehandlungsweisen um multilateralen Welthandel zu liberalisieren Effekt von weniger expansiver US Geldpolitik auf Ihren: Wechselkurs pro US\$
3.228) 3.229) 3.230) 3.231) 3.232) 3.233) 3.234) 3.235) 3.236) 3.237) 3.238) 3.240) 3.241) 3.242) 3.243) 3.244) 3.245) 3.244) 3.245) 3.246) 3.247) 3.248) 3.249) 3.250)	sq_201204_5 sq_201207_1 sq_201210_1 sq_201210_2 sq_201210_3 sq_201210_4 sq_201210_5 sq_201210_6 sq_201301_1 sq_201304_1 sq_201304_2 sq_201304_3 sq_201304_5 sq_201304_6 sq_201304_7 sq_201304_7 sq_201307_1 sq_201307_2 sq_201310_1 sq_201310_1 sq_201310_2 sq_201401_1 sq_201401_2	Rio+20 outcomes: understanding of conditions for green economy multilat. agreement for framework of enforceable global rules emphasis on ethics improving economy anti-corruption factors: transparency anti-corruption factors: sectoral initiatives anti-corruption factors: private sector in review mechanisms anti-corruption factors: public-private partnerships on capacity- building and training anti-corruption factors: business codes of conduct SME bank credits affected by financial crisis SME essential for economy assessment of World Trade Agenda initiative World Trade Agenda initiative elements: trade facilitation agreement World Trade Agenda initiative elements: product coverage of IT agreement World Trade Agenda initiative elements: multilat framework for internat. investment World Trade Agenda initiative elements: multilat and sectoral negotiating approaches World Trade Agenda initiative elements: lower barriers for trade of environmental goods/services World Trade Agenda initiative elements: trade rules compatibility World Trade Agenda initiative elements: modern negotiating approaches tax most burdensome for administration legal tax competition WTO agreement on trade facilitation WTO agreement on repotiating approaches to liberalize multilat. world trade effect of less expansionary US monetary policy on your: exchange rate per US\$ effect of less expansionary US monetary policy on your: portfolio	Rio+20 Ergebnisse: Verstehen der Bedingungen für grüne Wirtschaft Mehrseitige einigung für Rahmenbedingungen für durchführbare globalöe Regelungen Betonung auf Ethik-verbessernde Wirtschaft Anti-Korruptions Faktoren: Transparenz Anti-Korruptions Faktoren: Privater Sektor in Prüfungsmechanismus Anti-Korruptions Faktoren: Offentlich-private Partnerschaft bzgl. Kapazitätenbildung und-training Anti-Korruptions Faktoren: Geschäfts-Verhaltenskodex SME Bankkredite beeinflusst von der Finanzkrise SME essentiell für die Wirtschaft Beurteilung der World Trade Agenda Initiative Elemente World Trade Agenda Initiative: Einigung Handelserleichterung Elemente World Trade Agenda Initiative: Mehrseitige Rahmenbedingungen für internationale Investitionen Elemente World Trade Agenda Initiative: multilaterale und sektorelle Verhandlungs-Herangehensweisen Elemente World Trade Agenda Initiative: geringere Handelsbarrieren für Umweltgüter/-dienstleistungen Elemente World Trade agenda Initiative: Kompatibilität von Handelsregelungen Elemente World Trade Agenda Initiative: moderne Verhandlungs-Herangehensweisen Steuer, die Verwaltung am meisten belastet Legaler Steuerwettbewerb WTO Einigung über Handelserleichterung WTO Einigung über Vehandlungsweisen um multilateralen Welthandel zu liberalisieren Effekt von weniger expansiver US Geldpolitik auf Ihre: BIP Effekt von weniger expansiver US Geldpolitik auf Ihre: Portfolioinvestitionen von
3.228) 3.229) 3.230) 3.231) 3.232) 3.233) 3.234) 3.235) 3.236) 3.237) 3.238) 3.240) 3.241) 3.242) 3.243) 3.244) 3.245) 3.246) 3.247) 3.248) 3.249) 3.250)	sq_201204_5 sq_201207_1 sq_201210_1 sq_201210_2 sq_201210_3 sq_201210_4 sq_201210_6 sq_201301_1 sq_201304_1 sq_201304_2 sq_201304_3 sq_201304_4 sq_201304_5 sq_201304_6 sq_201304_7 sq_201304_7 sq_201307_1 sq_201307_1 sq_201307_2 sq_201310_1 sq_201310_2 sq_201401_1	Rio+20 outcomes: understanding of conditions for green economy multilat. agreement for framework of enforceable global rules emphasis on ethics improving economy anti-corruption factors: transparency anti-corruption factors: sectoral initiatives anti-corruption factors: piviate sector in review mechanisms anti-corruption factors: public-private partnerships on capacity- building and training anti-corruption factors: business codes of conduct SME bank credits affected by financial crisis SME essential for economy assessment of World Trade Agenda initiative World Trade Agenda initiative elements: trade facilitation agreement World Trade Agenda initiative elements: multilat framework for internat. investment World Trade Agenda initiative elements: multilat and sectoral negotiating approaches World Trade Agenda initiative elements: lower barriers for trade of environmental goods/services World Trade Agenda initiative elements: trade rules compatibility World Trade Agenda initiative elements: modern negotiating approaches tax most burdensome for administration legal tax competition WTO agreement on trade facilitation WTO agreement on regotiating approaches to liberalize multilat. world trade effect of less expansionary US monetary policy on your: GDP effect of less expansionary US monetary policy on your: exchange rate per US\$ effect of less expansionary US monetary policy on your: portfolio investments by foreigners	Rio+20 Ergebnisse: Verstehen der Bedingungen für grüne Wirtschaft Mehrseitige einigung für Rahmenbedingungen für durchführbare globalöe Regelungen Betonung auf Ethik-verbessernde Wirtschaft Anti-Korruptions Faktoren: Transparenz Anti-Korruptions faktoren: sektorielle Initiativen Anti-Korruptions Faktoren: Privater Sektor in Prüfungsmechanismus Anti-Korruptions Faktoren: öffentlich-private Partnerschaft bzgl. Kapazitätenbildung und-training Anti-Korruptions Faktoren: Geschäfts-Verhaltenskodex SME Bankkredite beeinflusst von der Finanzkrise SME essentiell für die Wirtschaft Beurteilung der World Trade Agenda Initiative Elemente World Trade Agenda Initiative: Einigung Handelserleichterung Elemente World Trade Agenda Initiative: Produktdeckung der IT Vereinbarung Elemente World Trade Agenda Initiative: Mehrseitige Rahmenbedingungen für internationale Investititonen Elemente World Trade Agenda Initiative: multilaterale und sektorelle Verhandlungs-Herangehensweisen Elemente World Trade Agenda Initiative: geringere Handelsbarrieren für Umweltgüter/-dienstleistungen Elemente World Trade agenda Initiative: Kompatibilität von Handelsregelungen Elemente der World Trade Agenda Initiative: moderne Verhandlungs-Herangehensweisen Steuer, die Verwaltung am meisten belastet Legaler Steuerwettbewerb WTO Einigung über Handelserleichterung WTO Einigung über Vehandlungsweisen um multilateralen Welthandel zu liberalisieren Effekt von weniger expansiver US Geldpolitik auf Ihren: Wechselkurs pro US\$
3.228) 3.229) 3.230) 3.231) 3.232) 3.233) 3.234) 3.235) 3.236) 3.237) 3.238) 3.240) 3.241) 3.242) 3.243) 3.244) 3.245) 3.246) 3.247) 3.248) 3.249) 3.250) 3.251)	sq_201204_5 sq_201207_1 sq_201210_1 sq_201210_2 sq_201210_3 sq_201210_6 sq_201301_1 sq_201304_1 sq_201304_2 sq_201304_3 sq_201304_5 sq_201304_5 sq_201304_6 sq_201304_7 sq_201304_7 sq_201307_1 sq_201307_1 sq_201307_2 sq_201310_1 sq_201310_1 sq_201310_2 sq_201401_1 sq_201401_2 sq_201401_3	Rio+20 outcomes: understanding of conditions for green economy multilat. agreement for framework of enforceable global rules emphasis on ethics improving economy anti-corruption factors: transparency anti-corruption factors: sectoral initiatives anti-corruption factors: private sector in review mechanisms anti-corruption factors: public-private partnerships on capacity- building and training anti-corruption factors: business codes of conduct SME bank credits affected by financial crisis SME essential for economy assessment of World Trade Agenda initiative World Trade Agenda initiative elements: trade facilitation agreement World Trade Agenda initiative elements: product coverage of IT agreement World Trade Agenda initiative elements: multilat framework for internat. investment World Trade Agenda initiative elements: multilat and sectoral negotiating approaches World Trade Agenda initiative elements: lower barriers for trade of environmental goods/services World Trade Agenda initiative elements: trade rules compatibility World Trade Agenda initiative elements: modern negotiating approaches tax most burdensome for administration legal tax competition WTO agreement on trade facilitation WTO agreement on regotiating approaches to liberalize multilat. world trade effect of less expansionary US monetary policy on your: exchange rate per US\$ effect of less expansionary US monetary policy on your: exchange rate per US\$ effect of less expansionary US monetary policy on your: portfolio investments by foreigners effect of less expansionary US monetary policy on your: long-term	Rio+20 Ergebnisse: Verstehen der Bedingungen für grüne Wirtschaft Mehrseitige einigung für Rahmenbedingungen für durchführbare globalöe Regelungen Betonung auf Ethik-verbessernde Wirtschaft Anti-Korruptions Faktoren: Transparenz Anti-Korruptions Faktoren: Privater Sektor in Prüfungsmechanismus Anti-Korruptions Faktoren: Öffentlich-private Partnerschaft bzgl. Kapazitätenbildung und-training Anti-Korruptions Faktoren: Geschäfts-Verhaltenskodex SME Bankkredite beeinflusst von der Finanzkrise SME essentiell für die Wirtschaft Beurteilung der World Trade Agenda Initiative Elemente World Trade Agenda Initiative: Einigung Handelserleichterung Elemente World Trade Agenda Initiative: Produktdeckung der IT Vereinbarung Elemente World Trade Agenda Initiative: Mehrseitige Rahmenbedingungen für internationale Investititonen Elemente World Trade Agenda Initiative: multilaterale und sektorelle Verhandlungs-Herangehensweisen Elemente World Trade Agenda Initiative: geringere Handelsbarrieren für Umweltgüter/-dienstleistungen Elemente World Trade Agenda Initiative: Kompatibilität von Handelsregelungen Elemente der World Trade Agenda Initiative: moderne Verhandlungs- Herangehensweisen Steuer, die Verwaltung am meisten belastet Legaler Steuerwettbewerb WTO Einigung über Handelserleichterung WTO Einigung über Vehandlungsweisen um multilateralen Welthandel zu liberalisieren Effekt von weniger expansiver US Geldpolitik auf Ihre: BIP Effekt von weniger expansiver US Geldpolitik auf Ihre: Portfolioinvestitionen von Ausländern
3.228) 3.229) 3.230) 3.231) 3.232) 3.233) 3.234) 3.235) 3.236) 3.237) 3.238) 3.240) 3.241) 3.242) 3.243) 3.244) 3.245) 3.246) 3.247) 3.248) 3.249) 3.250) 3.251) 3.252)	sq_201204_5 sq_201207_1 sq_201210_1 sq_201210_2 sq_201210_3 sq_201210_5 sq_201210_6 sq_201301_1 sq_201304_1 sq_201304_2 sq_201304_3 sq_201304_5 sq_201304_6 sq_201304_7 sq_201304_7 sq_201307_1 sq_201307_2 sq_201310_1 sq_201310_1 sq_201310_2 sq_201401_1 sq_201401_2 sq_201401_3 sq_201401_3 sq_201401_4	Rio+20 outcomes: understanding of conditions for green economy multilat. agreement for framework of enforceable global rules emphasis on ethics improving economy anti-corruption factors: transparency anti-corruption factors: sectoral initiatives anti-corruption factors: piviate sector in review mechanisms anti-corruption factors: public-private partnerships on capacity- building and training anti-corruption factors: business codes of conduct SME bank credits affected by financial crisis SME essential for economy assessment of World Trade Agenda initiative World Trade Agenda initiative elements: trade facilitation agreement World Trade Agenda initiative elements: multilat framework for internat. investment World Trade Agenda initiative elements: multilat and sectoral negotiating approaches World Trade Agenda initiative elements: lower barriers for trade of environmental goods/services World Trade Agenda initiative elements: trade rules compatibility World Trade Agenda initiative elements: modern negotiating approaches tax most burdensome for administration legal tax competition WTO agreement on trade facilitation WTO agreement on regotiating approaches to liberalize multilat. world trade effect of less expansionary US monetary policy on your: GDP effect of less expansionary US monetary policy on your: exchange rate per US\$ effect of less expansionary US monetary policy on your: portfolio investments by foreigners	Rio+20 Ergebnisse: Verstehen der Bedingungen für grüne Wirtschaft Mehrseitige einigung für Rahmenbedingungen für durchführbare globalöe Regelungen Betonung auf Ethik-verbessernde Wirtschaft Anti-Korruptions Faktoren: Transparenz Anti-Korruptions Faktoren: Privater Sektor in Prüfungsmechanismus Anti-Korruptions Faktoren: Offentlich-private Partnerschaft bzgl. Kapazitätenbildung und-training Anti-Korruptions Faktoren: Geschäfts-Verhaltenskodex SME Bankkredite beeinflusst von der Finanzkrise SME essentiell für die Wirtschaft Beurteilung der World Trade Agenda Initiative Elemente World Trade Agenda Initiative: Einigung Handelserleichterung Elemente World Trade Agenda Initiative: Mehrseitige Rahmenbedingungen für internationale Investitionen Elemente World Trade Agenda Initiative: multilaterale und sektorelle Verhandlungs-Herangehensweisen Elemente World Trade Agenda Initiative: geringere Handelsbarrieren für Umweltgüter/-dienstleistungen Elemente World Trade agenda Initiative: Kompatibilität von Handelsregelungen Elemente World Trade Agenda Initiative: moderne Verhandlungs-Herangehensweisen Steuer, die Verwaltung am meisten belastet Legaler Steuerwettbewerb WTO Einigung über Handelserleichterung WTO Einigung über Vehandlungsweisen um multilateralen Welthandel zu liberalisieren Effekt von weniger expansiver US Geldpolitik auf Ihre: BIP Effekt von weniger expansiver US Geldpolitik auf Ihre: Portfolioinvestitionen von
3.228) 3.229) 3.230) 3.231) 3.232) 3.233) 3.234) 3.235) 3.236) 3.237) 3.238) 3.240) 3.241) 3.242) 3.243) 3.244) 3.245) 3.246) 3.247) 3.248) 3.249) 3.250) 3.251)	sq_201204_5 sq_201207_1 sq_201210_1 sq_201210_2 sq_201210_3 sq_201210_5 sq_201210_6 sq_201301_1 sq_201304_1 sq_201304_2 sq_201304_3 sq_201304_5 sq_201304_6 sq_201304_7 sq_201304_6 sq_201307_1 sq_201307_1 sq_201307_2 sq_201310_1 sq_201310_2 sq_201401_1 sq_201401_2 sq_201401_3 sq_201401_4	Rio+20 outcomes: understanding of conditions for green economy multilat. agreement for framework of enforceable global rules emphasis on ethics improving economy anti-corruption factors: transparency anti-corruption factors: sectoral initiatives anti-corruption factors: private sector in review mechanisms anti-corruption factors: public-private partnerships on capacity- building and training anti-corruption factors: business codes of conduct SME bank credits affected by financial crisis SME essential for economy assessment of World Trade Agenda initiative World Trade Agenda initiative elements: trade facilitation agreement World Trade Agenda initiative elements: product coverage of IT agreement World Trade Agenda initiative elements: multilat framework for internat. investment World Trade Agenda initiative elements: multilat and sectoral negotiating approaches World Trade Agenda initiative elements: lower barriers for trade of environmental goods/services World Trade Agenda initiative elements: trade rules compatibility World Trade Agenda initiative elements: modern negotiating approaches tax most burdensome for administration legal tax competition WTO agreement on trade facilitation WTO agreement on regotiating approaches to liberalize multilat. world trade effect of less expansionary US monetary policy on your: exchange rate per US\$ effect of less expansionary US monetary policy on your: exchange rate per US\$ effect of less expansionary US monetary policy on your: portfolio investments by foreigners effect of less expansionary US monetary policy on your: long-term	Rio+20 Ergebnisse: Verstehen der Bedingungen für grüne Wirtschaft Mehrseitige einigung für Rahmenbedingungen für durchführbare globalöe Regelungen Betonung auf Ethik-verbessernde Wirtschaft Anti-Korruptions Faktoren: Transparenz Anti-Korruptions Faktoren: Privater Sektor in Prüfungsmechanismus Anti-Korruptions Faktoren: Öffentlich-private Partnerschaft bzgl. Kapazitätenbildung und-training Anti-Korruptions Faktoren: Geschäfts-Verhaltenskodex SME Bankkredite beeinflusst von der Finanzkrise SME essentiell für die Wirtschaft Beurteilung der World Trade Agenda Initiative Elemente World Trade Agenda Initiative: Einigung Handelserleichterung Elemente World Trade Agenda Initiative: Produktdeckung der IT Vereinbarung Elemente World Trade Agenda Initiative: Mehrseitige Rahmenbedingungen für internationale Investititonen Elemente World Trade Agenda Initiative: multilaterale und sektorelle Verhandlungs-Herangehensweisen Elemente World Trade Agenda Initiative: geringere Handelsbarrieren für Umweltgüter/-dienstleistungen Elemente World Trade Agenda Initiative: Kompatibilität von Handelsregelungen Elemente der World Trade Agenda Initiative: moderne Verhandlungs- Herangehensweisen Steuer, die Verwaltung am meisten belastet Legaler Steuerwettbewerb WTO Einigung über Handelserleichterung WTO Einigung über Vehandlungsweisen um multilateralen Welthandel zu liberalisieren Effekt von weniger expansiver US Geldpolitik auf Ihre: BIP Effekt von weniger expansiver US Geldpolitik auf Ihre: Portfolioinvestitionen von Ausländern
3.228) 3.229) 3.230) 3.231) 3.232) 3.233) 3.234) 3.235) 3.236) 3.237) 3.238) 3.240) 3.241) 3.242) 3.243) 3.244) 3.245) 3.246) 3.247) 3.248) 3.249) 3.250) 3.251) 3.252)	sq_201204_5 sq_201207_1 sq_201210_1 sq_201210_2 sq_201210_3 sq_201210_5 sq_201210_6 sq_201301_1 sq_201304_1 sq_201304_2 sq_201304_3 sq_201304_5 sq_201304_6 sq_201304_7 sq_201304_7 sq_201307_1 sq_201307_2 sq_201310_1 sq_201310_1 sq_201310_2 sq_201401_1 sq_201401_2 sq_201401_3 sq_201401_3 sq_201401_4	Rio+20 outcomes: understanding of conditions for green economy multilat. agreement for framework of enforceable global rules emphasis on ethics improving economy anti-corruption factors: transparency anti-corruption factors: sectoral initiatives anti-corruption factors: private sector in review mechanisms anti-corruption factors: public-private partnerships on capacity- building and training anti-corruption factors: business codes of conduct SME bank credits affected by financial crisis SME essential for economy assessment of World Trade Agenda initiative World Trade Agenda initiative elements: trade facilitation agreement World Trade Agenda initiative elements: product coverage of IT agreement World Trade Agenda initiative elements: multilat framework for internat. investment World Trade Agenda initiative elements: multilat and sectoral negotiating approaches World Trade Agenda initiative elements: lower barriers for trade of environmental goods/services World Trade Agenda initiative elements: trade rules compatibility World Trade Agenda initiative elements: modern negotiating approaches tax most burdensome for administration legal tax competition WTO agreement on trade facilitation WTO agreement on negotiating approaches to liberalize multilat. world trade effect of less expansionary US monetary policy on your: exchange rate per US\$ effect of less expansionary US monetary policy on your: portfolio investments by foreigners effect of less expansionary US monetary policy on your: long-term interest rates	Rio+20 Ergebnisse: Verstehen der Bedingungen für grüne Wirtschaft Mehrseitige einigung für Rahmenbedingungen für durchführbare globalöe Regelungen Betonung auf Ethik-verbessernde Wirtschaft Anti-Korruptions Faktoren: Transparenz Anti-Korruptions faktoren: sektorielle Initiativen Anti-Korruptions Faktoren: Privater Sektor in Prüfungsmechanismus Anti-Korruptions Faktoren: öffentlich-private Partnerschaft bzgl. Kapazitätenbildung und-training Anti-Korruptions Faktoren: Geschäfts-Verhaltenskodex SME Bankkredite beeinflusst von der Finanzkrise SME essentiell für die Wirtschaft Beurteilung der World Trade Agenda Initiative Elemente World Trade Agenda Initiative: Einigung Handelserleichterung Elemente World Trade Agenda Initiative: Produktdeckung der IT Vereinbarung Elemente World Trade Agenda Initiative: Mehrseitige Rahmenbedingungen für internationale Investititonen Elemente World Trade Agenda Initiative: multilaterale und sektorelle Verhandlungs-Herangehensweisen Elemente World Trade Agenda Initiative: geringere Handelsbarrieren für Umweltgüter/-dienstleistungen Elemente World Trade agenda Initiative: Kompatibilität von Handelsregelungen Elemente der World Trade Agenda Initiative: moderne Verhandlungs-Herangehensweisen Steuer, die Verwaltung am meisten belastet Legaler Steuerwettbewerb WTO Einigung über Handelserleichterung WTO Einigung über Vehandlungsweisen um multilateralen Welthandel zu liberalisieren Effekt von weniger expansiver US Geldpolitik auf Ihre: BIP Effekt von weniger expansiver US Geldpolitik auf Ihre: Portfolioinvestitionen von Ausländern Effekt von weniger expansiver US Geldpolitik auf Ihre: langfristigen Zinsen
3.228) 3.229) 3.230) 3.231) 3.232) 3.233) 3.234) 3.235) 3.236) 3.237) 3.238) 3.240) 3.241) 3.242) 3.243) 3.244) 3.245) 3.246) 3.247) 3.248) 3.249) 3.250) 3.251) 3.252)	sq_201204_5 sq_201207_1 sq_201210_1 sq_201210_2 sq_201210_3 sq_201210_4 sq_201210_6 sq_201301_1 sq_201304_1 sq_201304_2 sq_201304_3 sq_201304_5 sq_201304_5 sq_201304_6 sq_201304_7 sq_201304_6 sq_201307_1 sq_201307_2 sq_201307_1 sq_201307_2 sq_201310_1 sq_201307_2 sq_201310_1 sq_201307_2 sq_201401_1 sq_201401_1 sq_201401_2 sq_201401_3 sq_201401_3 sq_201401_4 sq_201404_1	Rio+20 outcomes: understanding of conditions for green economy multilat. agreement for framework of enforceable global rules emphasis on ethics improving economy anti-corruption factors: transparency anti-corruption factors: sectoral initiatives anti-corruption factors: private sector in review mechanisms anti-corruption factors: public-private partnerships on capacity- building and training anti-corruption factors: business codes of conduct SME bank credits affected by financial crisis SME essential for economy assessment of World Trade Agenda initiative World Trade Agenda initiative elements: trade facilitation agreement World Trade Agenda initiative elements: product coverage of IT agreement World Trade Agenda initiative elements: multilat framework for internat. investment World Trade Agenda initiative elements: lower barriers for trade of environmental goods/services World Trade Agenda initiative elements: lower barriers for trade of environmental goods/services World Trade Agenda initiative elements: modern negotiating approaches tax most burdensome for administration legal tax competition WTO agreement on trade facilitation WTO agreement on negotiating approaches to liberalize multilat. world trade effect of less expansionary US monetary policy on your: exchange rate per US\$ effect of less expansionary US monetary policy on your: portfolio investments by foreigners effect of less expansionary US monetary policy on your: long-term interest rates bond purchases: combat deflationary spirals	Rio+20 Ergebnisse: Verstehen der Bedingungen für grüne Wirtschaft Mehrseitige einigung für Rahmenbedingungen für durchführbare globalöe Regelungen Betonung auf Ethik-verbessernde Wirtschaft Anti-Korruptions Faktoren: Transparenz Anti-Korruptions faktoren: sektorielle Initiativen Anti-Korruptions Faktoren: Privater Sektor in Prüfungsmechanismus Anti-Korruptions Faktoren: öffentlich-private Partnerschaft bzgl. Kapazitätenbildung und-training Anti-Korruptions Faktoren: Geschäfts-Verhaltenskodex SME Bankkredite beeinflusst von der Finanzkrise SME essentiell für die Wirtschaft Beurteilung der World Trade Agenda Initiative Elemente World Trade Agenda Initiative: Einigung Handelserleichterung Elemente World Trade Agenda Initiative: Produktdeckung der IT Vereinbarung Elemente World Trade Agenda Initiative: Mehrseitige Rahmenbedingungen für internationale Investititonen Elemente World Trade Agenda Initiative: multilaterale und sektorelle Verhandlungs-Herangehensweisen Elemente World Trade Agenda Initiative: geringere Handelsbarrieren für Umweltgüter/-dienstleistungen Elemente World Trade agenda Initiative: Kompatibilität von Handelsregelungen Elemente World Trade Agenda Initiative: moderne Verhandlungs- Herangehensweisen Steuer, die Verwaltung am meisten belastet Legaler Steuerwettbewerb WTO Einigung über Handelserleichterung WTO Einigung über Handelserleichterung WTO Einigung über Vehandlungsweisen um multilateralen Welthandel zu liberalisieren Effekt von weniger expansiver US Geldpolitik auf Ihre: Portfolioinvestitionen von Ausländern Effekt von weniger expansiver US Geldpolitik auf Ihre: Portfolioinvestitionen von Ausländern
3.228) 3.229) 3.230) 3.231) 3.232) 3.233) 3.234) 3.235) 3.236) 3.237) 3.238) 3.240) 3.241) 3.242) 3.243) 3.244) 3.245) 3.246) 3.247) 3.248) 3.249) 3.250) 3.251) 3.252) 3.253) 3.254) 3.255) 3.256)	sq_201204_5 sq_201207_1 sq_201210_1 sq_201210_2 sq_201210_3 sq_201210_4 sq_201210_5 sq_201301_1 sq_201301_2 sq_201304_1 sq_201304_3 sq_201304_5 sq_201304_6 sq_201304_6 sq_201304_7 sq_201304_7 sq_201307_1 sq_201307_2 sq_201310_1 sq_201307_2 sq_201310_1 sq_201307_2 sq_201401_1 sq_201401_2 sq_201401_3 sq_201401_3 sq_201404_1 sq_201404_2 sq_201404_3	Rio+20 outcomes: understanding of conditions for green economy multilat. agreement for framework of enforceable global rules emphasis on ethics improving economy anti-corruption factors: transparency anti-corruption factors: sectoral initiatives anti-corruption factors: private sector in review mechanisms anti-corruption factors: public-private partnerships on capacity- building and training anti-corruption factors: business codes of conduct SME bank credits affected by financial crisis SME essential for economy assessment of World Trade Agenda initiative World Trade Agenda initiative elements: trade facilitation agreement World Trade Agenda initiative elements: mountilat framework for internat. investment World Trade Agenda initiative elements: multilat framework for internat. investment World Trade Agenda initiative elements: lower barriers for trade of environmental goods/services World Trade Agenda initiative elements: trade rules compatibility World Trade Agenda initiative elements: trade rules compatibility World Trade Agenda initiative elements: modern negotiating approaches tax most burdensome for administration legal tax competition WTO agreement on trade facilitation WTO agreement on trade facilitation WTO agreement on legotiating approaches to liberalize multilat. world trade effect of less expansionary US monetary policy on your: exchange rate per US\$ effect of less expansionary US monetary policy on your: portfolio investments by foreigners effect of less expansionary US monetary policy on your: portfolio investments by foreigners effect of less expansionary US monetary policy on your: long-term interest rates bond purchases: lead to high mid-term inflation bond purchases: combat deflationary spirals bond purchases: lead to high mid-term inflation	Rio+20 Ergebnisse: Verstehen der Bedingungen für grüne Wirtschaft Mehrseitige einigung für Rahmenbedingungen für durchführbare globalöe Regelungen Betonung auf Ethik-verbessernde Wirtschaft Anti-Korruptions Faktoren: Transparenz Anti-Korruptions Faktoren: Sektorielle Initiativen Anti-Korruptions Faktoren: Privater Sektor in Prüfungsmechanismus Anti-Korruptions Faktoren: öffentlich-private Partnerschaft bzgl. Kapazitätenbildung und-training Anti-Korruptions Faktoren: Geschäfts-Verhaltenskodex SME Bankkredite beeinflusst von der Finanzkrise SME Bankkredite beeinflusst von der Finanzkrise SME essentiell für die Wirtschaft Beurteilung der World Trade Agenda Initiative Elemente World Trade Agenda Initiative: Einigung Handelserleichterung Elemente World Trade Agenda Initiative: Produktdeckung der IT Vereinbarung Elemente World Trade Agenda Initiative: Mehrseitige Rahmenbedingungen für internationale Investititonen Elemente World Trade Agenda Initiative: multilaterale und sektorelle Verhandlungs-Herangehensweisen Elemente World Trade Agenda Initiative: geringere Handelsbarrieren für Umweltgüter/-dienstleistungen Elemente World Trade Agenda Initiative: Kompatibilität von Handelsregelungen Elemente World Trade Agenda Initiative: moderne Verhandlungs- Herangehensweisen Steuer, die Verwaltung am meisten belastet Legaler Steuerwettbewerb WTO Einigung über Handelserleichterung WTO Einigung über Handelserleichterung WTO Einigung über Vehandlungsweisen um multilateralen Welthandel zu liberalisieren Effekt von weniger expansiver US Geldpolitik auf Ihre: BIP Effekt von weniger expansiver US Geldpolitik auf Ihre: Portfolioinvestitionen von Ausländern Effekt von weniger expansiver US Geldpolitik auf Ihre: langfristigen Zinsen Bondkäufe: ühren zu hoher mittelfristiger Inflation Bondkäufe: Teduzieren Finanzierungskosten
3.228) 3.229) 3.230) 3.231) 3.232) 3.233) 3.234) 3.235) 3.236) 3.237) 3.238) 3.240) 3.241) 3.242) 3.243) 3.244) 3.245) 3.246) 3.247) 3.248) 3.249) 3.250) 3.251) 3.252) 3.253) 3.254) 3.255) 3.256) 3.257)	sq_201204_5 sq_201207_1 sq_201210_1 sq_201210_2 sq_201210_3 sq_201210_4 sq_201210_5 sq_201301_1 sq_201304_1 sq_201304_2 sq_201304_3 sq_201304_5 sq_201304_5 sq_201304_6 sq_201304_7 sq_201304_6 sq_201307_1 sq_201307_2 sq_201307_2 sq_201310_1 sq_201310_1 sq_201310_2 sq_201401_1 sq_201401_2 sq_201401_3 sq_201401_3 sq_201404_1 sq_201404_2 sq_201404_3 sq_201404_4	Rio+20 outcomes: understanding of conditions for green economy multilat. agreement for framework of enforceable global rules emphasis on ethics improving economy anti-corruption factors: transparency anti-corruption factors: sectoral initiatives anti-corruption factors: private sector in review mechanisms anti-corruption factors: public-private partnerships on capacity- building and training anti-corruption factors: business codes of conduct SME bank credits affected by financial crisis SME essential for economy assessment of World Trade Agenda initiative World Trade Agenda initiative elements: trade facilitation agreement World Trade Agenda initiative elements: product coverage of IT agreement World Trade Agenda initiative elements: multilat framework for internat. investment World Trade Agenda initiative elements: multilat and sectoral negotiating approaches World Trade Agenda initiative elements: lower barriers for trade of environmental goods/services World Trade Agenda initiative elements: trade rules compatibility World Trade Agenda initiative elements: modern negotiating approaches tax most burdensome for administration legal tax competition WTO agreement on trade facilitation WTO agreement on trade facilitation WTO agreement on pegotiating approaches to liberalize multilat. world trade effect of less expansionary US monetary policy on your: GDP effect of less expansionary US monetary policy on your: exchange rate per US\$ effect of less expansionary US monetary policy on your: portfolio investments by foreigners effect of less expansionary US monetary policy on your: long-term interest rates bond purchases: combat deflationary spirals bond purchases: reduce funding costs bond purchases: reduce funding costs bond purchases: reduce mid-term fiscal discipline	Rio+20 Ergebnisse: Verstehen der Bedingungen für grüne Wirtschaft Mehrseitige einigung für Rahmenbedingungen für durchführbare globalöe Regelungen Betonung auf Ethik-verbessernde Wirtschaft Anti-Korruptions Faktoren: Transparenz Anti-Korruptions Faktoren: Privater Sektor in Prüfungsmechanismus Anti-Korruptions Faktoren: öffentlich-private Partnerschaft bzgl. Kapazitätenbildung und-training Anti-Korruptions Faktoren: Geschäfts-Verhaltenskodex SME Bankkredite beeinflusst von der Finanzkrise SME essentiell für die Wirtschaft Beurteillung der World Trade Agenda Initiative Elemente World Trade Agenda Initiative: Einigung Handelserleichterung Elemente World Trade Agenda Initiative: Produktdeckung der IT Vereinbarung Elemente World Trade Agenda Initiative: multilaterale und sektorelle Verhandlungs-Herangehensweisen Elemente World Trade Agenda Initiative: geringere Handelsbarrieren für Umweltgüter/-dienstleistungen Elemente World Trade Agenda Initiative: Kompatibilität von Handelsregelungen Elemente World Trade Agenda Initiative: moderne Verhandlungs- Herangehensweisen Steuer, die Verwaltung am meisten belastet Legaler Steuerwettbewerb WTO Einigung über Handelserleichterung WTO Einigung über Handelserleichterung WTO Einigung über Vehandlungsweisen um multilateralen Welthandel zu liberalisieren Effekt von weniger expansiver US Geldpolitik auf Ihre: BIP Effekt von weniger expansiver US Geldpolitik auf Ihre: Portfolioinvestitionen von Ausländern Effekt von weniger expansiver US Geldpolitik auf Ihre: langfristigen Zinsen Bondkäufe: Bekämpfen Deflationsspiralen Bondkäufe: führen zu hoher mittelfristige Inflation Bondkäufe: reduzieren finanzierungskosten Bondkäufe: reduzieren die mittelfristige Fiskaldisziplin
3.228) 3.229) 3.230) 3.231) 3.232) 3.233) 3.234) 3.235) 3.236) 3.237) 3.238) 3.240) 3.241) 3.242) 3.243) 3.244) 3.245) 3.244) 3.245) 3.246) 3.247) 3.248) 3.250) 3.251) 3.252) 3.253) 3.254) 3.255) 3.256) 3.257) 3.258)	sq_201204_5 sq_201207_1 sq_201210_1 sq_201210_2 sq_201210_3 sq_201210_4 sq_201210_6 sq_201301_1 sq_201304_1 sq_201304_2 sq_201304_3 sq_201304_5 sq_201304_6 sq_201304_6 sq_201304_7 sq_201304_6 sq_201307_1 sq_201307_2 sq_201307_1 sq_201307_2 sq_201310_1 sq_201310_1 sq_201401_1 sq_201401_2 sq_201401_3 sq_201404_5 sq_201404_5 sq_201404_5 sq_201404_5 sq_201404_5	multilat. agreement for framework of enforceable global rules emphasis on ethics improving economy anti-corruption factors: transparency anti-corruption factors: sectoral initiatives anti-corruption factors: sectoral initiatives anti-corruption factors: private sector in review mechanisms anti-corruption factors: public-private partnerships on capacity-building and training anti-corruption factors: business codes of conduct SME bank credits affected by financial crisis SME essential for economy assessment of World Trade Agenda initiative World Trade Agenda initiative elements: trade facilitation agreement World Trade Agenda initiative elements: product coverage of IT agreement World Trade Agenda initiative elements: multilat framework for internat. investment World Trade Agenda initiative elements: multilat and sectoral negotiating approaches World Trade Agenda initiative elements: lower barriers for trade of environmental goods/services World Trade Agenda initiative elements: trade rules compatibility World Trade Agenda initiative elements: modern negotiating approaches tax most burdensome for administration legal tax competition WTO agreement on trade facilitation WTO agreement on trade facilitation WTO agreement on negotiating approaches to liberalize multilat. world trade effect of less expansionary US monetary policy on your: exchange rate per USS effect of less expansionary US monetary policy on your: exchange rate per USS effect of less expansionary US monetary policy on your: long-term interest rates bond purchases: combat deflationary spirals bond purchases: combat deflationary spirals bond purchases: reduce funding costs bond purchases: allow time for structural reforms	Rio+20 Ergebnisse: Verstehen der Bedingungen für grüne Wirtschaft Mehrseitige einigung für Rahmenbedingungen für durchführbare globalöe Regelungen Betonung auf Ethik-verbessernde Wirtschaft Anti-Korruptions Faktoren: Transparenz Anti-Korruptions Faktoren: Privater Sektor in Prüfungsmechanismus Anti-Korruptions Faktoren: Privater Sektor in Prüfungsmechanismus Anti-Korruptions Faktoren: Öffentlich-private Partnerschaft bzgl. Kapazitätenbildung und-training Anti-Korruptions Faktoren: Geschäfts-Verhaltenskodex SME Bankkredite beeinflusst von der Finanzkrise SME essentiell für die Wirtschaft Beurteilung der World Trade Agenda Initiative: Elemente World Trade Agenda Initiative: Einigung Handelserleichterung Elemente World Trade Agenda Initiative: Produktdeckung der IT Vereinbarung Elemente World Trade Agenda Initiative: Mehrseitige Rahmenbedingungen für internationale Investititonen Elemente World Trade Agenda Initiative: multilaterale und sektorelle Verhandlungs-Herangehensweisen Elemente World Trade Agenda Initiative: geringere Handelsbarrieren für Umweltgüter/-dienstleistungen Elemente der World Trade agenda Initiative: kompatibilität von Handelsregelungen Elemente der World Trade Agenda Initiative: moderne Verhandlungs- Herangehensweisen Steuer, die Verwaltung am meisten belastet Legaler Steuerwettbewerb WTO Einigung über Handelserleichterung WTO Einigung über Vehandlungsweisen um multilateralen Welthandel zu liberalisieren Effekt von weniger expansiver US Geldpolitik auf Ihre: BIP Effekt von weniger expansiver US Geldpolitik auf Ihre: Portfolioinvestitionen von Ausländern Effekt von weniger expansiver US Geldpolitik auf Ihre: langfristigen Zinsen Bondkäufe: Bekämpfen Deflationsspiralen Bondkäufe: führen zu hoher mittelfristige Fiskaldisziplin Bondkäufe: geben Zeit für strukturelle Reformen
3.228) 3.229) 3.230) 3.231) 3.232) 3.233) 3.234) 3.235) 3.236) 3.237) 3.238) 3.240) 3.241) 3.242) 3.243) 3.244) 3.245) 3.246) 3.247) 3.248) 3.249) 3.250) 3.251) 3.252) 3.253) 3.254) 3.255) 3.256) 3.257)	sq_201204_5 sq_201207_1 sq_201210_1 sq_201210_2 sq_201210_3 sq_201210_4 sq_201210_5 sq_201301_1 sq_201304_1 sq_201304_2 sq_201304_3 sq_201304_5 sq_201304_5 sq_201304_6 sq_201304_7 sq_201304_6 sq_201307_1 sq_201307_2 sq_201307_2 sq_201310_1 sq_201310_1 sq_201310_2 sq_201401_1 sq_201401_2 sq_201401_3 sq_201401_3 sq_201404_1 sq_201404_2 sq_201404_3 sq_201404_4	Rio+20 outcomes: understanding of conditions for green economy multilat. agreement for framework of enforceable global rules emphasis on ethics improving economy anti-corruption factors: transparency anti-corruption factors: sectoral initiatives anti-corruption factors: private sector in review mechanisms anti-corruption factors: public-private partnerships on capacity- building and training anti-corruption factors: business codes of conduct SME bank credits affected by financial crisis SME essential for economy assessment of World Trade Agenda initiative World Trade Agenda initiative elements: trade facilitation agreement World Trade Agenda initiative elements: product coverage of IT agreement World Trade Agenda initiative elements: multilat framework for internat. investment World Trade Agenda initiative elements: multilat and sectoral negotiating approaches World Trade Agenda initiative elements: lower barriers for trade of environmental goods/services World Trade Agenda initiative elements: trade rules compatibility World Trade Agenda initiative elements: modern negotiating approaches tax most burdensome for administration legal tax competition WTO agreement on trade facilitation WTO agreement on trade facilitation WTO agreement on pegotiating approaches to liberalize multilat. world trade effect of less expansionary US monetary policy on your: GDP effect of less expansionary US monetary policy on your: exchange rate per US\$ effect of less expansionary US monetary policy on your: portfolio investments by foreigners effect of less expansionary US monetary policy on your: long-term interest rates bond purchases: combat deflationary spirals bond purchases: reduce funding costs bond purchases: reduce funding costs bond purchases: reduce mid-term fiscal discipline	Rio+20 Ergebnisse: Verstehen der Bedingungen für grüne Wirtschaft Mehrseitige einigung für Rahmenbedingungen für durchführbare globalöe Regelungen Betonung auf Ethik-verbessernde Wirtschaft Anti-Korruptions Faktoren: Transparenz Anti-Korruptions Faktoren: Privater Sektor in Prüfungsmechanismus Anti-Korruptions Faktoren: Privater Sektor in Prüfungsmechanismus Anti-Korruptions Faktoren: Öffentlich-private Partnerschaft bzgl. Kapazitätenbildung und-training Anti-Korruptions Faktoren: Geschäfts-Verhaltenskodex SME Bankkredite beeinflusst von der Finanzkrise SME sesentiell für die Wirtschaft Beurteilung der World Trade Agenda Initiative Elemente World Trade Agenda Initiative: Einigung Handelserleichterung Elemente World Trade Agenda Initiative: Produktdeckung der IT Vereinbarung Elemente World Trade Agenda Initiative: Mehrseitige Rahmenbedingungen für internationale Investititonen Elemente World Trade Agenda Initiative: multilaterale und sektorelle Verhandlungs-Herangehensweisen Elemente World Trade Agenda Initiative: geringere Handelsbarrieren für Umweltgüter/-dienstleistungen Elemente World Trade agenda Initiative: moderne Verhandlungs- Herangehensweisen Steuer, die Verwaltung am meisten belastet Legaler Steuerwettbewerb WTO Einigung über Handelserleichterung WTO Einigung über Vehandlungsweisen um multilateralen Welthandel zu liberalisieren Effekt von weniger expansiver US Geldpolitik auf Ihre: BIP Effekt von weniger expansiver US Geldpolitik auf Ihre: Portfolioinvestitionen von Ausländern Effekt von weniger expansiver US Geldpolitik auf Ihre: langfristigen Zinsen Bondkäufe: führen zu hoher mittelfristiger Inflation Bondkäufe: führen zu hoher mittelfristiger Inflation Bondkäufe: führen zu hoher mittelfristiger liskaldisziplin Bondkäufe: geben Zeit für strukturelle Reformen Bondkäufe: führen zu Verlust von der Unabhängigkeit von Zentralbanken
3.228) 3.229) 3.230) 3.231) 3.232) 3.233) 3.234) 3.235) 3.236) 3.237) 3.238) 3.240) 3.241) 3.242) 3.243) 3.244) 3.245) 3.246) 3.247) 3.248) 3.249) 3.250) 3.251) 3.252) 3.253) 3.254) 3.255) 3.256) 3.257) 3.258) 3.259)	sq_201204_5 sq_201207_1 sq_201210_1 sq_201210_2 sq_201210_3 sq_201210_4 sq_201210_5 sq_201210_6 sq_201301_1 sq_201304_1 sq_201304_2 sq_201304_3 sq_201304_5 sq_201304_6 sq_201304_7 sq_201304_8 sq_201307_1 sq_201307_1 sq_201307_2 sq_201310_1 sq_201310_1 sq_201310_2 sq_201401_1 sq_201401_2 sq_201401_3 sq_201401_3 sq_201404_1 sq_201404_1 sq_201404_2 sq_201404_3 sq_201404_5 sq_201404_6	multilat. agreement for framework of enforceable global rules emphasis on ethics improving economy anti-corruption factors: transparency anti-corruption factors: sectoral initiatives anti-corruption factors: sectoral initiatives anti-corruption factors: private sector in review mechanisms anti-corruption factors: public-private partnerships on capacity-building and training anti-corruption factors: business codes of conduct SME bank credits affected by financial crisis SME essential for economy assessment of World Trade Agenda initiative World Trade Agenda initiative elements: trade facilitation agreement World Trade Agenda initiative elements: product coverage of IT agreement World Trade Agenda initiative elements: multilat framework for internat. investment World Trade Agenda initiative elements: multilat and sectoral negotiating approaches World Trade Agenda initiative elements: lower barriers for trade of environmental goods/services World Trade Agenda initiative elements: trade rules compatibility World Trade Agenda initiative elements: modern negotiating approaches tax most burdensome for administration legal tax competition WTO agreement on trade facilitation WTO agreement on trade facilitation WTO agreement on negotiating approaches to liberalize multilat. world trade effect of less expansionary US monetary policy on your: exchange rate per USS effect of less expansionary US monetary policy on your: exchange rate per USS effect of less expansionary US monetary policy on your: long-term interest rates bond purchases: combat deflationary spirals bond purchases: combat deflationary spirals bond purchases: reduce funding costs bond purchases: allow time for structural reforms	Rio+20 Ergebnisse: Verstehen der Bedingungen für grüne Wirtschaft Mehrseitige einigung für Rahmenbedingungen für durchführbare globalöe Regelungen Betonung auf Ethik-verbessernde Wirtschaft Anti-Korruptions Faktoren: Transparenz Anti-Korruptions Faktoren: Privater Sektor in Prüfungsmechanismus Anti-Korruptions Faktoren: Privater Sektor in Prüfungsmechanismus Anti-Korruptions Faktoren: Öffentlich-private Partnerschaft bzgl. Kapazitätenbildung und-training Anti-Korruptions Faktoren: Geschäfts-Verhaltenskodex SME Bankkredite beeinflusst von der Finanzkrise SME essentiell für die Wirtschaft Beurteilung der World Trade Agenda Initiative: Elemente World Trade Agenda Initiative: Einigung Handelserleichterung Elemente World Trade Agenda Initiative: Produktdeckung der IT Vereinbarung Elemente World Trade Agenda Initiative: Mehrseitige Rahmenbedingungen für internationale Investititonen Elemente World Trade Agenda Initiative: multilaterale und sektorelle Verhandlungs-Herangehensweisen Elemente World Trade Agenda Initiative: geringere Handelsbarrieren für Umweltgüter/-dienstleistungen Elemente der World Trade agenda Initiative: kompatibilität von Handelsregelungen Elemente der World Trade Agenda Initiative: moderne Verhandlungs- Herangehensweisen Steuer, die Verwaltung am meisten belastet Legaler Steuerwettbewerb WTO Einigung über Handelserleichterung WTO Einigung über Vehandlungsweisen um multilateralen Welthandel zu liberalisieren Effekt von weniger expansiver US Geldpolitik auf Ihre: BIP Effekt von weniger expansiver US Geldpolitik auf Ihre: Portfolioinvestitionen von Ausländern Effekt von weniger expansiver US Geldpolitik auf Ihre: langfristigen Zinsen Bondkäufe: Bekämpfen Deflationsspiralen Bondkäufe: führen zu hoher mittelfristige Fiskaldisziplin Bondkäufe: geben Zeit für strukturelle Reformen
3.228) 3.229) 3.230) 3.231) 3.232) 3.233) 3.234) 3.235) 3.236) 3.237) 3.238) 3.240) 3.241) 3.242) 3.243) 3.244) 3.245) 3.246) 3.247) 3.248) 3.250) 3.251) 3.252) 3.253) 3.255) 3.256) 3.257) 3.258) 3.259) 3.260)	sq_201204_5 sq_201207_1 sq_201210_1 sq_201210_2 sq_201210_3 sq_201210_4 sq_201210_5 sq_201210_6 sq_201301_1 sq_201304_1 sq_201304_2 sq_201304_3 sq_201304_5 sq_201304_6 sq_201304_7 sq_201304_8 sq_201307_1 sq_201307_1 sq_201307_2 sq_201310_1 sq_201307_2 sq_201310_1 sq_201310_2 sq_201401_1 sq_201401_2 sq_201401_3 sq_201401_3 sq_201404_1 sq_201404_1 sq_201404_5 sq_201404_5 sq_201404_6 sq_201404_6 sq_201404_6	multilat. agreement for framework of enforceable global rules emphasis on ethics improving economy anti-corruption factors: transparency anti-corruption factors: sectoral initiatives anti-corruption factors: public-private sector in review mechanisms anti-corruption factors: bublic-private partnerships on capacity-building and training anti-corruption factors: business codes of conduct SME bank credits affected by financial crisis SME essential for economy assessment of World Trade Agenda initiative World Trade Agenda initiative elements: trade facilitation agreement World Trade Agenda initiative elements: multilat framework for internat. investment World Trade Agenda initiative elements: multilat framework for internat. investment World Trade Agenda initiative elements: lower barriers for trade of environmental goods/services World Trade Agenda initiative elements: lower barriers for trade of environmental goods/services World Trade Agenda initiative elements: trade rules compatibility World Trade Agenda initiative elements: modern negotiating approaches tax most burdensome for administration legal tax competition WTO agreement on trade facilitation WTO agreement on negotiating approaches to liberalize multilat. world trade effect of less expansionary US monetary policy on your: exchange rate per US\$ effect of less expansionary US monetary policy on your: exchange rate per US\$ effect of less expansionary US monetary policy on your: portfolio investments by foreigners effect of less expansionary US monetary policy on your: portfolio investments by foreigners effect of less expansionary US monetary policy on your: long-term interest rates bond purchases: reduce funding costs bond purchases: reduce funding costs bond purchases: lead to high mid-term inflation bond purchases: lead to loss of central bank independence bond purchases: allow time for structural reforms bond purchases: lead to loss of central bank independence	Rio+20 Ergebnisse: Verstehen der Bedingungen für grüne Wirtschaft Mehrseitige einigung für Rahmenbedingungen für durchführbare globalöe Regelungen Betonung auf Ethik-verbessernde Wirtschaft Anti-Korruptions Faktoren: Transparenz Anti-Korruptions Faktoren: Sektorielle Initiativen Anti-Korruptions Faktoren: Brivater Sektor in Prüfungsmechanismus Anti-Korruptions Faktoren: Örfentlich-private Partnerschaft bzgl. Kapazitätenbildung und-training Anti-Korruptions Faktoren: Geschäfts-Verhaltenskodex SME Bankkredite beeinflusst von der Finanzkrise SME essentiell für die Wirtschaft Beurteilung der World Trade Agenda Initiative: Elemente World Trade Agenda Initiative: Einigung Handelserleichterung Elemente World Trade Agenda Initiative: Produktdeckung der IT Vereinbarung Elemente World Trade Agenda Initiative: Mehrseitige Rahmenbedingungen für internationale Investititonen Elemente World Trade Agenda Initiative: multilaterale und sektorelle Verhandlungs-Herangehensweisen Elemente World Trade Agenda Initiative: geringere Handelsbarrieren für Umweltgüter/-dienstleistungen Elemente World Trade Agenda Initiative: Kompatibilität von Handelsregelungen Elemente World Trade Agenda Initiative: moderne Verhandlungs-Herangehensweisen Steuer, die Verwaltung am meisten belastet Legaler Steuerwettbewerb WTO Einigung über Handelserleichterung WTO Einigung über Vehandlungsweisen um multilateralen Welthandel zu liberalisieren Effekt von weniger expansiver US Geldpolitik auf Ihre: BIP Effekt von weniger expansiver US Geldpolitik auf Ihre: Portfolioinvestitionen von Ausländern Effekt von weniger expansiver US Geldpolitik auf Ihre: langfristigen Zinsen Bondkäufe: Bekämpfen Deflationsspiralen Bondkäufe: führen zu hoher mittelfristige riskaldisziplin Bondkäufe: führen zu hoher mittelfristige Fiskaldisziplin Bondkäufe: führen zu Verlust von der Unabhängigkeit von Zentralbanken Bondkäufe: reduzieren finanzierungskosten
3.228) 3.229) 3.230) 3.231) 3.232) 3.233) 3.234) 3.235) 3.236) 3.237) 3.238) 3.240) 3.241) 3.242) 3.243) 3.244) 3.245) 3.246) 3.247) 3.248) 3.249) 3.250) 3.251) 3.252) 3.253) 3.254) 3.255) 3.256) 3.257) 3.258) 3.259) 3.260) 3.261)	sq_201204_5 sq_201207_1 sq_201210_1 sq_201210_2 sq_201210_3 sq_201210_4 sq_201210_5 sq_201210_6 sq_201301_1 sq_201304_1 sq_201304_2 sq_201304_3 sq_201304_5 sq_201304_6 sq_201304_7 sq_201304_8 sq_201307_1 sq_201307_2 sq_201307_1 sq_201307_2 sq_201310_1 sq_201307_2 sq_201401_1 sq_201401_2 sq_201401_3 sq_201401_3 sq_201404_1 sq_201404_1 sq_201404_1 sq_201404_5 sq_201404_6 sq_201404_6 sq_201404_6 sq_201404_6 sq_201404_6	multilat. agreement for framework of enforceable global rules emphasis on ethics improving economy anti-corruption factors: transparency anti-corruption factors: sectoral initiatives anti-corruption factors: private sector in review mechanisms anti-corruption factors: business codes of conduct SME bank credits affected by financial crisis SME essential for economy assessment of World Trade Agenda initiative World Trade Agenda initiative elements: trade facilitation agreement World Trade Agenda initiative elements: multilat framework for internat. investment World Trade Agenda initiative elements: multilat framework for internat. investment World Trade Agenda initiative elements: multilat framework for internat. investment World Trade Agenda initiative elements: lower barriers for trade of environmental goods/services World Trade Agenda initiative elements: lower barriers for trade of environmental goods/services World Trade Agenda initiative elements: modern negotiating approaches tax most burdensome for administration legal tax competition WTO agreement on trade facilitation WTO agreement on negotiating approaches to liberalize multilat. world trade effect of less expansionary US monetary policy on your: GDP effect of less expansionary US monetary policy on your: exchange rate per US\$ effect of less expansionary US monetary policy on your: exchange rate per US\$ effect of less expansionary US monetary policy on your: portfolio investments by foreigners effect of less expansionary US monetary policy on your: long-term interest rates bond purchases: lead to high mid-term inflation bond purchases: lead to high mid-term inflation bond purchases: lead to loss of central bank independence bond purchases: lead to loss of central bank independence bond purchases: reduce funding costs bond purchases: lead to loss of central bank independence	Rio+20 Ergebnisse: Verstehen der Bedingungen für grüne Wirtschaft Mehrseitige einigung für Rahmenbedingungen für durchführbare globalöe Regelungen Betonung auf Ethik-verbessernde Wirtschaft Anti-Korruptions Faktoren: Fransparenz Anti-Korruptions faktoren: Sektorielle Initiativen Anti-Korruptions Faktoren: Örfentlich-private Partnerschaft bzgl. Kapazitätenbildung und-training Anti-Korruptions Faktoren: Geschäfts-Verhaltenskodex SME Bankkredite beeinflusst von der Finanzkrise SME essentiell für die Wirtschaft Beurteilung der World Trade Agenda Initiative Elemente World Trade Agenda Initiative: Einigung Handelserleichterung Elemente World Trade Agenda Initiative: Produktdeckung der IT Vereinbarung Elemente World Trade Agenda Initiative: multilaterale und sektorelle Verhandlungs-Herangehensweisen Elemente World Trade Agenda Initiative: multilaterale und sektorelle Verhandlungs-Herangehensweisen Elemente World Trade Agenda Initiative: seringere Handelsbarrieren für Umweltgüter/-dienstleistungen Elemente World Trade Agenda Initiative: kompatibilität von Handelsregelungen Elemente World Trade Agenda Initiative: moderne Verhandlungs-Herangehensweisen Steuer, die Verwaltung am meisten belastet Legaler Steuerwettbewerb WTO Einigung über Handelserleichterung WTO Einigung über Vehandlungsweisen um multilateralen Welthandel zu liberalisieren Effekt von weniger expansiver US Geldpolitik auf Ihre: BIP Effekt von weniger expansiver US Geldpolitik auf Ihre: Portfolioinvestitionen von Ausländern Effekt von weniger expansiver US Geldpolitik auf Ihre: langfristigen Zinsen Bondkäufe: Bekämpfen Deflationsspiralen Bondkäufe: Bekämpfen Deflationsspiralen Bondkäufe: reduzieren ein eintellefristige Fiskaldisziplin Bondkäufe: reduzieren fien mittelfristige Fiskaldisziplin Bondkäufe: reduzieren ein eintellefristige Fiskaldisziplin Bondkäufe: verhindern irrationales, kurzfristiges Hinausschießen
3.228) 3.229) 3.230) 3.231) 3.232) 3.233) 3.234) 3.235) 3.236) 3.237) 3.238) 3.240) 3.241) 3.242) 3.243) 3.244) 3.245) 3.244) 3.245) 3.246) 3.247) 3.248) 3.250) 3.251) 3.252) 3.253) 3.254) 3.255) 3.256) 3.257) 3.258) 3.259) 3.260) 3.261) 3.262)	sq_201204_5 sq_201207_1 sq_201210_1 sq_201210_2 sq_201210_3 sq_201210_4 sq_201210_5 sq_201301_1 sq_201304_1 sq_201304_2 sq_201304_3 sq_201304_5 sq_201304_6 sq_201304_7 sq_201304_8 sq_201307_1 sq_201307_2 sq_201307_2 sq_201310_1 sq_201310_2 sq_201401_1 sq_201401_1 sq_201401_2 sq_201401_3 sq_201401_3 sq_201404_5 sq_201404_5 sq_201404_6 sq_201404_6 sq_201404_6 sq_201404_6 sq_201404_9	Rio+20 outcomes: understanding of conditions for green economy multilat. agreement for framework of enforceable global rules emphasis on ethics improving economy anti-corruption factors: sectoral initiatives anti-corruption factors: private sector in review mechanisms anti-corruption factors: public-private partnerships on capacity-building and training anti-corruption factors: business codes of conduct SME bank credits affected by financial crisis SME essential for economy assessment of World Trade Agenda initiative World Trade Agenda initiative elements: trade facilitation agreement World Trade Agenda initiative elements: multilat framework for internat. investment World Trade Agenda initiative elements: multilat framework for internat. investment World Trade Agenda initiative elements: lower barriers for trade of environmental goods/services World Trade Agenda initiative elements: lower barriers for trade of environmental goods/services World Trade Agenda initiative elements: modern negotiating approaches tax most burdensome for administration legal tax competition WTO agreement on trade facilitation WTO agreement on negotiating approaches to liberalize multilat. world trade effect of less expansionary US monetary policy on your: exchange rate per US\$ effect of less expansionary US monetary policy on your: exchange rate per US\$ effect of less expansionary US monetary policy on your: long-term interest rates bond purchases: combat deflationary spirals bond purchases: lead to high mid-term inflation bond purchases: reduce funding costs bond purchases: reduce funding costs bond purchases: reduce funding costs bond purchases: reduce mid-term fiscal discipline bond purchases: lead to loss of central bank independence bond purchases: lrigger mid-term asset price bubbles bond purchases: trigger trid-term increasing markets	Rio+20 Ergebnisse: Verstehen der Bedingungen für grüne Wirtschaft Mehrseitige einigung für Rahmenbedingungen für durchführbare globalöe Regelungen Betonung auf Ethik-verbessernde Wirtschaft Anti-Korruptions Faktoren: Transparenz Anti-Korruptions faktoren: sektorielle Initiativen Anti-Korruptions Faktoren: Privater Sektor in Prüfungsmechanismus Anti-Korruptions Faktoren: öffentlich-private Partnerschaft bzgl. Kapazitätenbildung und-training Anti-Korruptions Faktoren: Geschäfts-Verhaltenskodex SME Bankkredite beeinflusst von der Finanzkrise SME essentiell für die Wirtschaft Beurteilung der World Trade Agenda Initiative: Elemente World Trade Agenda Initiative: Einigung Handelserleichterung Elemente World Trade Agenda Initiative: Produktdeckung der IT Vereinbarung Elemente World Trade Agenda Initiative: Mehrseitige Rahmenbedingungen für internationale Investititonen Elemente World Trade Agenda Initiative: multilaterale und sektorelle Verhandlungs-Herangehensweisen Elemente World Trade Agenda Initiative: geringere Handelsbarrieren für Umweltgüter/-dienstleistungen Elemente World Trade agenda Initiative: moderne Verhandlungs-Herangehensweisen Steuer, die Verwaltung am meisten belastet Legaler Steuerwettbewerb WTO Einigung über Vehandlungsweisen um multilateralen Welthandel zu liberalisieren Effekt von weniger expansiver US Geldpolitik auf Ihre: BIP Effekt von weniger expansiver US Geldpolitik auf Ihre: Portfolioinvestitionen von Ausländern Effekt von weniger expansiver US Geldpolitik auf Ihre: langfristigen Zinsen Bondkäufe: Bekämpfen Deflationsspiralen Bondkäufe: Bekämpfen Deflationsspiralen Bondkäufe: Bekämpfen Deflationsspiralen Bondkäufe: geben Zeit für strukturelle Reformen Bondkäufe: reduzieren finanzierungskosten Bondkäufe: reduzieren die mittelfiristige Fiskaldisziplin Bondkäufe: reduzieren die mittelfiristige Fiskaldisziplin Bondkäufe: verhindern irrationales, kurzfristiges Hinausschießen Bondkäufe: verhindern irrationales, kurzfristiges Hinausschießen
3.228) 3.229) 3.230) 3.231) 3.232) 3.233) 3.234) 3.235) 3.236) 3.237) 3.238) 3.240) 3.241) 3.242) 3.243) 3.244) 3.245) 3.246) 3.247) 3.248) 3.249) 3.250) 3.251) 3.252) 3.253) 3.254) 3.255) 3.256) 3.257) 3.258) 3.259) 3.260) 3.261)	sq_201204_5 sq_201207_1 sq_201210_1 sq_201210_2 sq_201210_3 sq_201210_4 sq_201210_5 sq_201210_6 sq_201301_1 sq_201304_1 sq_201304_2 sq_201304_3 sq_201304_5 sq_201304_6 sq_201304_7 sq_201304_8 sq_201307_1 sq_201307_2 sq_201307_1 sq_201307_2 sq_201310_1 sq_201307_2 sq_201401_1 sq_201401_2 sq_201401_3 sq_201401_3 sq_201404_1 sq_201404_1 sq_201404_1 sq_201404_5 sq_201404_6 sq_201404_6 sq_201404_6 sq_201404_6 sq_201404_6	multilat. agreement for framework of enforceable global rules emphasis on ethics improving economy anti-corruption factors: transparency anti-corruption factors: sectoral initiatives anti-corruption factors: private sector in review mechanisms anti-corruption factors: business codes of conduct SME bank credits affected by financial crisis SME essential for economy assessment of World Trade Agenda initiative World Trade Agenda initiative elements: trade facilitation agreement World Trade Agenda initiative elements: multilat framework for internat. investment World Trade Agenda initiative elements: multilat framework for internat. investment World Trade Agenda initiative elements: multilat framework for internat. investment World Trade Agenda initiative elements: lower barriers for trade of environmental goods/services World Trade Agenda initiative elements: lower barriers for trade of environmental goods/services World Trade Agenda initiative elements: modern negotiating approaches tax most burdensome for administration legal tax competition WTO agreement on trade facilitation WTO agreement on negotiating approaches to liberalize multilat. world trade effect of less expansionary US monetary policy on your: GDP effect of less expansionary US monetary policy on your: exchange rate per US\$ effect of less expansionary US monetary policy on your: exchange rate per US\$ effect of less expansionary US monetary policy on your: portfolio investments by foreigners effect of less expansionary US monetary policy on your: long-term interest rates bond purchases: lead to high mid-term inflation bond purchases: lead to high mid-term inflation bond purchases: lead to loss of central bank independence bond purchases: lead to loss of central bank independence bond purchases: reduce funding costs bond purchases: lead to loss of central bank independence	Rio+20 Ergebnisse: Verstehen der Bedingungen für grüne Wirtschaft Mehrseitige einigung für Rahmenbedingungen für durchführbare globalöe Regelungen Betonung auf Ethik-verbessernde Wirtschaft Anti-Korruptions Faktoren: Fransparenz Anti-Korruptions faktoren: sektorielle Initiativen Anti-Korruptions Faktoren: Privater Sektor in Prüfungsmechanismus Anti-Korruptions Faktoren: öffentlich-private Partnerschaft bzgl. Kapazitätenbildung und-training Anti-Korruptions Faktoren: Geschäfts-Verhaltenskodex SME Bankkredite beeinflusst von der Finanzkrise SME essentiell für die Wirtschaft Beurteilung der World Trade Agenda Initiative Elemente World Trade Agenda Initiative: Einigung Handelserleichterung Elemente World Trade Agenda Initiative: Produktdeckung der IT Vereinbarung Elemente World Trade Agenda Initiative: multilaterale und sektorelle Verhandlungs-Herangehensweisen Elemente World Trade Agenda Initiative: multilaterale und sektorelle Verhandlungs-Herangehensweisen Elemente World Trade Agenda Initiative: kompatibilität von Handelsregelungen Elemente World Trade Agenda Initiative: kompatibilität von Handelsregelungen Elemente der World Trade Agenda Initiative: moderne Verhandlungs-Herangehensweisen Steuer, die Verwaltung am meisten belastet Legaler Steuerwettbewerb WTO Einigung über Handelserleichterung WTO Einigung über Vehandlungsweisen um multilateralen Welthandel zu liberalisieren Effekt von weniger expansiver US Geldpolitik auf Ihre: BIP Effekt von weniger expansiver US Geldpolitik auf Ihre: Portfolioinvestitionen von Ausländern Effekt von weniger expansiver US Geldpolitik auf Ihre: langfristigen Zinsen Bondkäufe: Bekämpfen Deflationsspiralen Bondkäufe: reduzieren die mittelfristiger Fiskaldisziplin Bondkäufe: reduzieren die mittelfristiger Fiskaldisziplin Bondkäufe: reduzieren die mittelfristige Fiskaldisziplin Bondkäufe: verhindern irrationales, kurzfristiges Hinausschießen

3.264)	sq_201407_2	effect of Russian-Ukrainian conflict: exports Einfluss des Russland-Ukraine Konflikts: Exporte
3.265)	sq_201407_3	effect of Russian-Ukrainian conflict: imports Einfluss des Russland-Ukraine Konflikts: Importe
3.266)	sq_201407_4	effect of Russian-Ukrainian conflict: foreign direct investment Einfluss des Russland-Ukraine Konflikts: Ausländische Direktinvestititonen
3.267)	sq_201407_5	effect of Russian-Ukrainian conflict: financial markets Einfluss des Russland-Ukraine Konflikts: Finanzmärkte
3.268)	sq_201407_6	effect of Russian-Ukrainian conflict: energy prices Einfluss des Russland-Ukraine Konflikts: Energiepreise
3.269)	sq_201407_7	effect of Russian-Ukrainian conflict: energy supplies einfluss des Russland-Ukraine Konflikts: Energieversorgung
3.270)	sq_201407_8	effect of Russian-Ukrainian conflict: political stability Einfluss des Russland-Ukraine Konflikts: Politische Stabilität
3.271)	sq_201407_9	risk from Russian-Ukrainian conflict: freezing trade relations Risiken des Russland-Ukraine Konflikts: einfrierende Handelsbeziehungen
3.272)	sq_201407_10	risk from Russian-Ukrainian conflict: rising energy prices Risiken des Russland-Ukraine Konflikts: Steigende Energiepreise
3.273)	sq_201407_11	risk from Russian-Ukrainian conflict: threat to energy supplies Risiken des russland-Ukraine Konflikts: Bedrohung für Energieversorgung
3.274)	sq_201407_12	risk from Russian-Ukrainian conflict: financial market contagion Risiken des Russland-Ukraine Konflikts: Ansteckung des Finanzmarktes
3.275)	sq_201407_13	risk from Russian-Ukrainian conflict: military escalation Risiken des Russland-Ukraine Konflikts: Militärische Eskalation
3.276)	sq_201410_1	TTIP: influences demand for final goods exports to EU & US TTIP: Beeinflusst Nachfrage nach Fertigwaren-Exporten in die EU und US
3.277)	sq_201410_2	TTIP: influences demand for intermediate goods exports to EU & US TTIP: Beeinflusst Nachfrage nach Zwischenprodukt-Exporten in die EU und US
3.278)	sq_201410_3	TTIP: influences overall worldwide exports TTIP: Beeinflusst gesamte weltweite Exporte
3.279)	sq_201501_1	bank asset quality reviews in the past 5 years Bankenvermögen Qualitätstest in den letzten 5 Jahren
3.280)	sq_201501_2	bank stress test in the past 5 years Banken Stresstest in den letzten 5 Jahren
		increased transparency and investor confidence due to asset quality Erhöhte Transparenz und Investorenzuversicht durch Vermögens-
3.281)	sq_201501_3	review/stress test Qualitätstest/Stresstests
3.282)	sq_201504_1	oil price by the end of 2015 Ölpreis Ende 2015
3.283)	sq_201504_2	effect of oil price decline on real GDP growth Effekt von sinkenden Ölpreisen auf reales BIP Wachstum
3.284)	sq_201504_3	effect of oil price decline on real GDP growth in percentage points Effekt von sinkenden Ölpreisen auf reales BIP Wachstum in Prozentpunkten
3.285)	sq_201504_4	effect of oil price decline on inflation rate Effekt von sinkenden Ölpreisen auf die Inflationsrate
3.286)	sq_201504_5	effect of oil price decline on inflation rate in percentage points Effekt von sinkenden Ölpreisen auf die Inflationsrate in Prozentpunkten
3.287)	sq_201510_1	Greece and the Eurozone: Greece should exit (earlier assessment) Griechenland und die Eurozone: Griechenland sollte austreten (frühere Einschätzung)
3.288)	sq_201510_2	Greece and the Eurozone: Greece should exit Griechenland und die Eurozone: Griechenland sollte austreten
3.289)	sq_201510_3	Greece and the Eurozone: IMF should provide credit Griechenland und die Eurozone: IWF sollte Kredite bereitstellen
3.290)	sq_201510_4	Greece and the Eurozone: economic reform programs Griechenland und die Eurozone: Wirtschaftsreformprogramme
3.291)	sq_201601_1	terrorism affects the world economy Einfluss von Terrorismus auf die Weltwirtschaft
3.292)	sq_201601_2	terrorism affects your country Einfluss von Terrorismus auf eigenes Land

1. Identification variables

Nr.	Name Label					Survey per	iod		Survey frequency	
1.1)	year		year				1983 from 1984 to 1988 from 1989 to present			Mar, Aug Mar, Jun, Oct Jan, Apr, Jul, Oct
1983	1984	1985	1986	1987	1988	1989	1990	1991	1992	Variable description
1993	1994	1995	1996	1997	1998	1999	2000	2001	2002	
2003	2004	2005	2006	2007	2008	2009	2010	2011	2012	
2013	2014	2015	2016	2017	2018	2019	2020	2021	2022	
										1

Nr.	Name	-	Label	-	-	-	Survey period			Survey frequency		
1.2)	month		month							Mar, Aug Mar, Jun, Oct		
										Jan, Apr, Jul, Oct		
1983	1984	1985	1986	1987	1988	1989	1990	1991	1992	Variable description		
1993	1994	1995	1996	1997	1998	1999	2000	2001	2002			
2003	2004	2005	2006	2007	2008	2009	2010	2011	2012			
2013	2014	2015	2016	2017	2018	2019	2020	2021	2022			

Nr.	Name		Label				Survey period			Survey frequency
1.3)	id		ID-code, 8-d	igit: 1600xxxx	(from 2000	to present		Jan, Apr, Jul, Oct*
1983	1984	1985	1986	1987	1988	1989	1990	1991	1992	Variable description
										*
										* only Jul and Oct in 2000
1993	1994	1995	1996	1997	1998	1999	2000	2001	2002	
1555	1334	1555	1550	1337	1556	1333	2000	2001	2002	Using only this variable to identify individuals can
										be problematic, since it might not be a unique
										identification for individuals over time.
2003	2004	2005	2006	2007	2008	2009	2010	2011	2012	
										In order to identify individuals uniquely it is possible to
										combine 1.3) id , 1.5) country , 1.6) ig , 1.8) noq_2
										(or 1.7) noq_1 if not available).
2013	2014	2015	2016	2017	2018	2019	2020	2021	2022	Due to ist construction this combination might vary
										for an individual over time, but any combination is not
										shared by multiple individuals

Nr.	Name		Label			Survey period			Survey frequency	
1.4)	fbv		survey mode				from 2000 to present			Jan, Apr, Jul, Oct*
1983	1984	1985	1986	1987	1988	1989	1990	1991	1992	Variable description
										* only Jul and Oct in 2000
1993	1994	1995	1996	1997	1998	1999	2000	2001	2002	
2003	2004	2005	2006	2007	2008	2009	2010	2011	2012	
2013	2014	2015	2016	2017	2018	2019	2020	2021	2022	
										I I

Nr.	Name		Label				Survey period			Survey frequency
1.5)	country		country code				from 1984 to 1988			Mar, Aug Mar, Jun, Oct Jan, Apr, Jul, Oct
1983	1984	1985	1986	1987	1988	1989	1990	1991	1992	Variable description
1993	1994	1995	1996	1997	1998	1999	2000	2001	2002	
2003	2004	2005	2006	2007	2008	2009	2010	2011	2012	
2013	2014	2015	2016	2017	2018	2019	2020	2021	2022	

	Nr.	Name		Label				Survey per	iod		Survey frequency
	1.6)	ig		income grou	р			1983			Mar, Aug
								from 1984			Mar, Jun, Oct
								from 1989	to present		Jan, Apr, Jul, Oct
	1983	1984	1985	1986	1987	1988	1989	1990	1991	1992	Variable description
		_									
-	1002	1004	1005	1000	1007	1000	1000	2000	2001	2002	-
	1993	1994	1995	1996	1997	1998	1999	2000	2001	2002	
	2003	2004	2005	2006	2007	2008	2009	2010	2011	2012	1
	2013	2014	2015	2016	2017	2018	2019	2020	2021	2022	
L											
L											

Nr.	Name		Label				Survey per	iod		Survey frequency
1.7)	noq_1		number of th	ne questionna	ire		1983			Mar, Aug
			(part of the i	dentifier)			from 1984	to 1988		Mar, Jun, Oct
							from 1989	to 2014		Jan, Apr, Jul, Oct
1983	1984	1985	1986	1987	1988	1989	1990	1991	1992	Variable description
	_						_			111 2044
1002	1004	1005	1006	1007	1000	1000	2000	2001	2002	until 2014. replaced by 1.9) noq_2 from 2015 on.
1993	1994	1995	1996	1997	1998	1999	2000	2001	2002	the noq_1 is not neccessarily equal to the noq_2.
										The noq_1 is not constructed in the same
										way the noq_2 is.
2003	2004	2005	2006	2007	2008	2009	2010	2011	2012	1, 1 2 1 1
2013	2014	2015	2016	2017	2018	2019	2020	2021	2022	

	Nr.	Name		Label				Survey per	iod		Survey frequency
								. 2015			
	1.8)	noq_2		number of th	•	aire		since 2015			Jan, Apr, Jul, Oct
				(part of the i	dentifier)						
	1983	1984	1985	1986	1987	1988	1989	1990	1991	1992	Variable description
											replaces 1.8) noq_1
	1993	1994	1995	1996	1997	1998	1999	2000	2001	2002	for a specific individual or position in an institution.
											the noq_1 is not neccessarily equal to the noq_2.
ſ											identifies the position in the institution of an
Ī	2003	2004	2005	2006	2007	2008	2009	2010	2011	2012	individual and can potentially change for any given
											1.3) id in case of a change in their workplace.
١											

2042	2011	2015	2016	2017	2010	2010	2020	2024	2022	Even though it is only used since 2015 when it replaced
2013	2014	2015	2016	2017	2018	2019	2020	2021	2022	1.8) noq_1, in many cases it was possible to transfer
										the nog 2 to older observations.
										the 6 digit noq_2 is constructed as follows:

digit 1: **1.10) affiliation**digits 2-4: **1.11) institution**digits 5-6: **1.12) runnum**

Nr.	Name		Label				Survey per	iod		Survey frequency
1.9)	affiliation		current affili	ation			since 2015			Jan, Apr, Jul, Oct
1983	1984	1985	1986	1987	1988	1989	1990	1991	1992	Variable description
										[1] association or chamber [2] central bank
1993	1994	1995	1996	1997	1998	1999	2000	2001	2002	[3] bank or other financial institution [4] company, industry (non-financial institution) [5] national ministry or agency
2003	2004	2005	2006	2007	2008	2009	2010	2011	2012	[6] Embassy, Consulate, Honorary Consulate or foreign (non-domestic) agency
2003	2004	2003	2000	2007	2006	2009	2010	2011	2012	[7] international organization [8] university, research institute, Think Tank [9] other
2013	2014	2015	2016	2017	2018	2019	2020	2021	2022	

Nr.	Name		Label				Survey per	iod		Survey frequency
1.10)	institution		institution				since 2015			Jan, Apr, Jul, Oct
1983	1984	1985	1986	1987	1988	1989	1990	1991	1992	Variable description
]
1993	1994	1995	1996	1997	1998	1999	2000	2001	2002	
2003	2004	2005	2006	2007	2008	2009	2010	2011	2012	
2010	2211	2015	2015	2015	2010	2212	2000	2021	2222	
2013	2014	2015	2016	2017	2018	2019	2020	2021	2022	

	Nr.	Name		Label				Survey per	iod		Survey frequency
	1.11)	runnum		running num	ber			since 2015			Jan, Apr, Jul, Oct
[1983	1984	1985	1986	1987	1988	1989	1990	1991	1992	Variable description
	1993	1994	1995	1996	1997	1998	1999	2000	2001	2002	
	2003	2004	2005	2006	2007	2008	2009	2010	2011	2012	
	2013	2014	2015	2016	2017	2018	2019	2020	2021	2022	

Nr.	Name		Label				Survey per	iod		Survey frequency
1.12)	cweight		country weig	•ht			1983			Mar, Aug
1.12)	eweight		country weig	5111¢			from 1984	to 1988 to present		Mar, Jun, Oct Jan, Apr, Jul, Oct
1983	1984	1985	1986	1987	1988	1989	1990	1991	1992	Variable description
1993	1994	1995	1996	1997	1998	1999	2000	2001	2002	
2003	2004	2005	2006	2007	2008	2009	2010	2011	2012	

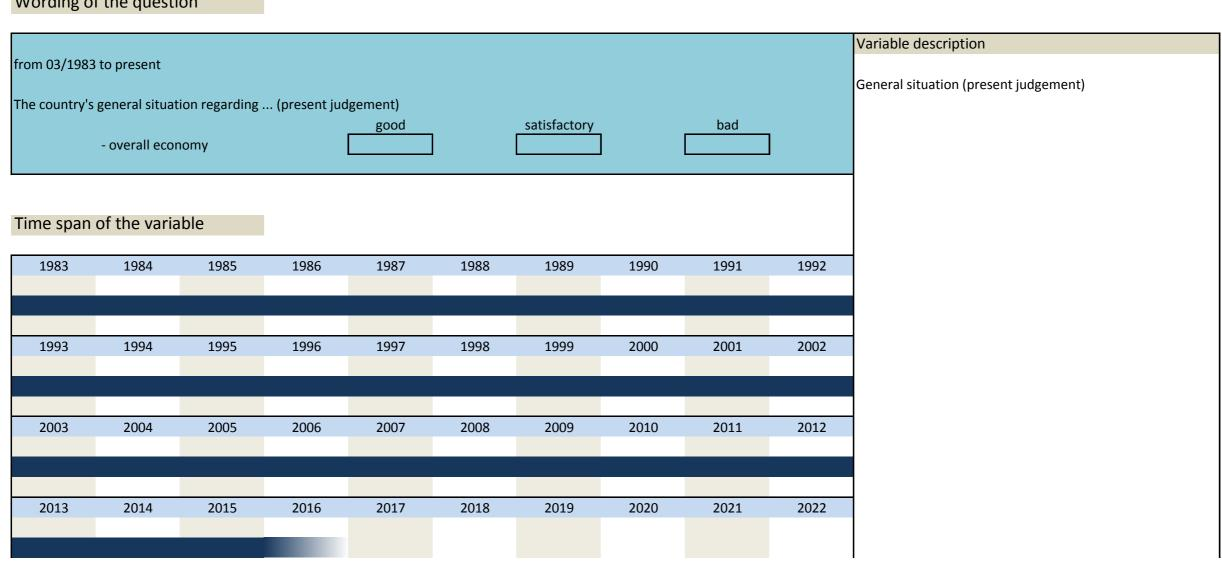
2013	2014	2015	2016	2017	2018	2019	2020	2021	2022

	Nr.	Name		Label				Survey per	iod		Survey frequency
	1.13)	weight		expert weigh	nt			1983 from 1984 from 1989			Mar, Aug Mar, Jun, Oct Jan, Apr, Jul, Oct
[1983	1984	1985	1986	1987	1988	1989	1990	1991	1992	Variable description
	1993	1994	1995	1996	1997	1998	1999	2000	2001	2002	
	2003	2004	2005	2006	2007	2008	2009	2010	2011	2012	
	2003	2004	2003	2000	2007	2008	2009	2010	2011	2012	
	2013	2014	2015	2016	2017	2018	2019	2020	2021	2022	

Nr.	Name		Label				Survey per	iod		Survey frequency
							4000			
1.14)	rt		record type				1983	. 4000		Mar, Aug
							from 1984			Mar, Jun, Oct
							from 1989	to 2000		Jan, Apr, Jul, Oct*
1983	1984	1985	1986	1987	1988	1989	1990	1991	1992	Variable description
1303	1301	1303	1500	1307	1500	1303	1330	1551	1332	variable description
										* only Jan and Apr in 2000
1993	1994	1995	1996	1997	1998	1999	2000	2001	2002	
	_									
2002	2004	2005	2006	2007	2000	2000	2010	2011	2012	-
2003	2004	2005	2006	2007	2008	2009	2010	2011	2012	
2013	2014	2015	2016	2017	2018	2019	2020	2021	2022	1

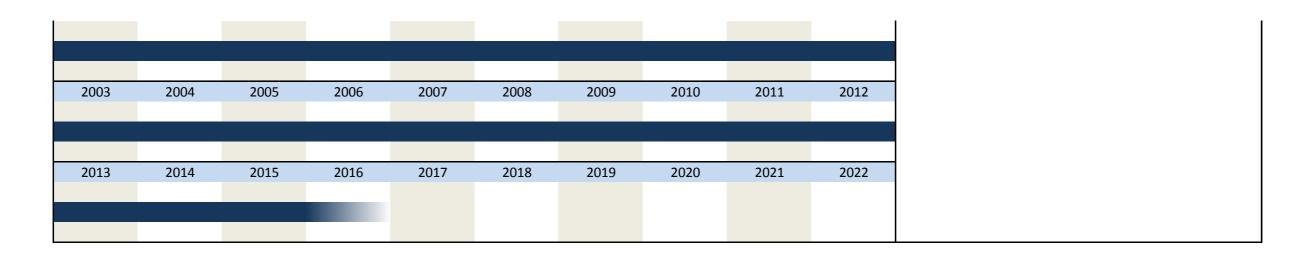
2. Standard questions

Nr.	Name	Label	Survey period	Survey frequency	
2.1)	gson	judgement, present economic situation	1983	Mar, Aug	
			from 1984 to 1988	Mar, Jun, Oct	
			from 1989 to present	Jan, Apr, Jul, Oct	



Nr.	Name		Label				Survey pe	illou		Survey frequency
2.2)	gsop		economic situation compared to last year				1983 from 1984 to 1988 from 1989 to present			Mar, Aug Mar, Jun, Oct Jan, Apr, Jul, Oct
Wording o	of the questi	on						у то рассии		
										Variable description
rom 03/198	83 to present									General situation (compared to the last year)
Γhe country'	's general situat	ion regarding	(compared	to the same tin better		about the sam	<u>ne</u>	worse		
	- overall ecor	nomy								
Time spar	n of the varia	ible								
1983	1984	1985	1986	1987	1988	1989	1990	1991	1992	
1993	1994	1995	1996	1997	1998	1999	2000	2001	2002	
2003	2004	2005	2006	2007	2008	2009	2010	2011	2012	
2013	2014	2015	2016	2017	2018	2019	2020	2021	2022	
Nr.	Name	_	Label	_	_	_	Survey pe	rind	_	Survey frequency
· • • • • • • • • • • • • • • • • • • •	Nume		Label				Survey pe	.1100		Survey frequency
2.3)	gsof		economic s	ituation end of	next 6 mont	ths	1983 from 1984	4 to 1988		Mar, Aug Mar, Jun, Oct
								9 to present		Jan, Apr, Jul, Oct
								, to p. coc		
Wording (of the questi	on	ı					o process		
		on								Variable description
from 03/198	83 to 04/1991									
from 03/198	83 to 04/1991 r's general situat	ion regarding	(from now	: expected deve improvement		he next 6 to 1 no change		deterioration		Variable description
from 03/198	83 to 04/1991	ion regarding	(from now							Variable description
From 03/198	83 to 04/1991 r's general situat	ion regarding	(from now							Variable description
From 03/198 The country	83 to 04/1991 r's general situat - overall ecor	ion regarding				no change	2 months)	deterioration		Variable description
From 03/198 The country	83 to 04/1991 r's general situat - overall ecor	ion regarding nomy		improvement	tuation by the	no change	2 months)	deterioration		Variable description
From 03/198 The country	83 to 04/1991 r's general situat - overall ecor 91 to present r's general situat	ion regarding nomy		improvement	tuation by the	no change	2 months)	deterioration		Variable description
From 03/198 The country' From 07/199 The country'	83 to 04/1991 r's general situat - overall ecor 91 to present r's general situat	ion regarding nomy		improvement	tuation by the	no change	2 months)	deterioration		Variable description
From 03/198 The country' From 07/199 The country'	83 to 04/1991 I's general situat - overall ecor 91 to present I's general situat - overall ecor	ion regarding nomy		improvement	tuation by the	no change	2 months)	deterioration	1992	Variable description
From 03/198 The country The country Time spar	83 to 04/1991 I's general situat - overall econ 91 to present I's general situat - overall econ	ion regarding nomy	(from now	on: expected single	tuation by the	no change e end of the ne about the san	2 months) ext 6 months) ne	worse	1992	Variable description
From 03/198 The country The country Time spar	83 to 04/1991 I's general situat - overall econ 91 to present I's general situat - overall econ	ion regarding nomy	(from now	on: expected single	tuation by the	no change e end of the ne about the san	2 months) ext 6 months) ne	worse	1992	Variable description
From 03/198 The country From 07/199 The country Time spar 1983	83 to 04/1991 I's general situat - overall econ 91 to present I's general situat - overall econ n of the varia	ion regarding nomy ion regarding nomy	(from now	on: expected sibetter	tuation by the	no change e end of the ne about the sam	2 months) ext 6 months) ne 1990	deterioration worse		Variable description
From 03/198 The country From 07/199 The country Time spar 1983	83 to 04/1991 I's general situat - overall econ 91 to present I's general situat - overall econ n of the varia	ion regarding nomy ion regarding nomy	(from now	on: expected sibetter	tuation by the	no change e end of the ne about the sam	2 months) ext 6 months) ne 1990	deterioration worse		Variable description
From 03/198 The country From 07/199 The country Time spar 1983	83 to 04/1991 I's general situat - overall econ 91 to present - overall econ n of the varia 1984	tion regarding nomy tion regarding nomy tion 1985	(from now 1986 1996	improvement on: expected sibetter 1987 1997	1988	no change end of the neabout the sam	2 months) ext 6 months) ne 1990 2000	deterioration worse 1991 2001	2002	Variable description
From 03/198 The country From 07/199 The country Time spar 1983	83 to 04/1991 I's general situat - overall econ 91 to present - overall econ n of the varia 1984	tion regarding nomy tion regarding nomy tion 1985	(from now 1986 1996	improvement on: expected sibetter 1987 1997	1988	no change end of the neabout the sam	2 months) ext 6 months) ne 1990 2000	deterioration worse 1991 2001	2002	Variable description
From 03/198 The country From 07/199 The country 1983 1993 2003	83 to 04/1991 o's general situat overall econ of the variation 1984 1994 2004	tion regarding momy able 1985 1995	(from now 1986 1996	on: expected si better 1987 1997 2007	1988 1998 2008	no change end of the neabout the sam	2 months) ext 6 months) ne 1990 2000	deterioration worse 1991 2001 2011	2002	Variable description
From 03/198 The country From 07/199 The country 1983 1993 2003	83 to 04/1991 o's general situat overall econ of the variation 1984 1994 2004	tion regarding momy able 1985 1995	(from now 1986 1996	on: expected si better 1987 1997 2007	1988 1998 2008	no change end of the neabout the sam	2 months) ext 6 months) ne 1990 2000	deterioration worse 1991 2001 2011	2002	Variable description
From 03/198 The country From 07/199 The country 1983 1993 2003	83 to 04/1991 o's general situat overall econ of the variation 1984 1994 2004	tion regarding momy able 1985 1995	(from now 1986 1996	on: expected si better 1987 1997 2007	1988 1998 2008	no change end of the neabout the sam	2 months) ext 6 months) ne 1990 2000	deterioration worse 1991 2001 2011	2002	Variable description
From 03/198 The country From 07/199 The country 1983 1993 2003 Nr.	83 to 04/1991 o's general situat overall econ 191 to present overall econ 1984 1994 2004 Name	tion regarding momy able 1985 1995	(from now 1986 1996 2006 Label	on: expected si better 1987 1997 2007	1988 1998 2008	no change e end of the neabout the sam 1989 2009	2 months) ext 6 months) ne 1990 2000 2010 Survey pe	deterioration worse 1991 2001 2011	2002	Variable description General situation (next 6-12 months) Survey frequency
From 03/198 The country Time spar 1983 1993 2003	83 to 04/1991 o's general situat overall econ 191 to present overall econ 1984 1994 2004	tion regarding momy able 1985 1995	(from now 1986 1996 2006 Label	on: expected si better 1987 1997 2007	1988 1998 2008	no change e end of the neabout the sam 1989 2009	2 months) ext 6 months) ne 1990 2000 2010 2020 Survey pe 1983 from 1984	deterioration worse 1991 2001 2011 2021	2002	Variable description General situation (next 6-12 months) Survey frequency Mar, Aug Mar, Jun, Oct
From 03/198 The country From 07/199 The country 1983 1993 2003 Nr.	83 to 04/1991 o's general situat overall econ 191 to present overall econ 1984 1994 2004 Name	tion regarding momy able 1985 1995	(from now 1986 1996 2006 Label	on: expected si better 1987 1997 2007	1988 1998 2008	no change e end of the neabout the sam 1989 2009	2 months) ext 6 months) ne 1990 2000 2010 2020 Survey pe 1983 from 1984	worse 1991 2001 2011 2021	2002	Variable description General situation (next 6-12 months) Survey frequency Mar, Aug
From 03/198 The country From 07/199 The country 1983 1993 2003 Nr. 2.4)	83 to 04/1991 o's general situat overall econ 191 to present overall econ 1984 1994 2004 Name	tion regarding nomy tion regarding nomy able 1985 1995 2005	(from now 1986 1996 2006 Label	on: expected si better 1987 1997 2007	1988 1998 2008	no change e end of the neabout the sam 1989 2009	2 months) ext 6 months) ne 1990 2000 2010 2020 Survey pe 1983 from 1984	deterioration worse 1991 2001 2011 2021	2002	Variable description General situation (next 6-12 months) Survey frequency Mar, Aug Mar, Jun, Oct


The country's	s general situation re	egarding (present j	udgement)						investments (present Judgement)
	- capital expenditu	ires*	good]	satisfactory]	bad		* the remark (buildings and equipment) was used in Sep 1985-1988
ime span	of the variable								
1983	1984	1985 1986	1987	1988	1989	1990	1991	1992	
1993	1994	1995 1996	1997	1998	1999	2000	2001	2002	
1993	1334	1555	1937	1330	1933	2000	2001	2002	
2003	2004	2005 2006	2007	2008	2009	2010	2011	2012	
2013	2014	2015 2016	2017	2018	2019	2020	2021	2022	
	Name	Label	_		_	Survey per	riod		Survey frequency
)	gscp	economic s	ituation comp	ared to last y	/ear	1983 from 1984 from 1989	to 1988 to present		Mar, Aug Mar, Jun, Oct Jan, Apr, Jul, Oct
ording o	of the question								
m 03/198	3 to present								Variable description
e country'	s general situation re	egarding (compared	d to the same tir better		about the sam	ne	worse		Investments (compared to the last year) * the remark (buildings and equipment) was used in
	- capital expenditu	ıres*]]			Sep 1985-1988
ne span	of the variable								
1983	1984	1985 1986	1987	1988	1989	1990	1991	1992	
4002	1004	1005	4007	4000	4000	2000	2004	2002	
1993	1994	1995 1996	1997	1998	1999	2000	2001	2002	
2003	2004	2005 2006	2007	2008	2009	2010	2011	2012	
2013	2014	2015 2016	2017	2018	2019	2020	2021	2022	
2013	2014	2010	2017	2018	2013	2020	2021	2022	
	Nama	Lahal				Cumiou por	iod.		Curvey frequency
	Name	Label				Survey per	iou		Survey frequency
)	gscf	economic	ituation end o	f next 6 mon	ths	1983 from 1984 from 1989	to 1988 to present		Mar, Aug Mar, Jun, Oct Jan, Apr, Jul, Oct
ording o	of the question								
m 03/198	3 to 04/1991								Variable description
e country'	s general situation re	egarding (from now	: expected deve		the next 6 to 13	2 months)	deterioration		Investments (next 6-12 months) * the remark (buildings and equipment) was used in
	- capital expenditu	ıres*	Improvement]	Tio change]			Sep 1985-1988
om 07/199	1 to present								
e country'		egarding (from now	on: expected si		e end of the ne about the sam		worse		
	- capital expenditu	ires				1			
me span	of the variable								
1983	1984	1985 1986	1987	1988	1989	1990	1991	1992	
1002									



name	Labei	Survey period	Survey frequency
gspn	judgement, present economic situation	1983 from 1984 to 1988 from 1989 to present	Mar, Aug Mar, Jun, Oct Jan, Apr, Jul, Oct
of the question			
3 to present			Variable description
s general situation regarding	g (present judgement)		Private consumption (present judgement)
	good satisfactory	/ bad	
	gspn of the question 3 to present	gspn judgement, present economic situation of the question 3 to present s general situation regarding (present judgement)	gspn judgement, present economic situation 1983 from 1984 to 1988 from 1989 to present of the question 3 to present s general situation regarding (present judgement)

	- private con	sumption							
Гime span	of the varia	able							
1983	1984	1985	1986	1987	1988	1989	1990	1991	1992
1993	1994	1995	1996	1997	1998	1999	2000	2001	2002
2003	2004	2005	2006	2007	2008	2009	2010	2011	2012
2013	2014	2015	2016	2017	2018	2019	2020	2021	2022

Nr.	Name	Label	Survey period	Survey frequency
2.8)	gspp	economic situation compared to last year	1983	Mar, Aug
			from 1984 to 1988	Mar, Jun, Oct
			from 1989 to present	Jan, Apr, Jul, Oct



Nr.	Name	Label	Survey period	Survey frequency
2.9)	gspf	economic situation end of next 6 months	1983 from 1984 to 1988 from 1989 to present	Mar, Aug Mar, Jun, Oct Jan, Apr, Jul, Oct

										Variable description
from 03/198	33 to 04/1991									
_,			16							Private consumption (next 6-12 months)
The country	's general situal	tion regarding	(from now:	expected devel	opment for		2 months)	datariaration		
	- private con	sumntion		improvement		no change	1	deterioration		
	private con	Sumption					J			
from 07/199	91 to present									
The country	's general situat	tion regarding	(from now (on: expected sit	uation by th	e end of the ne	vt 6 months)			
The country	3 gerierai situai	tioninegaranig	(110111110W t	better	dation by th	about the sam		worse		
	- private con	sumption]			
Time spar	n of the varia	able								
1983	1984	1985	1986	1987	1988	1989	1990	1991	1992	
1993	1994	1995	1996	1997	1998	1999	2000	2001	2002	
2002	2004	2005	2005	2007	2000	2000	2040	2011	2042	
2003	2004	2005	2006	2007	2008	2009	2010	2011	2012	
2013	2014	2015	2016	2017	2018	2019	2020	2021	2022	
Nr.	Name		Label				Survey per	riod		Survey frequency

From 03/1983 to 01/1990 Expected trend of foreign trade volume within the next 6 to 12 months - exports from 04/1990 to 04/1991 Expected trend of foreign trade volume within the next 6 to 12 months (in convertible currency) increase no change - exports from 07/1991 to present Expected foreign trade volume by the end of the next 6 months (in convertible currency) higher about the same lower - exports Time span of the variable 1983 1984 1985 1986 1987 1988 1989 1990 1991 1992	
From 03/1983 to 01/1990 Expected trend of foreign trade volume within the next 6 to 12 months increase no change decrease from 04/1990 to 04/1991 Expected trend of foreign trade volume within the next 6 to 12 months (in convertible currency) increase no change decrease - exports from 07/1991 to present Expected foreign trade volume by the end of the next 6 months (in convertible currency) higher about the same lower - exports Time span of the variable	
Expected trend of foreign trade volume within the next 6 to 12 months increase no change decrease - exports from 04/1990 to 04/1991 Expected trend of foreign trade volume within the next 6 to 12 months (in convertible currency) increase no change decrease - exports from 07/1991 to present Expected foreign trade volume by the end of the next 6 months (in convertible currency) higher about the same lower - exports Time span of the variable	
from 04/1990 to 04/1991 Expected trend of foreign trade volume within the next 6 to 12 months (in convertible currency) increase no change decrease - exports from 07/1991 to present Expected foreign trade volume by the end of the next 6 months (in convertible currency) higher about the same lower - exports Time span of the variable	
Expected trend of foreign trade volume within the next 6 to 12 months (in convertible currency) increase no change decrease - exports from 07/1991 to present Expected foreign trade volume by the end of the next 6 months (in convertible currency) higher about the same lower - exports Time span of the variable	
rom 07/1991 to present Expected foreign trade volume by the end of the next 6 months (in convertible currency) higher about the same lower - exports Time span of the variable	
from 07/1991 to present Expected foreign trade volume by the end of the next 6 months (in convertible currency) higher about the same lower - exports Time span of the variable	
Expected foreign trade volume by the end of the next 6 months (in convertible currency) - exports Time span of the variable	
- exports lower Time span of the variable	
Time span of the variable	
1983 1984 1985 1986 1987 1988 1989 1990 1991 1992	
1993 1994 1995 1996 1997 1998 1999 2000 2001 2002	
2003 2004 2005 2006 2007 2008 2009 2010 2011 2012	
2013 2014 2015 2016 2017 2018 2019 2020 2021 2022	

Nr.	Name	Label	Survey period	Survey frequency
2.11)	tvim	foreign trade volume import	1983	Mar, Aug
,		Torongir trade volume import	from 1984 to 1988	Mar, Jun, Oct
			from 1989 to present	Jan, Apr, Jul, Oct

from 03/198	33 to 01/1990								
	end of foreign tr	rade volume w	ithin the nevt	6 to 12 months	c				
Expected tre		ade volume w	itilli the next	increase	,	no change		decrease	
	- imports								
from 04/199	90 to 04/1991								
Expected tre	end of foreign tr	rade volume w	ithin the next	6 to 12 months	s (in convertit	ole currency)			
	- imports			increase	l	no change		decrease	
from 07/199	1 to present								
Expected fo i	reign trade volu	ume by the end	d of the next 6	months (in co	nvertible curr	rency)			
				higher		about the same		lower	
	- imports								
Time spar	of the varia	able							
1983	1984	1985	1986	1987	1988	1989	1990	1991	1992
1993	1994	1995	1996	1997	1998	1999	2000	2001	2002
2003	2004	2005	2006	2007	2008	2009	2010	2011	2012
2013	2014	2015	2016	2017	2018	2019	2020	2021	2022

Survey frequency

Label

Nr.

Name

2.12)	tbal		trade baland	ce				4 to 1988 9 to present		Mar, Aug Mar, Jun, Oct Jan, Apr, Jul, Oct		
Wording	of the quest	ion										
from 03/19	983 to 01/1990									Variable description Development of the trade balance in the next 6-12		
Expected d	evelopment of t	rade balance w	vithin the next	6 to 12 month improvement		no change		deterioration		months		
from 04/19	990 to 04/1991											
Expected d	Expected development of trade balance within the next 6 to 12 months (in convertible currency)											
		urplus or decreasi urplus or increasi	ng deficit	mprovement (a	a)	no change		deterioration (b)				
from 04/19	991 to present											
Expected ti	rade balance wit	thin the next 6	months (in co	nvertible curre	ncy)							
		urplus or decreasi urplus or increasi	ng deficit	mprovement (a	a)	no change		deterioration (b)				
Time spa	n of the varia	able										
1983	1984	1985	1986	1987	1988	1989	1990	1991	1992			
1002	1004	1005	1006	1007	1009	1000	2000	2001	2002			
1993	1994	1995	1996	1997	1998	1999	2000	2001	2002			
2003	2004	2005	2006	2007	2008	2009	2010	2011	2012			
2013	2014	2015	2016	2017	2018	2019	2020	2021	2022			

Nr.	Name	Label	Survey period	Survey frequency
2.13)	cprice	consumer prices	1983	Mar, Aug
			from 1984 to 1988	Mar, Jun, Oct
			from 1989 to 1991	Jan, Apr, Jul, Oct

										Variable description
m 03/198	3 to 04/1991									
ected ten	dency of consu	ımer prices wit	hin the next 6	to 12 months						Expected tendency of consumer prices within the next 6-12 months
	acceleratedconstant inc									
	- decelerated									
	- stagnation									
	- decrease									
										1
me span	of the varia	ıble								
1983	1984	1985	1986	1987	1988	1989	1990	1991	1992	
1983	1984	1985	1986	1987	1988	1989	1990	1991	1992	
1983	1984	1985	1986	1987	1988	1989	1990	1991	1992	
1983	1984	1985	1986	1987	1988	1989	1990	2001	2002	
1993	1994	1995	1996	1997	1998	1999	2000	2001	2002	
1993	1994	1995	1996	1997	1998	1999	2000	2001	2002	
1993	1994	1995 2005	1996 2006	1997	1998	1999 2009	2000	2001	2002	
1993	1994	1995	1996	1997	1998	1999	2000	2001	2002	
1993	1994	1995 2005	1996 2006	1997	1998	1999 2009	2000	2001	2002	

Nr.	Name	Label	Survey period	Survey frequency
2.14)	infl	inflation rate	1990	Jul
			from 1991 to present	Jan, Apr, Jul, Oct

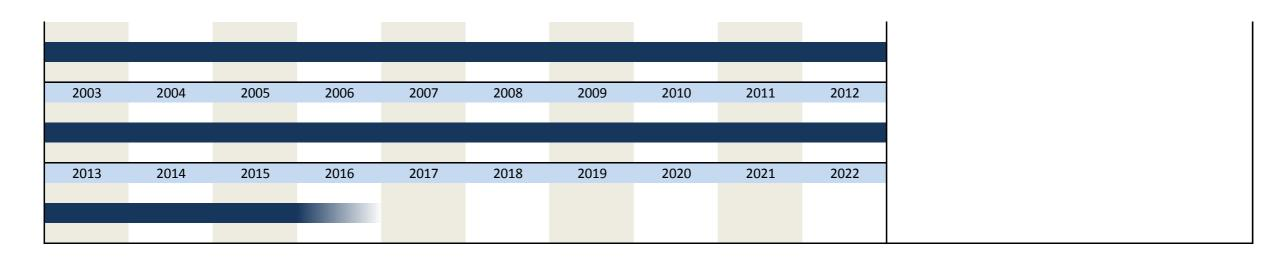
Wording of	the questi	on								
from 07/1991	to 07/1994									Variable description
Expected infla		he end of the n	Expected inflation rate by the end of the next 6 months							
		higher	í	about the same		lower				
from 10/1994	to present									
Expected infla	tion rate by t			(change of consur		pared to same mor	nth previous year)		
		higher	Ć	about the same		lower				
Time span	of the varia	ible								
1983	1984	1985	1986	1987	1988	1989	1990	1991	1992	
1993	1994	1995	1996	1997	1998	1999	2000	2001	2002	
2002	2004	2005	2005	2007	2000	2000	2040	2044	2042	
2003	2004	2005	2006	2007	2008	2009	2010	2011	2012	
2013	2014	2015	2016	2017	2018	2019	2020	2021	2022	
2013	2014	2015	2010	2017	2018	2019	2020	2021	2022	

Nr.	Name	Label	Survey period	Survey frequency
2.15)	infr	inflation rate in %	1990	Jul
			from 1991 to present	Jan, Apr, Jul, Oct

from 07/1990 to 04/1991							Variable description					
The rate of inflation will be:%												
from 07/1991 to 07/1994 and in 04/1995							*20XX refers to the current year Example:					
The rate of inflation by the end of the next 6 mon	If the question was asked in 2002, 20XX refers to 2002											
from 10/1994 to 10/1998 (excl. 04/1995) and in 3	10/1999 & 10/2000											
The rate of inflation on average this year will be: (compared to average of previous year)	the rate of inflation on average this year will be: % (p.a.) compared to average of previous year)											
from 01/1999 to 04/2011 (excl. 10/1999 & 10/20	00)											
Wording irregularly switching between												
The rate of inflation on average of this year will b	e:	% (p.a.)										
<u>and</u>	u <mark>nd</mark>											
The rate of inflation on average of 20XX* will be _	%	(p.a.)										
from 07/2011 to present												
The rate of inflation on average of 20XX will be _	% (<u></u>	o.a.)										
Time span of the variable												
Time span of the variable												
1983 1984 1985 19	86 1987	1988	1989	1990	1991	1992						
1003 1004 1005 10	06 4007	1000	1000	2000	2004	2002						
1993 1994 1995 19	96 1997	1998	1999	2000	2001	2002						
2003 2004 2005 20	06 2007	2008	2009	2010	2011	2012						
2013 2014 2015 20	16 2017	2018	2019	2020	2021	2022						
2013 2014 2013 20	2017	2010	2019	2020	2021	2022						

Nr.	Name	Label	Survey period	Survey frequency
2.16)	irst	interest rate short-term	1983	Mar, Aug
			from 1984 to 1988	Mar, Jun, Oct
			from 1989 to present	Jan. Apr. Jul. Oct

	a dia dia dia dia dia dia dia dia dia di									
from 03/1983	3 to 04/1991									Variable description
Expected dev	relopment of sh	nort-term inte	rest rates wit	hin the next 6-12 increase	2 months	no change		decrease		Expected development of the short-term interest rates
from 07/199:	1 to 01/1998									
Expected sho	rt-term interes	t rates by the	end of the ne	xt 6 months higher		about the same		lower		
from 04/1998	8 to present									
Expected inte	erest rates by th	ne end of the r	next 6 month	S						
	- short-term i	rates ey market rates)		higher		about the same		lower		
Time span	of the varia	ble								
1983	1984	1985	1986	1987	1988	1989	1990	1991	1992	
1993	199/	1995	1996	1997	1998	1999	2000	2001	2002	



Nr.	Name		Label				Survey pe	riod		Survey frequency
2.17)	irlt		interest rate	long-term			from 04/1	998 to prese	ent	Jan, Apr, Jul, Oct
Wording o	of the question	n								
rom 04/1998	8 to present									Variable description
Expected inte	erest rates by the	end of the n	ext 6 months							Expected development of the long-term interest rates
	- long-term rate	es	[higher		about the same		lower		
	(government bon	ds with 10 and	more years of ma	aturity)						
	of the variab									
1983	1984	1985	1986	1987	1988	1989	1990	1991	1992	
1993	1994	1995	1996	1997	1998	1999	2000	2001	2002	
2003	2004	2005	2006	2007	2008	2009	2010	2011	2012	
2013	2014	2015	2016	2017	2018	2019	2020	2021	2022	
										<u> </u>

Nr.	Name	Label	Survey period	Survey frequency
2.18)	cuus	currencies US \$	1983	Mar, Aug
-,			from 1984 to 1988 from 1989 to present	Mar, Jun, Oct Jan, Apr, Jul, Oct

		Variable description
from 03/1983 to 10/2000		
At a constitution of the second	and the control of th	US-Dollar relation
At present, now do you jud	ge these currencies (US-\$; DM; UK £; Yen) - in relation to this country's currency?	
	- overvalued	
	- about at proper value	
	- undervalued	
from 01/2001 to 10/2001		
At present, how do you jude	ge these currencies - (US-\$, DM(Euro), UK£, Yen) in relation to this country's currency?	
	US\$	
	- overvalued	
	- about at proper value	
	- undervalued	
from 01/2002 to 01/2003		
,		
At present, how do you jud	ge these currencies - (US-\$, Euro, UK£, Yen) in relation to this country's currency?	
	US \$	
	- overvalued	
	- about at proper value - undervalued	
	- under valueu	
from 04/2003 to present		
At present, in relation to th	is country's currency the following currencies (US\$, Euro, UK£, Yen) are	
	- overvalued	
	- about at proper value	
	- undervalued	

Time span	of the varia	ıble							
1983	1984	1985	1986	1987	1988	1989	1990	1991	1992
1993	1994	1995	1996	1997	1998	1999	2000	2001	2002
2003	2004	2005	2006	2007	2008	2009	2010	2011	2012
2013	2014	2015	2016	2017	2018	2019	2020	2021	2022

Nr.

Name

Name

Nr.

Label

Label

2.19)	cude		currencies DM / Euro-DM (10/2000) / DM-Euro (1/2001-10/2001) / Euro (from 1/2002)				1983 from 1984 to 1988 from 1989 to present			Mar, Aug Mar, Jun, Oct Jan, Apr, Jul, Oct
Wording	g of the quest	ion								
from 03/1	.983 to 10/2000									Variable description
At present	t, how do you jud	ge these curre - overvalued - about at pr - undervalue	oper value	Л; UK £; Yen) - DM	in relation to	this country's	currency?			DM / Euro relation
from 01/2	2001 to 10/2001									
At present	t, how do you jud	ge these curre - overvalued - about at pr - undervalue	oper value	M(Euro), UK£, DM (Euro)	Yen) in relation	on to this cour	ntry's currency	?		
from 01/2	2002 to 01/2003									
At present	t, how do you jud	ge these curre - overvalued - about at pr - undervalue	oper value	uro, UK£, Yen) Euro	in relation to	this country's	currency?			
from 04/2	2003 to present									
At present	t, in relation to th	is country's cu - overvalued - about at pr - undervalue	oper value	owing currenci	es (US\$, Euro,	UK£, Yen) are				
Time sp	an of the varia	able								
1983	1984	1985	1986	1987	1988	1989	1990	1991	1992	
1993	1994	1995	1996	1997	1998	1999	2000	2001	2002	
2003	2004	2005	2006	2007	2008	2009	2010	2011	2012	
2013	2014	2015	2016	2017	2018	2019	2020	2021	2022	

Survey period

Survey frequency

Survey period

Survey frequency

At present, how do you judge these currencies (US-S; DM; UK £; Yen) - in relation to this country's currency? - overvalued - about at proper value - undervalued - about at proper value - overvalued - about at proper value - overvalued - about at proper value - undervalued - about at proper value - overvalued - about at proper value - undervalued - about at proper value - about at pr	from 03/1983	to 10/2000								
At present, how do you judge these currencies - (US-\$, DM(Euro), UK£, Yen) in relation to this country's currency? UK £	At present, ho	w do you jud	- overvalued - about at pro	per value		in relation to	this country's o	currency?		
UK E - overvalued - about at proper value - undervalued - undervalued - about at proper value - undervalued - undervalued - undervalued - about at proper value - overvalued - about at proper value - undervalued - undervalued - undervalued - undervalued - about at proper value - undervalued - about at proper value - overvalued - about at proper value - undervalued - about at proper value - overvalued - about at proper value - undervalued - about at proper value - overvalued overvalued - overvalued	from 01/2001	to 10/2001								
At present, how do you judge these currencies - (US-\$, Euro, UK£, Yen) in relation to this country's currency? UK £ - overvalued - about at proper value - undervalued from 04/2003 to present At present, in relation to this country's currency the following currencies (US\$, Euro, UK£, Yen) are UK £ - overvalued - about at proper value - undervalued Time span of the variable 1983	At present, ho	w do you jud	- overvalued - about at pro	per value		Yen) in relation	on to this coun	try's currencyî	•	
Overvalued	from 01/2002	to 01/2003								
At present, in relation to this country's currency the following currencies (US\$, Euro, UK£, Yen) are UK £ - overvalued - about at proper value - undervalued Time span of the variable 1983	At present, ho	w do you jud	- overvalued - about at pro	per value		in relation to	this country's	currency?		
1993 1994 1995 1996 1997 1998 1999 2000 2001 2002 2003 2004 2005 2006 2007 2008 2009 2010 2011 2012	Time span o	of the varia	- overvalued - about at pro - undervalued	pper value	UK £				1991	1992
2003 2004 2005 2006 2007 2008 2009 2010 2011 2012	1903	1304	1303	1300	1307	1300	1303	1930	1931	1332
	1993	1994	1995	1996	1997	1998	1999	2000	2001	2002
2013 2014 2015 2016 2017 2018 2019 2020 2021 2022	2003	2004	2005	2006	2007	2008	2009	2010	2011	2012
	2013	2014	2015	2016	2017	2018	2019	2020	2021	2022

Nr.	Name	Label	Survey period	Survey frequency
2.21)	cujp	currencies YEN	1983	Mar, Aug
•	,,		from 1984 to 1988	Mar, Jun, Oct
			from 1989 to present	Jan, Apr, Jul, Oct
			en e	• •

Variable description from 03/1983 to 10/2000 Japanese Yen relation At present, how do you judge these currencies (US-\$; DM; UK £; Yen) - in relation to this country's currency? - overvalued - about at proper value - undervalued from 01/2001 to 10/2001 At present, how do you judge these currencies - (US-\$, DM(Euro), UK£, Yen) in relation to this country's currency? Yen - overvalued - about at proper value - undervalued from 01/2002 to 01/2003 At present, how do you judge these currencies - (US-\$, Euro, UK£, Yen) in relation to this country's currency? Yen - overvalued - about at proper value - undervalued from 04/2003 to present At present, in relation to this country's currency the following currencies (US\$, Euro, UK£, Yen) are...

		- overvalued - about at pro - undervalued		Yen					
Time span									
1983	1984	1985	1986	1987	1988	1989	1990	1991	1992
1002	1004	1005	1000	1007	1000	1000	2000	2001	2002
1993	1994	1995	1996	1997	1998	1999	2000	2001	2002
2003	2004	2005	2006	2007	2008	2009	2010	2011	2012
2013	2014	2015	2016	2017	2018	2019	2020	2021	2022

lr.	Name		Label				Survey per	iod		Survey frequency
.22)	vaus		value of US \$				1984, 1988 from 1989			Mar, Jun, Oct Jan, Apr, Jul, Oct
Vording o	of the question	on								
										Variable description
om 04/199	0* to 04/1991									Davidonment of the US Dellar relation
he value of	the US-\$ in rela	tion to this cou	untry's currenc	cy is expected	in the next 6 i	months to				Development of the US-Dollar relation
	г	increase		main unchang		decrease	1			* was a special question before 04/1990
	L		l				J			
om 07/199	1 to present									
he value of	the US-\$ in rela	tion to this cou	untry's currenc	cy by the end o	of the next 6 n	nonths will be				
		higher		bout the same		lower				
	_		l							
										1
	.									
ime span	of the varia	ble								
1983	1984	1985	1986	1987	1988	1989	1990	1991	1992	
1993	1994	1995	1996	1997	1998	1999	2000	2001	2002	
2003	2004	2005	2006	2007	2008	2009	2010	2011	2012	
2013	2014	2015	2016	2017	2018	2019	2020	2021	2022	
										<u> </u>

dspl from 1998 to present Jan, Apr, Jul, Oct domestic share prices 2.23) Wording of the question Variable description from 04/1998 to present Stock prices level after the next 6 months The level of domestic share prices by the end of the next 6 months will be about the same lower Time span of the variable

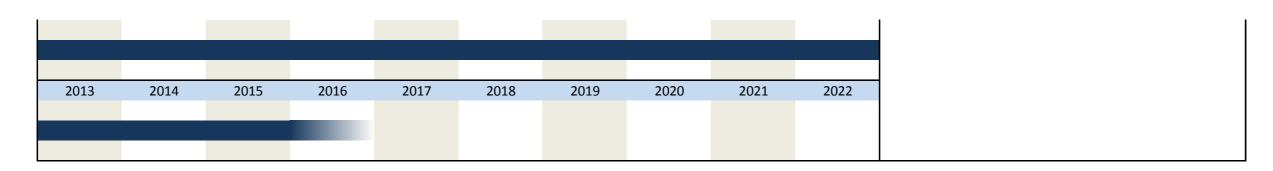
Survey period

Survey frequency

Label

Nr.

Name



	Name		Label				Survey per	iod		Survey frequency
2.24)	ep01		problem go	vernment polic	У			to 1988 to Jan 2002 002 to prese		Mar, Aug Mar, Jun, Oct Jan, Apr, Jul, Oct Apr, Oct
Wording	of the questi	on								
from 03/198	83 to 04/1991									Variable description
The most im	nportant probler	ns for the econ	omy in this c	country are at pre	esent					Most important problems - Lack of confidence in the economic policy
	- lack of confi government's	dence in the economic poli	су							* the word "so" was omitted in 04/1998 and 07/1998; "not relevant" was omitted in 04/2002 and 10/2002
from 07/19!	91 to 10/2002									** "most important" was used instead of "very important" and "also very important" was used instea
Please try to	o assess the imp	ortance of the		oblems the economost important		r country is fac Iso very impor		ot so important	/	of "important" in 10/2003
	- lack of confi government's	dence in the economic poli						not relevant *	,	
rom 04/200	03 to present									
Please try to	o assess the imp	ortance of the		oblems the econo		r country is fac		ot so importan		
	- lack of confi			rery important		Ппрогала	, ,			
	government's	economic poli	су							
Time spar	n of the varia	ble								
1983	1984	1985	1986	1987	1988	1989	1990	1991	1992	_
1000	1004	1205	1006	-207	1000	1000	2000	2224	2002	
1993	1994	1995	1996	1997	1998	1999	2000	2001	2002	
1993 2003	2004	1995 2005	1996	1997	1998	1999	2000	2001	2002	
2003	2004	2005	2006	2007	2008	2009	2010	2011	2012	
2003	2004	2005	2006	2007	2008	2009	2010	2011	2012	
2003	2004	2005	2006	2007	2008	2009	2010	2011	2012	Survey frequency
2003	2004	2005	2006	2007	2008	2009	2010	2011	2012	Survey frequency
2003	2004	2005	2006 2016 Label	2007	2008	2009	2010 2020 Survey per	2011 2021 iod	2012	Mar, Aug
2003 2013 Nr.	2004 2014 Name	2005	2006 2016 Label	2007	2008	2009	2010 2020 Survey per 1983 from 1984 from 1989	2011 2021 iod to 1988 to Jan 2002	2012	Mar, Aug Mar, Jun, Oct Jan, Apr, Jul, Oct
2003 2013 Nr.	2004 2014 Name	2005	2006 2016 Label	2007	2008	2009	2010 2020 Survey per 1983 from 1984 from 1989	2011 2021 iod	2012	Mar, Aug Mar, Jun, Oct
2003 2013 Nr. 2.25)	2004 2014 Name	2005	2006 2016 Label	2007	2008	2009	2010 2020 Survey per 1983 from 1984 from 1989	2011 2021 iod to 1988 to Jan 2002	2012	Mar, Aug Mar, Jun, Oct Jan, Apr, Jul, Oct
2003 2013 Nr. 2.25)	2004 2014 Name ep02 of the question	2005	2006 2016 Label	2007	2008	2009	2010 2020 Survey per 1983 from 1984 from 1989	2011 2021 iod to 1988 to Jan 2002	2012	Mar, Aug Mar, Jun, Oct Jan, Apr, Jul, Oct
2003 2013 Nr. 2.25) Wording of the from 03/198	2004 2014 Name ep02 of the question 83 to 04/1991	2005 2015 on	2006 2016 Label problem ins	2007 2017 sufficient deman	2008 2018	2009	2010 2020 Survey per 1983 from 1984 from 1989	2011 2021 iod to 1988 to Jan 2002	2012	Mar, Aug Mar, Jun, Oct Jan, Apr, Jul, Oct Apr, Oct
2003 2013 Nr. 2.25) Wording of the from 03/198	2004 2014 Name ep02 of the question 83 to 04/1991 inportant problem	2005 2015 On ms for the econ	2006 2016 Label problem ins	2007	2008 2018	2009	2010 2020 Survey per 1983 from 1984 from 1989	2011 2021 iod to 1988 to Jan 2002	2012	Mar, Aug Mar, Jun, Oct Jan, Apr, Jul, Oct Apr, Oct Variable description Most important problems - Insufficient demand * the word "so" was omitted in 04/1998 and 07/1998;
2003 2013 Nr. 2.25) Wording of the from 03/198	2004 2014 Name ep02 of the question 83 to 04/1991	2005 2015 On ms for the econ	2006 2016 Label problem ins	2007 2017 sufficient deman	2008 2018	2009	2010 2020 Survey per 1983 from 1984 from 1989	2011 2021 iod to 1988 to Jan 2002	2012	Mar, Aug Mar, Jun, Oct Jan, Apr, Jul, Oct Apr, Oct Variable description Most important problems - Insufficient demand
2003 2013 Nr. 2.25) Wording of the most im	2004 2014 Name ep02 of the question 83 to 04/1991 inportant problem	2005 2015 On ms for the econ	2006 2016 Label problem ins	2007 2017 sufficient deman	2008 2018	2009	2010 2020 Survey per 1983 from 1984 from 1989	2011 2021 iod to 1988 to Jan 2002	2012	Mar, Aug Mar, Jun, Oct Jan, Apr, Jul, Oct Apr, Oct Variable description Most important problems - Insufficient demand * the word "so" was omitted in 04/1998 and 07/1998;
2003 2013 Nr. 2013 Nording of the most important of the most i	2004 2014 Name ep02 of the question 83 to 04/1991 inportant problem insufficient of the question 10/2002	2005 2015 On ms for the econ demand	2006 2016 Label problem ins omy in this c	2007 2017 sufficient deman	2008 2018 and	2009	2020 2020 Survey pering 1983 from 1984 from 1989 from Apr 2	2011 2021 iod to 1988 to Jan 2002	2012	Mar, Aug Mar, Jun, Oct Jan, Apr, Jul, Oct Apr, Oct Variable description Most important problems - Insufficient demand * the word "so" was omitted in 04/1998 and 07/1998 "not relevant" was omitted in 04/2002 and 10/2002 ** "most important" was used instead of "very

Page 2

Please try to assess the **importance** of the following **problems** the economy of your country is facing **at present**

Please try to assess the **importance** of the following **problems** the economy of your country is facing **at present**

- insufficient demand

- insufficient demand

from 04/2003 to present

most important

very important**

also very important

important**

not so important /
not relevant *

not so important

002	1984	1985	1986	1987	1988	1989	1990	1991	1992
1983	1304	1903	1900	1507	1300	1303	1990	1991	1992
1993	1994	1995	1996	1997	1998	1999	2000	2001	2002
2003	2004	2005	2006	2007	2008	2009	2010	2011	2012
2013	2014	2015	2016	2017	2018	2019	2020	2021	2022

Survey frequency

Label

Nr.

Name

2.26)	ep03		problem une	mployment				to 1988 to Jan 2002 2002 to prese		Mar, Aug Mar, Jun, Oct Jan, Apr, Jul, Oct Apr, Oct
Wording	g of the questi	on								
from 03/19	983 to 04/1991									Variable description
	mportant problen	ns for the ecor	nomy in this co	uintry are at ni	esent					Most important problems - Unemployment
THE MOSET	- unemploym		iomy in this ec	anti y are at pi	esem					* the word "so" was omitted in 04/1998 and 07/1998; "not relevant" was omitted in 04/2002 and 10/2002
	991 to 10/2002 to assess the imp e	ortance of the				country is facir		ot so important	1	** "most important" was used instead of "very important" and "also very important" was used instead of "important" in 10/2003
	- unemploym	ent	,	nost importan	. di	so very imports	1110 11	not relevant *	,	
from 04/20	003 to present									
Please try	to assess the imp o			blems the ecorery important*		country is facir important**		not so importan	i.	
Time spa	an of the varia	ble								
1983	1984	1985	1986	1987	1988	1989	1990	1991	1992	
1002	1004	1005	1000	1007	1000	1000	2000	2004	2002	
1993	1994	1995	1996	1997	1998	1999	2000	2001	2002	
2003	2004	2005	2006	2007	2008	2009	2010	2011	2012	
2013	2014	2015	2016	2017	2018	2019	2020	2021	2022	

Nr.	Name	Label	Survey period	Survey frequency
2.27)	ep04	problem inflation	1983 from 1984 to 1988 from 1989 to Jan 2002 from Apr 2002 to present	Mar, Aug Mar, Jun, Oct Jan, Apr, Jul, Oct Apr, Oct
Wording	of the question			
				Variable description
	983 to 04/1991			Most important problems - Inflation
The most ir	nportant problems for th	e economy in this country are at present		* the word "so" was omitted in 04/1998 and 07/1998; "not relevant" was omitted in 04/2002 and 10/2002
from 07/19	991 to 10/2002			** "most important" was used instead of "very important" and "also very important" was used instead of "important" in 10/2003

Please try to assess the **importance** of the following **problems** the economy of your country is facing **at present**

	- inflation		ı	most importan	t a	lso very importa	nnt	not so important / not relevant *	
	03 to present								
Please try to	assess the imp - inflation	ortance of the		blems the ecorery important*		r country is facin important**		not so important	
Time spar	n of the varia	able							
1983	1984	1985	1986	1987	1988	1989	1990	1991	1992
1993	1994	1995	1996	1997	1998	1999	2000	2001	2002
2003	2004	2005	2006	2007	2008	2009	2010	2011	2012
2013	2014	2015	2016	2017	2018	2019	2020	2021	2022

	Name	La	abel				Survey per	100		Survey frequency
28)	ep05	pre	oblem compet	titiveness				to 1988 to Jan 2002 2002 to pres		Mar, Aug Mar, Jun, Oct Jan, Apr, Jul, Oct Apr, Oct
ording (of the questic	on								
0.00										
om 03/198	33 to 04/1991									Variable description
		(Most important problems - Lack of international
e most im	nportant problem	is for the econon	ny in this counti	ry are at pres	sent					competitiveness
	- lack of intern competitivene									* the word "so" was omitted in 04/1998 and 07/1998 "not relevant" was omitted in 04/2002 and 10/2002
m 07/199	91 to 10/2002									** "most important" was used instead of "very important" and "also very important" was used instead of "important" in 10/2003
ase try to	assess the impo	ortance of the fol	llowing problen	ms the econo	my of your	country is faci	ng at present			of important in 10/2005
Í				t important		so very import		ot so important		
	- lack of intern						1	not relevant *		
	competitivene	ess :								
	competitivene	255								
om 04/200		:55								
	03 to present									
					my of your			not so importan	nt	
	03 to present o assess the impo - lack of intern	ortance of the fol national		ns the econo important**	my of your	country is facion important**		not so importan	nt	
	03 to present o assess the impo	ortance of the fol national			my of your			not so importan	nt	
	03 to present o assess the impo - lack of intern	ortance of the fol national			my of your			not so importan	nt	
ease try to	03 to present o assess the impo - lack of intern	ortance of the fol national			my of your			not so importan	nt	
ease try to me spar	o assess the impo - lack of intern competitivene	ortance of the fol national ess	very i	important**		important**	n			
ease try to	O3 to present of assess the impo - lack of internotompetitivene	ortance of the fol national	very i		my of your			not so importan	1992	
ease try to me spar	o assess the impo - lack of intern competitivene	ortance of the fol national ess	very i	important**		important**	n			
ease try to me spar	o assess the impo - lack of intern competitivene	ortance of the fol national ess	very ii	important**		important**	n			
me spar	of the varial	ortance of the fol national ess ble 1985	very ii	important**	1988	important**	1990	1991	1992	
me spar 1983	of the varial	ortance of the fol national ess ble 1985	1986 1996	1987 1997	1988	1989 1999	1990 2000	1991	1992	
me spar	of the varial	ortance of the fol national ess ble 1985	1986 1996	important**	1988	important**	1990	1991	1992	
me spar 1983	of the varial	ortance of the fol national ess ble 1985	1986 1996	1987 1997	1988	1989 1999	1990 2000	1991	1992	
me spar 1983 1993	o assess the importance of the variate 1984	ortance of the following the f	1986 1996 2006	1987 1997 2007	1988 1998 2008	1989 1999 2009	1990 2000 2010	2001	2002	
ime spar 1983	of the varial	ortance of the fol national ess ble 1985	1986 1996 2006	1987 1997	1988	1989 1999	1990 2000	1991	1992	

Nr.	Name	Label	Survey period	Survey frequency
2.29)	ep06	problem trade barriers	1983	Mar, Aug
,	Chec	productive data salities	from 1984 to 1988	Mar, Jun, Oct
			from 1989 to Jan 2002	Jan, Apr, Jul, Oct
			from Apr 2002 to present	Anr Oct

Wording of the question Variable description from 03/1983 to 04/1991 Most important problems - Trade barriers to exports The most important problems for the economy in this country are at present * the word "so" was omitted in 04/1998 and 07/1998; - trade barriers to exports "not relevant" was omitted in 04/2002 and 10/2002 ** "most important" was used instead of "very from 07/1991 to 10/2002 important" and "also very important" was used instead of "important" in 10/2003 Please try to assess the **importance** of the following **problems** the economy of your country is facing **at present** most important also very important not so important / not relevant * - trade barriers to exports from 04/2003 to present Please try to assess the **importance** of the following **problems** the economy of your country is facing **at present** very important** important** not so important - trade barriers to exports Time span of the variable

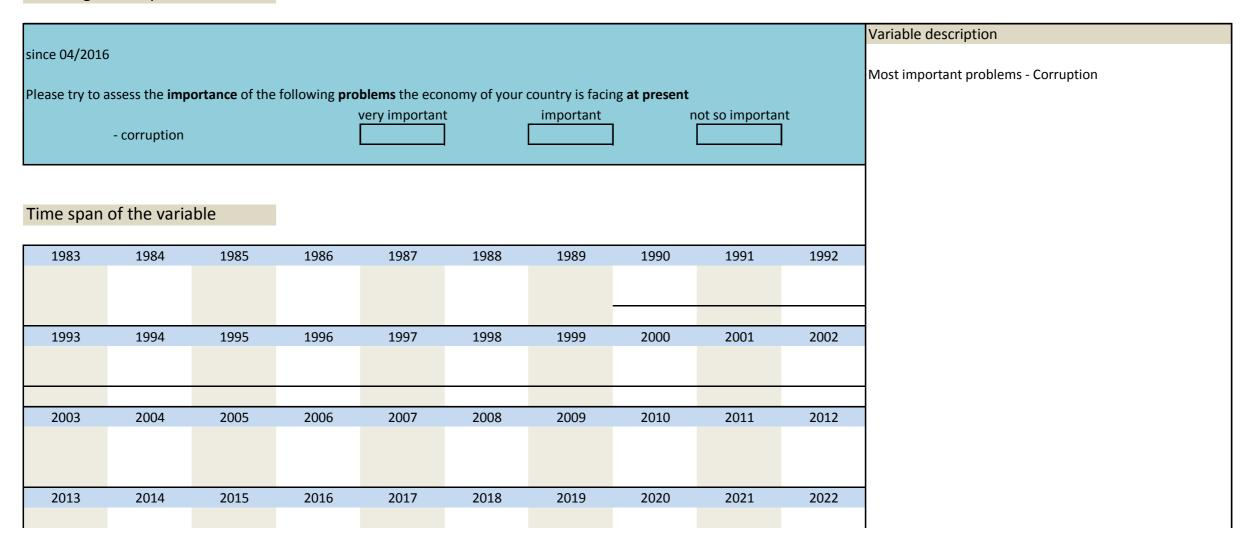
	Name		Label				Survey per	iod		Survey frequency
30)	ep07		problem skil	led labour			1983			Mar, Aug
							from 1984			Mar, Jun, Oct
								to Jan 2002		Jan, Apr, Jul, Oct
							from Apr 2	002 to prese	ent	Apr, Oct
Vording o	of the questio	on								
										Variable description
om 03/1983	3 to 04/1991									Most important problems - Lack of skilled labour
ne most imp	portant problem	s for the ecor	nomy in this co	ountry are at pr	esent					*.
	المال عد مادال عا	مر ما ما الم								* the word "so" was omitted in 04/1998 and 07/1998;
	- lack of skilled	alabour								"not relevant" was omitted in 04/2002 and 10/2002
										** "most important" was used instead of "very
om 07/199	1 to 10/2002									important" and "also very important" was used instead
										of "important" in 10/2003
lease try to	assess the impo	rtance of the							,	
			1	most important	t al	so very importa	ant n	ot so important	/	
	- lack of skilled	d Jahour						not relevant *		
	- lack of Skilled	a labbul								
om 04/2003	3 to present									
	3 to present assess the impo	ortance of the								
	assess the impo			blems the ecor ery important*		country is facir important**		ot so importan	t	
								ot so importan	t	
	assess the impo							ot so importan	t	
lease try to	assess the impo - lack of skilled	d labour						ot so importan	t	
lease try to	assess the impo	d labour						ot so importan	t	
lease try to	assess the impo - lack of skilled	d labour						ot so important	t 1992	
ime span	- lack of skilled	d labour	V	ery important*	*	important**	r 			
ime span	- lack of skilled	d labour	V	ery important*	*	important**	r 			
ime span	- lack of skilled	d labour	V	ery important*	*	important**	r 			
ime span	- lack of skilled n of the variab	ole 1985	1986	ery important*	1988	important** 1989	1990	1991	1992	
ime span	- lack of skilled n of the variab	ole 1985	1986	ery important*	1988	important** 1989	1990	1991	1992	
ime span 1983	assess the importance of the variable 1984	ole 1985 1995	1986 1996	1987	* 1988 1998	1989 1999	1990 2000	1991	1992	
ime span	- lack of skilled n of the variab	ole 1985	1986	ery important*	1988	important** 1989	1990	1991	1992	
ime span 1983	assess the importance of the variable 1984	ole 1985 1995	1986 1996	1987	* 1988 1998	1989 1999	1990 2000	1991	1992	
ime span 1983	assess the importance of the variable 1984	ole 1985 1995	1986 1996	1987	* 1988 1998	1989 1999	1990 2000	1991	1992	
ime span 1983	assess the importance of the variable 1984	ole 1985 1995	1986 1996	1987	* 1988 1998	1989 1999	1990 2000	1991	1992	

							Survey pe			Survey frequency
.31)	ep08		problem pub	lic deficits				to 1988 to Jan 2002 2002 to pres		Mar, Jun, Oct Jan, Apr, Jul, Oct Apr, Oct
Vording	of the question	on								
rom 02/198	84 to 04/1991									Variable description
he most im	nportant problem	ns for the eco	nomy in this co	ountry are at pr	esent					Most important problems - Public deficits
	- public defici	ts								* the word "so" was omitted in 04/1998 and 07/1998; "not relevant" was omitted in 04/2002 and 10/2002
	91 to 10/2002 o assess the impo	ortance of the	e following pro	blems the econ	omy of your	r country is facir	ng at present			** "most important" was used instead of "very important" and "also very important" was used instead of "important" in 10/2003
	- public defici	ts	,	most important	a	lso very importa	ant r	not so important not relevant *	t/	
rom 04/200	03 to present									
lease try to	o assess the impo	ortance of the		blems the econ		country is facir		n <u>ot so importan</u>	nt	
	- public defici	ts								
ime spai	n of the varia	ble	l							
1983	1984	1985	1986	1987	1988	1989	1990	1991	1992	
1993	1994	1995	1996	1997	1998	1999	2000	2001	2002	
2003	2004	2005	2006	2007	2008	2009	2010	2011	2012	
2013	2014	2015	2016	2017	2018	2019	2020	2021	2022	
2013	2014	2013	2010	2017	2018	2019	2020	2021	2022	
Nr.	Name		Label				Survey pe	riod		Survey frequency
.32)	ep09		problem for	eign debts			from 1984	l to 1988		Mar, Jun, Oct
								to Jan 2002 2002 to pres		Jan, Apr, Jul, Oct Apr, Oct
Wording	of the question	on								
rom 02/198	84 to 04/1991									Variable description
he most in	nportant problen	ns for the eco	nomy in this co	ountry are at pr	esent					Most important problems - Foreign debts
	- foreign debt	S								* the word "so" was omitted in 04/1998 and 07/1998; "not relevant" was omitted in 04/2002 and 10/2002
	91 to 10/2002	ortanas af th	o following	blome the acco	omy of	country is for:	ng at mea			** "most important" was used instead of "very important" and "also very important" was used instead of "important" in 10/2003
rease try to	o assess the impo			nost important		lso very importa		not so important not relevant *		
	- foreign debt	5								
	03 to present									
lease try to	o assess the impo - foreign debt			blems the econery important*		country is facir important**		not so importan	nt	

2003	2004	2005	2006	2007	2008	2009	2010	2011	2012
2013	2014	2015	2016	2017	2018	2019	2020	2021	2022

Nr.	Name		Label				Survey per	riod		Survey frequency
2.33)	ep10		problem ca	oital shortage				to Jan 2002 2002 to prese	nt.	Jan, Apr, Jul, Oct
							Iroili Apr 2	2002 to prese	enit	Apr, Oct
Wording	of the questi	ion								
										Veriable description
from 04/19	990 to 04/1991									Variable description
	,									Most important problems - Capital shortage
The most in	mportant proble	ms for the ecor	nomy in this o	ountry are at p	resent					* the county like illower against distribution 04/4000 and 07/4000
	- capital shor	tage								* the word "so" was omitted in 04/1998 and 07/1998; "not relevant" was omitted in 04/2002 and 10/2002
from 07/19	991 to 10/2002									** "most important" was used instead of "very important" and "also very important" was used instead
Please try t	to assess the imp	ortance of the	following pr	oblems the eco	nomy of your	country is faci	ng at present			of "important" in 10/2003
·	·		.	most importan		lso very import		ot so important	/	
	capital chor	rtago					1	not relevant *		
	- capital shor	lage					J			
from 04/20	003 to present									
Please try t	to assess the imp	ortance of the	following pr	oblems the eco	nomy of your	country is faci	ng at present			
				ery important*		important**		not so importan	t	
	- capital shor	tage					J			
T:	af tha	مامام								
rime spa	n of the varia	abie								
1983	1984	1985	1986	1987	1988	1989	1990	1991	1992	
1993	1994	1995	1996	1997	1998	1999	2000	2001	2002	
2003	2004	2005	2006	2007	2008	2009	2010	2011	2012	
2013	2014	2015	2016	2017	2018	2019	2020	2021	2022	
			_							
										1
Nr.	Name		Label				Survey per	riod		Survey frequency
	- Name						July per			

2.34) ep11 problem corruption since Apr 2016 Apr, Oct

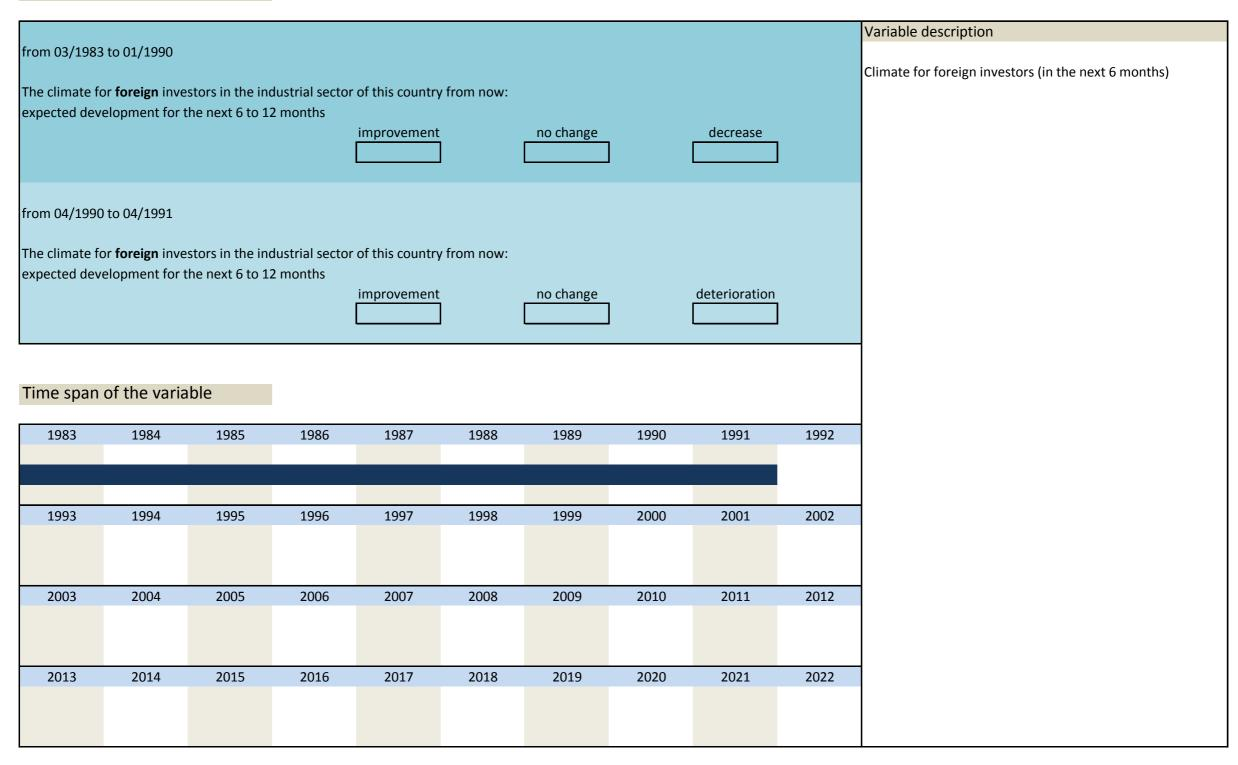


Nr.	Name	Label	Survey period	Survey frequency
2.35)	cfi1	climate foreign investors, at present	1983	Mar, Aug
			from 1984 to 1988	Mar, Jun, Oct
			from 1989 to 1990	Jan, Apr, Jul, Oct

from 03/1983	to 04/1991									Variable description
		stors in the inc	dustrial soctor	of this country	at procent is	in gonoral				Climate for foreign investors (in present)
The chinate ic	or Toreign inve	stors in the inc	austrial sector	favourablle	at present is	neither / nore		unfavourable		
Time span	of the varia	ible								
1983	1984	1985	1986	1987	1988	1989	1990	1991	1992	
1993	1994	1995	1996	1997	1998	1999	2000	2001	2002	
2003	2004	2005	2006	2007	2008	2009	2010	2011	2012	
2012	2014	2015	2016	2017	2010	2010	2020	2021	2022	
2013	2014	2015	2016	2017	2018	2019	2020	2021	2022	

Nr.	Name	Label	Survey period	Survey frequency
2.36)	cfi2	climate foreign investors, next 6 months	1983	Mar, Aug
			from 1984 to 1988	Mar, Jun, Oct
			from 1989 to 1991	Jan, Apr, Jul, Oct

Wording of the question



Nr.	Name	Label	Survey period	Survey frequency
2.37)	cfi3	climate foreign investors, at present, legal	from 1991 to 2001	Jan, Apr, Jul, Oct
			from 2002 to present	Jan, Jul

from 07/1991 Please try to a	assess the imp At present, - legal/admir for foreign fir	ortance of the histrative restri ms to invest in or to repatriate	ictions this	tors which influ absent	ence the clin	nate for foreign low	investors in	this country: high		Variable description Climate for foreign investors (in present, legally)
1983 1993	of the varia	1985 1995	1986 1996	1987	1988 1998	1989	1990	1991	1992	
2003	2004	2005	2006	2007	2008	2009	2010	2011	2012	

Survey frequency

Survey frequency

.38)	cfi4		climate forei political	gn investors,	at present,		from 1991 to 2001 from 2002 to present			Jan, Apr, Jul, Oct Jan, Jul
Vording	of the questi	on	l							
om 07/19	91 to present									Variable description Climate for foreign investors (in present, politically)
ease try to	o assess the impo	ortance of the	following fact	ors which influ absent	ience the clim	ate for foreig	n investors in t	this country: high		, , , , , , , , , , , , , , , , , , ,
	- political inst	ability is								
īme spa	n of the varia	ble								
1983	1984	1985	1986	1987	1988	1989	1990	1991	1992	
1983	1984	1985	1986	1987	1988	1989	2000	2001	1992	
1993	1994	1995	1996	1997	1998	1999	2000	2001	2002	

Label

Label

Nr.

Nr.

Name

Name

2.39)	cfi5		climate forei legal	gn investors,	next 6 mon	,				Jan, Apr, Jul, Oct Jan, Jul
Wording	of the quest	ion								
	- legal/admir for foreign fir	oortance of the f the next 6 monistrative restrictions to invest in or to repatriate	onths, ctions this	ors which influ lower	ence the clir	nate for foreign about the same		this country: higher		Variable description Climate for foreign investors (in the next 6 months, legally)
Time spa	n of the varia	able								
1983	1984	1985	1986	1987	1988	1989	1990	1991	1992	

Survey period

1993	1994	1995	1996	1997	1998	1999	2000	2001	2002
2003	2004	2005	2006	2007	2008	2009	2010	2011	2012
2013	2014	2015	2016	2017	2018	2019	2020	2021	2022
2013	2014	2015	2010	2017	2010	2013	2020	2021	2022

Nr.	Name		Label Survey period					Survey frequency		
2.40)	cfi6		climate forei	gn investors,	next 6 montl	hs,	from 1991 to 2001 from 2002 to present			Jan, Apr, Jul, Oct Jan, Jul
Wording o	f the question	on								
										Variable description
rom 07/1991 Please try to a	essess the impo		Climate for foreign investors (in the next 6 months, politically)							
	- political inst		The state of the s]			
Time span	of the varia	ble								
1983	1984	1985	1986	1987	1988	1989	1990	1991	1992	
1993	1994	1995	1996	1997	1998	1999	2000	2001	2002	
2003	2004	2005	2006	2007	2008	2009	2010	2011	2012	
2013	2014	2015	2016	2017	2018	2019	2020	2021	2022	

Survey frequency

Nr.

Name

Label

	imep		important m	easures of ed	onomic policy	,	from 1992 t	to 2003		Jan, Jul*
ording	of the questi	ion	ı							
										Veriable description
om 04/199	90 to 07/1991									Variable description
re there ar	ny important me	easures of eco	nomic policy t	n he exnected	in this country	for the next 6	to 12 months?			Important measures of economic policy
	levaluation, impo			o be expected	in and country	TOT THE HEXT O	10 12 1110111113.			* except for 07/1998, 07/2002, 07/2003
				no	Г	yes				
					_					
om 01/199	92 to 01/2003									
				a ha averante d	in this growt	for the many C	ma a math c 2			
	ny important me Jevaluation, impe	ort restrictions		o be expected	in this country	for the next 6	montns?			
xample: d	icvaluation, imp	0	J CtC./							
xample: d	icvariation, imp		s etc.,	no		yes	ı			
xample: d	evaluation, imp		s etc.,	no	[yes	ĺ			
example: d	ic variation, imp			no	[yes				
	n of the varia			no		yes				
ime spai	n of the varia	able			1000	·	1000	1001	1002	
			1986	no 1987	1988	yes 1989	1990	1991	1992	
ime spai	n of the varia	able			1988	·	1990	1991	1992	
ime spai	n of the varia	able			1988	·	1990	1991	1992	
ime spai	n of the varia	able 1985	1986	1987		1989				
ime spai	n of the varia	able 1985	1986	1987		1989				
ime spai	n of the varia	able 1985	1986	1987		1989				
1983 1993	n of the varia	able 1985 1995	1986	1987	1998	1989	2000	2001	2002	
1983 1993	n of the varia	able 1985 1995	1986	1987	1998	1989	2000	2001	2002	

Nr.	Name		Label				Survey per	lod		Survey frequency
42)	cetrered					٠	from 2013			lan lul
.42)	cstrcred		Constraint of	ı suppiy ot ba	ank credit to f	111115	110111 2013			Jan, Jul
Vording (of the questi	on	ı							
om 01 /201	12									Variable description
om 01/201			af bank anadit t	a firma in this		ainad bu ban	l, an a sifia fa atau			
	to what extent is e banks' health o			o iirms iii uiis	country constr	ained by ban	k-specific factor	5		
			not	moderately	strongly					
			constrained	constrained	constrained					
			[1]	[2]	[3]					
ime spar	n of the varia	ble								
1983	1984	1985	1986	1987	1988	1989	1990	1991	1992	
1993	1994	1995	1996	1997	1998	1999	2000	2001	2002	
2003	2004	2005	2006	2007	2008	2009	2010	2011	2012	
2013	2014	2015	2016	2017	2018	2019	2020	2021	2022	
			_							
										_1
lr.	Name		Label				Survey per	iod		Survey frequency
43)	gdpn		growth of GI	DP (%) (with o	decimal point	s)	from 1984 1989 from 1990	to 1988 to present*		Mar Jul Apr
Vording (of the questi	on					110111 1330	to present		Αρι
	ar and queen									Variable description
om 04/199	90 to present									Expected real GDP growth
xpected gro	owth of real Gro	oss Domestic	Product (GDP)	in XXXX/this ye	ear** (in %)					* was asked as a special question before; except for
										1998 when the question was asked as a special question on the Asian crisis
ime spar	n of the varia	ble								**XXXX is the current year; "this year" is used since
1983	1984	1985	1986	1987	1988	1989	1990	1991	1992	2001
1993	1994	1995	1996	1997	1998	1999	2000	2001	2002	
2003	2004	2005	2006	2007	2008	2009	2010	2011	2012	
2013	2014	2015	2016	2017	2018	2019	2020	2021	2022	
lr.	Name		Label				Survey per	iod		Survey frequency
vI .	Name		Lanel				Survey per	ou -		Jurvey frequency
.44)	gdpf		expected gro	owth of real G	GDP		1983 from 1984	to present		Aug Oct
Vording	of the questi	O n					110111 1304	to present		
voruing (or the questi	UII								Variable description
										THE WAY OF COMMISSION
om 08/198	83 to 10/2001									variable description
	83 to 10/2001 verage annual gr	owth of real	Gross Domestic	c Product (GD)	P) over the nex	kt 3 to 5 years	(own estimate)		variable description
		owth of real		c Product (GD)		ct 3 to 5 years	(own estimate)		variable description

Survey frequency

Nr.

Name

Label

	Moderate growth (3 - 5 %)	[2]
	Low growth (1 - 2%)	[3]
	Stagnation	[4]
	Low decrease (1 - 2 %)	[5]
	High decrease (it is%)	[6]
002 to present		
l average annual growth of re	al Gross Domestic Product (GDP) over the nex	xt 3 to 5 years
	High growth (more than 5%)	[4]
	riigii growtii (iiiore tilaii 570)	[1]
	Moderate growth (2.5 to 5 %)	[2]
	Moderate growth (2.5 to 5 %) Low growth (0.6 to 2.4%)	[2]
	Moderate growth (2.5 to 5 %)	[2]
	Moderate growth (2.5 to 5 %) Low growth (0.6 to 2.4%)	[2]
	Moderate growth (2.5 to 5 %) Low growth (0.6 to 2.4%) Stagnation (-0.5 to +0.5%)	[2] [3] [4]

Time span of the variable

1983	1984	1985	1986	1987	1988	1989	1990	1991	1992
1993	1994	1995	1996	1997	1998	1999	2000	2001	2002
2003	2004	2005	2006	2007	2008	2009	2010	2011	2012
2013	2014	2015	2016	2017	2018	2019	2020	2021	2022

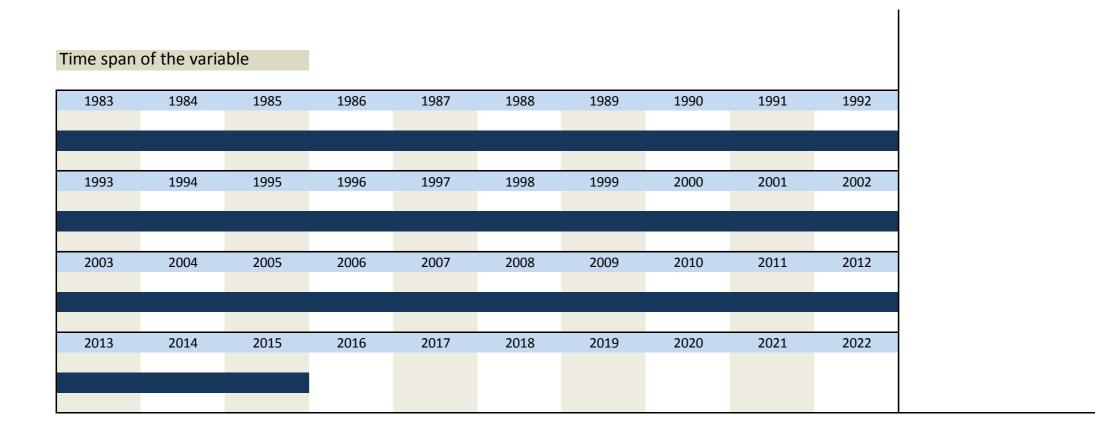
2.45)	gdpfpct	expected growth rate of real GDP (%)	1983 from 1984 to present	Aug Oct
Wordir	ng of the question			
				Variable description
rom 08/	1983 to 10/2001			Variable contains all numbers which were filled in the
Expected	average annual growth of	real Gross Domestic Product (GDP) over the next 3 to 5	5 years (own estimate)	blanks
		High growth (it is%)		
		Moderate growth (3 - 5 %)		
		Low growth (1 - 2%)		
		Stagnation		
		Low decrease (1 - 2 %)		
		High decrease (it is%)		
rom 10/	2002 to present			
xpected	average annual growth of	real Gross Domestic Product (GDP) over the next 3 to 5	5 years (own estimate)	
		High growth (more than 5%)	it is%	
		Moderate growth (2.5 to 5 %)		
		Low growth (0.6 to 2.4%)		
		Stagnation (-0.5 to +0.5%)		
		Low decrease (-2.4 to -0.6%)		

Survey period

Survey frequency

it is _____%

High decrease (more than -2.5%)

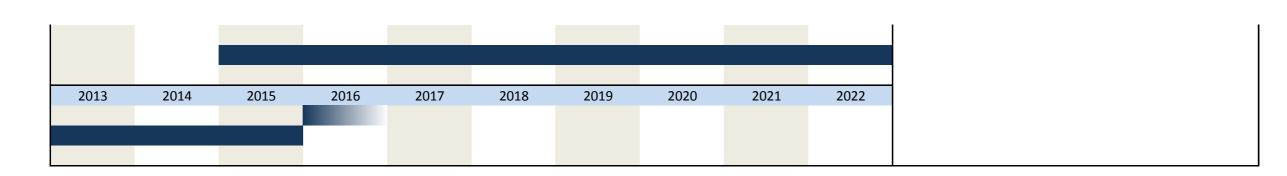


Nr.	Name	Label	Survey period	Survey frequency
2.46)	gson_vas	VAS present situation	from 04/2005 to present	Jan, Apr, Jul, Oct

om 04/2005	to present									Variable description
ne country's general situation regarding (present judgement)										General present situation assessed on analogue scale
	- overall ecor	nomy								
	good			satisfactory			bad			
0								100		
ime span	of the varia	ible								
me span	of the varia	1985	1986	1987	1988	1989	1990	1991	1992	
			1986	1987	1988	1989	1990	1991	1992	
			1986 1996	1987 1997	1988 1998	1989	1990	1991	1992	
1983	1984	1985								
1983	1984	1985								
1983	1984 1994	1985 1995	1996	1997	1998	1999	2000	2001	2002	
1983 1993	1984 1994	1985 1995	1996	1997	1998	1999	2000	2001	2002	

Nr.	Name	Label	Survey period	Survey frequency
2.47)	click1	clicks gson_vas	from 04/2005 to present	Jan, Apr, Jul, Oct

Wording o	f the questi	on								
from 04/2005	5 to present									Variable description
Number of cl	icks until the f	inal assessmer	nt of:							Clicks used until final assessment of general present situation
The country's	general situat	tion regarding .	(present jud	gement)						
	- overall ecor	nomy								
	good			satisfactory			bad			
0								100		
Time span	of the varia	able								
1983	1984	1985	1986	1987	1988	1989	1990	1991	1992	
1993	1994	1995	1996	1997	1998	1999	2000	2001	2002	
2003	2004	2005	2006	2007	2008	2009	2010	2011	2012	1



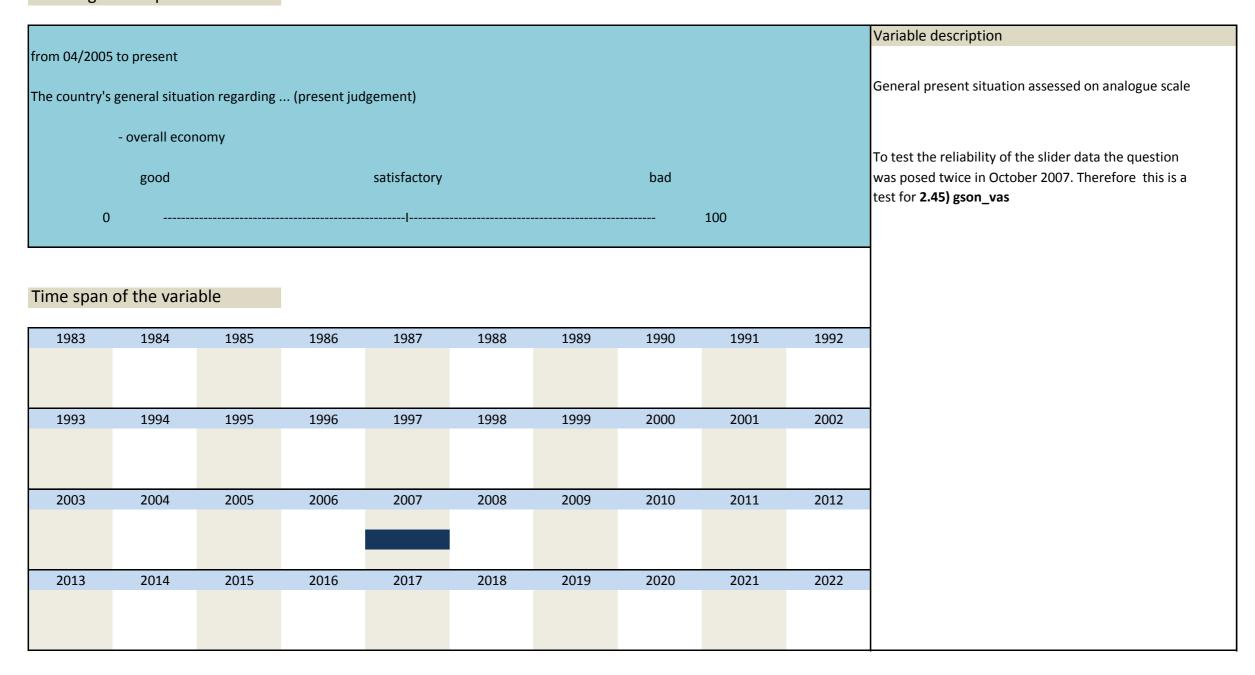
Nr.	Name	Label	Survey period	Survey frequency
2.48)	gsof vas	VAS expectations	from 04/2005 to present	Jan, Apr, Jul, Oct

										We delike desired the c
om 04/2005	5 to present									Variable description
e country's general situation regarding (from now on: expected situation by the end of the next 6 months)									Expected general situation assessed on analogue scale	
	- overall ecor	nomy								
	good			satisfactory			bad			
0								100		
ime span	of the varia	ible								
1983	1984	1985	1986	1987	1988	1989	1990	1991	1992	
1993	1994	1995	1996	1997	1998	1999	2000	2001	2002	
2003	2004	2005	2006	2007	2008	2009	2010	2011	2012	
2003										
2003										
2013	2014	2015	2016	2017	2018	2019	2020	2021	2022	
	2014	2015	2016	2017	2018	2019	2020	2021	2022	

Nr.	Name	Label	Survey period	Survey frequency
		_		
2.49)	click2	clicks gsof_vas	from 04/2005 to present	Jan, Apr, Jul, Oct

									Ve Zelde de ce ZelZe e
to present									Variable description
ks until the fi	inal assessmen	Clicks used until final assessment of expected general situation							
general situati	ion regarding .	Situation							
- overall econ	iomy								
good			satisfactory			bad			
							100		
of the varia	ble								
1984	1985	1986	1987	1988	1989	1990	1991	1992	
1994	1995	1996	1997	1998	1999	2000	2001	2002	
2004	2005	2006	2007	2008	2009	2010	2011	2012	
2014	2015	2016	2017	2018	2019	2020	2021	2022	
-	eneral situat overall econ good f the varia 1984 1994	eneral situation regarding . overall economy good f the variable 1984 1985 1994 2004 2005	ks until the final assessment of: eneral situation regarding (from now of overall economy good f the variable 1984 1985 1986 1994 1995 1996 2004 2005 2006	ks until the final assessment of: eneral situation regarding (from now on: expected site overall economy good satisfactory f the variable 1984 1985 1986 1987 1994 1995 1996 1997 2004 2005 2006 2007	September 2004 Satisfactory Sa	ks until the final assessment of: eneral situation regarding (from now on: expected situation by the end of the next overall economy good satisfactory f the variable 1984 1985 1986 1987 1988 1989 1994 1995 1996 1997 1998 1999 2004 2005 2006 2007 2008 2009	Section Sect	Section Sect	Section Sect

Nr.	Name	Label	Survey period	Survey frequency
2.50)	gson_vasb	VAS present situation (test)	Okt 07	once



Nr.	Name	Label	Survey period	Survey frequency
2.51)	click1b	clicks gson_vasb (test)	Okt 07	once

Wording of the question

from 04/2005	to present									Variable description
Number of cli	cks until the fi	inal assessmer	nt of:							Clicks used until final assessment of general present situation
The country's	general situat	ion regarding .	(present jud	gement)						isituation
	- overall econ	nomy								
	good satisfactory bad									To test the reliability of the slider data the question was posed twice in October 2007. Therefore this is a test for 2.46) click1
0								100		
Time span	of the varia	ble								
1983	1984	1985	1986	1987	1988	1989	1990	1991	1992	1
								1331	1992	
								1931	1992	
1993	1994	1995	1996	1997	1998	1999	2000	2001	2002	
1993	1994	1995	1996	1997	1998	1999				
1993	1994	1995	1996 2006	1997	1998	1999				
							2000	2001	2002	
							2000	2001	2002	

Nr.	Name	Label	Survey period	Survey frequency
2.52)	gsof_vasb	VAS expectations (test)	Okt 07	once

			Variable description
from 04/2005 to present			
The country's general situation regarding.	(from now on: expected situation by the	end of the next 6 months)	Expected general situation assessed on analogue scale
- overall economy			
			To test the reliability of the slider data the question
good	satisfactory	bad	was posed twice in October 2007. Therefore this is a
			test for 2.47) gsof_vas

0								100	
me span (of the varia	ble							
1983	1984	1985	1986	1987	1988	1989	1990	1991	1992
1303	1304	1303	1300	1507	1300	1303	1330	1331	1332
1993	1994	1995	1996	1997	1998	1999	2000	2001	2002
2003	2004	2005	2006	2007	2008	2009	2010	2011	2012
2003	2001	2003	2000	2007	2000	2003	2010	2011	2012
2013	2014	2015	2016	2017	2018	2019	2020	2021	2022

lr.	Name		Label				Survey per	iod		Survey frequency
53)	click2b		clicks gsof_v	asb (test)			Okt 07			once
ording o	of the questi	on	ı							
om 04/200¹	5 to present									Variable description
umber of cl	licks until the fi			on: expected si	tuation by the	end of the ne	xt 6 months)			Clicks used until final assessment of expected general situation
	- overall econ	nomy		satisfactory			bad			To test the reliability of the slider data the question was posed twice in October 2007. Therefore this is a test for 2.48) click2
0)							100		
ime span	of the varia	ble	ı							
1983	1984	1985	1986	1987	1988	1989	1990	1991	1992	
1993	1994	1995	1996	1997	1998	1999	2000	2001	2002	
2003	2004	2005	2006	2007	2008	2009	2010	2011	2012	
2003	2004	2005	2006	2007	2008	2009	2010	2011	2012	

infm

2.54)

expected inflation medium term

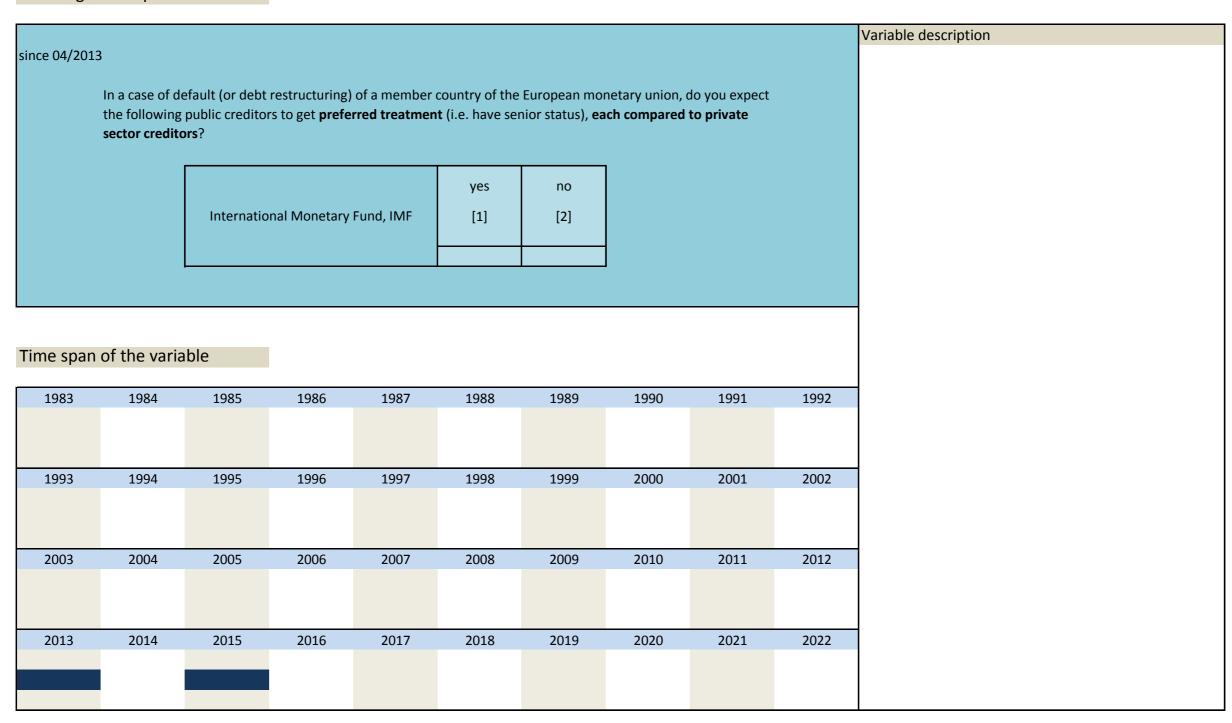
10/2014										Variable description
10/2014		rage annual grears (own estin	Expected GDP growth rate in the next 3-5 years							
	will be									
Time spar	n of the varia	able								
1983	1984	1985	1986	1987	1988	1989	1990	1991	1992	
1993	1994	1995	1996	1997	1998	1999	2000	2001	2002	
2003	2004	2005	2006	2007	2008	2009	2010	2011	2012	
2013	2014	2015	2016	2017	2018	2019	2020	2021	2022	1

from 10/2014 to present

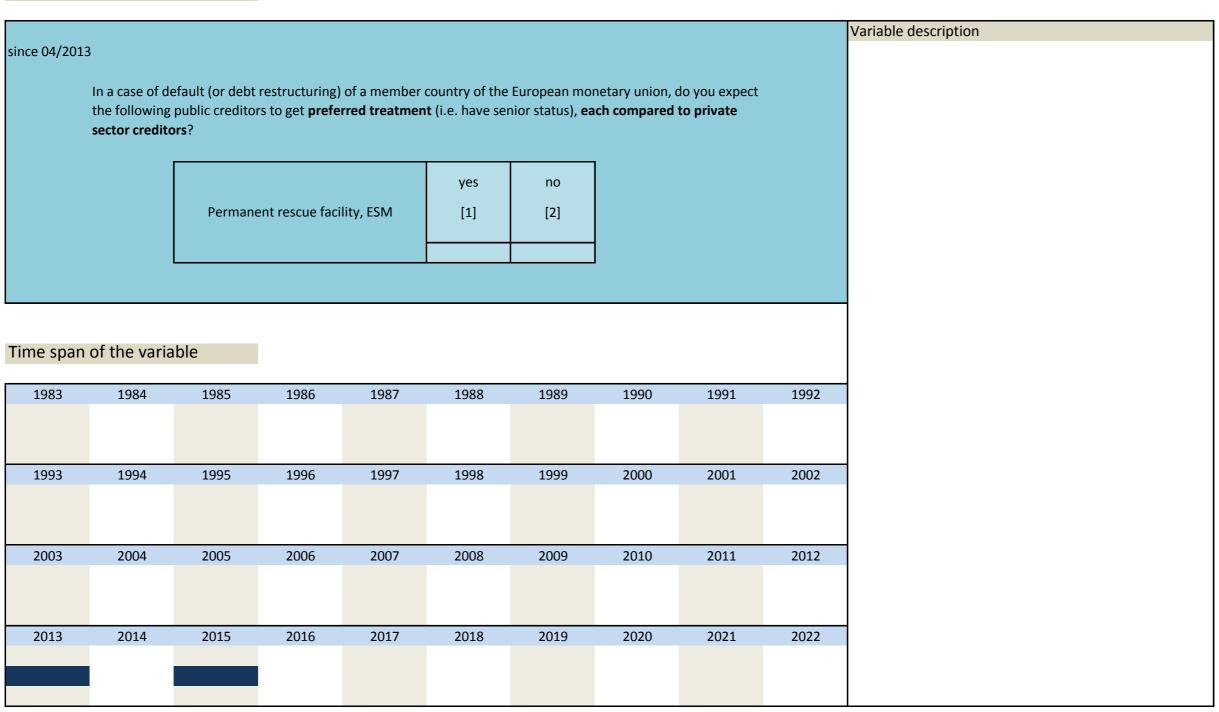
3. Special questions

3.1) rq_1 default treatment question 1 since 2013 irregularly	

Wording of the question



Nr.	Name	Label	Survey period	Survey frequency	
3.2)	rq_2	default treatment question 2	since 2013	irregularly	



Survey frequency Label Survey period Nr. Name rq_3 irregularly since 2013 3.3) default treatment question 3 Wording of the question Variable description since 04/2013 In a case of default (or debt restructuring) of a member country of the European monetary union, do you expect the following public creditors to get **preferred treatment** (i.e. have senior status), **each compared to private** sector creditors? yes no Temporary rescue facility, EFSF [1] [2] Time span of the variable 1983 1984 1985 1986 1987 1988 1989 1990 1991 1992 1994 1993 1995 1996 1997 1998 1999 2000 2001 2002 2004 2006 2010 2011 2003 2005 2007 2008 2009 2012 2013 2014 2015 2016 2017 2018 2019 2020 2021 2022 Nr. Name Label Survey period Survey frequency irregularly rq_4 since 2013 3.4) default treatment question 4 Wording of the question Variable description since 04/2013 In a case of default (or debt restructuring) of a member country of the European monetary union, do you expect the following public creditors to get **preferred treatment** (i.e. have senior status), **each compared to private** sector creditors? yes no European Union (EFSM and bilateral) [1] [2] Time span of the variable 1983 1984 1985 1986 1987 1988 1989 1990 1991 1992 1993 1994 1995 1996 1997 1998 1999 2000 2001 2002 2003 2004 2005 2006 2007 2008 2009 2010 2011 2012 2014 2013 2015 2016 2017 2018 2020 2021 2022 2019 Label Survey period Survey frequency Nr. Name irregularly since 2013 rq_5 default treatment question 5 3.5) Wording of the question

Variable description

the following public creditors to get preferred treatment (i.e. have senior status), each compared to private sector creditors?												
		European System of Central Banks (incl. ECB) A) Collateralized Refinancing Operations				no [2]						
	of the vari											
ne span 1983	of the vari	1985	1986	1987	1988	1989	1990	1991	1992			
			1986 1996	1987 1997	1988 1998	1989	1990	1991 2001	1992			
1983	1984	1985										

rding o	rq_6 default treatment question 6						since 2013			irregularly
e 04/201	3 In a case of d	efault (or debt public creditor								Variable description
			stem of Centra ECB)) Target2 claim		yes [1]	no [2]				
ne span	of the vari	able								
1983	1984	1985	1986	1987	1988	1989	1990	1991	1992	
1993	1994	1995	1996	1997	1998	1999	2000	2001	2002	

Survey period

Survey frequency

Nr.

Wording of the question

Name

Label

Nr.	Name	Label	Survey period	Survey frequency
3.7)	rq_7	default treatment question 7	since 2013	irregularly

Since 04/2013

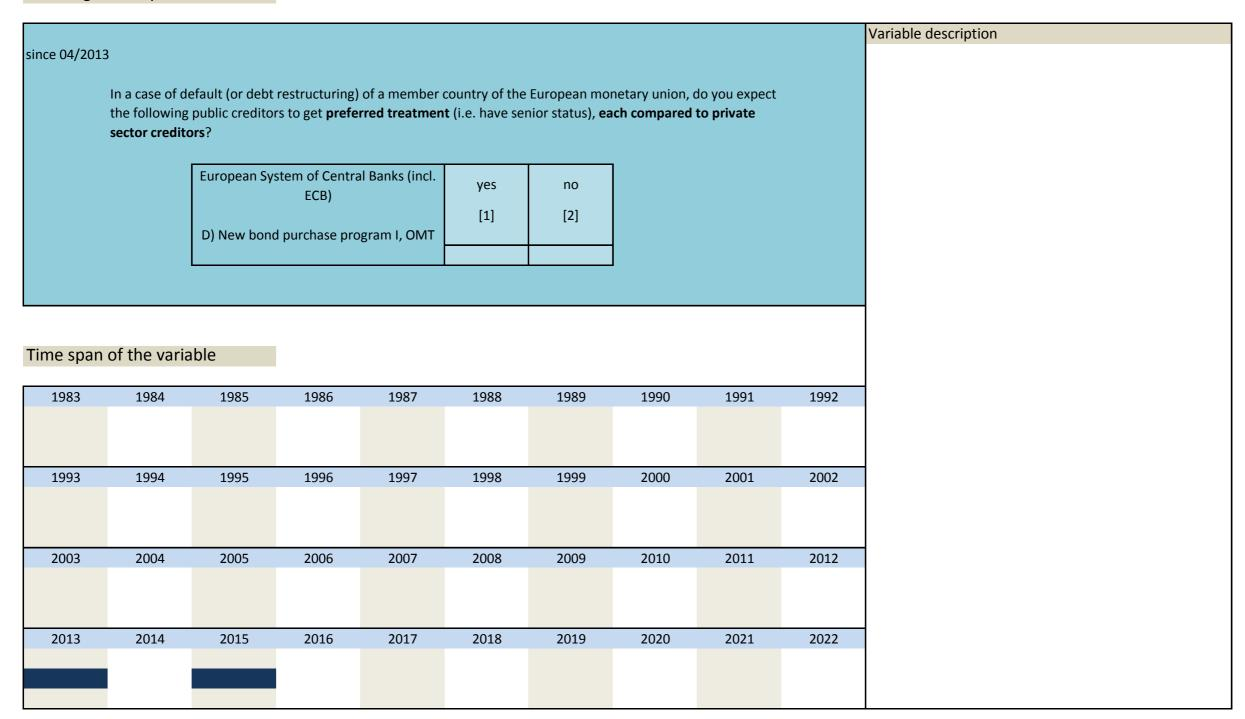
In a case of default (or debt restructuring) of a member country of the European monetary union, do you expect the following public creditors to get preferred treatment (i.e. have senior status), each compared to private sector creditors?

European System of Central Banks (incl. ECB)

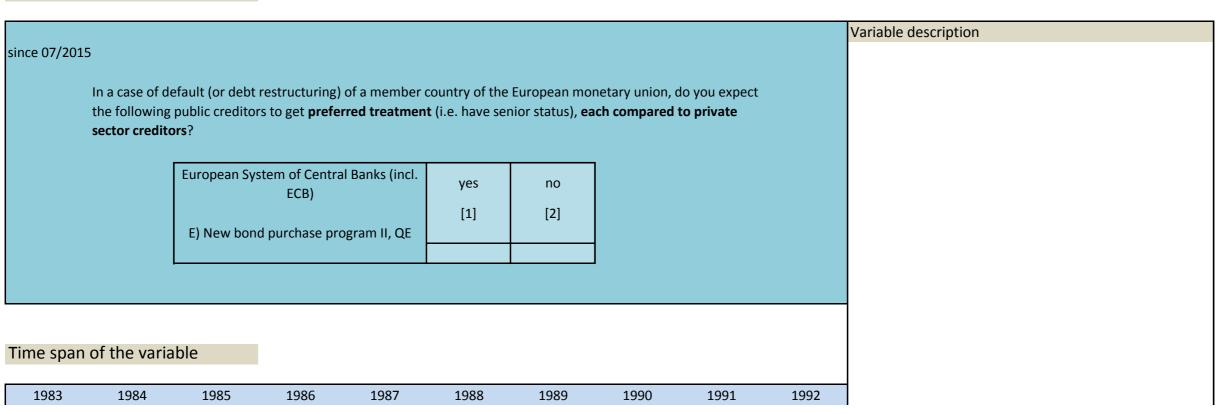
[1] [2]

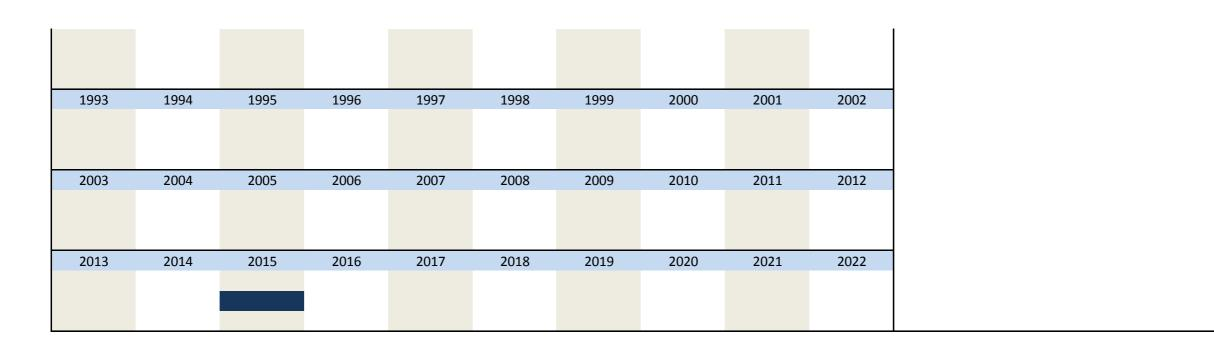
		C) Old bond	l purchase pro	gram, SMP					
Time span	of the varia	able							
1983	1984	1985	1986	1987	1988	1989	1990	1991	1992
1993	1994	1995	1996	1997	1998	1999	2000	2001	2002
2003	2004	2005	2006	2007	2008	2009	2010	2011	2012
2013	2014	2015	2016	2017	2018	2019	2020	2021	2022

Nr.	Name	Label	Survey period	Survey frequency
3.8)	rq_8	default treatment question 8	since 2013	irregularly

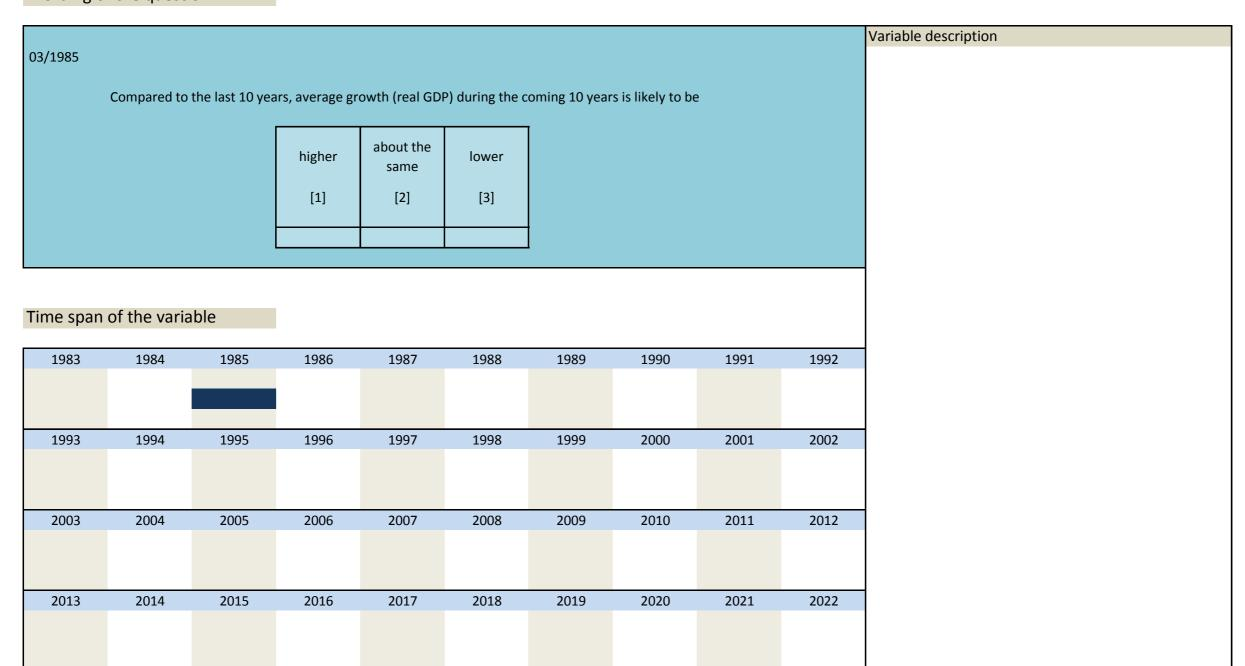


Nr.	Name	Label	Survey period	Survey frequency	
3.9)	rq_9	default treatment question 9	since 2015	irregularly	

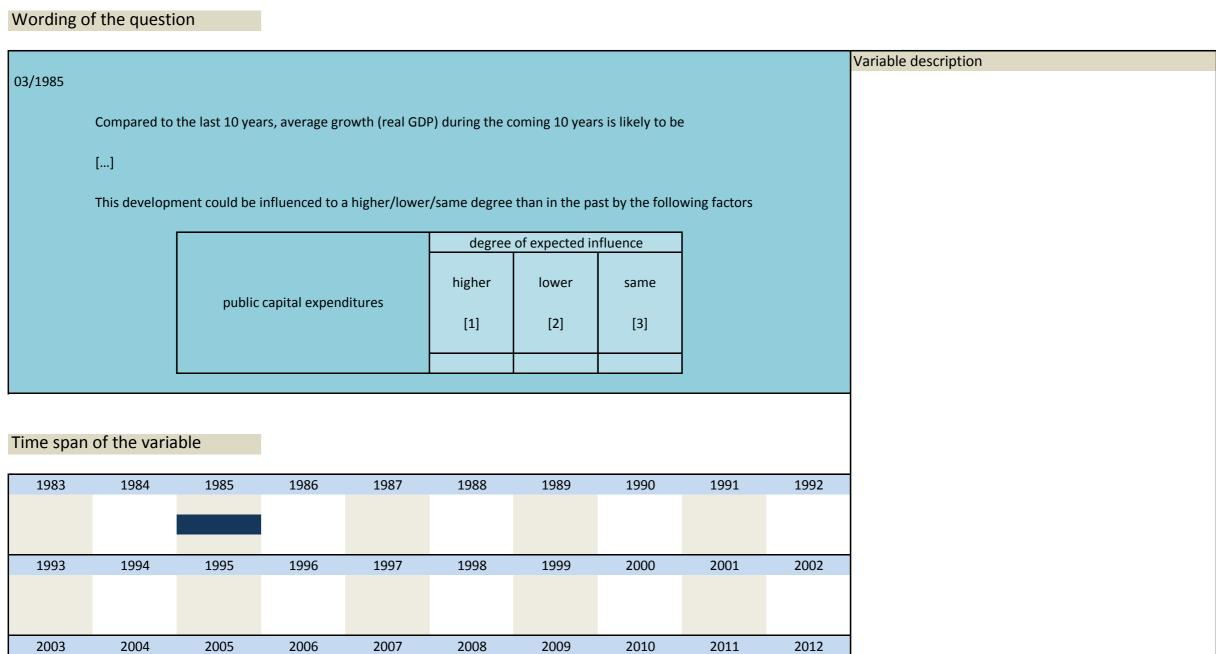




Nr.	Name	Label	Survey period	Survey frequency
3.10)	sq_198503_1	gdp growth 10 years	1985	Mar



Nr.	Name	Label	Survey period	Survey frequency
3.11)	sq_198503_2	gdp growth 10 years influence: public capital	1985	Mar
		expenditures		



2013	2014	2015	2016	2017	2018	2019	2020	2021	2022

Nr.	Name	Label	Survey period	Survey frequency	
3.12)	sq_198503_3	gdp growth 10 years influence: private capital	1985	Mar	
		expenditures			

.985										Variable description	
	Compared to	the last 10 yea	ırs, average gr	owth (real GD	P) during the c	oming 10 year	rs is likely to be	2			
	[]										
		ment could be i	influenced to	a higher/lower	r/sama dagraa	than in the na	est by the follow	wing factors			
	mis developi	Tient could be i	initiaericea to	a mgner/iower				willig factors			
					degree	of expected in	itluence				
					higher	lower	same				
		private	capital expen	iditures	[1]	[2]	[3]				
										V .	
o cnan	of the varie	phla									
e spar	of the varia	able									
e spar	of the varia	able 1985	1986	1987	1988	1989	1990	1991	1992		
			1986	1987	1988	1989	1990	1991	1992		
1983	1984	1985									
			1986	1987	1988	1989	1990	1991	1992		
1983	1984	1985									
1983	1984	1985									
1983	1984	1985	1996	1997	1998	1999	2000	2001	2002		
1983	1984	1985	1996	1997	1998	1999	2000	2001	2002		
1983	1984	1985	1996	1997	1998	1999	2000	2001	2002		
1983	1984 1994 2004	1985 1995 2005	1996 2006	1997	1998 2008	1999 2009	2000	2001	2002		

Nr.	Name	Label	Survey period	Survey frequency
3.13)	sq_198503_4		1985	Mar
		gdp growth 10 years influence: private consumption		

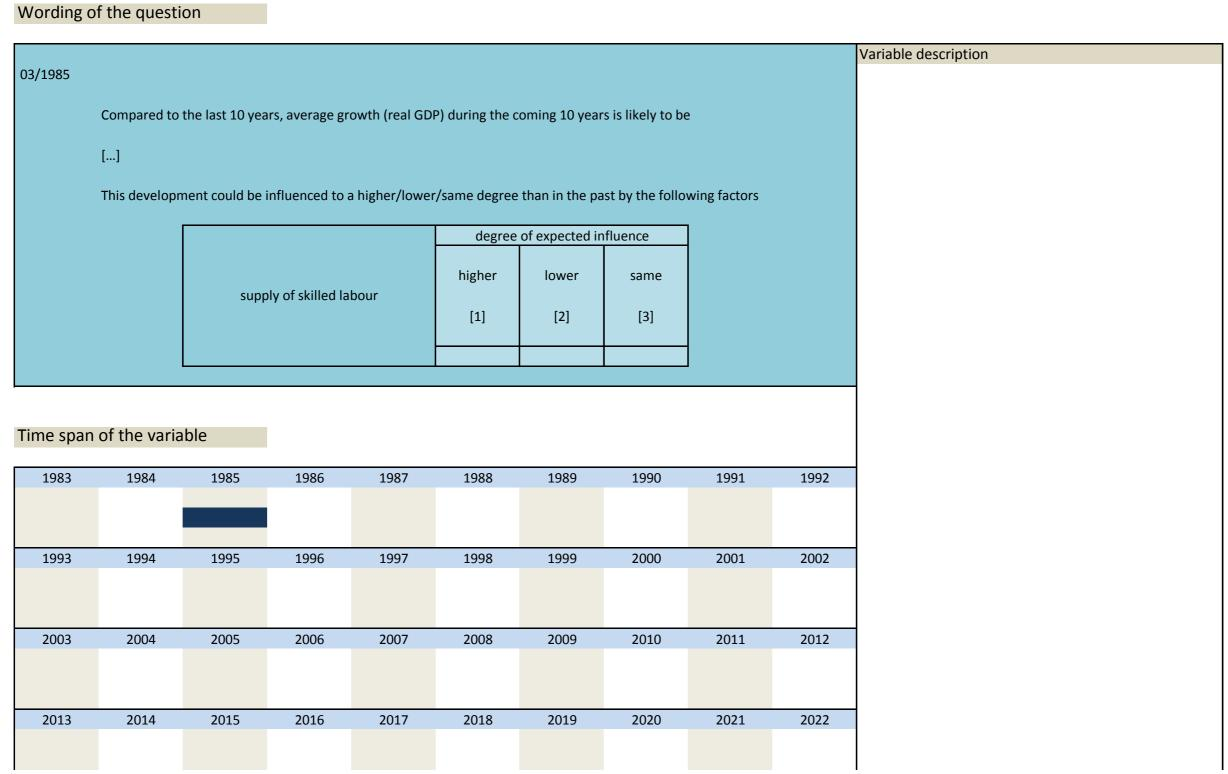
985										Variable description	
	Compared to	the last 10 yea	rs, average gr	owth (real GD	P) during the c	oming 10 year	s is likely to be	!			
	[]										
	This develop	ment could be i	influenced to	a higher/lowe	r/same degree	than in the pa	st by the follo	wing factors			
					degree	of expected in	fluence				
					higher	lower	same				
		priv	ate consump	tion	[1]	[2]	[3]				
					(-)	(-)	[-]				
					[-]	[-]	[3]				
e span	of the varia	able			[-]	(-)					
e span 1983	of the varia	able 1985	1986	1987	1988	1989	1990	1991	1992		
			1986	1987				1991	1992		
983	1984	1985			1988	1989	1990				

ſ	2013	2014	2015	2016	2017	2018	2019	2020	2021	2022
ı										

Nr.	Name	Label	Survey period	Survey frequency	
3.14)	sq_198503_5	gdp growth 10 years influence: exports	1985	Mar	

1985										Variable description	
	Compared to	the last 10 yea	rs, average gr	owth (real GD	P) during the c	oming 10 year	rs is likely to be	2			
	[]										
	This develop	ment could be i	influenced to a	a higher/lowe	r/same degree	than in the pa	ast by the follo	wing factors			
					degree	of expected in	nfluence				
					higher	lower	same				
			exports		[1]	[2]	[3]				
										4	
e span	of the varia										
ne span 1983	of the varia	able 1985	1986	1987	1988	1989	1990	1991	1992		
			1986	1987	1988	1989	1990	1991	1992		
1983	1984	1985									

Nr.	Name	Label	Survey period	Survey frequency
3.15)	sq_198503_6		1985	Mar
•	-	gdp growth 10 years influence: supply of skilled labour		



Label Survey period Survey frequency Nr. Name sq_198503_7 Mar 3.16) gdp growth 10 years influence: costs of production Wording of the question Variable description 03/1985 Compared to the last 10 years, average growth (real GDP) during the coming 10 years is likely to be [...] This development could be influenced to a higher/lower/same degree than in the past by the following factors degree of expected influence higher lower same costs of production [1] [2] [3] Time span of the variable Survey frequency Label Survey period Nr. Name

Wording of the question

Variable description 03/1985 Compared to the last 10 years, average growth (real GDP) during the coming 10 years is likely to be [...] This development could be influenced to a higher/lower/same degree than in the past by the following factors degree of expected influence higher lower same technical progress [1] [2] [3] Time span of the variable

Label Nr. Survey period Survey frequency Name sq_198503_9 1985 Mar 3.18) gdp growth 10 years influence: natural resources Wording of the question Variable description 03/1985 Compared to the last 10 years, average growth (real GDP) during the coming 10 years is likely to be [...] This development could be influenced to a higher/lower/same degree than in the past by the following factors degree of expected influence higher lower same natural resources [1] [2] [3] Time span of the variable 1990 1984 1985 1987 1988 1989 1983 1986 1991 1992 1994 1995 1996 1997 1998 1999 2000 2001 2002 1993 2009 2004 2005 2006 2007 2008 2010 2011 2012 2003 2013 2014 2015 2016 2017 2018 2019 2020 2021 2022 Nr. Name Label Survey period Survey frequency sq_198503_10 1985 Mar 3.19) gdp growth 10 years influence: environmental problems Wording of the question Variable description 03/1985 Compared to the last 10 years, average growth (real GDP) during the coming 10 years is likely to be [...] This development could be influenced to a higher/lower/same degree than in the past by the following factors degree of expected influence higher lower same environmental problems [1] [2] [3]

me span	of the varia	ıble							
1983	1984	1985	1986	1987	1988	1989	1990	1991	1992
1993	1994	1995	1996	1997	1998	1999	2000	2001	2002
2003	2004	2005	2006	2007	2008	2009	2010	2011	2012
2013	2014	2015	2016	2017	2018	2019	2020	2021	2022

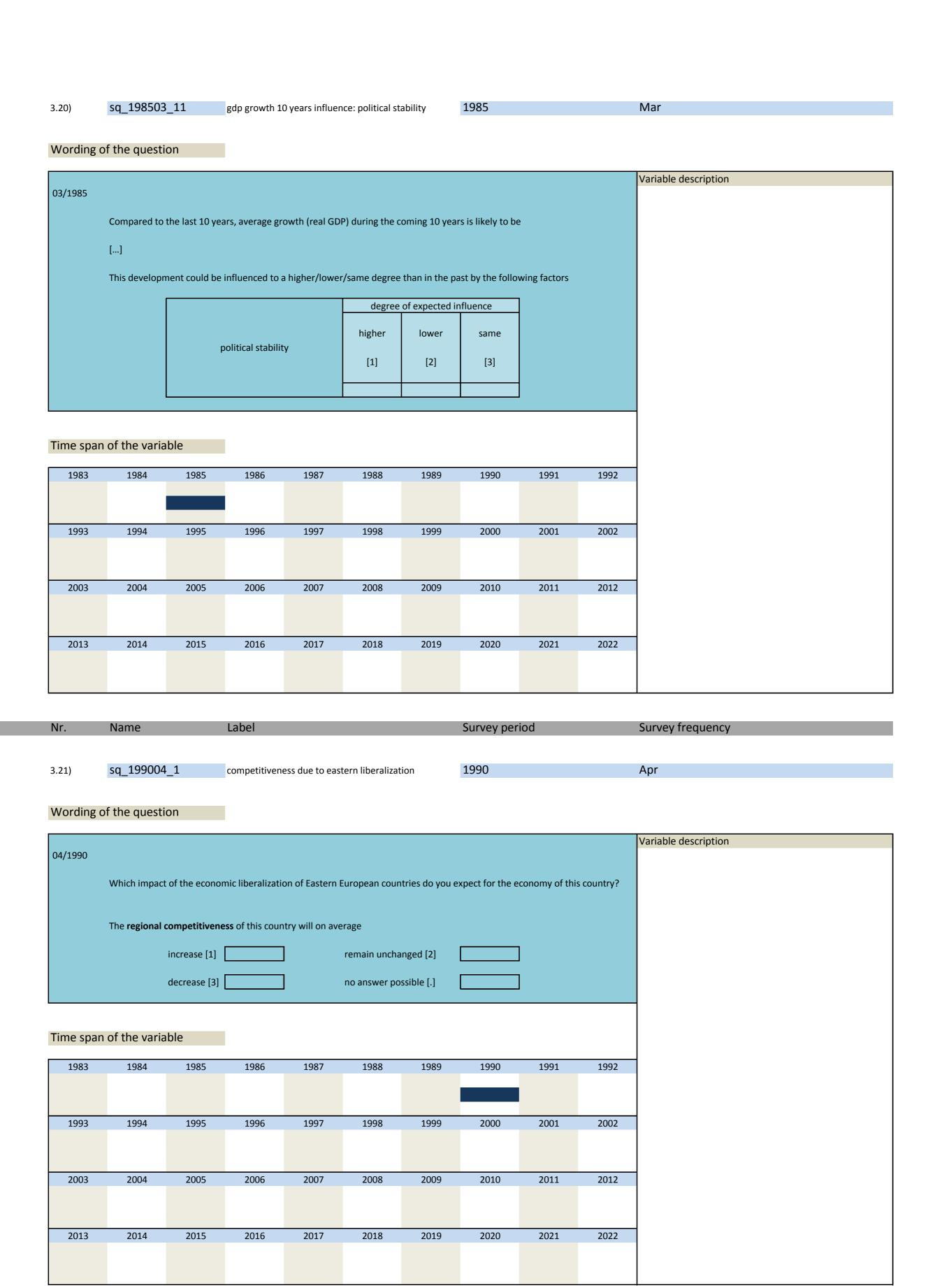
Survey period

Survey frequency

Label

Nr.

Name



Nr.	Name	Label	Survey period	Survey frequency
3.22)	sq_199004_2	increased competitiveness: foreign investments	1990	Apr
Wording	g of the question			
				Variable description
04/1990				

Further Information:

Which impact of the economic liberalization of Eastern European countries do you expect for the economy of this country? Actually respondents had four different options if they had chosen "increase" in the first place: + more foreign investment The **regional competitiveness** of this country will on average + more liberalizitaion at home + growing foreign demand for this country's products [...] + other factors However, the data only contains three different options, so it was assumed that only the first three alternative answers If increase, due to had been recorded, thus excluding the option "other more foreign investment [1] factors" Time span of the variable

Nr.	Name		Label				Survey per	iod		Survey frequency
	10000						1000			_
3.23)	sq_199004	_3	increased con	natitivanass:	liheralization	at home	1990			Apr
			ilicieasea con	ipetitiveness.	inderanzacion	at nome				
Wording of	of the questi	on								
										Variable description
04/1990										Further Information:
	Which impact	of the econor	mic liberalizatio	on of Eastern E	European cour	ntries do you e	xpect for the e	conomy of thi	s country?	Actually respondents had four different options if they had
										chosen "increase" in the first place:
	The regional (competitivene	ess of this coun	try will on ave	rage					+ more foreign investment + more liberalizitaion at home
	The regionary	ompetitivene	.ss or triis court	ary will on ave						+ growing foreign demand for this country's products
	[]									+ other factors
	If increase , du	ue to								However, the data only contains three different options, so it was assumed that only the first three alternative answers
										had been recorded, thus excluding the option "other
		more liberali	zitaion at hom	e [1]						factors"
- ·										
Time spar	n of the varia	ble								
1983	1984	1985	1986	1987	1988	1989	1990	1991	1992	
1993	1994	1995	1996	1997	1998	1999	2000	2001	2002	
2003	2004	2005	2006	2007	2008	2009	2010	2011	2012	
2013	2014	2015	2016	2017	2018	2019	2020	2021	2022	

Nr.	Name	Labei	Survey period	Survey frequency
3.24)	sq_199004_4	increased competitiveness: foreign demand	1990	Apr
Wording	of the question			
wording	of the question			
				Variable description
04/1990				
				Further Information:
	Which impact of the	economic liberalization of Eastern European countries do y	you expect for the economy of this country?	Actually respondents had four different options if they had
				chosen "increase" in the first place:
				+ more foreign investment
	The regional competi	itiveness of this country will on average		+ more liberalizitaion at home
				+ growing foreign demand for this country's products
	[]			+ other factors
				However, the data only contains three different options, so
	If increase, due to			it was assumed that only the first three alternative answers
				had been recorded, thus excluding the option "other

		growing forei country's pro	gn demand fo ducts [1]	r this					
Time sp	an of the vari	able	l						
1983	1984	1985	1986	1987	1988	1989	1990	1991	1992
1993	1994	1995	1996	1997	1998	1999	2000	2001	2002
2003	2004	2005	2006	2007	2008	2009	2010	2011	2012
2013	2014	2015	2016	2017	2018	2019	2020	2021	2022

Survey period

Survey frequency

Survey frequency

Label

Label

Nr.

Nr.

Name

Name

5)	sq_199004		decreased cor Germany	mpetitiveness,	, competition from: Eas	1990			Apr	
rding	of the questi	on								
4000									Variable description	
/1990	Which impact	t of the econor	mic liberalizatic	on of Eastern E	European countries do	ou expect for the ϵ	economy of thi	s country?		
	The regional o	competitivene	ess of this coun	try will on ave	erage					
	[]									
	If decrease, b	ecause of high	er competition	n coming main	lly from :					
			1		1					
		East Germany	/ [1] [
		East Germany	/ [1] [
		East Germany	/ [1] [
ne spai	n of the varia		/ [1]							
			1986	1987	1988 198) 1990	1991	1992		
	n of the varia	ble		1987	1988 198) 1990	1991	1992		
1983	n of the varia 1984	able 1985	1986							
1983	n of the varia	ble		1987	1988 198 1998 199		1991	1992		
1983	n of the varia 1984	able 1985	1986							
1983	n of the varia 1984	able 1985	1986			2000				
1983	n of the varia 1984 1994	1985 1995	1986	1997	1998 199	2000	2001	2002		
1983 1993 2003	n of the varia 1984 1994	1985 1995	1986	1997	1998 199	2000	2001	2002		
1983 1993 2003	n of the varia 1984 1994 2004	1985 1995 2005	1986 1996 2006	1997	1998 199 2008 200	2000	2001	2002		

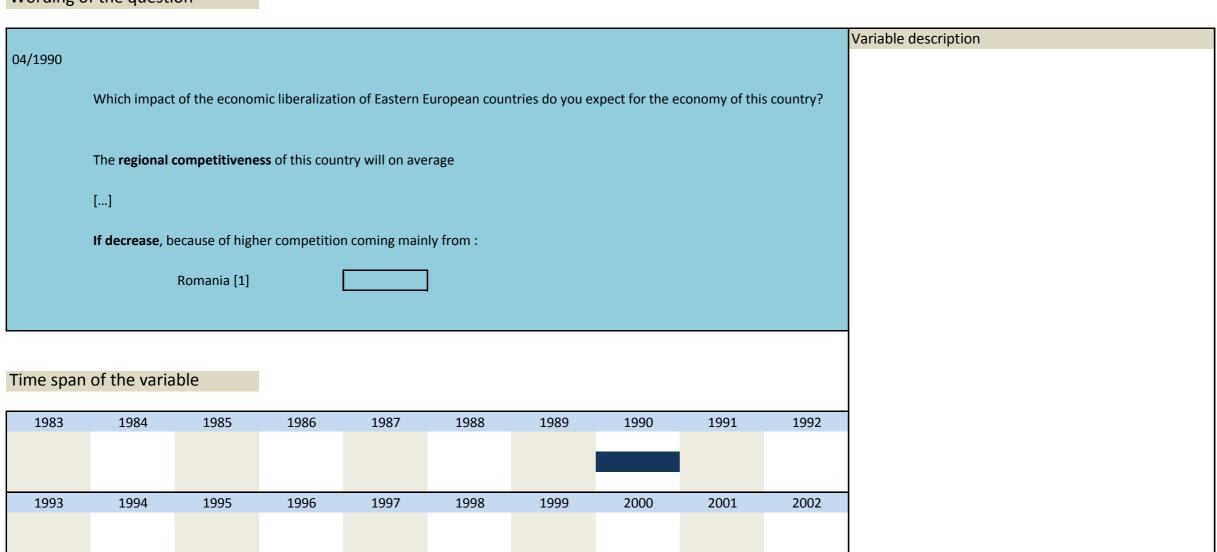
3.26)	sq_199004_6		1990	Apr
		decreased competitiveness, competition from: Hungary		
Wording	of the question			
04/1000				Variable description
04/1990				
	Which impact of the econor	mic liberalization of Eastern European countries do you ex	spect for the economy of this country?	
	The regional competitivene	ess of this country will on average		
	[]			
	[]			
	If decrease, because of high	er competition coming mainly from :		
	Hungary [1]			
	0 7.7			
				-
Time spar	n of the variable			
				I and the second

Survey period

1002	1004	1005	1006	1007	1000	1000	1000	1001	1002
1983	1984	1985	1986	1987	1988	1989	1990	1991	1992
1993	1994	1995	1996	1997	1998	1999	2000	2001	2002
2003	2004	2005	2006	2007	2008	2009	2010	2011	2012
2013	2014	2015	2016	2017	2018	2019	2020	2021	2022

Nr.	Name		Label				Survey per	iod		Survey frequency
	400004	-					1000			
3.27)	sq_199004		docrosed cor	mnotitivonoss	composition	fram: Daland	1990			Apr
			decreased cor	npennveness	, competition	Irom: Polanu				
Wording	of the questi	on								
	•									
										Variable description
04/1990										
	Which impact	of the econor	mic liberalizatio	on of Fastern I	Furopean cour	ntries do vou e	xpect for the e	conomy of thi	is country?	
	· · · · · · · · · · · · · · · · · · ·		me no cranzació	,,, o, <u>L</u> uste,,,	zaropean coa.	inico do you c	Apece for the c		is country.	
	The regional of	competitivene	ess of this coun	try will on ave	erage					
	r 1									
	[]									
	If decrease , b	ecause of high	ner competition	n coming mair	nly from :					
					•					
		Poland [1]								
										1
Time spa	an of the varia	ıble								
1983	1984	1985	1986	1987	1988	1989	1990	1991	1992	
1993	1994	1995	1996	1997	1998	1999	2000	2001	2002	1
2003	2004	2005	2006	2007	2008	2009	2010	2011	2012	-
2003	2004	2003	2000	2007	2006	2009	2010	2011	2012	
2013	2014	2015	2016	2017	2018	2019	2020	2021	2022	

Nr.	Name	Label	Survey period	Survey frequency
3.28)	sq_199004_8	decreased competitiveness, competition from:	1990	Apr
,	<u> </u>	Romania		



2003	2004	2005	2006	2007	2008	2009	2010	2011	2012
2013	2014	2015	2016	2017	2018	2019	2020	2021	2022

	Name		Label				Survey per	iod		Survey frequency
29)	sq_199004	1_ 9	decreased cor	mpetitiveness,	competition f		1990			Apr
ording/	of the questi	on	I							
4/1990										Variable description
,	Which impact	t of the econo	mic liberalizatio	on of Eastern E	uropean coun	tries do you e	xpect for the e	conomy of thi	s country?	
	The regional (competitivene	ess of this coun	try will on ave	rage					
	[]									
	If decrease , b	ecause of high	ner competition	n coming main	ly from :					
		Bulgaria [1]			 					
me spa	n of the varia	able								
me spa	n of the varia	able 1985	1986	1987	1988	1989	1990	1991	1992	
			1986	1987	1988	1989	1990	1991	1992	
			1986	1987	1988	1989	1990	1991	1992	
1983	1984	1985								
1983	1984	1985 1995	1996	1997	1998	1999	2000	2001	2002	
1983	1984	1985								
1983 1993 2003	1984 1994 2004	1985 1995 2005	1996 2006	1997 2007	1998 2008	1999 2009	2000	2001	2002	
1983	1984	1985 1995	1996	1997	1998	1999	2000	2001	2002	
1983 1993 2003	1984 1994 2004	1985 1995 2005	1996 2006	1997 2007	1998 2008	1999 2009	2000	2001	2002	

Nr.	Name	Label	Survey period	Survey frequency
		_		
3.30)	sq_199004_10		1990	Apr
		decreased competitiveness, competition from: CSSR		

Variable description 04/1990 Which impact of the economic liberalization of Eastern European countries do you expect for the economy of this country? The **regional competitiveness** of this country will on average [...] **If decrease**, because of higher competition coming mainly from : CSSR [1] Time span of the variable

Nr.	Name		Label				Survey per	riod		Survey frequency	
3.31)	sq_199004	_11					1990			Apr	
			decreased co	mpetitiveness,	competition	from: USSR					
Wording o	of the questi	on									
04/1990										Variable description	
04/1330											
	Which impact	of the econo	mic liberalizati	ion of Eastern E	European cou	ntries do you e	xpect for the e	conomy of thi	s country?		
	The regional of	competitiven	ess of this cou	ntry will on ave	rage						
				·							
	[]										
	If decrease , b	ecause of hig	her competitio	n coming main	lly from :						
			·								
		USSR [1]									
Time snan	of the varia	ıhle									
Time Span	TOT THE VALIA	ibic									
1983	1984	1985	1986	1987	1988	1989	1990	1991	1992		
1993	1994	1995	1996	1997	1998	1999	2000	2001	2002		
2003	2004	2005	2006	2007	2008	2009	2010	2011	2012		
2013	2014	2015	2016	2017	2018	2019	2020	2021	2022		
Nie	News		l a b a l				Comment	i a d		Company from the contraction	
Nr.	Name		Label				Survey per	100		Survey frequency	
3.32)	sq_199004	_12	capital inflow	due to easter	n liberalizatio	n	1990			Apr	

04/4000										Variable description
04/1990	Which impac	t of the econom	nic liberalizatio	on of Eastern E	European cour	itries do you e	xpect for the e	conomy of this	s country?	
		capital (credit in Eastern Euro		investments)	into this coun	try as a consec	quence of the e	conomic		
		increase [1]			remain uncha	inged [2]				
		decrease [3]			not relevant [.]				
me span	of the varia	1985	1986	1987	1988	1989	1990	1991	1992	
1993	1994	1995	1996	1997	1998	1999	2000	2001	2002	
2003	2004	2005	2006	2007	2008	2009	2010	2011	2012	
2013	2014	2015	2016	2017	2018	2019	2020	2021	2022	

Nr. Name Label Survey period Survey frequency

3.33)	sq_199004	1 13	economy due	to eastern lihe	eralization		1990			Apr
- /		_	, 346							
Wording	of the quest	ion								
04/1000										Variable description
04/1990	NA/II. tala tanan	(. 1)	and a lebel and leaves	(_		and fauthers			
	wnich impac	t of the econo	mic liberalizatio	on of Eastern E	European cour	itries do you e	expect for the e	conomy of this	s country?	
			ic liberalization	of Eastern Eu	ropean countr	ries (incl. USSI	R) on the econo	my of this		
	country will o	on balance be		1						
		positive [1]			neutral/no im					
		negative [3]			no answer po	ssible [.]				
Time spa	an of the varia	able								
1983	1984	1985	1986	1987	1988	1989	1990	1991	1992	
1993	1994	1995	1996	1997	1998	1999	2000	2001	2002	
2003	2004	2005	2006	2007	2008	2009	2010	2011	2012	
2013	2014	2015	2016	2017	2018	2019	2020	2021	2022	
Nr.	Name		Label				Survey per	iod		Survey frequency
3.34)	sq_199004	1_14	foreign invest		astern liberali	zation: mainly	1990			Apr
,			Eastern Germ	any						
	of the quest	ion	Eastern Germ	any						
	of the quest	ion	Eastern Germ	any						Variable description
	of the quest	ion	Eastern Germ	any						Variable description
Wording			Eastern Germ		European cour		expect for the e	conomy of this	s country?	Variable description
Wording	Which impac	t of the econo		on of Eastern E	European cour		expect for the e	conomy of this	s country?	Variable description
Wording	Which impac	t of the econo	mic liberalization	on of Eastern E	European cour		expect for the e	conomy of this	s country?	Variable description
Wording	Which impac	t of the econo	mic liberalization	on of Eastern E	European cour		expect for the e	conomy of this	s country?	Variable description
Wording	Which impac	t of the econo	mic liberalization	on of Eastern E	European cour		expect for the e	conomy of this	s country?	Variable description
Wording 04/1990	Which impac	t of the econo stment will be Eastern Gern	mic liberalization	on of Eastern E	European cour		expect for the e	conomy of this	s country?	Variable description
Wording 04/1990	Which impac	t of the econo stment will be Eastern Gern	mic liberalization	on of Eastern E	European cour		expect for the e	conomy of this	s country?	Variable description
Wording 04/1990 Time spa	Which impact Foreign investigations of the variation	t of the econo stment will be Eastern Gern	mic liberalization mainly attracte nany [1]	on of Eastern E]	ntries do you e				Variable description
Wording 04/1990 Time spa	Which impact Foreign investigations of the variation	t of the econo stment will be Eastern Gern	mic liberalization mainly attracte nany [1]	on of Eastern E]	ntries do you e				Variable description
Wording 04/1990 Time spa	Which impact Foreign investigations of the variations of the varia	t of the econo stment will be Eastern Gern able 1985	mic liberalization mainly attracted many [1]	on of Eastern E	1988	ntries do you e	1990	1991	1992	Variable description
Wording 04/1990 Time spa	Which impact Foreign investigations of the variations of the varia	t of the econo stment will be Eastern Gern able 1985	mic liberalization mainly attracted many [1]	on of Eastern E	1988	ntries do you e	1990	1991	1992	Variable description
04/1990 Time spa	Foreign investigation of the variation 1984	t of the econo stment will be Eastern Gern able 1985	mic liberalization mainly attracted many [1]	on of Eastern E ed by 1987	1988	1989	1990	1991	1992	Variable description
04/1990 Time spa	Foreign investigation of the variation 1984	t of the econo stment will be Eastern Gern able 1985	mic liberalization mainly attracted many [1]	on of Eastern E ed by 1987	1988	1989	1990	1991	1992	Variable description
04/1990 Time spa 1983 2003	Foreign investigation of the variation 1984	t of the econo stment will be Eastern Gern able 1985 2005	mic liberalization mainly attracted many [1] 1986 2006	on of Eastern E ed by 1987 1997	1988	1989 1999 2009	2000	2001	2002	Variable description
04/1990 Time spa 1983 2003	Foreign investigation of the variation 1984	t of the econo stment will be Eastern Gern able 1985 2005	mic liberalization mainly attracted many [1] 1986 2006	on of Eastern E ed by 1987 1997	1988	1989 1999 2009	2000	2001	2002	Variable description
04/1990 Time spa 1983 2003	Foreign investigation of the variation 1984	t of the econo stment will be Eastern Gern able 1985 2005	mic liberalization mainly attracted many [1] 1986 2006	on of Eastern E ed by 1987 1997	1988	1989 1999 2009	2000	2001	2002	Variable description Survey frequency
04/1990 Time spa 1983 2003	Foreign investigation of the variation 1984 1994 2004	t of the econo stment will be Eastern Gern able 1985 2005	mic liberalization mainly attracted nany [1] 1986 2006	on of Eastern E ed by 1987 1997	1988	1989 1999 2009	2000	2001	2002	
04/1990 Time spa 1983 2003	Foreign investigation of the variation 1984 1994 2004	t of the econo stment will be Eastern Gern 1985 2005	mic liberalization mainly attracted nany [1] 1986 1996 2006 Label foreign invest	on of Eastern E ed by 1987 1997 2007	1988 1998 2008	1989 1999 2009	1990 2000 2010 2020	2001	2002	
Wording 04/1990 Time spa 1983 2003 2013 Nr. 3.35)	Foreign investigation of the variation of the variation 1984 1994 2004 Name sq_199004	t of the econo stment will be Eastern Gern able 1985 2005 2015	mic liberalization mainly attracted many [1] 1986 1996 2006 Label	on of Eastern E ed by 1987 1997 2007	1988 1998 2008	1989 1999 2009	1990 2000 2010 2020	2001	2002	Survey frequency
Wording 04/1990 Time spa 1983 2003 2013 Nr. 3.35)	Foreign investigation of the variation of the variation 1984 1994 2004 Name	t of the econo stment will be Eastern Gern able 1985 2005 2015	mic liberalization mainly attracted nany [1] 1986 1996 2006 Label foreign invest	on of Eastern E ed by 1987 1997 2007	1988 1998 2008	1989 1999 2009	1990 2000 2010 2020	2001	2002	Survey frequency Apr
Wording 04/1990 Time spa 1983 2003 2013 Nr. 3.35)	Foreign investigation of the variation of the variation 1984 1994 2004 Name sq_199004	t of the econo stment will be Eastern Gern able 1985 2005 2015	mic liberalization mainly attracted nany [1] 1986 1996 2006 Label foreign invest	on of Eastern E ed by 1987 1997 2007	1988 1998 2008	1989 1999 2009	1990 2000 2010 2020	2001	2002	Survey frequency
Wording 04/1990 Time spa 1983 2003 2013 Nr. Nr.	Foreign investigation of the variation o	t of the econo stment will be Eastern Gern able 1985 2005 2015 4_15 ion	mic liberalization mainly attracted nany [1] 1986 1996 2006 Label foreign invest	on of Eastern E ed by 1987 1997 2007 cment due to e	1988 1998 2008 2018	1989 1999 2009	1990 2000 2010 2020 Survey per	1991 2001 2011 iod	2002	Survey frequency Apr

	Foreign inves	tment will be r	mainly attract	ed by					
		Hungary [1]							
Time span	of the varia	ıble							
1983	1984	1985	1986	1987	1988	1989	1990	1991	1992
1993	1994	1995	1996	1997	1998	1999	2000	2001	2002
2003	2004	2005	2006	2007	2008	2009	2010	2011	2012
2013	2014	2015	2016	2017	2018	2019	2020	2021	2022

lr.	Name	Label			Survey per	iod		Survey frequency
36)	sq_199004_16		ment due to easte	ern liberalization: main	y 1990			Apr
		Poland						
Vording o	f the question							
								Variable description
4/1990								
	Which impact of th	ne economic liberalizat	on of Eastern Euro	pean countries do you	expect for the e	conomy of this	s country?	
	Foreign investmen	nt will be mainly attract	ed by					
	Pola	nd [1]						
ime span	of the variable							
1983	1984	1985 1986	1987	1988 1989	1990	1991	1992	
1303	1904	1983	1367	1989	1990	1331	1992	
1993	1994	1995 1996	1997	1998 1999	2000	2001	2002	
2003	2004	2005 2006	2007	2008 2009	2010	2011	2012	
2003	2004	2003	2007	2006 2009	2010	2011	2012	
2013	2014	2015 2016	2017	2018 2019	2020	2021	2022	

3.37)	sq_199004	_17	foreign invest	tment due to e	astern liberali	zation: mainly	1990			Apr
Wording of	of the questi	on								
04/1990										Variable description
	Which impact	of the econor	nic liberalizati	on of Eastern E	European cour	ntries do you e	xpect for the e	conomy of thi	s country?	
	Foreign inves	tment will be	mainly attract	ed by						
		Romania [1]								
Time spar	of the varia	ıble	ı							
1983	1984	1985	1986	1987	1988	1989	1990	1991	1992	
1993	1994	1995	1996	1997	1998	1999	2000	2001	2002	

Survey period

Survey frequency

Name

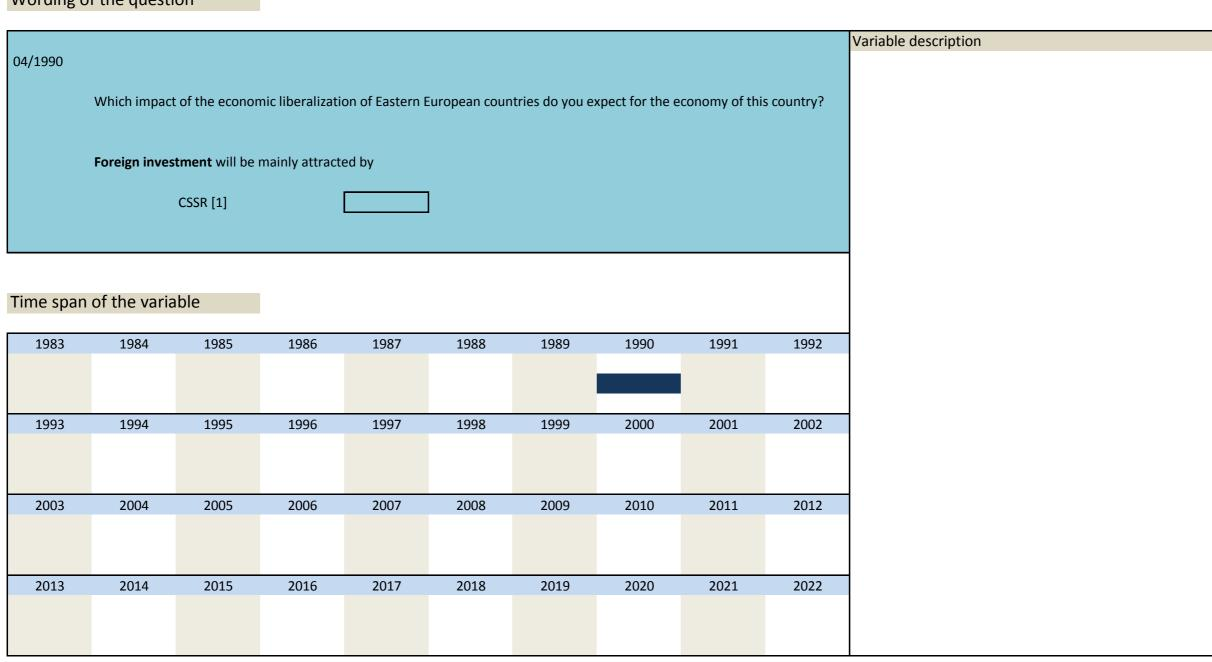
Label

Nr.

2003	2004	2005	2006	2007	2008	2009	2010	2011	2012
2013	2014	2015	2016	2017	2018	2019	2020	2021	2022

Nr.	Name		Label				Survey per	iod		Survey frequency
3.38)	sq_199004	_18	foreign invest Bulgaria	ment due to e	astern liberali	zation: mainly	1990			Apr
Wording o	of the questi	on								
04/1990										Variable description
•	Which impact	of the econor	nic liberalizatio	on of Fastern F	uronean cour	atries do vou ex	vnect for the e	conomy of thi	s country?	
	willerillipact	. Of the econor	inc iiberanzatic	on or eastern E	игореан соиг	itiles do you ex	spect for the e	conomy or thi	s country:	
	Foreign inves	tment will be	mainly attracte	ed by						
		Bulgaria [1]	ı							
		8 [=]	·							
Time span	n of the varia	ıble								
1983	1984	1985	1986	1987	1988	1989	1990	1991	1992	
1303	1364	1363	1380	1367	1300	1989	1330	1551	1332	
1993	1994	1995	1996	1997	1998	1999	2000	2001	2002	
2003	2004	2005	2006	2007	2008	2009	2010	2011	2012	
2042	2014	2045	2016	2017	2040	2040	2020	2024	2022	
2013	2014	2015	2016	2017	2018	2019	2020	2021	2022	

Nr.	Name	Label	Survey period	Survey frequency
3.39)	sq_199004_19	foreign investment due to eastern liberalization: mainly	1990	Apr
		CSSR		

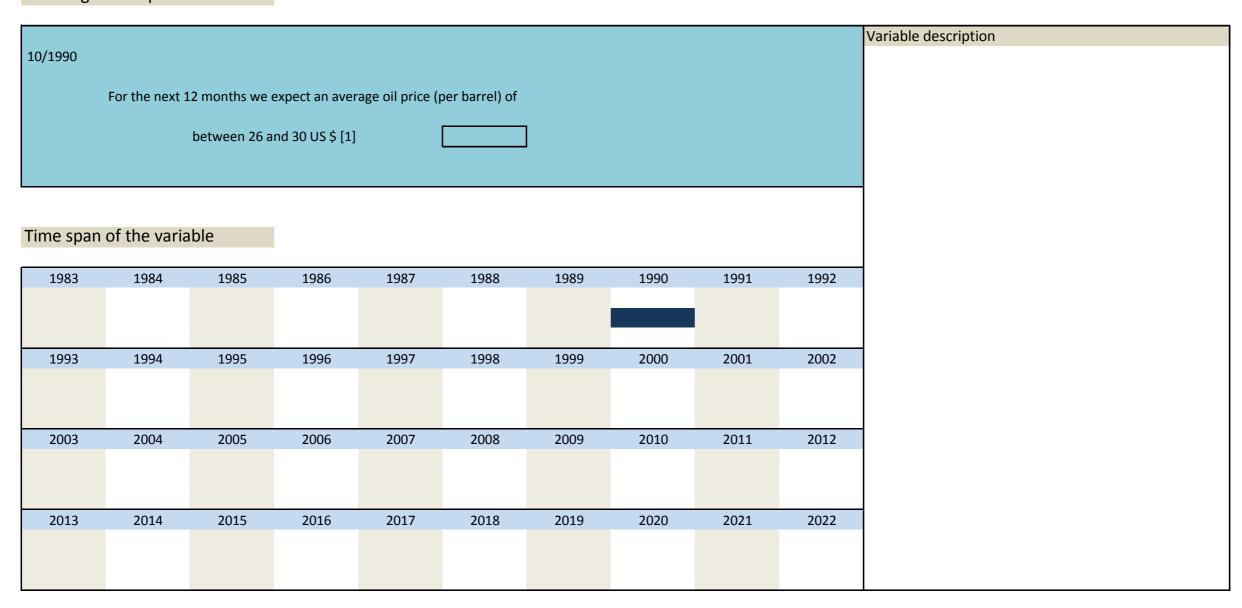


3.40)	sq_199004	1_20	foreign inves USSR	tment due to e	astern liberali	zation: mainly	1990			Apr
Wording	of the quest	ion								
04/1990										Variable description
	Which impac	t of the econo	mic liberalizati	on of Eastern E	European cour	ntries do you e	expect for the ed	conomy of thi	s country?	
	Foreign inve	stment will be	mainly attract	ed by						
		USSR [1]								
Time spa	n of the varia	able								
1983	1984	1985	1986	1987	1988	1989	1990	1991	1992	
4000	4004	4005	4005	1007	1000	1000	2000	2004	2002	
1993	1994	1995	1996	1997	1998	1999	2000	2001	2002	
2003	2004	2005	2006	2007	2008	2009	2010	2011	2012	
2013	2014	2015	2016	2017	2018	2019	2020	2021	2022	
Nr.	Name		Label				Survey peri	od		Survey frequency
3.41)	sq_199004	1_21	foreign inves	tment due to e	astern liberali	zation: no	1990			Apr
Mording			answer possi							
wording	of the quest	ion								Variable description
04/1990	VA/high inggo	+ of +b o o o o o		an of Fastows I		duino do como			a accompting 2	
	willen impac	t of the econo	mic liberalizati	on or eastern t	curopean cour	itries do you e	expect for the e	conomy or this	s country?	
	Foreign inves	no answer po	mainly attract	ed by	1					
		no answer p	ossible [1]							
Time sna	an of the varia	ahle								
1983	1984	1985	1986	1987	1988	1989	1990	1991	1992	
1993	1994	1995	1996	1997	1998	1999	2000			
2002								2001	2002	
2003	2004	2005	2006	2007	2000	2000	2040			
	2004	2005	2006	2007	2008	2009	2010	2001	2002	
2013	2004	2005	2006	2007	2008	2009	2010			
2013								2011	2012	
	2014		2016				2020	2011	2012	Survey frequency
2013 Nr.								2011	2012	Survey frequency
	2014	2015	2016	2017			2020	2011	2012	Survey frequency Oct
Nr. 3.42)	2014 Name	2015	2016 Label	2017			2020 Survey peri	2011	2012	
Nr. 3.42)	2014 Name sq_199010	2015	2016 Label	2017			2020 Survey peri	2011	2012	
Nr. 3.42) Wording	Name sq_199010	2015 0_1 ion	2016 Label	2017 w 20 US\$	2018		2020 Survey peri	2011	2012	Oct
Nr. 3.42) Wording	Name sq_199010	2015 0_1 ion	2016 Label oil price belo expect an ave	2017 w 20 US\$	2018		2020 Survey peri	2011	2012	Oct

Time span	of the varia	ible							
1983	1984	1985	1986	1987	1988	1989	1990	1991	1992
1993	1994	1995	1996	1997	1998	1999	2000	2001	2002
2003	2004	2005	2006	2007	2008	2009	2010	2011	2012
2013	2014	2015	2016	2017	2018	2019	2020	2021	2022

Nr.	Name		Label				Survey per	iod		Survey frequency
3.43)	sq_199010)_2	oil price betw	een 20 and 25	US\$		1990			Oct
Wordi	ing of the quest	ion								
10/199	00									Variable description
		12 months we	expect an aver	age oil price (p	per barrel) of					
			and 25 US \$ [1]		,]]				
		between 20 c	α <u>2</u> 3			ı				
Time s	span of the varia	able								
198	33 1984	1985	1986	1987	1988	1989	1990	1991	1992	
199	93 1994	1995	1996	1997	1998	1999	2000	2001	2002	
200	03 2004	2005	2006	2007	2008	2009	2010	2011	2012	
201	13 2014	2015	2016	2017	2018	2019	2020	2021	2022	
201	2011	2010	2310	2017	2010	2013	2320	2321	2322	

INI.	Name	Label	Survey period	Survey frequency
3.44)	sq 199010 3	oil price between 26 and 30 US\$	1990	Oct
J,	04000-0_0	on price section = 0 and 00 004		



Nr. Name Label Survey period Survey frequency

3.45) sq_199010_4 oil price above 30 US\$

Wording of the question

10/1990										Variable description
	For the next 1	.2 months we e	expect an aver	age oil price (p	er barrel) of					
		above 30 US \$	[1]	[]				
ime span	of the varia	ible								
1983	1984	1985	1986	1987	1988	1989	1990	1991	1992	
1993	1994	1995	1996	1997	1998	1999	2000	2001	2002	
2003	2004	2005	2006	2007	2008	2009	2010	2011	2012	
2013	2014	2015	2016	2017	2018	2019	2020	2021	2022	

Nr.	Name	Label	Survey period	Survey frequency	
3.46)	sq 199010 5	impact of gulf crisis on economic growth	1990	Oct	

Wording of the question

У		vithin the next	t 12 months ?		of the gulf cris	s on your fore	casts for the e	conomy of		
а) Economic gr	owth (real GN								
		orren (roan orr	IP)		strong ir	nprovement	[1]			
					moderate ir	nprovement	[2]			
						no pact	[3]			
						eterioration	[4]			
						ong oration	[5]			
	of the varial		1000	1007	1000	1000	1000	1001	1003	
1983	1984	1985	1986	1987	1988	1989	1990	1991	1992	
1993	1994	1995	1996	1997	1998	1999	2000	2001	2002	
2000	2004	2005	2006	2007	2008	2009	2010	2011	2012	
2003										
2003										

Nr.	Name	Label	Survey period	Survey frequency	
3.47)	sq_199010_6	impact of gulf crisis on private investment	1990	Oct	

	Variable description
10/1990	
What will be the additional -direct and indirect -impact of the gulf crisis on your forecasts for the economy of	
your country within the next 12 months?	

	b) Private inve	estment			moderate in neutral/ imp moderate d	nprovement no pact leterioration ong oration	[1] [2] [3] [4] [5]		
Time span	of the varia	ible 1985	1986	1987	1988	1989	1990	1991	1992
1993	1994	1995	1996	1997	1998	1999	2000	2001	2002
2003	2004	2005	2006	2007	2008	2009	2010	2011	2012
2013	2014	2015	2016	2017	2018	2019	2020	2021	2022

Survey period

Survey frequency

Nr.

Name

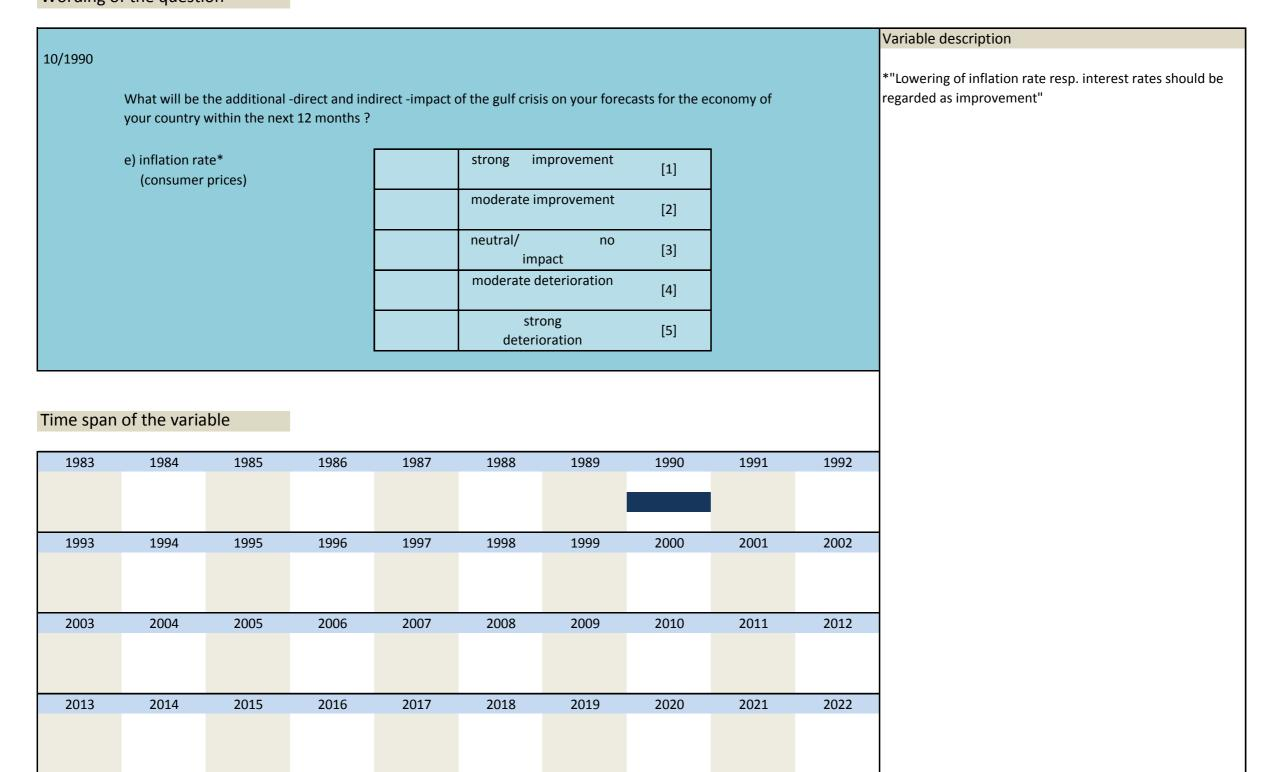
Label

1990 Wl	he questic		impact of guil	i crisis on emp	loyment oppoi	i tullities				
1990 Wl		on								
WI	/hat will be tl									
WI	/hat will be tl									Variable description
	hat will be th									
•		ne additional - vithin the next			of the gulf crisi	is on your fored	casts for the e	conomy of		
								٦		
c)	Employmen	t opportunitie	S		strong in	mprovement	[1]			
					moderate in	mprovement	[2]			
					neutral/	no pact	[3]			
						leterioration	[4]			
					str	ong				
						oration	[5]			
ne span of	f the varial	ole								
1983	1984	1985	1986	1987	1988	1989	1990	1991	1992	
1993	1994	1995	1996	1997	1998	1999	2000	2001	2002	
2002	2004	2005	2005	2007	2000	2000	2040	2011	2042	
2003	2004	2005	2006	2007	2008	2009	2010	2011	2012	
2003										1
2003										

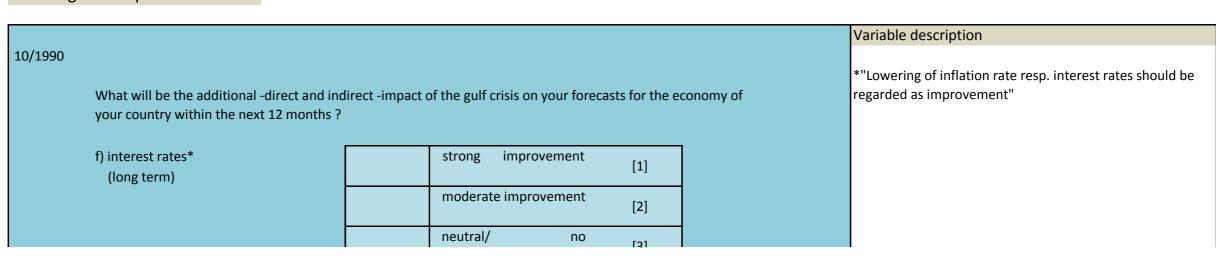
Nr.	Name	Label	Survey period	Survey frequency	
3.49)	sq_199010_8	impact of gulf crisis on private sector profits	1990	Oct	
Wording	of the question				
				Variable description	
10/1990				· ·	
	What will be the addition your country within the n	al -direct and indirect -impact of the gulf crisis on your ext 12 months?	forecasts for the economy of		

					neutral/ imp moderate d	no pact leterioration ong oration	[2] [3] [4] [5]		
Time span	of the varia	1985	1986	1987	1988	1989	1990	1991	1992
1993	1994	1995	1996	1997	1998	1999	2000	2001	2002
2003	2004	2005	2006	2007	2008	2009	2010	2011	2012
2013	2014	2015	2016	2017	2018	2019	2020	2021	2022

Nr.	Name	Label	Survey period	Survey frequency	
2.50)	ca 100010 0	inspect of cult evicin an inflation rate	1000	Oct	
3.50)	sq_199010_9	impact of gulf crisis on inflation rate	1990	OCT	

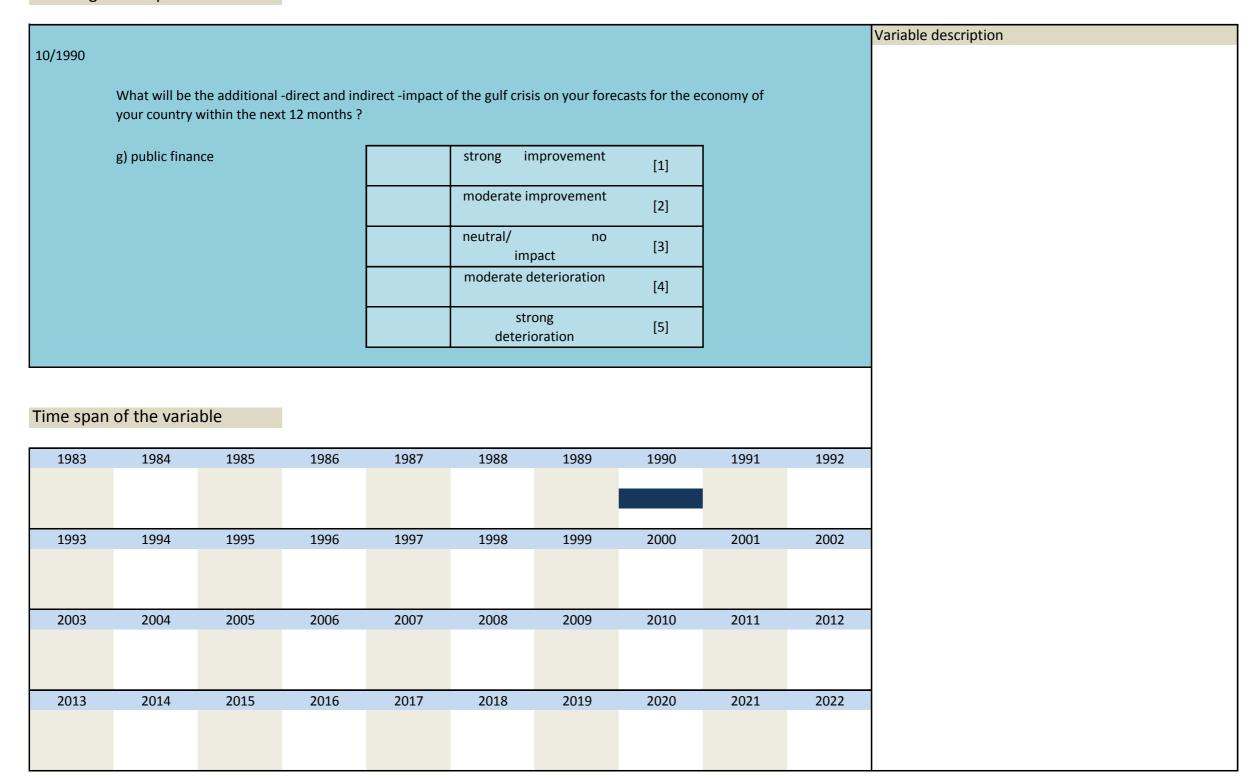


Nr.	Name	Label	Survey period	Survey frequency
3.51)	sq_199010_10	impact of gulf crisis on interest rates	1990	Oct

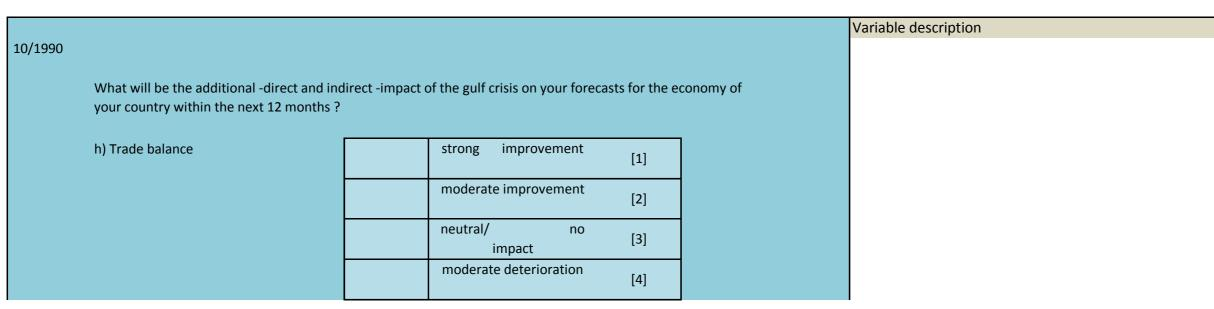


						oact	اما		
					moderate d	eterioration	[4]		
						ong oration	[5]		
	•								
Time span	of the varia	ble							
1983	1984	1985	1986	1987	1988	1989	1990	1991	1992
1993	1994	1995	1996	1997	1998	1999	2000	2001	2002
2003	2004	2005	2006	2007	2008	2009	2010	2011	2012
2013	2014	2015	2016	2017	2018	2019	2020	2021	2022

Nr.	Name	Label	Survey period	Survey frequency
3.52)	sq_199010_11	impact of gulf crisis on public finance	1990	Oct



Nr.	Name	Label	Survey period	Survey frequency
_	400040 42		1000	
3.53)	sq_199010_12	impact of gulf crisis on trade balance	1990	Oct



					strong [5] deterioration		[5]		
Timo cnan	of the varia	blo							
1983	1984	1985	1986	1987	1988	1989	1990	1991	1992
1505	1304	1303	1300	1307	1300	1303	1550	1331	1332
1993	1994	1995	1996	1997	1998	1999	2000	2001	2002
2003	2004	2005	2006	2007	2008	2009	2010	2011	2012
2013	2014	2015	2016	2017	2018	2019	2020	2021	2022

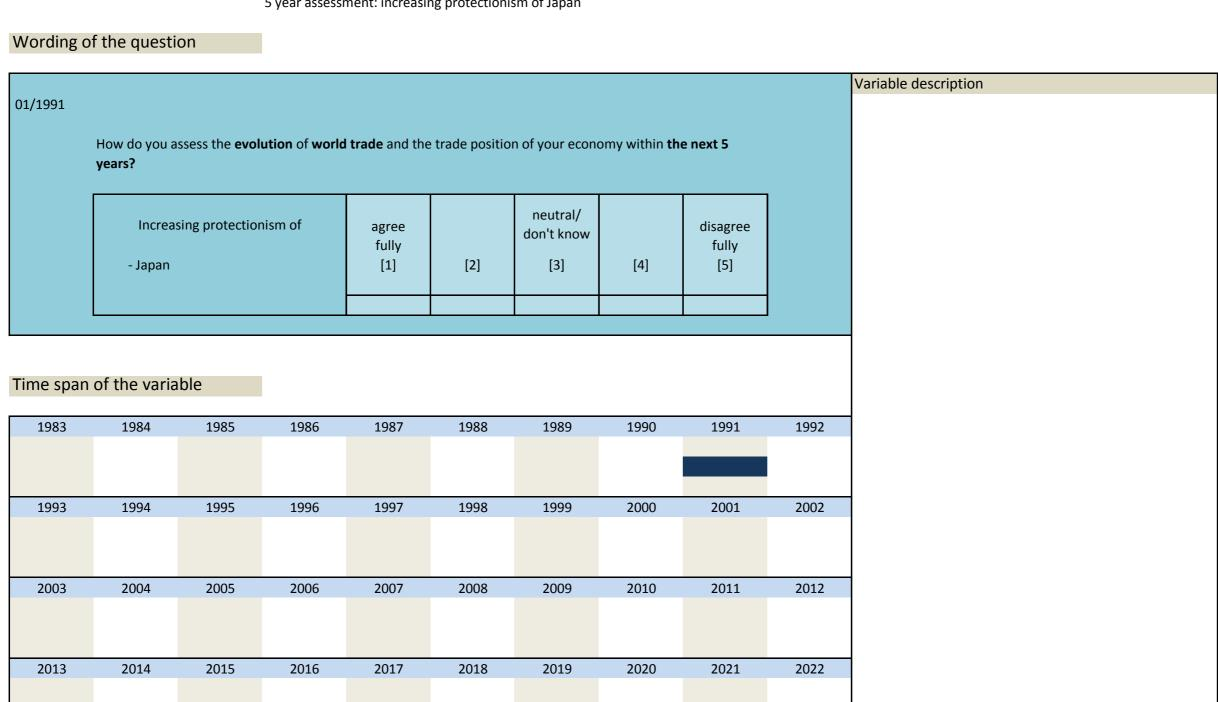
٧r.	Name		Label				Survey per	riod		Survey frequency
3.54)	sq_199101	. 1	5 year assessi	nent: high gro	wth of world	trade by fairly	1991			Jan
•		_	open markets			, ,				
Nording	of the questi	on								
or amb	or the questi	011								
04 /4 004										Variable description
01/1991										
		ssess the evo	lution of world	trade and the	trade positio	n of your econd	omy within th	e next 5		
	years?									
						neutral/				
	High gro	owth of world	trade by	agree fully		don't know		disagree fully		
		rly open marl		[1]	[2]	[3]	[4]	[5]		
Time spai	n of the varia	ible								
1983	1984	1985	1986	1987	1988	1989	1990	1991	1992	
1000	4004	400=	1005	100=	1000	1000	2000	2004		
1993	1994	1995	1996	1997	1998	1999	2000	2001	2002	
2003	2004	2005	2006	2007	2008	2009	2010	2011	2012	
2003	2004	2003	2000	2007	2000	2003	2010	2011	2012	
2013	2014	2015	2016	2017	2018	2019	2020	2021	2022	
										<u> </u>

Nr.	Name	Label				Survey per	iod		Survey frequency
3.55)	sq_199101_2					1991			Jan
		5 year assessr	ment: increasir	ng protectioni	sm of USA				
Wording	of the question								
									Variable description
01/1991									
	How do you assess the ev	olution of world	I trade and the	trade positio	n of your econo	omy within th	e next 5		
	years?				·	·			
	Increasing protecti	onism of	agree		neutral/ don't know		disagree		
	- the USA		fully [1]	[2]	[3]	[4]	fully [5]		
Time spar	n of the variable								
1983	1984 1985	1986	1987	1988	1989	1990	1991	1992	
2555	2505								

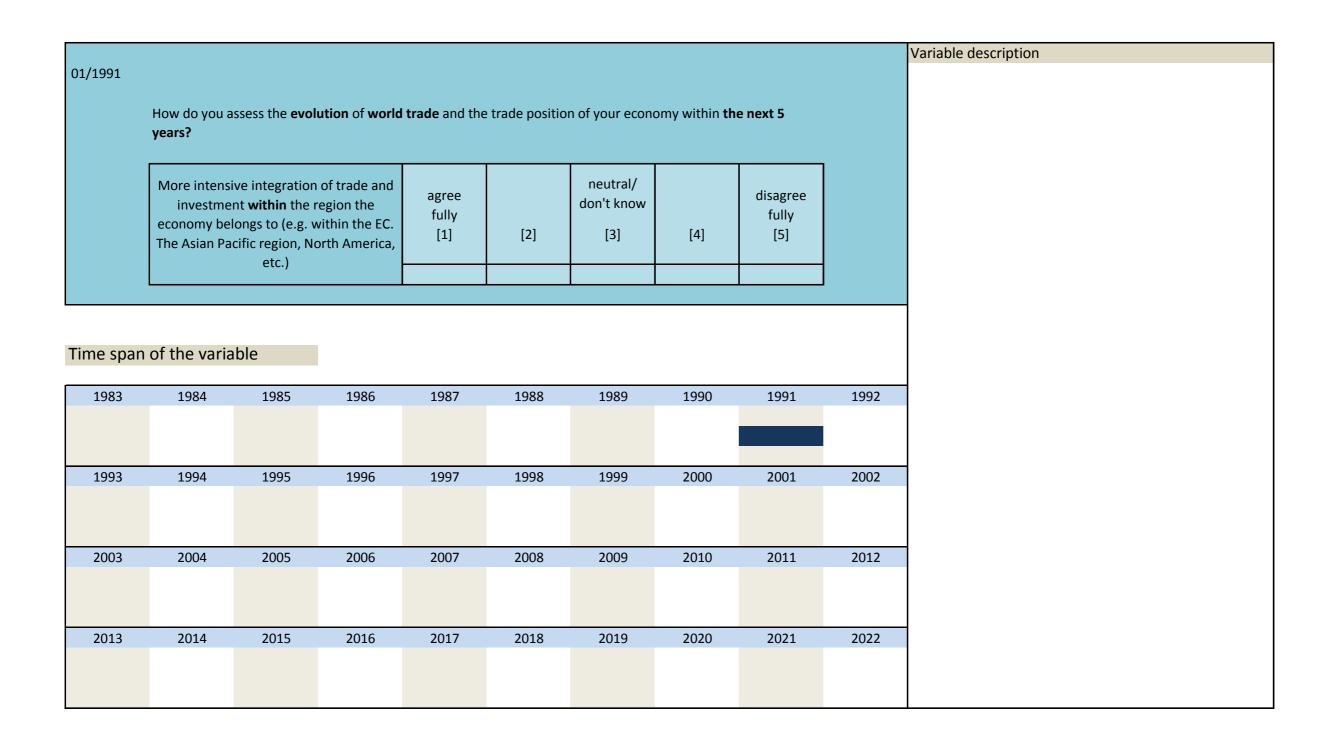
	1993	1994	1995	1996	1997	1998	1999	2000	2001	2002
L										
	2003	2004	2005	2006	2007	2008	2009	2010	2011	2012
ı,										
	2013	2014	2015	2016	2017	2018	2019	2020	2021	2022

Name		Label				Survey per	riod		Survey frequency
				ng protectioni	sm of	1991			Jan
									Variable description
How do you a years?	ssess the evo	lution of world	I trade and the	trade positio	n of your econ	omy within th	e next 5		
			agree fully [1]	[2]	neutral/ don't know [3]	[4]	disagree fully [5]		
1984	1985	1986	1987	1988	1989	1990	1991	1992	
1994	1995	1996	1997	1998	1999	2000	2001	2002	
2004	2005	2006	2007	2008	2009	2010	2011	2012	
2014	2015	2016	2017	2018	2019	2020	2021	2022	
	How do you a years? Increase - the Eur of the varia 1984	Increasing protection - the European comm of the variable 1984 1985 1994 1995 2004 2005	How do you assess the evolution of world years? Increasing protectionism of - the European community of the variable 1984 1985 1986 1994 1995 1996 2004 2005 2006	The question How do you assess the evolution of world trade and the years? Increasing protectionism of fully [1] of the variable 1984 1985 1986 1987 1994 1995 1996 1997 2004 2005 2006 2007	Furopean community If the question How do you assess the evolution of world trade and the trade position years? Increasing protectionism of agree fully [1] [2] Of the European community [1] [2] Of the variable 1984 1985 1986 1987 1988 1994 1995 1996 1997 1998 2004 2005 2006 2007 2008	How do you assess the evolution of world trade and the trade position of your econyears?	How do you assess the evolution of world trade and the trade position of your economy within the years?	How do you assess the evolution of world trade and the trade position of your economy within the next 5 years?	How do you assess the evolution of world trade and the trade position of your economy within the next 5 years?

Nr.	Name	Label	Survey period	Survey frequency
3.57)	sq_199101_4		1991	Jan
		5 year assessment: increasing protectionism of Japan		



Nr.	Name		Label				Survey per	riod		Survey frequency
3.58)	sq_199101	L_5	5 year assessment: increasing protectionism of this region				1991			Jan
Wording o	of the questi	on								
01/1991										Variable description
	How do you a	assess the evo	lution of world	trade and the	e trade positio	n of your econ	omy within th	e next 5		
	Increa:	sing protectio	nism of	agree fully [1]	[2]	neutral/ don't know [3]	[4]	disagree fully [5]		
	tills i Cg	51011		[+]	[2]	[3]	[+]	[3]		
Time span	of the varia	able	1							
1983	1984	1985	1986	1987	1988	1989	1990	1991	1992	
1993	1994	1995	1996	1997	1998	1999	2000	2001	2002	
2003	2004	2005	2006	2007	2008	2009	2010	2011	2012	
2013	2014	2015	2016	2017	2018	2019	2020	2021	2022	
										Current fraguency
Nr.	Name		Label				Survey per	riod		Survey frequency
		6						riod		
N r. 3.59)	Name sq_199101	L_6	5 year assessn protectionism		e impact due t	0	Survey per 1991	riod		Jan
3.59)			5 year assessr		e impact due t	o		riod		Jan
3.59)	sq_199101		5 year assessr		e impact due t	0		riod		
3.59) Wording o	sq_199101 of the questi	ion	5 year assessr				1991			Jan
3.59) Wording o	sq_199101 of the questi How do you a years?	on assess the evo	5 year assessn protectionism	trade and the			1991	e next 5		Jan
3.59) Wording o	sq_199101 of the questi How do you a years? The trade pe will be negat measures of bilateral tr	erformance of	5 year assessn protectionism lution of world this economy by protective partners like ints, manage			n of your econ	1991			Jan
3.59) Wording o	sq_199101 of the questi How do you a years? The trade pe will be negat measures of bilateral tr	erformance of cively affected f your trading ade agreemen	5 year assessn protectionism lution of world this economy by protective partners like ints, manage	trade and the	e trade positio	n of your econ neutral/ don't know	1991	disagree		Jan
3.59) Wording of the control of the	sq_199101 of the questi How do you a years? The trade pe will be negat measures of bilateral tr	erformance of cively affected f your trading ade agreement or reciprocitions.	5 year assessn protectionism lution of world this economy by protective partners like ints, manage	trade and the agree fully	e trade positio	n of your econ neutral/ don't know	1991	disagree		Jan
3.59) Wording of the control of the	sq_199101 of the questi How do you a years? The trade pe will be negat measures of bilateral trade	erformance of cively affected f your trading ade agreement or reciprocitions.	5 year assessn protectionism lution of world this economy by protective partners like ints, manage	trade and the agree fully	e trade positio	n of your econ neutral/ don't know	1991	disagree		Jan
3.59) Wording of 01/1991 Time span 1983	sq_199101 of the questi How do you a years? The trade pe will be negat measures of bilateral trade of the varia	erformance of cively affected fyour trading ade agreement or reciprocited able	5 year assessing protectionism for the protection of world this economy by protective partners like hats, manage youles	agree fully [1]	e trade positio	n of your econ neutral/ don't know [3]	1991 [4]	disagree fully [5]	1992	Jan
3.59) Wording of the original	sq_199101 of the questi How do you a years? The trade pe will be negat measures of bilateral trade	erformance of tively affected fyour trading ade agreement or reciprocite	5 year assessment of this economy by protective partners like ints, manage y rules	agree fully [1]	e trade positio	n of your econ neutral/ don't know [3]	1991 omy within th	disagree fully [5]		Jan
3.59) Wording of 01/1991 Time span 1983	sq_199101 of the questi How do you a years? The trade pe will be negat measures of bilateral trade of the varia	erformance of cively affected fyour trading ade agreement or reciprocited able	5 year assessing protectionism for the protection of world this economy by protective partners like hats, manage youles	agree fully [1]	e trade positio	n of your econ neutral/ don't know [3]	1991 [4]	disagree fully [5]	1992	Jan
3.59) Wording of 01/1991 Time span 1983	sq_199101 of the questi How do you a years? The trade pe will be negat measures of bilateral trade of the variation 1984	erformance of cively affected agreement or reciprocitions. 1985	S year assess protectionism protectionism lution of world this economy by protective partners likents, manage y rules	agree fully [1]	[2] 1988	neutral/don't know [3] 1989	1991 [4] 1990	disagree fully [5]	1992	Jan
3.59) Wording of 01/1991 Time span 1983	sq_199101 of the questi How do you a years? The trade pe will be negat measures of bilateral trade of the variation 1984	erformance of cively affected agreement or reciprocitions. 1985	S year assess protectionism protectionism lution of world this economy by protective partners likents, manage y rules	agree fully [1]	[2] 1988	neutral/don't know [3] 1989	1991 [4] 1990	disagree fully [5]	1992	Jan
3.59) Wording of 01/1991 Time span 1983 1993	sq_199101 of the questi How do you a years? The trade pe will be negat measures of bilateral trade of the variation 1984 1994	erformance of cively affected f your trading ade agreement or reciprocition 1985 1995	S year assess protectionism protectionism protectionism world this economy by protective partners like hts, manage y rules 1986 1996 2006	agree fully [1] 1987 2007	1988 1998	n of your econ neutral/ don't know [3] 1989 1999	1991 [4] 1990 2000	disagree fully [5] 1991 2001	2002	Jan
3.59) Wording of 01/1991 Time span 1983 1993	sq_199101 of the questi How do you a years? The trade pe will be negat measures of bilateral trade of the variation 1984 1994	erformance of cively affected f your trading ade agreement or reciprocition 1985 1995	S year assess protectionism protectionism protectionism world this economy by protective partners like hts, manage y rules 1986 1996 2006	agree fully [1] 1987 2007	1988 1998	n of your econ neutral/ don't know [3] 1989 1999	1991 [4] 1990 2000	disagree fully [5] 1991 2001 2011	2002	Jan
3.59) Wording of 01/1991 Time span 1983 1993 2003	sq_199101 of the questi How do you a years? The trade pe will be negat measures of bilateral trade of the variation 1984 1994 2004	erformance of cively affected f your trading ade agreemed or reciprocity 1985 1995 2005	lution of world this economy by protective partners like nts, manage y rules 1986 1996 2006 Label	agree fully [1] 1987 1997 2007	[2] 1988 1998 2008	n of your econ neutral/ don't know [3] 1989 1999	1991 [4] 1990 2000 2010 Survey per	disagree fully [5] 1991 2001 2011	2002	Variable description



Survey period

Survey frequency

Survey frequency

Nr.

Nr.

Name

Name

Label

Label

	sq_199101	_8	5 year assessn world trade	nent: better in		Jan						
ording/	of the questi	on										
1/1991	How do you a years?	ssess the evo	lution of world	trade and the	trade positio	on of your econd	omy within th	e next 5		Variable descript	ion	
		gration of the elongs to into		agree fully [1]	[2]	neutral/ don't know [3]	[4]	disagree fully [5]				
me spa	n of the varia									-		
	n of the varia		1986	1987	1988	1989	1990	1991	1992			
1983	1984	1985	1986	1987	1988	1989	1990	1991	1992			
			1986	1987	1988	1989	1990 2000	2001	1992			
1983	1984	1985										

3.62)	sq_199101_9	5 year assessment: emerge	nce of tri-pola	r world	1991		Jan
Wording	of the question						
01/1991	How do you assess the evolu years?	ution of world trade and the	e trade positio	n of your econ	omy within th o	e next 5	Variable description
	An emergence of a tri-polar Europe, North America and characterized by increasing each bloc but growing pro	Asia/Japan fully trade within tectionism	[2]	neutral/ don't know [3]	[4]	disagree fully [5]	

Survey period

									
L									
ime span (of the varia	ible							
1983	1984	1985	1986	1987	1988	1989	1990	1991	1992
1983	1984	1985	1980	1987	1988	1989	1990	1991	1992
1993	1994	1995	1996	1997	1998	1999	2000	2001	2002
2003	2004	2005	2006	2007	2008	2009	2010	2011	2012
2013	2014	2015	2016	2017	2010	2010	2020	2021	2022
2013	2014	2015	2016	2017	2018	2019	2020	2021	2022

Nr.	Name		Label				Survey peri	iod		Survey frequency
3.63)	sq_199204	_1 6	European curi	rency facilitate	es capital mov	ements	1992			Apr
Wording o	of the questi	on								
04/1992										Variable description
04/1992	How do you a	ssess possible e	effects of the	introduction o	f a common E	uropean Curre	ncy?			
	a) It will fac	ilitate capital m	novements	Agree strongly [1]	Agree partially [2]	do not agree [3]	don't know [4]			
	n of the varia									
1983	1984	1985	1986	1987	1988	1989	1990	1991	1992	
1993	1994	1995	1996	1997	1998	1999	2000	2001	2002	
2003	2004	2005	2006	2007	2008	2009	2010	2011	2012	
2013	2014	2015	2016	2017	2018	2019	2020	2021	2022	
Nr.	Name		Label				Survey peri	iod		Survey frequency

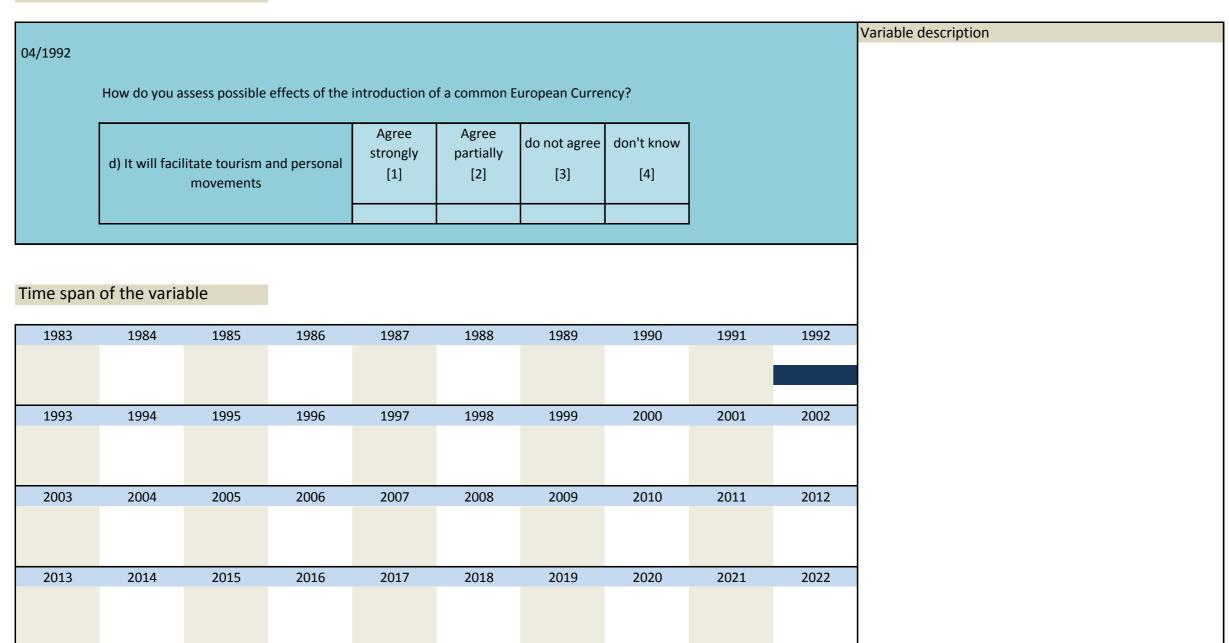
3.64)	sq_199204	2					1992			Apr
,		_	European curi	rency reduces	relative impor		_			•
Wording o	of the questi	on								
										Variable description
04/1992										
	How do you a	ssess possible	effects of the	introduction o	f a common E	uropean Curre	ncy?			
				Agree	Agree	do not agree	don't know			
		uce the relative of the US-Dolla		strongly [1]	partially [2]	[3]	[4]			
Time span	of the varia	ible								
1983	1984	1985	1986	1987	1988	1989	1990	1991	1992	
2500	250 .	2555		2001	2555	2000		2002	2002	
1993	1994	1995	1996	1997	1998	1999	2000	2001	2002	
2003	2004	2005	2006	2007	2008	2009	2010	2011	2012	

2013 2014 2015 2016 2017 2018 2019 2020 2021 2022										
	2013	2014	2015	2016	2017	2018	2019	2020	2021	2022

Nr.	Name	Label	Survey period	Survey frequency
3.65)	sq 199204 3	European currency facilitates international trade	1992	Apr

04/1992									
	How do you a	ssess possible	effects of the	introduction o	f a common E	uropean Curre	ncy?		
	c) It will fac	cilitate internat	tional trade	Agree strongly [1]	Agree partially [2]	do not agree [3]	don't know [4]		
Time span	of the varia	1985	1986	1987	1988	1989	1990	1991	1992
1983	1984	1985	1986	1987	1988	1989	1990	1991	1992
1993	1994	1995	1996	1997	1998	1999	2000	2001	2002
2003	2004	2005	2006	2007	2008	2009	2010	2011	2012
2013	2014	2015	2016	2017	2018	2019	2020	2021	2022

Nr.	Name	Label	Survey period	Survey frequency
3.66)	sq_199204_4	European currency facilitates tourism and personal	1992	Apr
		movement		



Nr.	Name	Label	Survey period	Survey frequency
3.67)	sq_199204_5	European currency has other effects	1992	Apr

04/1992	How do you a	issess possible	effects of the	introduction o	f a common E	uropean Curre	ncy?			Variable description
		mportant effec		Agree strongly [1]	Agree partially [2]	do not agree	don't know [4]			
ime spa	n of the varia	able								
1983	1984	1985	1986	1987	1988	1989	1990	1991	1992	
1993	1994	1995	1996	1997	1998	1999	2000	2001	2002	
2003	2004	2005	2006	2007	2008	2009	2010	2011	2012	
2013	2014	2015	2016	2017	2018	2019	2020	2021	2022	

	Name		Label				Survey per	iod		Survey frequency
)	sq_199204	_6	EMU will stim	ulate trade			1992			Apr
rding o	of the questic	on								
. 0										
1002										Variable description
1992										
	Which effects	will EMU have	e on world trac	le?						
					Agree	do not agree				
		a) It will stin	nulate trade		[1]	[2]				
ne spar	n of the varia	ble								
1983	1984									
_505		1985	1986	1987	1988	1989	1990	1991	1992	
	1301	1985	1986	1987	1988	1989	1990	1991	1992	
	1301	1985	1986	1987	1988	1989	1990	1991	1992	
1993									1992	
1993	1994	1985	1986 1996	1987	1988	1989	1990	1991 2001		
1993										
	1994	1995	1996	1997	1998	1999	2000	2001		
1993									2002	
	1994	1995	1996	1997	1998	1999	2000	2001	2002	
	1994	1995 2005	1996 2006	1997 2007	1998	1999 2009	2000	2001	2002	
2003	1994	1995	1996	1997	1998	1999	2000	2001	2002	

04/1992	s or the question			Variable description	
	g of the question				
3.69)	sq_199204_7	EMU will lead to more protectionism	1992	Apr	

Survey period

Survey frequency

Label

Nr.

Name

Time span	of the varia	ible							
1983	1984	1985	1986	1987	1988	1989	1990	1991	1992
1993	1994	1995	1996	1997	1998	1999	2000	2001	2002
2003	2004	2005	2006	2007	2008	2009	2010	2011	2012
2013	2014	2015	2016	2017	2018	2019	2020	2021	2022

Label

3.70)	sq_19920)4 8 E	EMU will stimulate world trade	1992	Apr
0.70,	0400				, . I P.
W/O	rding of the ques	tion			
VVO	raing of the ques	tion			

Survey period

Survey frequency

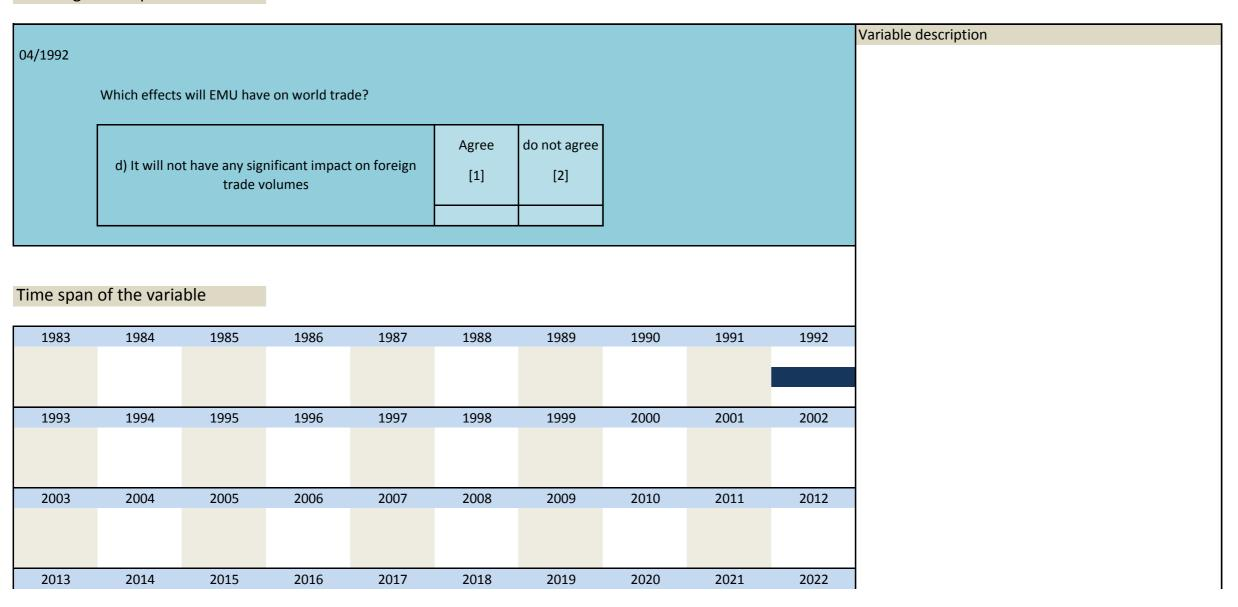
04/1992										Variable description
	Which effects	s will EMU have	e on world trad	de?	Agree	do not agree				
	c) It wi	ll, on balance,	stimulate worl	d trade	[1]	[2]				
	of the varia									
1983	1984	1985	1986	1987	1988	1989	1990	1991	1992	
1993	1994	1995	1996	1997	1998	1999	2000	2001	2002	
2003	2004	2005	2006	2007	2008	2009	2010	2011	2012	
2003	2004	2003	2000	2007	2000	2003	2010	2011	2012	
2012	2014	2015	2016	2017	2018	2019	2020	2021	2022	
2013										I.

Nr.	Name	Label	Survey period	Survey frequency	
3.71)	sq_199204_9	EMU will not impact foreign trade volumes	1992	Apr	

Wording of the question

Nr.

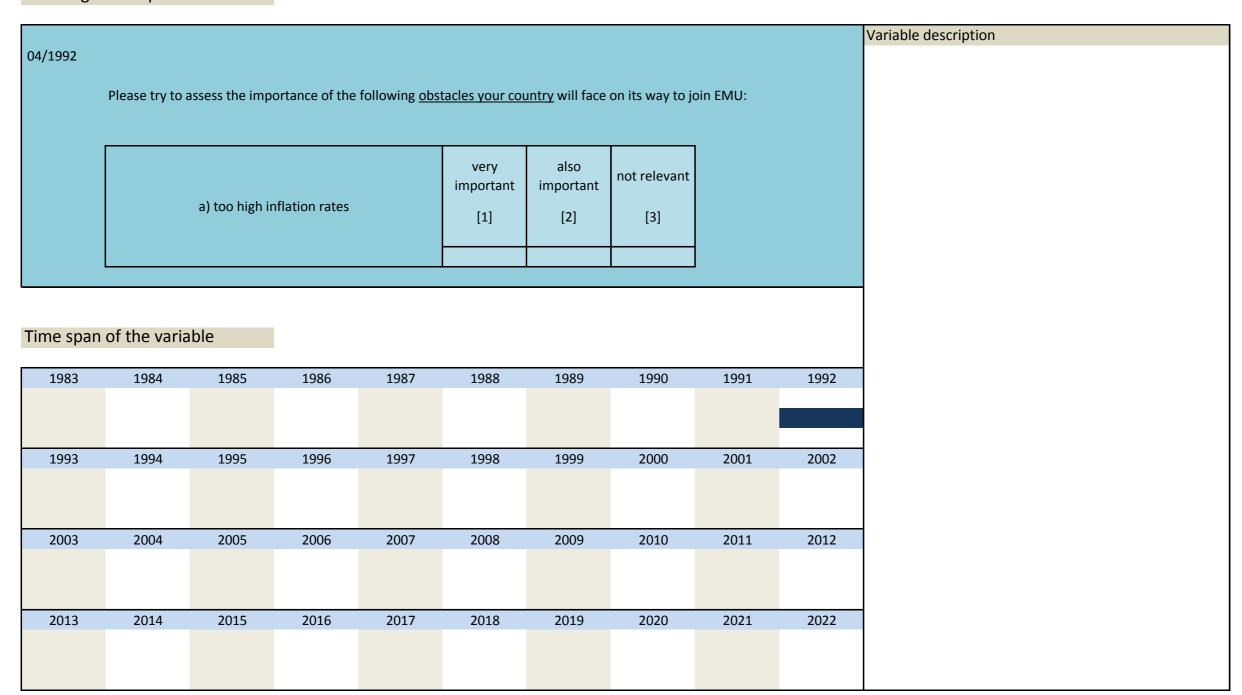
Name



Nr.	Name	Label	Survey period	Survey frequency	
3 72)	sa 199204 10	impact Maastricht convention 10 years	1992	Anr	

1992										Variable description
ı	Please try to the next 10 y	assess the over ears:	all impact the	• Maastricht co	nvention will h	nave on the eco	onomy of you	country over		
		very positive	positive	neutral/ don't know	negative	very negative				
		[1]	[2]	[3]	[4]	[5]				
span o	of the varia	1985	1986	1987	1988	1989	1990	1991	1992	
993	1994	1995	1996	1997	1998	1999	2000	2001	2002	
003	2004	2005	2006	2007	2008	2009	2010	2011	2012	

Nr.	Name	Label	Survey period	Survey frequency	
3.73)	sq_199204_11	obstacles to EMU: inflation rates	1992	Apr	

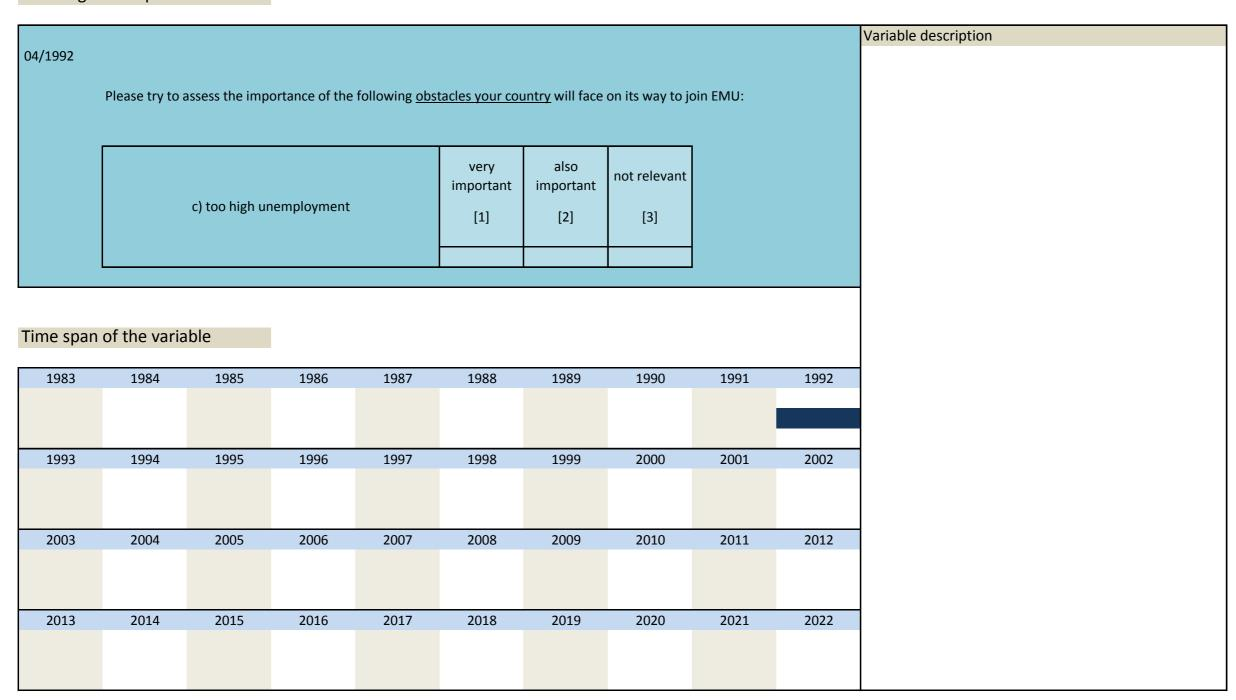


Nr.	Name	Label	Survey period	Survey frequency
2.74)	aa 100204 12	Libertal Company of the Company of t	1002	Ann
3.74)	sq_199204_12	obstacles to EMU: budget deficit	1992	Apr

										Variable description
04/1992										
	Please try to	assess the imp	ortance of the	following obs	tacles your cou	untry will face	on its way to j	oin EMU:		
					ı	<u> </u>	1	İ		
					very	also				
					important	important	not relevant			
		b) too high b	oudget deficit		[4]	[2]	[2]			
					[1]	[2]	[3]			
Time snan	of the varia	ahle	1							
Time span	i or the varie									
1983	1984	1985	1986	1987	1988	1989	1990	1991	1992	
1993	1994	1995	1996	1997	1998	1999	2000	2001	2002	
2003	2004	2005	2006	2007	2008	2009	2010	2011	2012	
2013	2014	2015	2016	2017	2018	2019	2020	2021	2022	

Nr.	Name	Label	Survey period	Survey frequency	
3.75)	sq 199204 13	obstacles to EMU: high unemployment	1992	Apr	

Wording of the question



Nr.	Name	Label	Survey period	Survey frequency
3.76)	sq_199204_14	obstacles to EMU: income level	1992	Apr

						Variable description
04/1992						
	Please try to assess the importance of the following obst	acles vour cou	ıntry will face	on its way to id	in EMU:	
	<u> </u>			· · · · , · · ,		
		very	also	not relevant		
	d) too low income level	important	important			

		uj too low li	icome ievei		[1]	[2]	[3]		
								J	
Time span	of the varia	able							
1983	1984	1985	1986	1987	1988	1989	1990	1991	1992
1993	1994	1995	1996	1997	1998	1999	2000	2001	2002
2003	2004	2005	2006	2007	2008	2009	2010	2011	2012
2013	2014	2015	2016	2017	2018	2019	2020	2021	2022

Survey period

Label

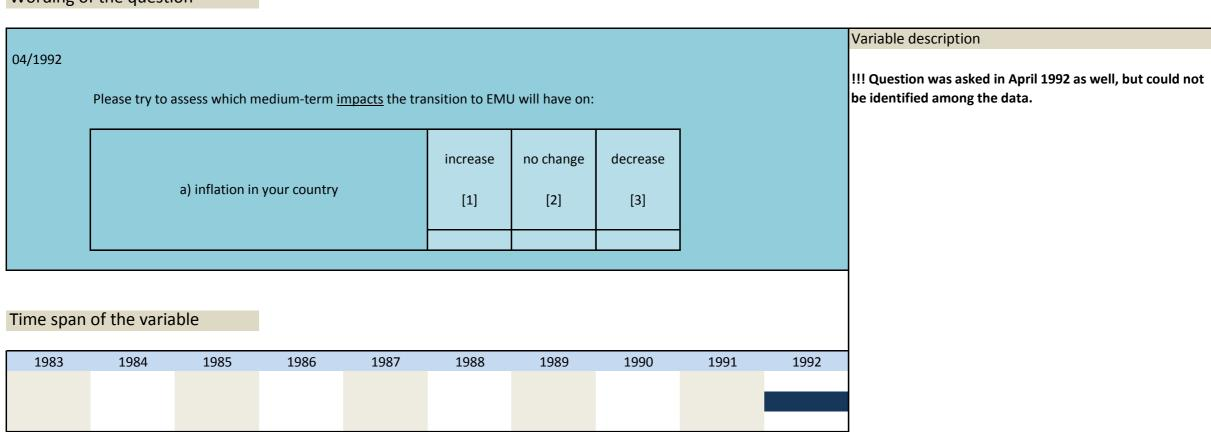
Nr.

Name

Survey frequency

ording c	of the questi	on	I							
	n the questi	011								Variable description
/1992	Please try to a	assess the imp	ortance of the	following <u>obst</u>	tacles your cou	untry will face	on its way to jo	oin EMU:		!!! Question was asked in April 1992 as well, but cou be identified among the data.
		e) too high ir	nflation rates		very important [1]	also important [2]	not relevant			
ne span	of the varia	ible								
	of the varia	1985	1986	1987	1988	1989	1990	1991	1992	
ne span 1983 1993			1986	1987	1988	1989	2000	1991	1992	
1983	1984	1985								

Nr.	Name	Label	Survey period	Survey frequency
3.77)	sq_199204_15	EMU impact: inflation	1992	Apr



1993	1994	1995	1996	1997	1998	1999	2000	2001	2002
2000	2004	200=	2000		2000	2000	2010	2011	2012
2003	2004	2005	2006	2007	2008	2009	2010	2011	2012
2013	2014	2015	2016	2017	2018	2019	2020	2021	2022

Label

Nr.

Name

.78)	sq_199204	1_16	EMU impact:	trade with EC	members		1992			Apr
Wording (of the questi	ion	l							
										Variable description
04/1992	Please try to a	assess which n	nedium-term <u>i</u>	mpacts the tra	nsition to EM	J will have on:				!!! Question was asked in April 1992 as well, but could be identified among the data.
	h) Trodo o	f	ith ath an FC	· ma amaha ma	increase	no change	decrease			
	b) Trade o	of your country	with other EC	-members	[1]	[2]	[3]			
	n of the varia									
ime spar	n of the varia	able 1985	1986	1987	1988	1989	1990	1991	1992	
			1986	1987	1988	1989	1990	1991	1992	
			1986	1987	1988	1989	1990	1991	1992	
1983	1984	1985								

Survey period

Survey frequency

Nr.	Name	Label	Survey period	Survey frequency	
3.79)	sq_199204_17	EMU impact: trade with non-EC countries	1992	Apr	

2020

2021

2022

2019

Wording of the question

2014

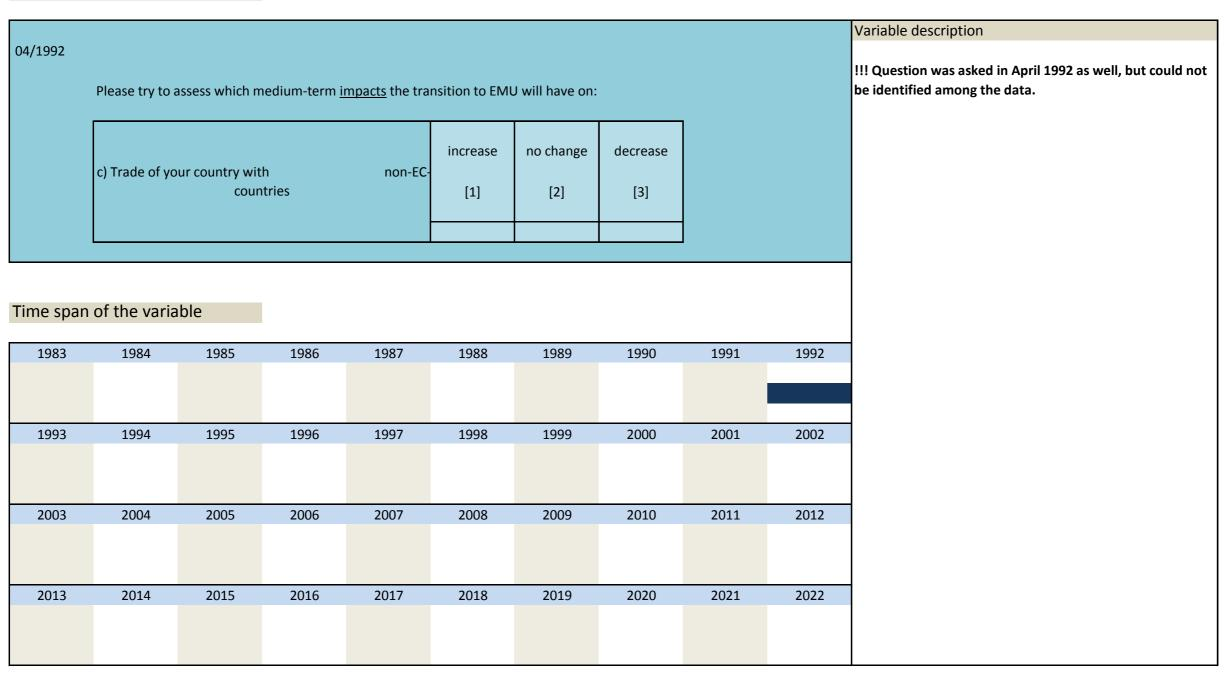
2015

2016

2017

2018

2013



>	400307	10					1002			A varia
3.80)	sq_199204	_18	EMU impact:	foreign ivestm	ient		1992			Apr
Wording o	of the questi	on								
										Variable description
04/1992	Please try to	assess which m	iedium-term <u>ii</u>	mpacts the tra	nsition to EMU	J will have on:				!!! Question was asked in April 1992 as well, but could not be identified among the data.
					increase	no change	decrease			
	d) Fo	oreign investm	ent in your cou	untry	[1]	[2]	[3]			
	of the varia									
1983	1984	1985	1986	1987	1988	1989	1990	1991	1992	
1993	1994	1995	1996	1997	1998	1999	2000	2001	2002	
2003	2004	2005	2006	2007	2008	2009	2010	2011	2012	
2013	2014	2015	2016	2017	2018	2019	2020	2021	2022	

Survey period

Survey frequency

Survey frequency

Label

Nr.

Name

Name

Nr.

Label

81)	sq_199204	1_19	EMU impact:	economic gro	wth		1992		Apr	
ording (of the questi	ion								
/1992										Variable description
	Please try to a	assess which m	nedium-term <u>i</u>	mpacts the tra	nsition to EMU	J will have on:				!!! Question was asked in April 1992 as well, but could be identified among the data.
					increase	no change	decrease			
	e) E	Economic grow	th of your cou	ntry	[1]	[2]	[3]			
ne spar	n of the varia	1.1								
1983	1984	1985	1986	1987	1988	1989	1990	1991	1992	
1983			1986	1987	1988	1989	1990	1991	1992	
			1986 1996	1987	1988	1989	1990 2000	2001	2002	
1993	1984	1985								
1983 1993 2003	1984	1985 1995	1996	1997	1998	1999	2000	2001	2002	

Survey period

Nr.	Name	Label	Survey period	Survey frequency
3.82)	sq_199804_1	Asian crisis impact: domestic price competition	1998	Apr
Wording o	of the question			
	·			<u>, </u>
				Variable description
04/1998				
	How do you assess the imp	portance of the following impacts that the economy of yo	our country might be	

	Intensified	price competi mar		n the home	very important [1]	important [2]	not so important [3]		
me span	of the varia	1985	1986	1987	1988	1989	1990	1991	1992
1993	1994	1995	1996	1997	1998	1999	2000	2001	2002
2003	2004	2005	2006	2007	2008	2009	2010	2011	2012
2013	2014	2015	2016	2017	2018	2019	2020	2021	2022

Label

Nr.

Name

Nr.	Name		Label				Survey peri	iod		Survey frequency
3.83)	sq_199804		Asian crisis im	ipact: export r	narket price co		1998			Apr
Wording	of the question	on								
04/1998	How do you as confronted wi			following impa	acts that the ed	conomy of you	ır country migl	nt be		Variable description
	Intensifie	d price compe mar		in export	very important [1]	important	not so important [3]			
	n of the varia									
1983	1984	1985	1986	1987	1988	1989	1990	1991	1992	
1993	1994	1995	1996	1997	1998	1999	2000	2001	2002	
2003	2004	2005	2006	2007	2008	2009	2010	2011	2012	
2013	2014	2015	2016	2017	2018	2019	2020	2021	2022	

3.84)	sq_199804_3	Asian crisis impact: reduced	domestic pro		1998		Apr
Wording o	of the question						
04/1998							Variable description
	How do you assess the impo confronted with due to the	ortance of the following impa Asian crisis?	acts that the ed	conomy of you	ır country mig	ht be	
	Reduced profit margins ma	- in the home rket	very important [1]	important	not so important [3]		

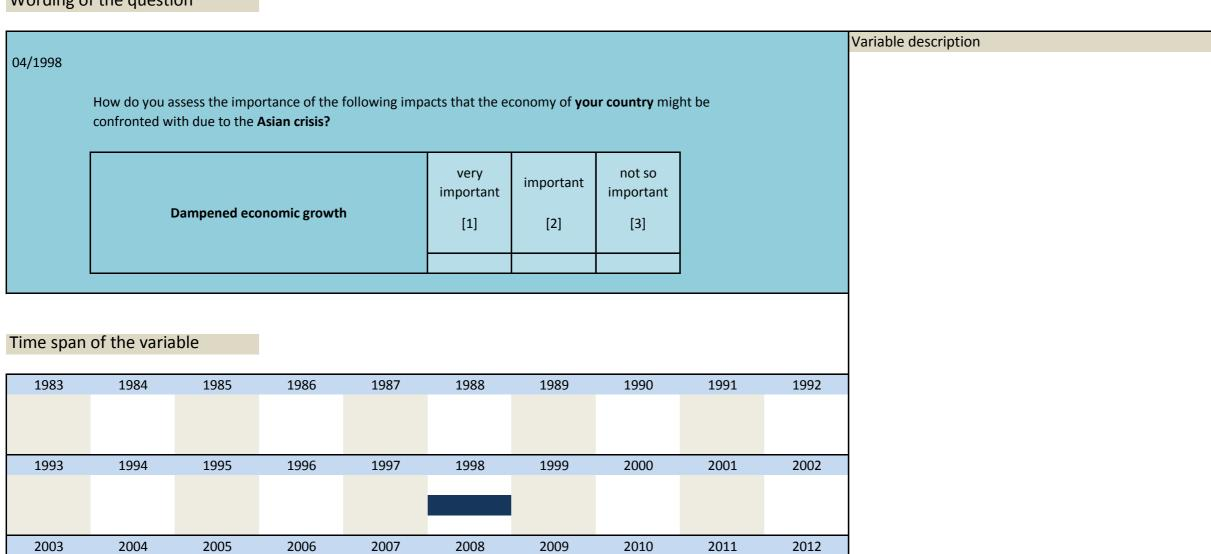
Survey period

Survey frequency

Time	e span	of the varia	ible							
1	983	1984	1985	1986	1987	1988	1989	1990	1991	1992
1	993	1994	1995	1996	1997	1998	1999	2000	2001	2002
2	003	2004	2005	2006	2007	2008	2009	2010	2011	2012
2	013	2014	2015	2016	2017	2018	2019	2020	2021	2022

N	lr.	Name		Label				Survey per	iod		Survey frequency
3.	85)	sq_199804		Asian crisis in markets	npact: reduced	d profit margins in export 1998					Apr
V	Vording of	f the questic	on								
	4/1998										Variable description
		How do you as confronted wi			following impa	acts that the ed	conomy of yo u	ur country mig	ht be		
		Reduced _l	orofit margin : mai	s - kets	in export	very important [1]	important	not so important [3]			
T	ime span	of the varia	ble								
	1983	1984	1985	1986	1987	1988	1989	1990	1991	1992	
	1993	1994	1995	1996	1997	1998	1999	2000	2001	2002	
	2003	2004	2005	2006	2007	2008	2009	2010	2011	2012	
	2013	2014	2015	2016	2017	2018	2019	2020	2021	2022	

Nr.	Name	Label	Survey period	Survey frequency	
3.86)	sq_199804_5	Asian crisis impact: dampened economic growth	1998	Apr	

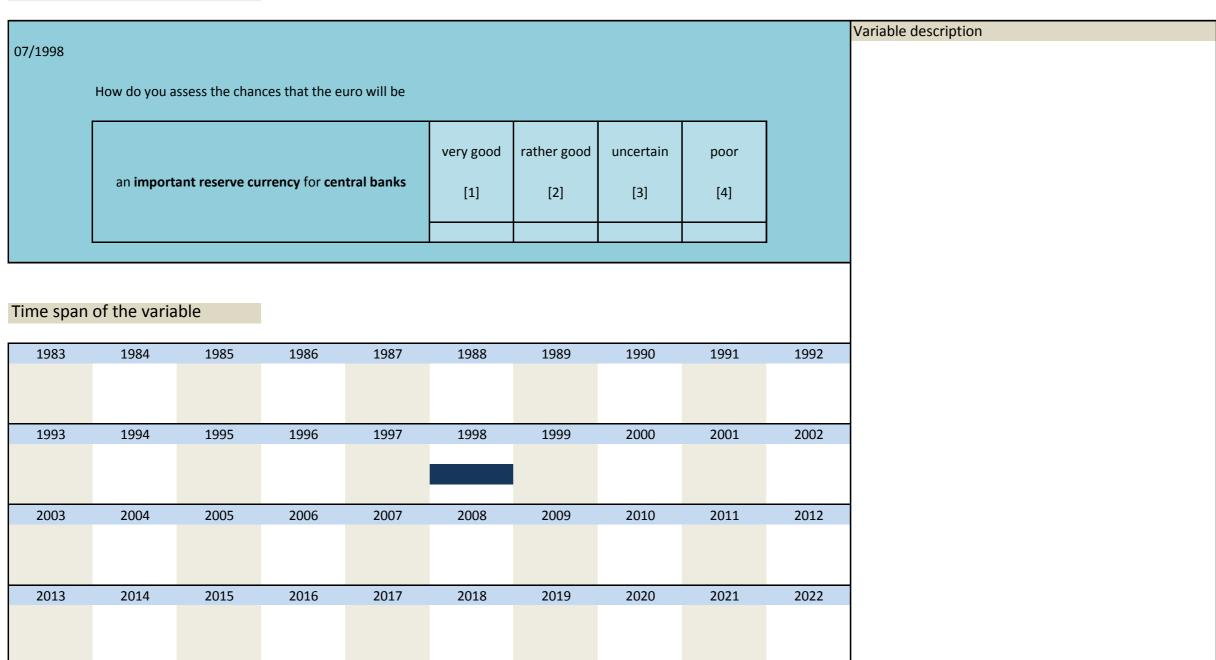


2013 2014 2015 2016 2017 2018 2019 2020 2021 2022										
	2013	2014	2015	2016	2017	2018	2019	2020	2021	2022

Nr.	Name	Label	Survey period	Survey frequency
3.87)	sq_199804_6	expected gdp growth without asian crisis	1998	Apr

04/1998	What growth	in GDP would	you have expe	ected in 1998 v	without the As	ian crisis?				Variable description
Time span	of the varia	ble 1985	1986	1987	1988	1989	1990	1991	1992	
1303	1904	1983	1980	1907	1986	1909	1990	1991	1332	
1993	1994	1995	1996	1997	1998	1999	2000	2001	2002	
2003	2004	2005	2006	2007	2008	2009	2010	2011	2012	
2013	2014	2015	2016	2017	2018	2019	2020	2021	2022	

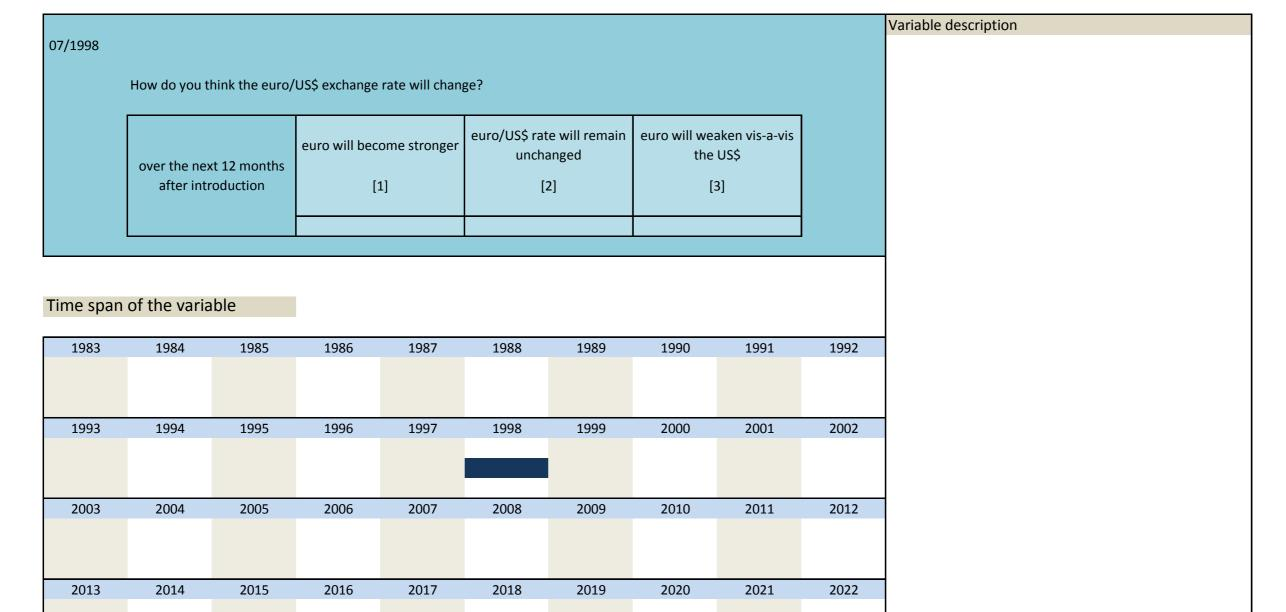
Nr.	Name	Label	Survey period	Survey frequency
		_		
3.88)	sq_199807_1	chances euro is important reserve currency for central	1998	Jul
		hanks		



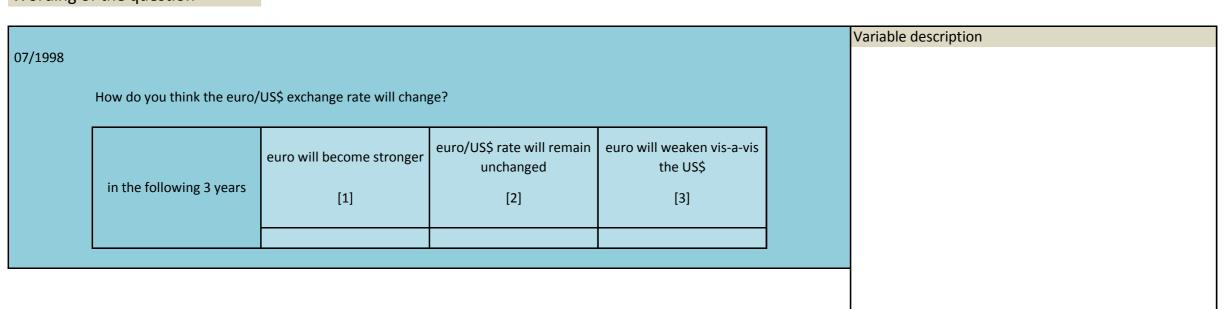
Nr.	Name	Label	Survey period	Survey frequency
3.89)	sq_199807_2	chances euro is important transaction medium for	1998	Jul
		private investors		
Wording	of the question			
				Variable description

07/1998	How do you	second the share	cos that the	uro will bo					
	now do you a	issess the chan	ces that the e	uro WIII be					
	an impo i	rtant transacti	on medium fo	or private	very good	rather good	uncertain	poor	
		inves	stors		[1]	[2]	[3]	[4]	
Time snan	of the varia	ahle							
1983	1984	1985	1986	1987	1988	1989	1990	1991	1992
1363	1304	1903	1980	1307	1386	1909	1990	1991	1992
1993	1994	1995	1996	1997	1998	1999	2000	2001	2002
2003	2004	2005	2006	2007	2008	2009	2010	2011	2012
2013	2014	2015	2016	2017	2018	2019	2020	2021	2022

Nr.	Name	Label	Survey period	Survey frequency
0.00)	100007 3		1000	tl
3.90)	sq_199807_3	expected euro/US\$ exchange rate 12 months	1998	Jul
14/ 11				
Wording o	f the question			



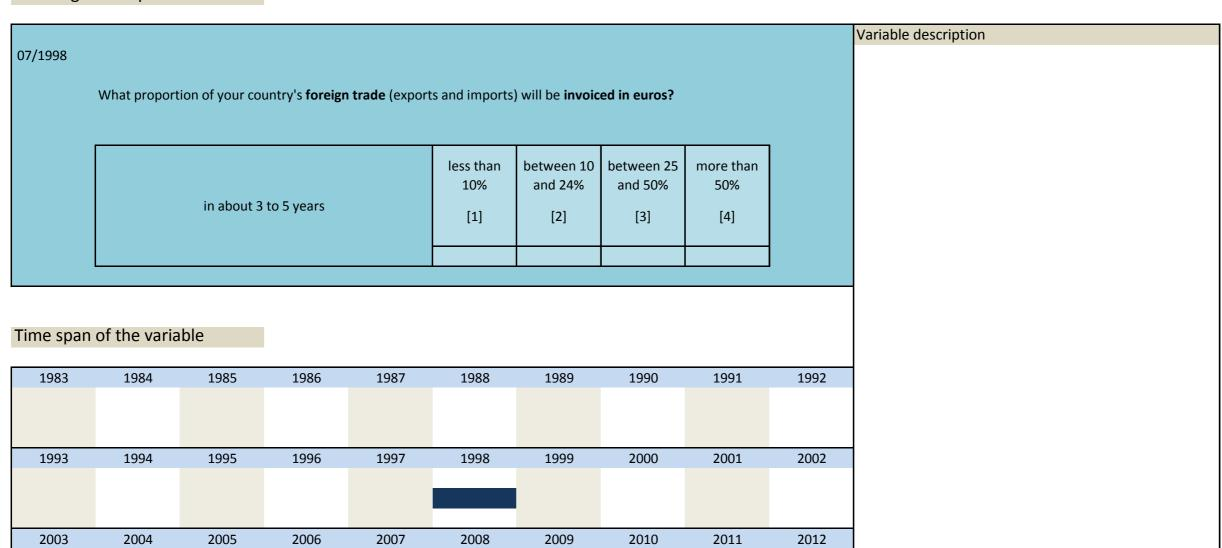
Nr.	Name	Label	Survey period	Survey frequency
3.91)	sq_199807_4	expected euro/US\$ exchange rate 3 years	1998	Jul



Time span	of the varia	ıble							
1983	1984	1985	1986	1987	1988	1989	1990	1991	1992
1993	1994	1995	1996	1997	1998	1999	2000	2001	2002
2003	2004	2005	2006	2007	2008	2009	2010	2011	2012
2013	2014	2015	2016	2017	2018	2019	2020	2021	2022

Nr.	Name		Label				Survey peri	iod		Survey frequency
3.92) Wording o	sq_199807 of the questi		country's fore	ign trade in eu	iros by the en		1998			Jul
07/1998	What proport	ion of your cou	untry's foreign	trade (export	s and imports) will be invoic	ed in euros?		Variable description	
		by the en	d of 1999		less than 10% [1]	between 10 and 24% [2]	between 25 and 50% [3]	more than 50% [4]		
	n of the varia									
1983	1984	1985	1986	1987	1988	1989	1990	1991	1992	
1993	1994	1995	1996	1997	1998	1999	2000	2001	2002	
2003	2004	2005	2006	2007	2008	2009	2010	2011	2012	
2013	2014	2015	2016	2017	2018	2019	2020	2021	2022	

Nr.	Name	Label	Survey period	Survey frequency
3.93)	sq_199807_6	country's foreign trade in euros in 3-5 years	1998	Jul



2013	2014	2015	2016	2017	2018	2019	2020	2021	2022

	Name		Label				Survey per	iod		Survey frequency
3.94)	sq_200204	_1	importance of	f uniform acco	untancy princi	ples	2002			Apr
Wording	of the question	on								
04/2002										Variable description
,			my, how impore					countancy		
			very important	important	unim- portant [3]					
				. ,	,					
Time spa	n of the varia									
		bie								
1983	1984	1985	1986	1987	1988	1989	1990	1991	1992	
1983	1984		1986 1996	1987 1997	1988	1989	1990	1991	1992	
		1985								
		1985								
1993	1994	1985 1995	1996	1997	1998	1999	2000	2001	2002	
1993	1994	1985 1995	1996	1997	1998	1999	2000	2001	2002	
1993 2003	2004	1985 1995 2005	1996 2006	1997 2007	1998 2008	1999 2009	2000	2001	2002	

sq_200204_2 accountancy standards and implementation need to be 2002 more rigorous								Apr		
Wording	of the question	on								
04/2002										Variable description
	Which of the f	ollowing stat	ements most c	losely corresp	onds to your v	iews (please tid	ck appropriate	box):		
			ds and their imp	plementation						
ïme spa	nn of the varia									
ime spa			1986	1987	1988	1989	1990	1991	1992	
	n of the varia	ble		1987	1988	1989	1990	1991	1992	
	n of the varia	ble		1987	1988	1989	1990	1991	1992	
1983	nn of the varial	ble 1985	1986							

Survey period

Survey frequency

Label

Nr.

Name

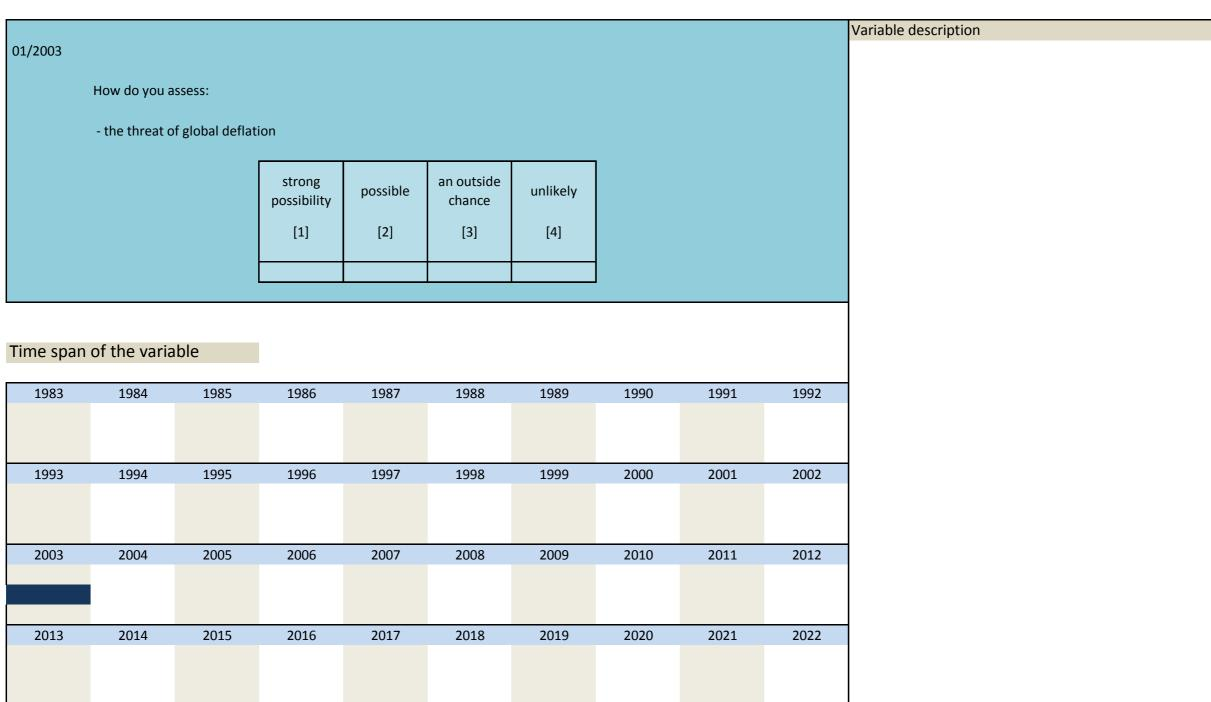
Nr.	Name	Label	Survey period	Survey frequency
	200204 2		2002	
3.96)	sq_200204_3	accountancy standard implementation needs	2002	Apr
		improvement		

										Variable description
04/2002										variable description
	Which of the	following stat	ements most c	losely corresp	onds to your v	iews (please t	ick appropriate	box):		
			lves are satisfaceeds to be imp]				
ime spa	n of the varia	ble								
1983	1984	1985	1986	1987	1988	1989	1990	1991	1992	
1993	1994	1995	1996	1997	1998	1999	2000	2001	2002	
2003	2004	2005	2006	2007	2008	2009	2010	2011	2012	
2013	2014	2015	2016	2017	2018	2019	2020	2021	2022	
lr.	Name		Label				Survey per	iod		Survey frequency
		_								
.97)	sq_200204	_4	not necessary implementati		ountancy stan	dards nor	2002			Apr
Vording	of the questi	on								
										Variable description
)4/2002										
			ements most c		onds to your v	iews (please t	ick appropriate	box):		
		ne standards r	ements most c nor their impler be changed		onds to your v	iews (please t	ick appropriate	box):		
		ne standards r	nor their impler		onds to your v	iews (please t	ick appropriate	box):		
ime spa		ne standards r need to b	nor their impler		onds to your v	iews (please t	ick appropriate	box):		
ime spa	Neither th	ne standards r need to b	nor their impler		onds to your v	iews (please t	ick appropriate	box):	1992	
	Neither the nof the varia	ne standards r need to b	nor their impler be changed	mentation]			1992	
	Neither the nof the varia	ne standards r need to b	nor their impler be changed	mentation]			1992	
1983	Neither the nof the varia	ne standards r need to b ble 1985	nor their impler be changed 1986	mentation	1988	1989	1990	1991		
1983	Neither the nof the varia	ne standards r need to b ble 1985	nor their impler be changed 1986	mentation	1988	1989	1990	1991		
1983	n of the varia	ble 1985	nor their implement the changed 1986	1987 1997	1988	1989	1990	1991	2002	
1983	n of the varia	ble 1985	nor their implement the changed 1986	1987 1997	1988	1989	1990	1991	2002	
1983 1993 2003	n of the varia	ble 1985 2005	1986 1996	1987 1997 2007	1988	1989	2000	2001	2002	
1983 1993 2003	n of the varia	ble 1985 2005	1986 1996	1987 1997 2007	1988	1989	2000	2001	2002	
1983 1993 2003	n of the varia	ble 1985 2005	1986 1996	1987 1997 2007	1988	1989	2000	2001	2002	Survey frequency
1983 1993 2003	n of the varia 1984 1994 2004 Name	ble 1985 2005	1986 1996 2006	1987 1997 2007	1988	1989	1990 2000 2010 2020	2001	2002	
1983 1993 2003	1984 1994 2004	ble 1985 2005	1986 1996 2006 Label	1987 1997 2007	1988	1989 1999 2009	2000	2001	2002	Survey frequency Apr
1983 1993 2003 2013	n of the varia 1984 1994 2004 Name	ble 1985 2005	1986 1996 2006 Label	1987 1997 2007	1988 1998 2008	1989 1999 2009	1990 2000 2010 2020	2001	2002	
1983 1993 2003 2013 Vording	1984 1994 2004 Name sq_200204	ble 1985 2005	1986 1996 2006 Label	1987 1997 2007	1988 1998 2008	1989 1999 2009	1990 2000 2010 2020	2001	2002	
1983 1993 2003 2013	n of the varia 1984 1994 2004 Name sq_200204 of the questi	ble 1985 2005 2015	1986 1996 2006 Label improved fina	1987 1997 2007 2017	1988 1998 2008 2018	1989 1999 2009 2019	1990 2000 2010 2020 Survey per 2002	1991 2001 2011 iod	2002	Apr
1983 1993 2003 2013 Vording	n of the varia 1984 1994 2004 Name sq_200204 of the questi	ble 1985 2005 2015 which of the	1986 1996 2006 Label improved fina	1987 1997 2007 2017	1988 1998 2008 2018	1989 1999 2009 2019	1990 2000 2010 2020 Survey per 2002	1991 2001 2011 iod	2002	Apr
1983 1993 2003 2013 Vording	n of the varia 1984 1994 2004 Name sq_200204 of the questi	ble 1985 2005 2015 which of the	1986 1996 2006 Label improved fina	1987 1997 2007 2017	1988 1998 2008 2018	1989 1999 2009 2019	1990 2000 2010 2020 Survey per 2002	1991 2001 2011 iod	2002	Apr
1983 1993 2003 2013 Ir98) Vording	n of the varia 1984 1994 2004 Name sq_200204 of the questi	ble 1985 2005 2015 which of the Stronger	1986 1996 2006 Label improved fina	1987 1997 2007 2017	1988 1998 2008 2018	1989 1999 2009 2019	1990 2000 2010 2020 Survey per 2002	1991 2001 2011 iod	2002	Apr
1983 1993 2003 2013 Ir98) Vording	n of the varia 1984 1994 2004 Name sq_200204 of the questi	ble 1985 2005 2015 which of the Stronger	1986 1996 2006 Label improved fina	1987 1997 2007 2017	1988 1998 2008 2018	1989 1999 2009 2019	1990 2000 2010 2020 Survey per 2002	1991 2001 2011 iod	2002	Apr

2003	2004	2005	2006	2007	2008	2009	2010	2011	2012
2013	2014	2015	2016	2017	2018	2019	2020	2021	2022

Nr.	Name	Label			Survey per	riod		Survey frequency
3.99)	sq_200204_6	improved fina governance	ncial reporting by st	ronger corporate	2002			Apr
Wording o	of the question							
04/2002	Stronge	ch of the following woul er corporate governanc ncluding disclosure		ffectively to improve	ed financial repo	orting:		Variable description
Time span	of the variable	1985 1986	1987 1	988 1989	1990	1991	1992	
1585	1504	1565	1507	1363	1930	1331	1932	
1993	1994 1	1995 1996	1997 1	998 1999	2000	2001	2002	
2003	2004 2	2005 2006	2007 20	2009	2010	2011	2012	
2013	2014 2	2015 2016	2017 20	018 2019	2020	2021	2022	

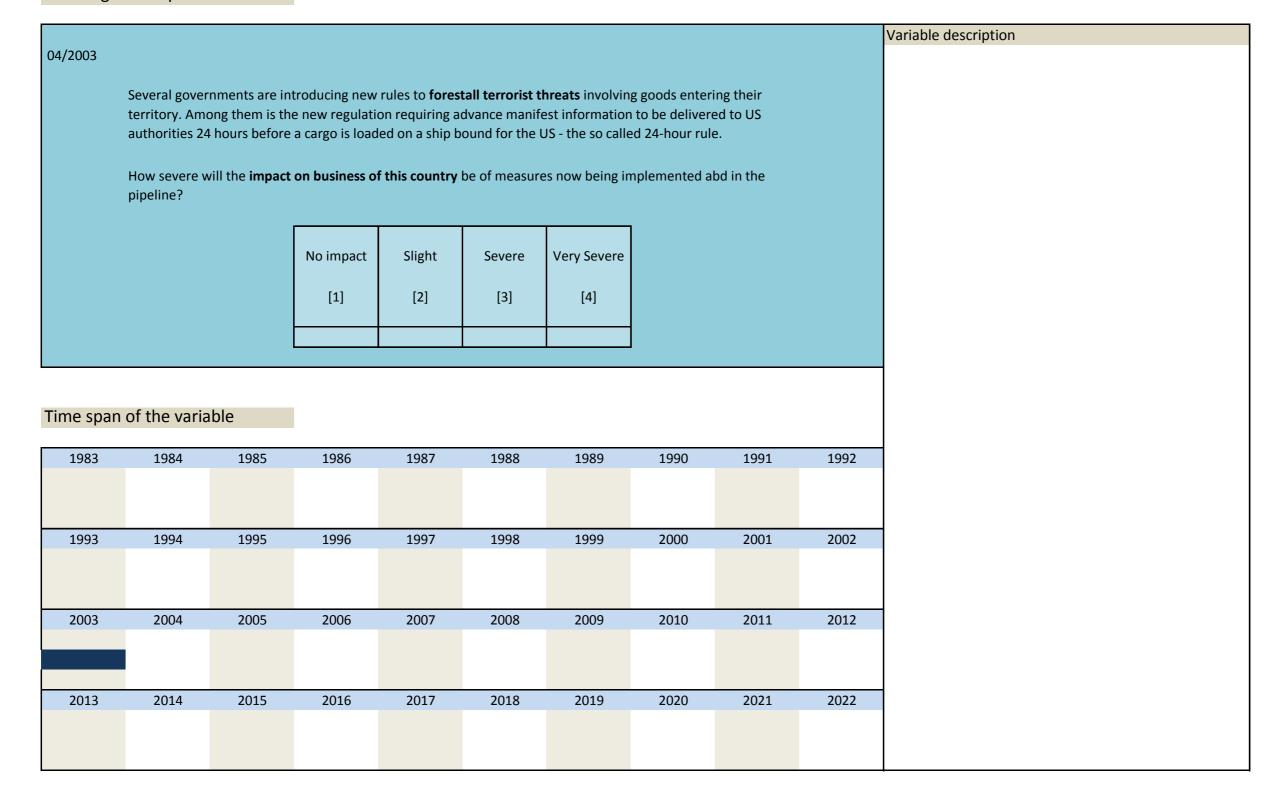
Nr.	Name	Label	Survey period	Survey frequency
3.100)	sa 200301 1	threat of global deflation	2003	Jan



	Nr.	Name	Label	Survey period	Survey frequency
3.101) sq_200301_2 threat of local deflation 2003 Jan	3.101)	34 200301 Z	threat of local deflation	2003	Jan

01/2003										Variable description
	How do you a	ssess:								
	- the threat o	f local deflation	on, in your cou	ntry or region						
			already a	strong possibility	an outside chance	unlikely				
			[1]	[2]	[3]	[4]				
1983	of the varia	1985	1986	1987	1988	1989	1990	1991	1992	
1993	1994									
	1334	1995	1996	1997	1998	1999	2000	2001	2002	
2003	2004	2005	1996 2006	1997	1998	1999	2000	2001	2002	

Nr.	Name	Label	Survey period	Survey frequency	
3.102)	sq_200304_1	impact of anti terrorist measures on business	2003	Apr	



Nr.	Name	Label	Survey period	Survey frequency
3.103)	sq_200304_2		2003	Apr
\A/ouding	of the guarties	satisfaction with cooperation with business for security		
wording c	of the question			Variable description
04/2003				variable description

	territory. Am	ong them is th	e new regulati	on requiring a	dvance manife	nreats involving est information JS - the so calle	to be deliver	ed to US		
		fied that gover hipments of g		operating suf	ficiently closel	ly with busines	s to increase t	he security of		
			Fully Satisfied [1]	Satisfied [2]	Dissatisfied [3]	Most dissatisfied [4]				
e span	of the varia	able								
1983	1984	1985	1986	1987	1988	1989	1990	1991	1992	
	1984	1985	1986	1987	1988	1989	1990	2001	2002	
1983 1993 2003										

Survey period

Survey frequency

Nr.

Name

Label

04)	sq_200304		satisfaction w measures coo	-	on internation	al security	2003			Apr
ording c	of the quest	ion								
/2003										Variable description
	territory. Am	ong them is th	e new regulati	on requiring a	dvance manife	nreats involving est information JS - the so calle	to be delivere	d to US		
		d are you that g sures so that co				on internatio r quirements?	nal coordinati	on of		
			Fully Satisfied	Satisfied	Dissatisfied	Most dissatisfied				
			[1]	[2]	[3]	[4]				
me span	n of the varia	able								
me span	of the varia	able 1985	1986	1987	1988	1989	1990	1991	1992	
1983	1984	1985								
			1986	1987	1988	1989	1990	1991	1992	
1983	1984	1985								
1983	1984	1985 1995	1996	1997	1998	1999	2000	2001	2002	
1983	1984	1985 1995	1996	1997	1998	1999	2000	2001	2002	

Nr.	Name	Label	Survey period	Survey frequency	
3.105)	sq_200307_1	impact of SARS on economic growth	2003	Jul	
Wording	of the question				
				Variable description	
07/2003				Variable description	
	What has been the impact	of SARS on economic growth in your country	D		
	what has been the impact	or saks of economic growth in your country	/: 		

			none	slight	severe	very severe			
			[1]	[2]	[3]	[4]			
Time snan	of the varia	hla							
Tille spair	of the valid	ibie							
1983	1984	1985	1986	1987	1988	1989	1990	1991	1992
1993	1994	1995	1996	1997	1998	1999	2000	2001	2002
2003	2004	2005	2006	2007	2008	2009	2010	2011	2012
2013	2014	2015	2016	2017	2018	2019	2020	2021	2022

Survey period

Survey frequency

Label

Nr.

Name

3.106)	sq_200307	_2	business trave	el cut due to S	ARS		2003			Jul
Wording	of the questi	on								
07/2003										Variable description
	Have you cut	down un busi	ness travel as a	result of SAR	S?					
			no change	very little	significantly	very significantly				
			[1]	[2]	[3]	[4]				
Time spa	n of the varia	ble	ı							
1983	1984	1985	1986	1987	1988	1989	1990	1991	1992	
1002	1004	1005	1000	1007	1000	1000	2000	2001	2002	
1993	1994	1995	1996	1997	1998	1999	2000	2001	2002	
2003	2004	2005	2006	2007	2008	2009	2010	2011	2012	
2013	2014	2015	2016	2017	2018	2019	2020	2021	2022	
Vr.	Name		Label				Survey per	iod		Survey frequency

Nr.	Name	Label	Survey period	Survey frequency	
3.107	sq_200307_3	expected negative impact of SARS on business	2003	Jul	
		relationships			
Mor	ding of the guestion				

Wording of the question Variable description 07/2003 Do you think that SARS epidemic will have a negative impact on business relationships or foreign direct investments to countries affected by SARS? depends on slight/ long-time further no impact temporary impact development [2] [3] [1] [4] Time span of the variable 1983 1992 1984 1985 1986 1987 1988 1989 1990 1991

1993	1994	1995	1996	1997	1998	1999	2000	2001	2002
2003	2004	2005	2006	2007	2008	2009	2010	2011	2012
2013	2014	2015	2016	2017	2018	2019	2020	2021	2022
2013	2014	2013	2010	2017	2010	2019	2320	2021	2322

Nr.	Name	Label		Survey period	Survey frequency	
3.108)	sq_200310_1	effect of spam on legitimate	online marketing	2003	Oct	
Wording	of the question					
vvorung						
wording						
	·				Variable description	
10/2003					Variable description	
	How severely is Spam affec	ting prospects to legitimate o	nline marketing over the	e Internet?	Variable description	
	How severely is Spam affec	ting prospects to legitimate o	nline marketing over the	! Internet?	Variable description	

[4]

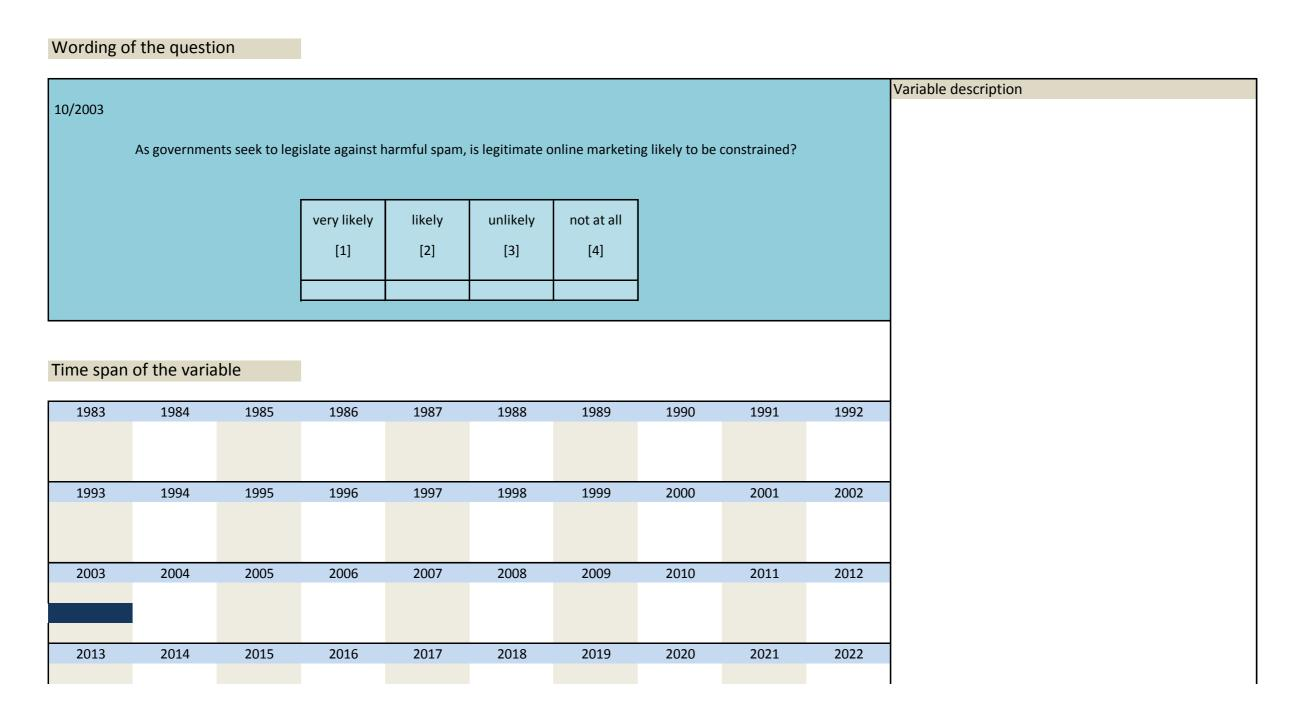
ime span	of the varia	ible							
1983	1984	1985	1986	1987	1988	1989	1990	1991	1992
1993	1994	1995	1996	1997	1998	1999	2000	2001	2002
2003	2004	2005	2006	2007	2008	2009	2010	2011	2012
2013	2014	2015	2016	2017	2018	2019	2020	2021	2022

[3]

[2]

[1]

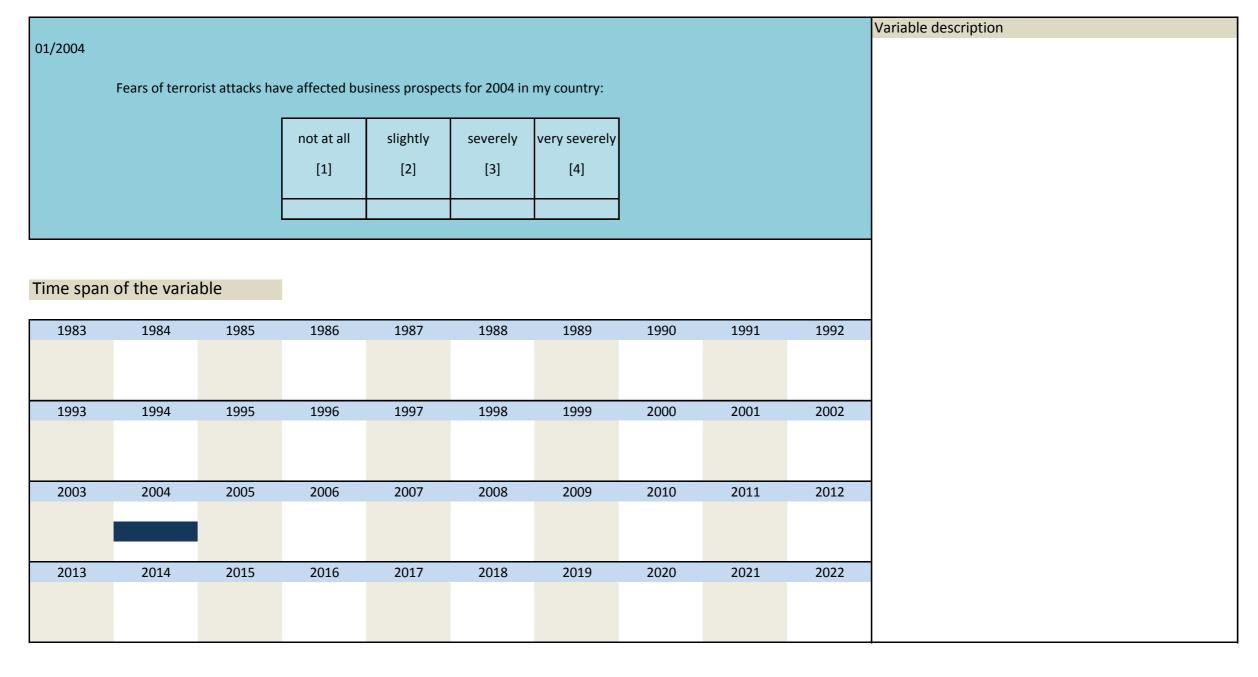
Nr.	Name	Label	Survey period	Survey frequency	
3.109)	sq_200310_2	spam: legitimate online marketing constrained	2003	Oct	



Nr.	Name	Label	Survey period	Survey frequency
3.110)	sa 200310 3	spam: hampering your business	2003	Oct

10/2002									
10/2003									
	To what exter	nt is snam han	npering your o	wn husiness?					
	TO WHAT EXTER	iic is spain nan	ipering your or	Wii busiiiess.					
				-12 - 1- (1					
			not at all	slightly	somewhat	severely			
			[1]	[2]	[3]	[4]			
ima cnan	of the varia	hla	l						
illic span	of the varie	IDIC							
1983	1984	1985	1986	1987	1988	1989	1990	1991	1992
1993	1994	1995	1996	1997	1998	1999	2000	2001	2002
2003	2004	2005	2006	2007	2008	2009	2010	2011	2012
2013	2014	2015	2016	2017	2018	2019	2020	2021	2022
2013	2014	2013	2010	2017	2010	2013	2020	2021	2022

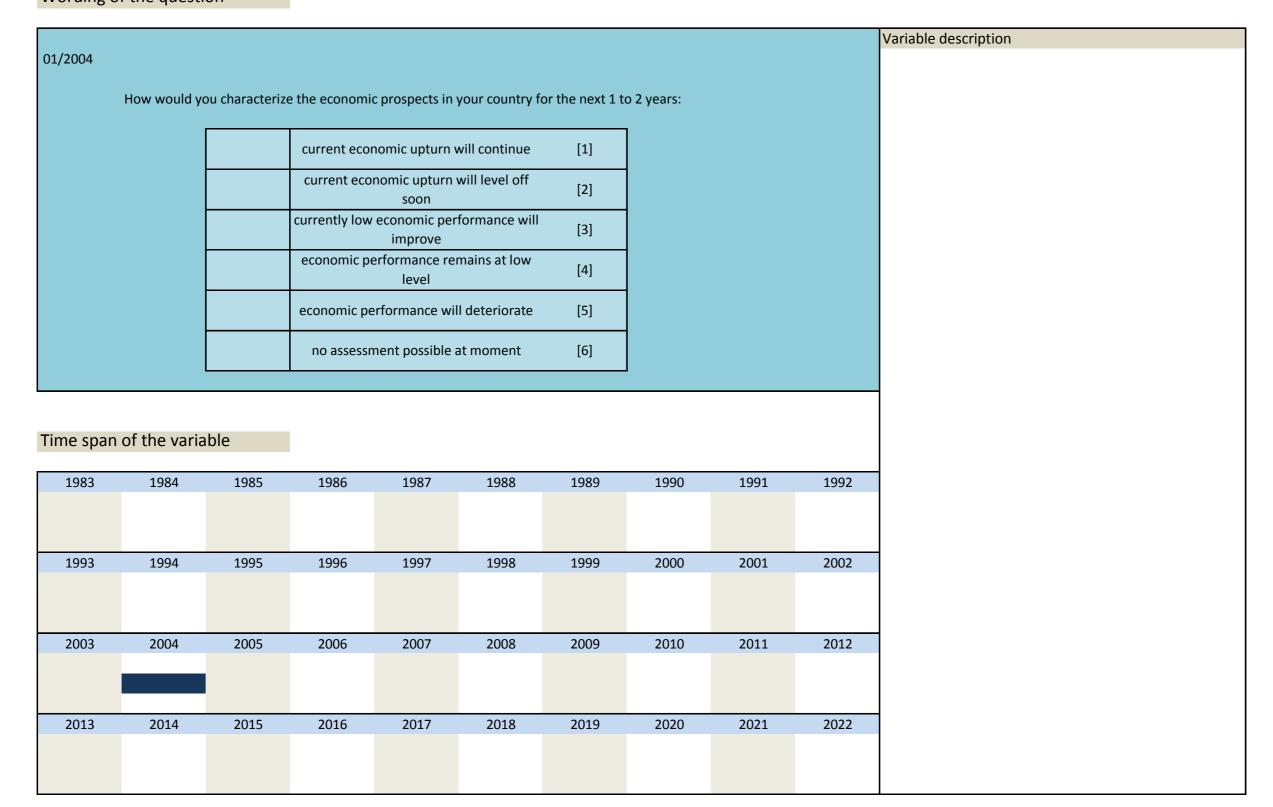
Nr.	Name	Label	Survey period	Survey frequency
3.111)	sq_200401_1	fear of terrorism affects business prospects	2004	Jan



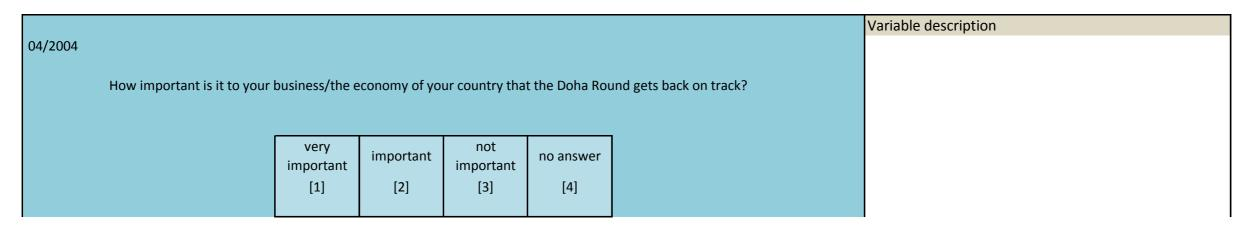
Nr.	Name	Label	Survey period	Survey frequency
3.112)	sq_200401_2		2004	Jan
Wording	of the question	cost increases from anti-terrorism security measures		
wording (or the question			Variable description
01/2004				

	Cost increases for business in my country resulting from government security measures being implemented after the 11 September 2001 attack on the World Trade Center have been:										
			negligible [1]	moderate [2]	heavy [3]	very heavy [4]					
ime span	of the varia	ble									
1983	1984	1985	1986	1987	1988	1989	1990	1991	1992		
1993	1994	1995	1996	1997	1998	1999	2000	2001	2002		
2003	2004	2005	2006	2007	2008	2009	2010	2011	2012		
2013	2014	2015	2016	2017	2018	2019	2020	2021	2022		

Nr.	Name	Label	Survey period	Survey frequency	
	200404 2		2004		
3.113)	sq_200401_3	economic prospects 1-2 years	2004	Jan	



IVI.	Name	Label	Survey period	Survey frequency	
3.11	4) sq 200404 1	importance that Doha round gets back on track	2004	Apr	



Time snan	of the varia	ible							
Time span	or the varia								
1983	1984	1985	1986	1987	1988	1989	1990	1991	1992
1993	1994	1995	1996	1997	1998	1999	2000	2001	2002
2003	2004	2005	2006	2007	2008	2009	2010	2011	2012
2013	2014	2015	2016	2017	2018	2019	2020	2021	2022

Nr.

Nr.

Name

Name

Label

Label

	sq_200404		satisfaction wi	iui containme	ni oi protectio	iriiSff1	2004			Apr
ording	of the questi	on								
										Variable description
/2004										variable description
	How satisfied	are you with	the efforts of th	ne world's pol	itical leaders to	o contain prote	ectionist press	ures and to		
			nding among el							
			fully satisfied	satisfied	dis-satisfied	no answer				
			[1]	[2]	[3]	[4]				
ne spai	n of the varia	ıble								
ne spar	n of the varia	ible 1985	1986	1987	1988	1989	1990	1991	1992	
			1986	1987	1988	1989	1990	1991	1992	
1983	1984	1985								
			1986	1987	1988	1989	1990	1991	1992	
1983	1984	1985								
1983	1984	1985								
1983	1984	1985 1995	1996	1997	1998	1999	2000	2001	2002	
1983	1984	1985 1995 2005	1996 2006	1997 2007	1998 2008	1999 2009	2000	2001	2002	
1983	1984	1985 1995	1996	1997	1998	1999	2000	2001	2002	

Survey period

Survey frequency

Survey frequency

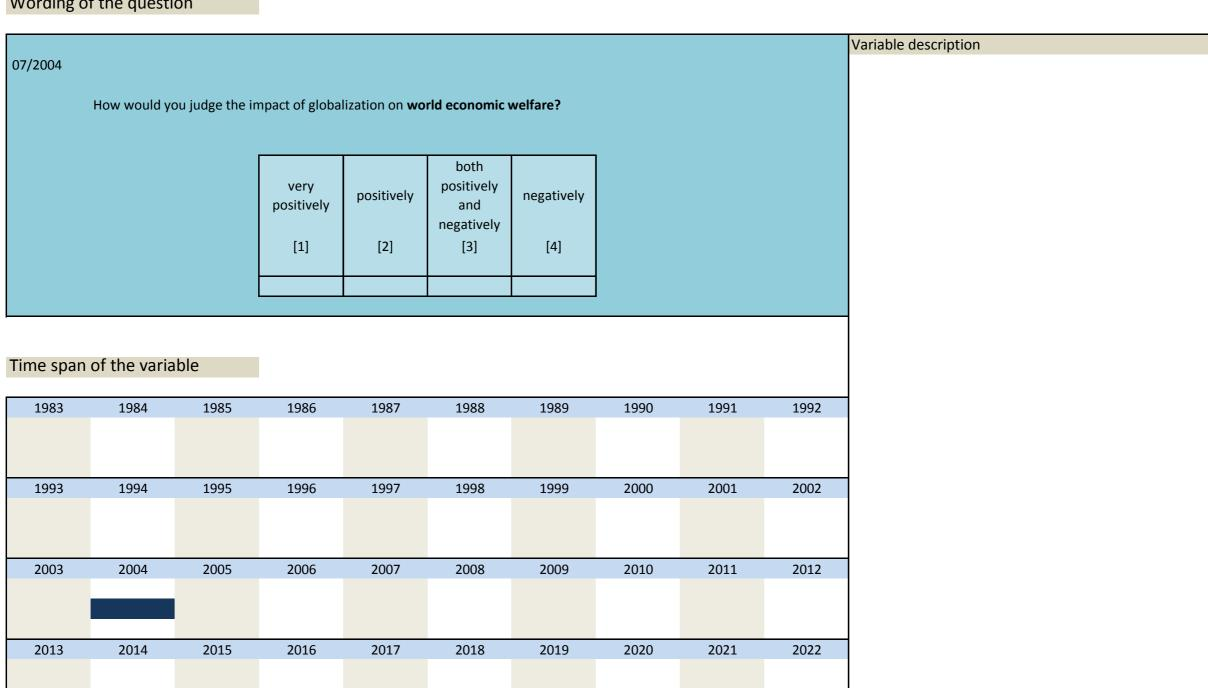
3.116)	sq_200407	_ 1	impact of glo	balization on ed	conomy (coun	try)	2004			Jul
Wording	of the questi	on								
07/2004										Variable description
	To what exter	nt has the eco	nomy of your	contry been af	f ected by glob	palization?				
			very signifi- cantly	signifi-cantly	slightly	no impact				
			[1]	[2]	[3]	[4]				
							J			
Time spa	n of the varia	able								
1983	1984	1985	1986	1987	1988	1989	1990	1991	1992	
1993	1994	1995	1996	1997	1998	1999	2000	2001	2002	·

Survey period

2003	2004	2005	2006	2007	2008	2009	2010	2011	2012
2013	2014	2015	2016	2017	2018	2019	2020	2021	2022

Nr.	Name		Label				Survey per	iod		Survey frequency
3.117)	sq_200407		:	aliani e			2004			Jul
			impact of glob	oalization on e	conomic welfa	ire (country)				
Wording	of the question	nn								
Woramb	or the questi	J11								
										Variable description
07/2004										
	How would yo	ou describe the	e impact of glo	balization on t	the economic v	welfare of you	ir country?			
					both					
			very		positively					
			positively	positively	and	negatively				
					negatively					
			[1]	[2]	[3]	[4]				
										1
Time spa	n of the varia	ble								
1983	1984	1985	1986	1987	1988	1989	1990	1991	1992	
1993	1994	1995	1996	1997	1998	1999	2000	2001	2002	
2000	2004	2007	2022	2027	2000	2000	2012	2011	2012	-
2003	2004	2005	2006	2007	2008	2009	2010	2011	2012	
2013	2014	2015	2016	2017	2018	2019	2020	2021	2022	
Nr.	Name		Label				Survey per	iod		Survey frequency
	- Name						Juli rey per			- Carroy modulity

Nr. Name Labei	Survey period	Survey frequency	
3.118) sq_200407_3	2004	Jul	
· — — —			
impact of globalization on econo	omic welfare (world)		



		Label								Survey frequency		
3.119)	sq_200410	0_1	official unem	ployment rate		2004			Oct			
Wording o	of the questi	on										
										Variable description		
10/2004												
			mployment rat ployable persor		(percentage o	of labour force	e actively seekir	ng work, out				
					<u>%</u>							
	of the varia											
1983	1984	1985	1986	1987	1988	1989	1990	1991	1992			
1993	1994	1995	1996	1997	1998	1999	2000	2001	2002			
1333	1334	1333	1550	1337	1998	1333	2000	2001	2002			
2003	2004	2005	2006	2007	2008	2009	2010	2011	2012			
2013	2014	2015	2016	2017	2018	2019	2020	2021	2022			
Nr.	Name		Label				Survey per	riod		Survey frequency		
			nersons seek	ing work comp	ared to officia	I	2004			Oct		
3.120)	sq_200410)_2		nt rate								
	of the questi	on	unemployme		ed to the offici	al rate is				Variable description		
Wording o	of the questi	on	ersons seeking higher	work compare about the same	lower	al rate is				Variable description		
Wording o	of the questi	on	unemployme	work compare		al rate is				Variable description		
Wording o	of the questi	on	ersons seeking higher	work compare about the same	lower	al rate is				Variable description		
Wording 0	of the questi	on number of pe	ersons seeking higher	work compare about the same	lower	al rate is				Variable description		
Wording 0	of the questi	on number of pe	ersons seeking higher	work compare about the same	lower	al rate is	1990	1991	1992	Variable description		
Time span	The effective	on number of po	ersons seeking higher [1]	about the same [2]	lower [3] 1988	1989				Variable description		
Wording of	of the questi	on number of po	ersons seeking higher [1]	work compared about the same [2]	lower [3]		1990	1991	1992	Variable description		
Time span	The effective	on number of po	ersons seeking higher [1]	about the same [2]	lower [3] 1988	1989				Variable description		
Time span 1983	The effective	number of po	higher [1] 1986	about the same [2] 1987	lower [3] 1988	1989	2000	2001	2002	Variable description		
Time span 1983	The effective	number of po	higher [1] 1986	about the same [2] 1987	lower [3] 1988	1989	2000	2001	2002	Variable description		
Time span 1983 2003	The effective 1984 1994	on number of position 1985 1995	higher [1] 1986 2006	about the same [2] 1987 1997	lower [3] 1988 1998 2008	1989	2000	2001	2002	Variable description		
Wording of 10/2004 Time span 1983 1993 2003	The effective 1984 1994 2004	on number of position 1985 1995	higher [1] 1986 2006	about the same [2] 1987 1997	lower [3] 1988 1998 2008	1989	2000	2001 2011 2021	2002			
Time span 1983 2003 Nr.	The effective 1984 1994 2004 Name	on number of position in the second	higher [1] 1986 2006 Label	about the same [2] 1987 2007	lower [3] 1988 1998 2008	1989	2000 2010 2020 Survey per	2001 2011 2021	2002	Survey frequency		
Wording of 10/2004 Time span 1983 1993 2003	The effective 1984 1994 2004	on number of position in the second	higher [1] 1986 2006 Label	about the same [2] 1987 1997	lower [3] 1988 1998 2008	1989	2000	2001 2011 2021	2002			
Wording of 10/2004 Time span 1983 1993 2003 Nr. 3.121)	The effective 1984 1994 2004 Name	on number of position of posi	higher [1] 1986 2006 Label	about the same [2] 1987 2007	lower [3] 1988 1998 2008	1989	2000 2010 2020 Survey per	2001 2011 2021	2002	Survey frequency		
Wording of 10/2004 Time span 1983 1993 2003 Nr. 3.121)	The effective 1984 1994 2004 2014 Name sq_200410	on number of position of posi	higher [1] 1986 2006 Label	about the same [2] 1987 2007	lower [3] 1988 1998 2008	1989	2000 2010 2020 Survey per	2001 2011 2021	2002	Survey frequency		
Wording of 10/2004 Time span 1983 1993 2003 Nr. 3.121) Wording of 1983	The effective 1984 1994 2004 2014 Name sq_200410	on number of personal	higher [1] 1986 2006 Label	about the same [2] 1987 1997 2007 tive unemploy	lower [3] 1988 2008 2018 ment rate	1989 1999 2009	2000 2010 2020 Survey per	2001 2011 2021	2002	Survey frequency Oct		

	approximate	effective rate i	is		<u>%</u>				
Time spai	n of the varia	able							
1983	1984	1985	1986	1987	1988	1989	1990	1991	1992
1993	1994	1995	1996	1997	1998	1999	2000	2001	2002
2003	2004	2005	2006	2007	2008	2009	2010	2011	2012
2013	2014	2015	2016	2017	2018	2019	2020	2021	2022

Nr.	Name		Label				Survey per	iod		Survey frequency
0.400	200440	4					2004			0-4
3.122)	sq_200410	_4	employment i	next year vs. th	nis year		2004			Oct
Wording	of the question	on								
	or and quicoun									
										Variable description
10/2004										
	a									
	Given the ecor 2004 will be	nomic growth	expectation in	your country,	the number o	of employed pe	ersons in 2005	compared to		
	2004 WIII DE									
]				
			higher	about the	lower					
				same						
			[1]	[2]	[3]					
Time spai	n of the varia	ble								
1983	1984	1985	1986	1987	1988	1989	1990	1991	1992	
1993	1994	1995	1996	1997	1998	1999	2000	2001	2002	
2003	2004	2005	2006	2007	2008	2009	2010	2011	2012	
2013	2014	2015	2016	2017	2018	2019	2020	2021	2022	

3.123)	sq_200501	l_1	ip theft probl	em for busines	s (general)		2005			Jan
Wording of	of the questi	ion								
01/2005	Counterfeit p	roducts and the	e theft of inte	llectual proper	ty are among	the most press	sing problemsf	acing		Variable description
	bı	ısiness in gener	ral	strongly agree [1]	agree [2]	disagree [3]	strongly disagree [4]			
	n of the varia									
1983	1984	1985	1986	1987	1988	1989	1990	1991	1992	

Survey period

Survey frequency

Name

Label

Nr.

									_
1993	1994	1995	1996	1997	1998	1999	2000	2001	2002
2003	2004	2005	2006	2007	2008	2009	2010	2011	2012
2013	2014	2015	2016	2017	2018	2019	2020	2021	2022

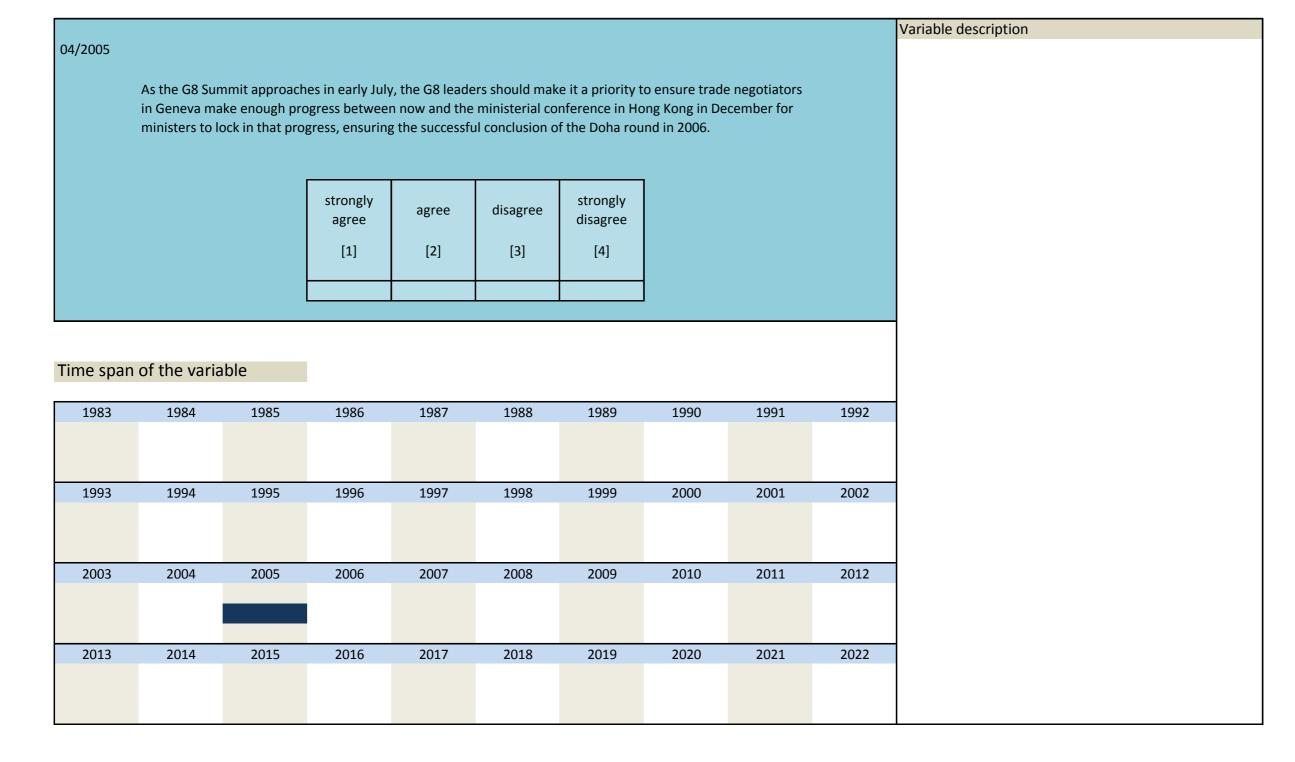
Nr.	Name	Label	Survey period	Survey frequency
3.124)	sq_200501_2	ip theft problem for business (country)	2005	Jan

/2005										Variable description	
2005											
	Counterfeit p business toda	roducts and the	e theft of inte	llectual proper	ty are among	the most press	ing problemsf	acing			
				strongly agree	agree	disagree	strongly disagree				
	busi	ness in my cou	ıntry	[1]	[2]	[3]	[4]				
•	of the varia										
1983	1984 1985 1986			1987	1988	1989	1990	1991	1992		
1983	1984		1986	1987	1988	1989	1990	1991	1992		
		1985							1992		
1993	1994	1985 1995	1996	1997	1998	1999	2000	2001	2002		
		1985									
1993	1994	1985 1995	1996	1997	1998	1999	2000	2001	2002		

Nr.	Name	Label	Survey period	Survey frequency
3.125)	sq_200501_3		2005	Jan
		ip theft protection by government necessary (general)		

2005										Variable description
		should undert			current legisla	ation intended	to protect inte	ellectual		
				strongly agree	agree	disagree	strongly disagree			
		in general		[1]	[2]	[3]	[4]			
1983	of the varia 1984	1985								
		1363	1986	1987	1988	1989	1990	1991	1992	
		1363	1986	1987	1988	1989	1990	1991	1992	
1993	1994	1995	1986	1987	1988	1989	1990	1991	1992	
1993	1994									
1993	1994 2004									
		1995	1996	1997	1998	1999	2000	2001	2002	

Nr.	Name		Label				Survey peri	od		Survey frequency	
3.126)	sq_200501	L_4	ip theft prote	ection by gover	nment necessa		2005			Jan	
Wording	of the questi	ion									
01/2005										Variable description	
01,2003			rtake more effo ellectual prope		current legisla	ation intended	to protect inte	llectual			
				strongly	agree	disagree	strongly				
		in my countr	у	agree [1]	[2]	disagree [3]	disagree [4]				
Time spa	n of the varia	able 1985	1986	1987	1988	1989	1990	1991	1992		
•			1986	1987	1988	1989	1990	1991	1992 2002		
1983	1984	1985									
1983	1984	1985 1995	1996	1997	1998	1999	2000	2001	2002		
1983	1984	1985 1995 2005	1996 2006	1997 2007	1998 2008	2009	2000	2001	2002	Survey frequency	



Nr.	Name	Label	Survey period	Survey frequency
3.128)	sq_200504_2	Doha round contributes to achieve Millenium	2005	Apr
		Development Goals		

Nr.

Name

Label

4/2005									
/2003									
	A successfull	Doha round w	ith meaningful	results in terr	ns of market a	ccess for devel	oping countri	es will make a	
			he achievemen						
		and poverty a							
			strongly			strongly			
			agree	agree	disagree	disagree			
			[1]	[2]	[3]	[4]			
ime spar	of the varia	able							
•									
1983	1984	1985	1986	1987	1988	1989	1990	1991	1992
1993	1994	1995	1996	1997	1998	1999	2000	2001	2002
2003	2004	2005	2006	2007	2008	2009	2010	2011	2012
2003	2004	2005	2006	2007	2008	2009	2010	2011	2012
	2014	2015	2016	2017	2018	2019	2020	2021	2022
2013	2017								
2013	2014								
2013	2014								

Survey period

Survey frequency

9)	sq_200504	1_ 3		:			2005			Apr
			private sector	important for	climate chang	ge solutions				
ording (of the questi	on								
										Variable description
2005										variable description
	Climata chang	go will bo an ir	nportant topic	on th Colc ago	anda thic year	The private se	ctor through			
			chnologies, wil					ions to		
	climate chang	ge.								
			strongly agree	agree	disagree	strongly disagree				
			[1]	[2]	[3]	[4]				
			[-]	[-]	[3]	[.,				
										-
	6.1									
ne spar	n of the varia	able								
ne spar	n of the varia	able 1985	1986	1987	1988	1989	1990	1991	1992	
			1986	1987	1988	1989	1990	1991	1992	
			1986	1987	1988	1989	1990	1991	1992	
			1986	1987	1988	1989	1990	1991	1992	
1983	1984	1985								
1983	1984	1985								
1983	1984	1985								
1983	1984	1985 1995	1996	1997	1998	1999	2000	2001	2002	
1983 1993 2003	1984	1985 1995 2005	1996 2006	1997 2007	1998 2008	1999 2009	2000	2001	2002	
1983	1984	1985 1995	1996	1997	1998	1999	2000	2001	2002	

Nr.	Name	Label	Survey period	Survey frequency	
3.130)	sq_200507_1	importance of internet for private use	2005	Jul	
\A/ =l! =-	of the question				
wording	or the question				
wording	of the question				
	or the question			Variable description	
07/2005	or the question			Variable description	
		ernet for private and professional use in your coun	try at present?	Variable description	
		ernet for private and professional use in your coun	try at present?	Variable description	

		Private		[1]	[2]	[3]			
Time span	of the varia	ıble							
1983	1984	1985	1986	1987	1988	1989	1990	1991	1992
1003	1004	1005	1006	1007	1000	1000	2000	2001	2002
1993	1994	1995	1996	1997	1998	1999	2000	2001	2002
2003	2004	2005	2006	2007	2008	2009	2010	2011	2012
2013	2014	2015	2016	2017	2018	2019	2020	2021	2022

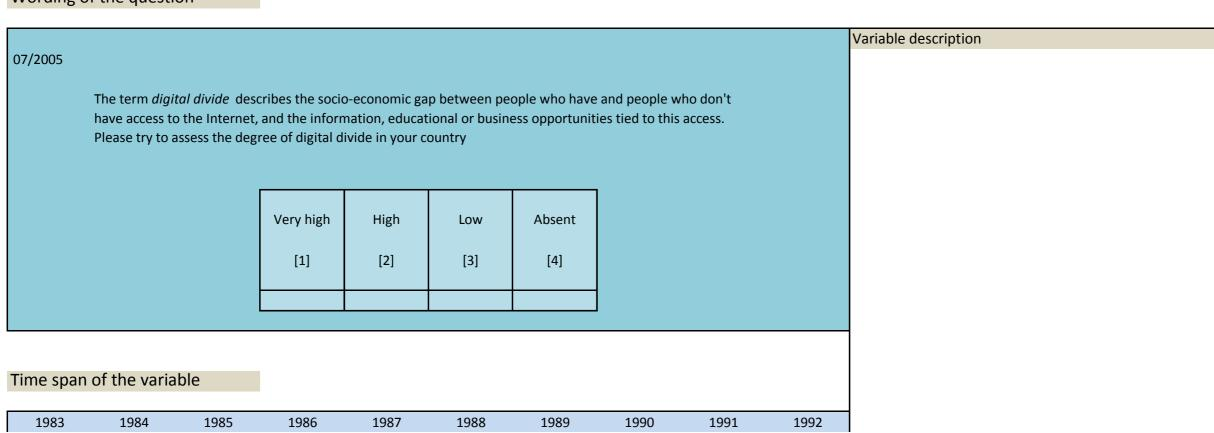
Nr.	Name	Label	Survey period	Survey frequency
3.131)	sq_200507_2	importance of internet for business	2005	Jul
	C.1			
Wording of	f the question			

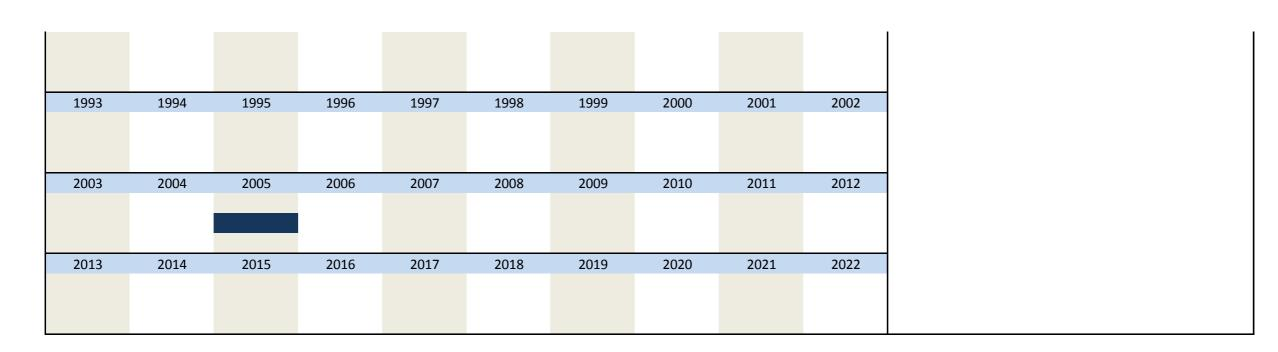
Variable description

How important is the Internet for private and professional use in your country at present? | Very | Important | I

1983	1984	1985	1986	1987	1988	1989	1990	1991	1992
1993	1994	1995	1996	1997	1998	1999	2000	2001	2002
2003	2004	2005	2006	2007	2008	2009	2010	2011	2012
2013	2014	2015	2016	2017	2018	2019	2020	2021	2022

Nr.	Name	Label	Survey period	Survey frequency	
3.132)	sq_200507_3	degree of digital divide	2005	Jul	





Nr.	Name		Label				Survey per	iod		Survey frequency
3.133)	sq_200507	_4	internet best	as of now with	n stakeholders	ı	2005			Jul
Wording	of the guesti	on								
wording	of the questi	OII								Variable description
07/2005										
			net should fund erts and gover		ently does, wit	th a coalition o	f stakeholders	involved		
			Yes [1]		No [2]]			
	f.1									
1983	n of the varia	1985	1986	1987	1988	1989	1990	1991	1992	
1303	1904	1983	1980	1367	1500	1363	1990	1991	1992	
1993	1994	1995	1996	1997	1998	1999	2000	2001	2002	
2003	2004	2005	2006	2007	2008	2009	2010	2011	2012	
2013	2014	2015	2016	2017	2018	2019	2020	2021	2022	
Nr.	Name		Label				Survey per	iod		Survey frequency
		5		with shift in re	esponsibility to			iod		Survey frequency Jul
3.134)	sq_200507			with shift in re	esponsibility to		Survey per 2005	iod		
3.134)			internet best		esponsibility to			iod		Jul
3.134)	sq_200507		internet best		esponsibility to			iod		
3.134) Wording	sq_200507 of the questi Would you wa	on ant to see a s	internet best	responsibility	for how the In		2005			Jul
3.134) Wording	sq_200507 of the questi Would you wa	on ant to see a s	internet best governments hift in who has	responsibility	for how the In		2005			Jul
3.134) Wording	sq_200507 of the questi Would you wastakeholdes (a	on ant to see a si civil society, b	internet best governments hift in who has business and ot	responsibility	for how the In nments?		2005			Jul
3.134) Wording 07/2005	sq_200507 of the questi Would you wastakeholdes (do	on ant to see a si civil society, b	internet best governments hift in who has business and ot Yes [1]	responsibility hers) to gover	for how the In nments?] No [2]	ternet is run, f	2005 rom the coaliti	on of		Jul
3.134) Wording	sq_200507 of the questi Would you wastakeholdes (a	on ant to see a si civil society, b	internet best governments hift in who has business and ot	responsibility	for how the In nments?		2005		1992	Jul
3.134) Wording 07/2005	sq_200507 of the questi Would you wastakeholdes (do	on ant to see a si civil society, b	internet best governments hift in who has business and ot Yes [1]	responsibility hers) to gover	for how the In nments?] No [2]	ternet is run, f	2005 rom the coaliti	on of	1992	Jul
3.134) Wording 07/2005 Time spai	sq_200507 of the questi Would you wastakeholdes (a	on ant to see a sicivil society, b	internet best governments whift in who has business and ot Yes [1]	responsibility hers) to gover	for how the Innments? No [2]	ternet is run, f	2005 rom the coaliti	on of 1991		Jul
3.134) Wording 07/2005 Time spai	sq_200507 of the questi Would you wastakeholdes (a	on ant to see a sicivil society, b	internet best governments whift in who has business and ot Yes [1]	responsibility hers) to gover	for how the Innments? No [2]	ternet is run, f	2005 rom the coaliti	on of 1991		Jul

Nr.	Name	Label	Survey period	Survey frequency
3.135)	sq_200510_1	importance of WTO consensus in agriculture	2005	Oct

										Variable description
10/2005										
		ls is it particula negotiations?	rly important	for the econor	my of your cou	ntry that conse	ensus is achiev	ed in the		
		Agriculture		very important [1]	important [2]	less important [3]				
Time spar	of the varia	able 1985	1986	1987	1988	1989	1990	1991	1992	
1993	1994	1995	1996	1997	1998	1999	2000	2001	2002	
2003	2004	2005	2006	2007	2008	2009	2010	2011	2012	
2013	2014	2015	2016	2017	2018	2019	2020	2021	2022	

Nr.	Name		Label				Survey per	iod		Survey frequency
3.136)	sq_200510		importance o	f WTO consens ds	us in market a	access of	2005			Oct
Wording	of the questi	on								
10/2005										Variable description
		s is it particula negotiations?	rly important t	for the econon	ny of your cou	ntry that cons	ensus is achiev	ed in the		
	Market-a	ccess of indust	rial goods	very important [1]	important	less important [3]				
Time spar	n of the varia	able								
1983	1984	1985	1986	1987	1988	1989	1990	1991	1992	
1993	1994	1995	1996	1997	1998	1999	2000	2001	2002	
2003	2004	2005	2006	2007	2008	2009	2010	2011	2012	
2013	2014	2015	2016	2017	2018	2019	2020	2021	2022	

Nr.	Name	Label	Survey period	Survey frequency
2 427\	ca 200510 2	improvement of MTO components in counting control	2005	Oct
3.137)	sq_200510_3	importance of WTO consensus in service sector	2003	Oct
Wording	of the question			
Woramb	or and quidoution			
TV OI GIIII'S	or and queen			
	, o q			Variable description
10/2005	, o., a., o., q., o., a., a., a., a., a., a., a., a., a., a			Variable description
		icularly important for the economy of your country that c	onsensus is achieved in the	Variable description
			onsensus is achieved in the	Variable description
	In which fields is it part		onsensus is achieved in the	Variable description

		Service Sector		important	important [2]	important [3]			
Time span	of the varia	ble							
1983	1984	1985	1986	1987	1988	1989	1990	1991	1992
1993	1994	1995	1996	1997	1998	1999	2000	2001	2002
2003	2004	2005	2006	2007	2008	2009	2010	2011	2012
2013	2014	2015	2016	2017	2018	2019	2020	2021	2022

Survey period

Survey frequency

Survey frequency

Nr.

Nr.

Name

Name

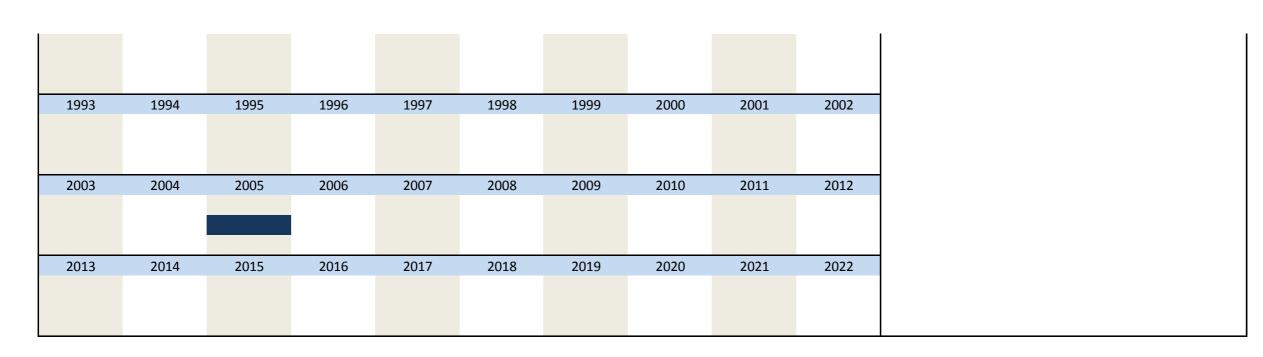
Label

Label

38)	sq_200510	_4	importance o	f WTO consens	sus in trade fac		2005			Oct
ording	of the questi	on								
2005										Variable description
	In which field: coming WTO			for the econon	ny of your cou	ntry that cons	ensus is achiev	ed in the		
	т	rade facilitatio	on	very important [1]	important	less important [3]				
ne spa	an of the varia	ble								
1983	1984	1985	1986	1987	1988	1989	1990	1991	1992	
1993	1994	1995	1996	1997	1998	1999	2000	2001	2002	
1993	2004	1995 2005	1996 2006	2007	2008	2009	2000	2001	2002	

3.139)	sq_200510_5		mportance of reatments	f WTO consens	sus in special c	ountry	2005			Oct
Wording	of the question									
10/2005	In which fields is coming WTO neg		y important f	for the econon	ny of your cou	ntry that cons	ensus is achiev	ed in the		Variable description
	Special co	ountry treatm	ents	very important [1]	important [2]	less important [3]				
Time spa	n of the variabl	e								
1983	1984	1985	1986	1987	1988	1989	1990	1991	1992	

Survey period



Second S	Nr.	Name		Label				Survey per	iod		Survey frequency	
1972 1994 1995 1996												
Country Coun	.140)	sq_200601	_1					2006			Jan	
Variable description Variable Variable				impact of risir	ng oli prices ol	n company ope	erations					
Have rising 6il prices had a significant impact on the operations of companies in your country? Ves. [1] No. [2] Time span of the variable 1963 1894 1867 1996 1997 1998 1999 1990 1991 1992 2003 2004 2005 2006 2007 2008 2009 2010 2011 2012 2013 2014 2015 2015 2016 2017 2018 2019 2020 2011 2012 2023 2014 2015 2015 2016 2017 2018 2019 2020 2011 2012 Nr. Name Label Survey period Survey frequency 1.141) Sq. 200601 2 companies trying is improve energy efficiency also to rising of ances Woording of the question 01/2006 Mane companies in your country taken any steps to improve their contribution to energy efficiency as a result? Time span of the variable 1.368 1886 1867 1866 1897 1998 1998 1999 2000 2011 2012 2003 2004 2005 2005 2005 2007 2008 2009 2010 2011 2012 2014 2020 2014 2015 2016 2017 2018 2019 2010 2011 2012 2015 31894 1896 1896 1897 1998 1999 2000 2011 2012 2016 2017 2017 2018 2019 2019 2019 2019 2019 2019 2019 2019	Wording o	of the questi	on									
Here rising oil prices had a significant impact on the operations of companies in your country? Ves 11											Variable description	
Time span of the variable 1983	01/2006											
Time span of the variable 1983 1984 1985 1986 1987 1988 1989 1990 1991 1992 1998 1994 1995 1996 1997 1998 1999 2000 2001 2012 2003 2004 2005 2006 2007 2008 2009 2010 2011 2022 2013 2014 2015 2016 2017 2018 2019 2020 2021 2022 NR. Name Label Survey period Survey frequency 3 201] Sq_200601_2 companies trying to improve energy efficiency due to 2006 Jan rong of prices 1998 1994 1995 1998 1998 1999 2000 2011 2022 Time span of the variable 1988 1999 1990 1990 1991 1992 1998 1994 1995 1996 1987 1988 1989 2000 2011 2022		Have rising oi	l prices had a	significant imp	act on the ope	erations of con	npanies in you	r country?				
Time span of the variable 1983						1		1				
1983 1984 1985 1986 1987 1988 1989 1990 1991 1992 1993 1994 1995 1996 1997 1998 1999 2000 2001 2002 2003 2004 2005 2006 2007 2008 2009 2010 2011 2012 2013 2014 2015 2016 2017 2018 2019 2020 2021 2022 Nr. Name Label Survey period Survey frequency 3.1411 Sq. 200601_2 companies trying to improve energy efficiency due to 2006 Jan Traing oil prices Wording of the question 10/2006 Have companies in your tountry taken any steps to improve their contribution to energy efficiency as a result? Yes [1] No [2] Time span of the variable 1983 1984 1985 1988 1989 1990 1991 1992 1993 1994 1995 1996 1997 1998 1999 2000 2001 2002				Yes [1]] No [2]		J				
1993 1994 1995 1996 1997 1998 1999 2000 2001 2002 2003 2004 2005 2006 2007 2008 2009 2010 2011 2012 2013 2014 2015 2016 2017 2018 2019 2020 2021 2022 Nr. Name Label Survey period Survey frequency 3.141) Sq. 200601_2 companies trying to improve energy efficiency due to 2006 Jan rising oil prices Wording of the question 1022006 Have companies in your country taken any steps to improve their contribution to energy efficiency as a result? Time span of the variable 1993 1994 1995 1996 1997 1998 1999 2000 2001 2002 2003 2004 2005 2006 2007 2008 2009 2010 2011 2012												
1993 1994 1995 1996 1997 1998 1999 2000 2001 2002 2003 2004 2005 2006 2007 2008 2009 2010 2011 2012 2013 2014 2015 2016 2017 2018 2019 2020 2021 2022 Nr. Name Label Survey period Survey frequency 3.141) 5q_200601_2 companies trying to improve energy efficiency due to 2006 Jan rising oil prices Wording of the question 01/2006 Have companies in your country taken any steps to improve their contribution to energy efficiency as a result? Yes [1] No [2] Time span of the variable 1983 1984 1987 1986 1987 1988 1989 1990 1991 1992 1993 1094 1095 1096 1097 1998 1999 2000 2001 2002 2003 2004 2005 2006 2007 2008 2009 2010 2011 2012	Time spar	n of the varia	ble									
1993 1994 1995 1996 1997 1998 1999 2000 2001 2002	1983	1984	1985	1986	1987	1988	1989	1990	1991	1992		
2003 2004 2005 2006 2007 2008 2009 2010 2011 2012 2013 2014 2015 2016 2017 2018 2019 2020 2021 2022 Nr. Name												
2003 2004 2005 2006 2007 2008 2009 2010 2011 2012 2013 2014 2015 2016 2017 2018 2019 2020 2021 2022 Nr. Name												
2013 2014 2015 2016 2017 2018 2019 2020 2021 2022 Nr. Name Label Survey period Survey frequency 3.141) Sq_200601_2 companies trying to improve energy efficiency due to 2006 Jan 13.141) sq_200601_2 companies trying to improve energy efficiency due to 2006 Wording of the question 01/2006 Have companies in your country taken any steps to improve their contribution to energy efficiency as a result? 10/2006 Time span of the variable 1083 1984 1985 1986 1987 1988 1989 1990 1991 1992 1993 1994 1995 1996 1997 1998 1999 2000 2001 2002 2003 2004 2005 2006 2007 2008 2009 2010 2011 2012	1993	1994	1995	1996	1997	1998	1999	2000	2001	2002		
2013 2014 2015 2016 2017 2018 2019 2020 2021 2022 Nr. Name Label Survey period Survey frequency 3.141) Sq_200601_2 companies trying to improve energy efficiency due to 2006 Jan Wording of the question 01/2006 Have companies in your country taken any steps to improve their contribution to energy efficiency as a result? Yes [1] No [2]												
Nr. Name Label Survey period Survey frequency 3.141) sq_200601_2 companies trying to improve energy efficiency due to rising oil prices Wording of the question 101/2006 Have companies in your country taken any steps to improve their contribution to energy efficiency as a result? Yes [11] No [2] Time span of the variable 1983 1984 1985 1986 1987 1988 1989 1990 1991 1992 1993 1994 1995 1996 1997 1998 1999 2000 2001 2002 2003 2004 2005 2006 2007 2008 2009 2010 2011 2012	2003	2004	2005	2006	2007	2008	2009	2010	2011	2012		
Nr. Name Label Survey period Survey frequency 3.141) sq_200601_2 companies trying to improve energy efficiency due to 2006 Jan rising oil prices Wording of the question 101/2006 Have companies in your country taken any steps to improve their contribution to energy efficiency as a result? Yes [1] No [2] Time span of the variable 1983 1984 1985 1986 1987 1988 1989 1990 1991 1992 1993 1994 1995 1996 1997 1998 1999 2000 2001 2002 2003 2004 2005 2006 2007 2008 2009 2010 2011 2012												
Nr. Name Label Survey period Survey frequency 3.141) sq_200601_2 companies trying to improve energy efficiency due to 2006 Jan rising oil prices Wording of the question 101/2006 Have companies in your country taken any steps to improve their contribution to energy efficiency as a result? Yes [1] No [2] Time span of the variable 1983 1984 1985 1986 1987 1988 1989 1990 1991 1992 1993 1994 1995 1996 1997 1998 1999 2000 2001 2002 2003 2004 2005 2006 2007 2008 2009 2010 2011 2012	2042	204.1	2015	2046	2047	2040	2010	2020	2024	2022		
Sq_200601_2	2013	2014	2015	2016	2017	2018	2019	2020	2021	2022		
Sq_200601_2												
3.141) sq_200601_2 companies trying to improve energy efficiency due to 2006 Wording of the question 101/2006 Have companies in your country taken any steps to improve their contribution to energy efficiency as a result? Yes [1] No [2] Time span of the variable 1983 1984 1985 1986 1987 1988 1989 1990 1991 1992 1993 1994 1995 1996 1997 1998 1999 2000 2001 2002 2003 2004 2005 2006 2007 2008 2009 2010 2011 2012											1	
Wording of the question 1/2006 Have companies in your country taken any steps to improve their contribution to energy efficiency as a result? Yes [1] No [2] No [2] Time span of the variable 1983 1984 1985 1986 1987 1988 1989 1990 1991 1992 1993 1994 1995 1996 1997 1998 1999 2000 2001 2002 2003 2004 2005 2006 2007 2008 2009 2010 2011 2012												
Wording of the question 1/2006	Nr.	Name	-	Label			-	Survey per	iod	-	Survey frequency	_
Variable description 101/2006 Have companies in your country taken any steps to improve their contribution to energy efficiency as a result? Time span of the variable 1983 1984 1985 1986 1987 1988 1989 1990 1991 1992 1993 1994 1995 1996 1997 1998 1999 2000 2001 2002 2003 2004 2005 2006 2007 2008 2009 2010 2011 2012	Nr.	Name		Label				Survey per	iod		Survey frequency	
Variable description Have companies in your country taken any steps to improve their contribution to energy efficiency as a result? Yes [1] No [2] Time span of the variable 1983 1984 1985 1986 1987 1988 1989 1990 1991 1992 1993 1994 1995 1996 1997 1998 1999 2000 2001 2002 2003 2004 2005 2006 2007 2008 2009 2010 2011 2012			_2	companies try		re energy effici	iency due to		iod			
Have companies in your country taken any steps to improve their contribution to energy efficiency as a result? Yes [1]	:.141)	sq_200601		companies try		re energy effici	iency due to		iod			
Have companies in your country taken any steps to improve their contribution to energy efficiency as a result? Yes [1]	:.141)	sq_200601		companies try		re energy effici	iency due to		iod			
Time span of the variable 1983	Nording (sq_200601		companies try		re energy effici	iency due to		iod		Jan	
Time span of the variable 1983	Nording (sq_200601		companies try		e energy effici	iency due to		iod		Jan	
Time span of the variable 1983	Nording (sq_200601 of the questi	on	companies try rising oil price	25			2006			Jan	
1983 1984 1985 1986 1987 1988 1989 1990 1991 1992 1993 1994 1995 1996 1997 1998 1999 2000 2001 2002 2003 2004 2005 2006 2007 2008 2009 2010 2011 2012	Nording (sq_200601 of the questi	on	companies try rising oil price	25	rove their cont		2006			Jan	
1983 1984 1985 1986 1987 1988 1989 1990 1991 1992 1993 1994 1995 1996 1997 1998 1999 2000 2001 2002 2003 2004 2005 2006 2007 2008 2009 2010 2011 2012	Nording (sq_200601 of the questi	on	companies try rising oil price	25	rove their cont		2006			Jan	
1993 1994 1995 1996 1997 1998 1999 2000 2001 2002 2003 2004 2005 2006 2007 2008 2009 2010 2011 2012	Nording (sq_200601 of the questi	on	companies try rising oil price	25	rove their cont		2006			Jan	
2003 2004 2005 2006 2007 2008 2009 2010 2011 2012	.141) Wording (sq_200601 of the questi Have compan	on ies in your co	companies try rising oil price	25	rove their cont		2006			Jan	
2003 2004 2005 2006 2007 2008 2009 2010 2011 2012	Nording of the spar	sq_200601 of the questi Have compan	on ies in your co	companies try rising oil price ountry taken any Yes [1]	y steps to imp	rove their cont	tribution to er	2006 ergy efficiency	as a result?	1992	Jan	
2003 2004 2005 2006 2007 2008 2009 2010 2011 2012	Nording of the spar	sq_200601 of the questi Have compan	on ies in your co	companies try rising oil price ountry taken any Yes [1]	y steps to imp	rove their cont	tribution to er	2006 ergy efficiency	as a result?	1992	Jan	
	Nording of 01/2006	sq_200601 of the questi Have compan	on ies in your co	companies try rising oil price ountry taken any Yes [1]	y steps to imp	rove their cont	tribution to er	2006 ergy efficiency	as a result?		Jan	
	Nording of 01/2006	sq_200601 of the questi Have compan	on ies in your co	companies try rising oil price ountry taken any Yes [1]	y steps to imp	rove their cont	tribution to er	2006 ergy efficiency	as a result?		Jan	
2013 2014 2015 2016 2017 2018 2019 2020 2021 2022	Nording of 01/2006	sq_200601 of the questi Have compan	on ies in your co	companies try rising oil price ountry taken any Yes [1]	y steps to imp	rove their cont	tribution to er	2006 ergy efficiency	as a result?		Jan	
2013 2014 2015 2016 2017 2018 2019 2020 2021 2022	Nording of 01/2006	sq_200601 of the questi Have compan 1984	on ies in your co	companies try rising oil price ountry taken any Yes [1] 1986	y steps to imp 1987	rove their cont No [2] 1988	1989	2006 ergy efficiency 1990 2000	as a result? 1991 2001	2002	Jan	
2013 2014 2015 2016 2017 2018 2019 2020 2021 2022	Nording of 01/2006	sq_200601 of the questi Have compan 1984	on ies in your co	companies try rising oil price ountry taken any Yes [1] 1986	y steps to imp 1987	rove their cont No [2] 1988	1989	2006 ergy efficiency 1990 2000	as a result? 1991 2001	2002	Jan	
	Nording of 01/2006 Time spar 1983 1993	sq_200601 of the questi Have compan 1984 1994 2004	on ies in your co	companies try rising oil price ountry taken any Yes [1] 1986 1996	y steps to imp 1987 2007	1988 1998 2008	1989 1999 2009	2006 dergy efficiency 1990 2000	as a result? 1991 2001	2002	Jan	
	Nording of 01/2006 Time spar 1983 1993	sq_200601 of the questi Have compan 1984 1994 2004	on ies in your co	companies try rising oil price ountry taken any Yes [1] 1986 1996	y steps to imp 1987 2007	1988 1998 2008	1989 1999 2009	2006 dergy efficiency 1990 2000	as a result? 1991 2001	2002	Jan	
	Nording of 01/2006 Time spar 1983 1993	sq_200601 of the questi Have compan 1984 1994 2004	on ies in your co	companies try rising oil price ountry taken any Yes [1] 1986 1996	y steps to imp 1987 2007	1988 1998 2008	1989 1999 2009	2006 dergy efficiency 1990 2000	as a result? 1991 2001	2002	Jan	

Survey period

2006

Survey frequency

Apr

Nr.

3.142)

Name

sq_200604_1

Label

volume of counterfeit products

Nr.

Name

Label

04/2006	Is the volume	of counterfeit	t products sold	in your count un-changed	ry increasing o	r decreasing?				Variable description
			[1]	[2]	[3]					
	of the varia									
1983	1984	1985	1986	1987	1988	1989	1990	1991	1992	
1993	1994	1995	1996	1997	1998	1999	2000	2001	2002	
2003	2004	2005	2006	2007	2008	2009	2010	2011	2012	
2013	2014	2015	2016	2017	2018	2019	2020	2021	2022	

Nr.	Name		Label				Survey per	riod		Survey frequency
3.143)	sq_20060 ²	1_2	understandin	g of counterfe	iting risks		2006			Apr
Wording	of the questi	ion								
04/2006										Variable description
			ers in your cour	ntry understar	nd that counte	rfeiting and pi	racy have prov	ven health and		
	safety risks a	nd link to orga	anized crime?		1		,			
			Yes [1]		No [2]					
Time spa	n of the varia	able								
1983	1984	1985	1986	1987	1988	1989	1990	1991	1992	
1993	1994	1995	1996	1997	1998	1999	2000	2001	2002	
2003	2004	2005	2006	2007	2008	2009	2010	2011	2012	
2013	2014	2015	2016	2017	2018	2019	2020	2004		
	2014	2015	2010	2017	2010	2013	2020	2021	2022	
	2014	2015	2016	2017	2018	2013	2020	2021	2022	

3.144)	sq_200604_3	foreign invest	ment in not ip	protecting cou	atries 2006	Apr
Wording	of the question					
04/2006						Variable description
04/2000						
	Are your country's compani transfer, production, and re					
	protection?					
		less likely	un-changed	more likely		
		[1]	[2]	[3]		
						1

Survey period

Survey frequency

Time span	of the varia	ble							
1983	1984	1985	1986	1987	1988	1989	1990	1991	1992
1993	1994	1995	1996	1997	1998	1999	2000	2001	2002
2003	2004	2005	2006	2007	2008	2009	2010	2011	2012
2013	2014	2015	2016	2017	2018	2019	2020	2021	2022

Label

Label

Nr.

Nr.

Name

Name

145)	sq_200607						2006			Jul	
			concern abou	t intergoverne	emntal interne	t involvement					
ording (of the questi	on									
	·									•	
//2006										Variable description	
72000											
			the recent effo	orts of intergo v	ernmental or	ganizations to	involve thems	selves in the			
	technical man	nagement of ti	ne Internet?								
			very con-		not con-						
			cerned	con-cerned	cerned						
			[1]	[2]	[3]						
										1	
me spar	n of the varia	ble									
			1986	1987	1988	1989	1990	1991	1992		
me spar	n of the varia	ible 1985	1986	1987	1988	1989	1990	1991	1992		
			1986	1987	1988	1989	1990	1991	1992		
	1984	1985	1986 1996						1992		
1983				1987	1988	1989	1990 2000	2001			
1983	1984	1985									
1983	1984	1985									
1983	1984	1985 1995	1996	1997	1998	1999	2000	2001	2002		
1983	1984	1985 1995	1996	1997	1998	1999	2000	2001	2002		
1983	1984	1985 1995	1996	1997	1998	1999	2000	2001	2002		
1983 1993 2003	1984	1985 1995 2005	1996 2006	1997 2007	1998 2008	1999 2009	2000	2001	2002		

Survey period

Survey frequency

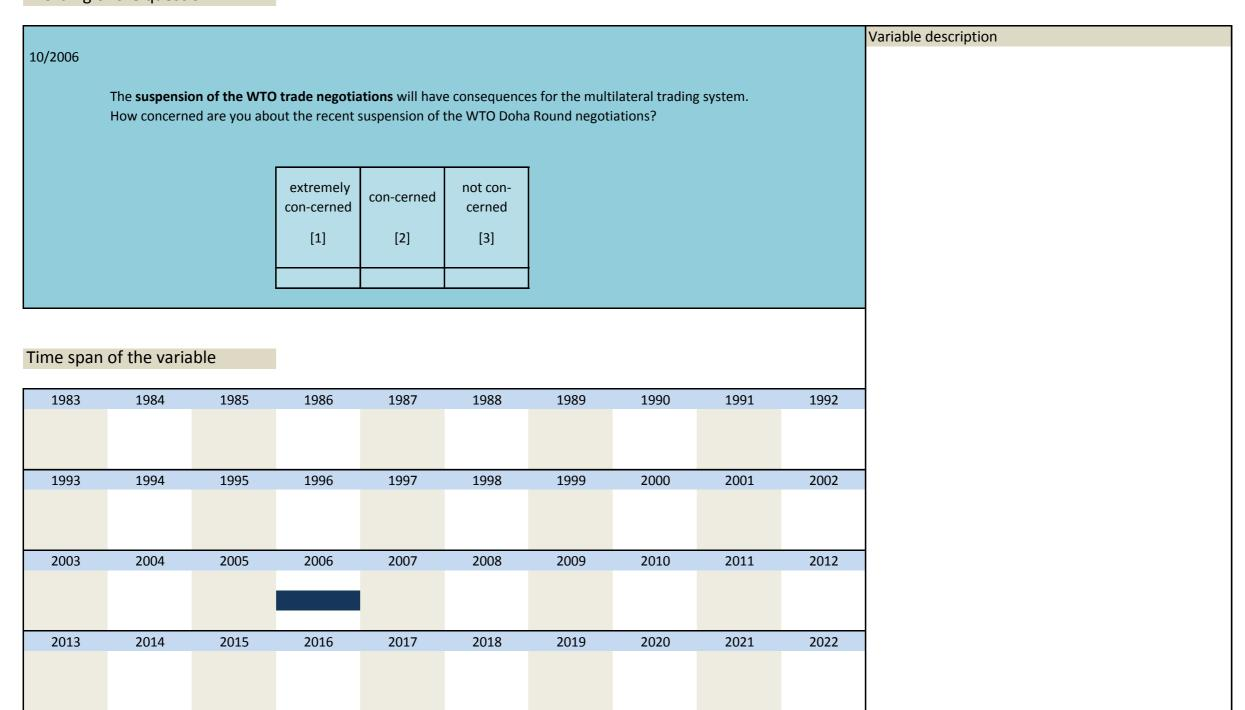
Survey frequency

3.146)	sq_200607						2006			Jul
			importance of	f business shap	oing internet g	overnance				
Wording	of the questi	on								
										Variable description
07/2006										·
	How importa governance?	nt is it to you tl	hat business p	lay an active ro	ole in shaping t	future develop	oments in the I	nternet		
			extremely important	important	not important [3]					
Time spai	n of the varia	able								
1983	1984	1985	1986	1987	1988	1989	1990	1991	1992	
1993	1994	1995	1996	1997	1998	1999	2000	2001	2002	

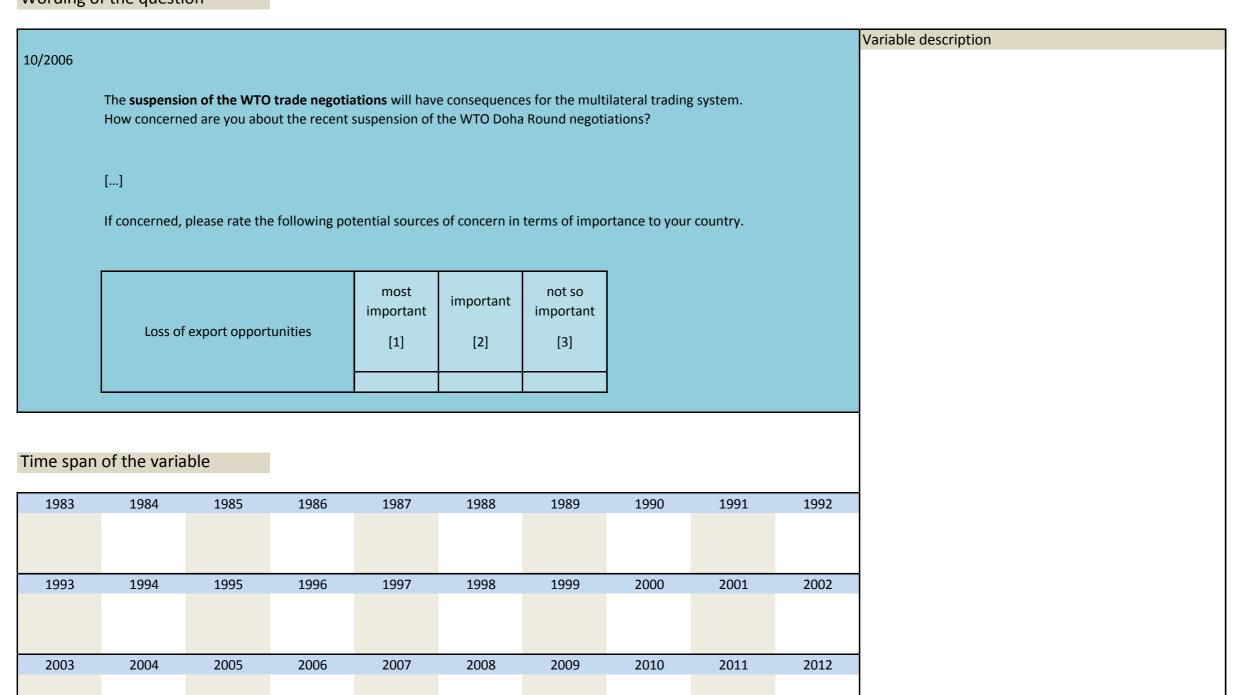
Survey period

20	003	2004	2005	2006	2007	2008	2009	2010	2011	2012
20)13	2014	2015	2016	2017	2018	2019	2020	2021	2022

Nr.	Name	Label	Survey period	Survey frequency	
3.147)	sq_200610_1	WTO negotiation suspension concerns	2006	Oct	



Nr.	Name	Label	Survey period	Survey frequency
3.148)	sq_200610_2	WTO negotiation suspension concerns: export	2006	Oct
3.110)	34_200010_2	opportunities	2000	



2013	2014	2015	2016	2017	2018	2019	2020	2021	2022

Label Survey period Survey frequency Nr. Name

Oct

WTO negotiation suspension concerns: protectionism

3.149)

sq_200610_3

Wording of the question Variable description 10/2006 The **suspension of the WTO trade negotiations** will have consequences for the multilateral trading system. How concerned are you about the recent suspension of the WTO Doha Round negotiations? [...] If concerned, please rate the following potential sources of concern in terms of importance to your country. not so most important important important Rise in protectionism [1] [2] [3] Time span of the variable

Nr.	Name	Label	Survey period	Survey frequency
3.150)	sq_200610_4		2006	Oct
		WTO negotiation suspension concerns: trade disputes		

Wording of the question Variable description 10/2006 The suspension of the WTO trade negotiations will have consequences for the multilateral trading system. How concerned are you about the recent suspension of the WTO Doha Round negotiations? [...] If concerned, please rate the following potential sources of concern in terms of importance to your country. most not so important important important Increase in trade disputes [1] [2] [3] Time span of the variable

2013	2014	2015	2016	2017	2018	2019	2020	2021	2022

Nr.	Name	Label	Survey period	Survey frequency
3.151)	sq_200610_5	WTO negotiation suspension concerns: bilateral	2006	Oct
		agreements		

10/2006									
	The suspensi	on of the WTC) trade negoti:	ations will have	e conseguence	es for the multi	lateral trading	system	
						Round negotia		, system.	
		,				Ü			
	[]								
	If concorned	nlaasa rata th	o following no	tantial courses	of concorn in	tarms of impo	tanca ta vaur	country	
	ii concerned,	piease rate tri	e ronowing po	tential sources	s or concern in	terms of impor	tance to your	country.	
				most		not so			
				important	important	important			
	More	bilateral agree	ements		[2]				
				[1]	[2]	[3]			
T:		م ا ما							
rime spa	n of the varia	inie							
		ibic							
1983	1984		1986	1987	1988	1989	1990	1991	1992
1983	1984	1985	1986	1987	1988	1989	1990	1991	1992
1983	1984		1986	1987	1988	1989	1990	1991	1992
		1985							
1983	1984		1986 1996	1987	1988 1998	1989	1990	1991	1992
		1985							
		1985							
1993	1994	1985 1995	1996	1997	1998	1999	2000	2001	2002
		1985							
1993	1994	1985 1995	1996	1997	1998	1999	2000	2001	2002
1993	1994	1985 1995 2005	1996 2006	1997 2007	1998 2008	1999 2009	2000	2001	2002
1993	1994	1985 1995	1996	1997	1998	1999	2000	2001	2002

Nr.	Name	Label	Survey period	Survey frequency
3.152)	sq_200701_1		2007	Jan

public debate based on evidence: economic growth

Wording of the question

Variable description 01/2007 Do you think that the **public debate** in your country is, in general, **based on well established statistical** evidence? Public debate issues: undecided yes no [1] [2] [3] Economic growth (GDP, etc.) Time span of the variable

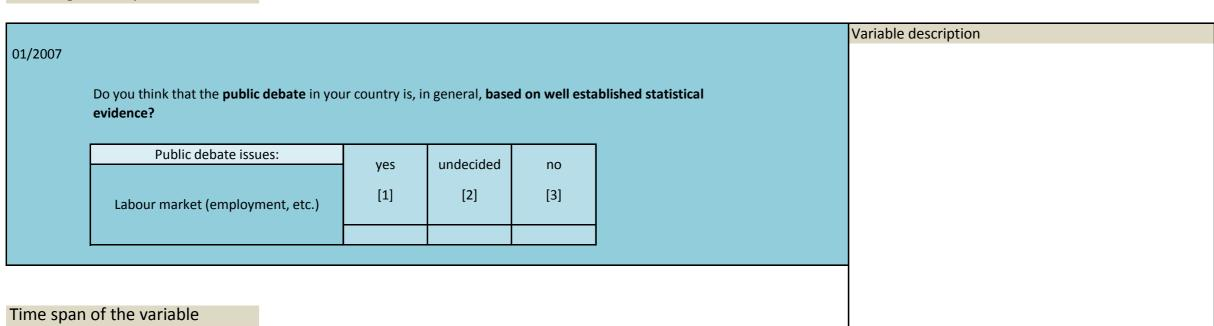
Variable description	Northing of the question	### Particular for the question #### Particular foreign of the question ###################################	.153)			Label				Survey per	iou		Survey frequency
Mariable description	Control Cont	Description -	sq_200701	_2	nublic dobate	a bacad an ayid	lonco: financia	l conditions	2007			Jan	
Daily Strike Daily Strike Daily Strike Daily Strike Daily	Display of thine Proof the positive debate in year country (s. in general, based on well established statistical evolutions (criticism (criti	10 10 10 10 10 10 10 10	Mording (of the auesti	on	public debate	e based on evid	ence. Illiancia	Conditions				
Do you think that the public debate in your country is, in general, based on well established statistical endering (inflation, etc.) (1) (2) (5) (5) (5) (5) (7) (Document of the state of the	Comparison of the variable	vorumig c	or the questi	011								Variable description
Public debate issues:	Public debate muscos	Profession of the variable 1992 1996 1997 1998 1999 1999 1999 1991 1992 1992 1994 1995 1996 1997 1998 1999 2000 2001 2012 2012 2012 2014)1/2007			variable description							
Time span of the variable 1995 1996 1997 1998 1999	1996 1996 1996 1998 1997 1998 1999 2007 2008 2007 2008 2007 2007	Financial canditions further on, etc., 12			that the publi								
Time span of the variable 1983	Financial conditions (inflations, etc.) 13 23 131	Time span of the variable		Put	olic debate iss	ues:]			
Time span of the Variable 1993	Time span of the variable 1983	Time span of the variable 1998		Financial c	conditions (inf	lation etc.)							
1981 1984 1985 1986 1987 1988 1989 1990 1991 1992 1993 1994 1995 1996 1997 1998 1999 2000 2001 2002 2001 2004 2005 2006 2007 2008 2009 2010 2011 2012 2013 2014 2015 2016 2017 2018 2019 2020 2021 2022 Nr. Name Label Survey period Survey frequency 3.154) sq_200701_3 public debate based on evidence: public finance 2007 Jain Wording of the question 01/2007 Do you think that the public debate in your country is, in general, based on well established statistical evidence? Public finance (public dericit, etc.) [1] [2] [3] Time span of the variable 1983 1984 1985 1985 1987 1988 1989 1990 1991 1992 1993 1994 1995 1995 1996 1997 1998 1999 2000 2001 2002	1983 1984 1985 1986 1987 1988 1989 1990 1991 1992 1983 1984 1985 1986 1997 1988 1999 2000 2001 2002 2013 2014 2015 2016 2017 2018 2019 2029 2021 2022 2013 2014 2015 2016 2017 2018 2019 2029 2021 2022 NV. Name Label Survey period Survey frequency 3.156) 5q_200701_3 public debate based on evidence: public finance 2007 Jan Wording of the question 101/2007 Do you think that the public debate in your country is, in general, based on well established statistical evidence? Public finance (public debate isours: yes undecided no public finance public finance (public dedicit, etc.) 11 [2] [3] Time span of the variable 1093 1994 1995 1998 1997 1988 1999 2000 2001 2002 2003 2004 2005 2006 2007 2008 2009 2010 2011 2022	1988		Fillalicial C	onunions (iiiii	iation, etc.)							
1993 1994 1995 1996 1997 1998 1999 2000 2011 2002	1983 1984 1985 1986 1987 1988 1989 1990 1991 1992 1993 1994 1985 1996 1997 1998 1999 2000 2011 2002 2013 2014 2015 2016 2017 2018 2019 2020 2011 2012 2013 2014 2015 2016 2017 2018 2019 2020 2011 2022 Nr. Name Label Survey period Survey frequency 3 151) 5q_200701_3 public debate based on evidence; public finance 2007 Jan Wording of the question 01/2007 On you think that the public debate is your country is, in general, based on well established statistical evidence; Public finance (public debate is your country is, in general, based on well established statistical evidence; Public finance (public debate is your country is, in general, based on well established statistical evidence; 1193 1994 1995 1998 1997 1988 1999 1990 1991 1991 1992 Time span of the variable 1193 1994 1995 1998 1997 1998 1999 2000 2001 2002 2003 2004 2005 2006 2007 2008 2009 2010 2011 2022 2013 2014 2015 2016 2017 2018 2019 2020 2011 2022	1988 1986 1985 1986 1987 1988 1989 2000 2001 2002											
1993 1994 1995 1996 1997 1998 1999 2000 2011 2002	1993 1994 1995 1996 1997 1998 1999 2000 2001 2002	1968 1994 1995 1996 1997 1998 1999 2000 2011 2012	îme span	of the varia	ible								
2003 2004 2005 2006 2007 2008 2009 2010 2011 2012 2013 2014 2015 2016 2017 2018 2019 2020 2021 2022 Nr. Name Label Survey period Survey frequency 3.154) sq 200701_3 public debate based on evidence: public finance 2007 Jan Wording of the question 101/2107 Do you think that the public debate in your country is, in general, based on well established statistical evidence? Public finance (public deficit, etc.) [1] [2] [3] Time span of the variable 1983 1984 1985 1986 1987 1988 1989 1990 1991 1992 1093 1994 1995 1996 1997 1998 1999 2000 2001 2002	2003	2013 2014 2015 2016 2017 2018 2019 2010 2011 2012 2013 2014 2015 2016 2017 2018 2019 2020 2021 2022 Nr. Name Label Survey period Survey frequency 3.154) Sq. 200701_3 public debate based on evidence: public finance 2007 Jan Wording of the question 0.1/2007 Do you think that the public debate in your country is, in general, based on well established statistical evidence? Public debate issues: yes undecided no public debate in your country is, in general, based on well established statistical evidence? Public debate issues: yes undecided no public debate in your country is, in general, based on well established statistical evidence? Public debate issues: yes undecided no public debate in your country is, in general, based on well established statistical evidence? Public debate issues: yes undecided no public debate in your country is, in general, based on well established statistical evidence? Public debate issues: yes undecided no public debate in your country is, in general, based on well established statistical evidence? Public debate issues: yes undecided no public debate in your country is, in general, based on well established statistical evidence? Public debate issues: yes undecided no public debate in your country is, in general, based on well established statistical evidence? Public debate issues: yes undecided no public debate in your country is, in general, based on well established statistical evidence? Public debate issues: yes undecided no public debate in your country is, in general, based on well established statistical evidence? Public debate issues: yes undecided no public debate in your country is, in general, based on well established statistical evidence? Public debate issues: yes undecided no public debate in your country is, in general, based on well established statistical evidence? Public debate issues: yes undecided no public debate in your country is, in general, based on well established statistical evidence?	1983	1984	1985	1986	1987	1988	1989	1990	1991	1992	
2003 2004 2005 2006 2007 2008 2009 2010 2011 2012 2013 2014 2015 2016 2017 2018 2019 2020 2021 2022 Nr. Name Label Survey period Survey frequency 3.154) sq 200701_3 public debate based on evidence: public finance 2007 Jan Wording of the question 101/2107 Do you think that the public debate in your country is, in general, based on well established statistical evidence? Public finance (public deficit, etc.) [1] [2] [3] Time span of the variable 1983 1984 1985 1986 1987 1988 1989 1990 1991 1992 1093 1994 1995 1996 1997 1998 1999 2000 2001 2002	2003	2013 2014 2015 2016 2017 2018 2019 2010 2011 2012 2013 2014 2015 2016 2017 2018 2019 2020 2021 2022 Nr. Name Label Survey period Survey frequency 3.154) Sq. 200701_3 public debate based on evidence: public finance 2007 Jan Wording of the question 10.72007 Do you think that the public debate in your country is, in general, based on well established statistical evidence? Public debate issues:											
2013 2014 2015 2016 2017 2018 2019 2020 2021 2022 Nr. Name Label Survey period Survey frequency 3.154) sq_200701_3 public debate based on evidence: public finance 2007 Jan Wording of the question 01/2007 Do you think that the public debate in your country is, in general, based on well established statistical evidence? Public debate issues:	2013 2014 2015 2016 2017 2018 2019 2020 2021 2022 Nr. Name Label Survey period Survey frequency 3.154) 8q_200701_3 public debate based on evidence: public finance 0.2007 Jan Wording of the question Do you think that the public debate in your country is, in general, based on well established statistical evidence? Public finance (public deficit, etc.) yes undecided no Public finance (public deficit, etc.) [1] [2] [3] Time span of the variable 1983 1984 1985 1986 1987 1988 1989 1990 1991 1992 1993 1994 1995 1996 1997 1998 1999 2000 2001 2002 2003 2004 2005 2006 2007 2008 2009 2010 2011 2012	2013 2014 2015 2016 2017 2018 2019 2020 2021 2022	1993	1994	1995	1996	1997	1998	1999	2000	2001	2002	
2013 2014 2015 2016 2017 2018 2019 2020 2021 2022 Nr. Name Label Survey period Survey frequency 3.154) Sq_200701_3 public debate based on evidence: public finance 2007 Jan Wording of the question 101/2007 Do you think that the public debate in your country is, in general, based on well established statistical evidence? Public finance (public deficit, etc.) [1] [2] [3] Time span of the variable 1983 1984 1985 1986 1987 1988 1989 1990 1991 1992 1993 1994 1995 1996 1997 1998 1999 2000 2001 2002	2013 2014 2015 2016 2017 2018 2019 2020 2021 2022 Nr. Name Label Survey period Survey frequency 3.154) 8q_200701_3 public debate based on evidence: public finance U2007 Jan Wording of the question Do you think that the public debate in your country is, in general, based on well established statistical evidence? Public finance (public deficit, etc.) 111 121 131 131 Time span of the variable 1983 1984 2085 1986 1987 1988 1989 1990 1991 1992 1993 1994 1995 1996 1997 1998 1999 2000 2001 2002 2003 2004 2005 2006 2007 2008 2009 2010 2011 2012 2013 2014 2015 2016 2017 2018 2019 2020 2021 2022	2013 2014 2015 2016 2017 2018 2019 2020 2021 2022											
Nr. Name Label Survey period Survey frequency 3.154) \$q_200701_3	Nr. Name	Nr. Name Label Survey period Survey frequency 3.1541 Sq_200701_3 public debate based on evidence: public finance 2007 Jan Wording of the question 01/2007 Do you think that the public debate in your country is, in general, based on well established statistical evidence? Public finance [public deficit, etc.] [1] [2] [3] Time span of the variable 1983 1984 1985 1986 1987 1988 1989 1990 1991 1992 1993 1994 1995 1996 1997 1998 1999 2000 2001 2002 2003 2004 2005 2006 2007 2008 2009 2010 2011 2012 2013 2014 2015 2016 2017 2018 2019 2020 2021 2022 Nr. Name Label Survey period Survey frequency 3.1581 sq_200701_4 2007 Jan	2003	2004	2005	2006	2007	2008	2009	2010	2011	2012	
Nr. Name Label Survey period Survey frequency 3.154) \$q_200701_3	Nr. Name	Nr. Name Label Survey period Survey frequency 3.1541 Sq_200701_3 public debate based on evidence: public finance 2007 Jan Wording of the question 01/2007 Do you think that the public debate in your country is, in general, based on well established statistical evidence? Public finance [public deficit, etc.] [1] [2] [3] Time span of the variable 1983 1984 1985 1986 1987 1988 1989 1990 1991 1992 1993 1994 1995 1996 1997 1998 1999 2000 2001 2002 2003 2004 2005 2006 2007 2008 2009 2010 2011 2012 2013 2014 2015 2016 2017 2018 2019 2020 2021 2022 Nr. Name Label Survey period Survey frequency 3.1581 sq_200701_4 2007 Jan											
3.154) sq_200701_3 public debate based on evidence: public finance 2007 Jan Wording of the question 01/2007 Do you think that the public debate in your country is, in general, based on well established statistical evidence? Public debate issues: yes undecided no Public finance (public deficit, etc.) [1] [2] [3] Time span of the variable 1983 1984 1985 1986 1987 1988 1989 1990 1991 1992 1993 1994 1995 1996 1997 1998 1999 2000 2001 2002	Sq_200701_3 public debate based on evidence: public finance 2007 Jan	Sq_200701_3 public debate based on evidence: public finance 2007 Jan	2013	2014	2015	2016	2017	2018	2019	2020	2021	2022	
3.154) sq_200701_3 public debate based on evidence: public finance 2007 Jan Wording of the question 01/2007 Do you think that the public debate in your country is, in general, based on well established statistical evidence? Public debate issues: Public finance (public deficit, etc.) [1] [2] [3] Time span of the variable 1983 1984 1985 1986 1987 1988 1989 1990 1991 1992 1993 1994 1995 1996 1997 1998 1999 2000 2001 2002	Sq_200701_3 public debate based on evidence: public finance 2007 Jan	Sq_200701_3 public dehate based on evidence: public finance 2007 Jan											
3.154) sq_200701_3 public debate based on evidence: public finance 2007 Jan Wording of the question 01/2007 Do you think that the public debate in your country is, in general, based on well established statistical evidence? Public debate issues: Public finance (public deficit, etc.) [1] [2] [3] Time span of the variable 1983 1984 1985 1986 1987 1988 1989 1990 1991 1992 1993 1994 1995 1996 1997 1998 1999 2000 2001 2002	Sq_200701_3 public debate based on evidence: public finance 2007 Jan	Sq_200701_3 public debate based on evidence: public finance 2007 Jan											
Variable description	Variable description	Variable description	Ir.	Name		Label				Survey per	iod		Survey frequency
O1/2007	Variable description	Variable description	(154)	sa 200701	3	nublic debate	e hased on evid	ence: nublic fi	nance	2007			lan
Do you think that the public debate in your country is, in general, based on well established statistical evidence? Public debate issues:	Do you think that the public debate in your country is, in general, based on well established statistical evidence? Public debate issues:	Do you think that the public debate in your country is, in general, based on well established statistical evidence? Public debate issues:	.154)	34_200701		public debate	e basea on evia	erice. public ii	nance	2007			Juli
Do you think that the public debate in your country is, in general, based on well established statistical evidence? Public debate issues:	Do you think that the public debate in your country is, in general, based on well established statistical evidence? Public debate issues:	Do you think that the public debate in your country is, in general, based on well established statistical evidence?	Nording o	C.I									
Do you think that the public debate in your country is, in general, based on well established statistical evidence? Public debate issues: yes undecided no Public finance (public deficit, etc.) [1] [2] [3] Time span of the variable 1983 1984 1985 1986 1987 1988 1989 1990 1991 1992 1993 1994 1995 1996 1997 1998 1999 2000 2001 2002	Do you think that the public debate in your country is, in general, based on well established statistical evidence? Public debate issues:	Do you think that the public debate in your country is, in general, based on well established statistical evidence? Public debate issues:	wording t	of the questi	on	l							
Public debate issues: Public finance (public deficit, etc.) [1] [2] [3] Time span of the variable 1983 1984 1985 1986 1987 1988 1989 1990 1991 1992 1993 1994 1995 1996 1997 1998 1999 2000 2001 2002	Public finance (public deficit, etc.) 1983 1984 1985 1986 1987 1988 1989 1990 1991 1992	Public debate issues: Public finance (public deficit, etc.) (1)		of the questi	on								Variable description
Public finance (public deficit, etc.) [1] [2] [3] Time span of the variable 1983	Public finance (public deficit, etc.) [1] [2] [3] Time span of the variable 1983	Public finance (public deficit, etc.)				c debate in yo	ur country is, in	n general, base	ed on well est	ablished statis	tical		Variable description
Time span of the variable 1983	Time span of the variable 1983	Time span of the variable 1983		Do you think to evidence?	that the publi d		ur country is, in	n general, base	ed on well est	ablished statis	tical		Variable description
1983 1984 1985 1986 1987 1988 1989 1990 1991 1992 1993 1994 1995 1996 1997 1998 1999 2000 2001 2002	1983 1984 1985 1986 1987 1988 1989 1990 1991 1992 1993 1994 1995 1996 1997 1998 1999 2000 2001 2002 2003 2004 2005 2006 2007 2008 2009 2010 2011 2012 2013 2014 2015 2016 2017 2018 2019 2020 2021 2022	1983 1984 1985 1986 1987 1988 1989 1990 1991 1992 1993 1994 1995 1996 1997 1998 1999 2000 2001 2002 2003 2004 2005 2006 2007 2008 2009 2010 2011 2012 2013 2014 2015 2016 2017 2018 2019 2020 2021 2022 Nr. Name Label Survey period Survey frequency 3.155) sq_200701_4 2007 Jan		Do you think to evidence?	that the publi d		yes	undecided	no	ablished statis	tical		Variable description
1983 1984 1985 1986 1987 1988 1989 1990 1991 1992 1993 1994 1995 1996 1997 1998 1999 2000 2001 2002	1983 1984 1985 1986 1987 1988 1989 1990 1991 1992 1993 1994 1995 1996 1997 1998 1999 2000 2001 2002 2003 2004 2005 2006 2007 2008 2009 2010 2011 2012 2013 2014 2015 2016 2017 2018 2019 2020 2021 2022	1983 1984 1985 1986 1987 1988 1989 1990 1991 1992 1993 1994 1995 1996 1997 1998 1999 2000 2001 2002 2003 2004 2005 2006 2007 2008 2009 2010 2011 2012 2013 2014 2015 2016 2017 2018 2019 2020 2021 2022 Nr. Name Label Survey period Survey frequency 3.155) sq_200701_4 2007 Jan		Do you think to evidence?	that the publi c	ues:	yes	undecided	no	ablished statis	tical		Variable description
1983 1984 1985 1986 1987 1988 1989 1990 1991 1992 1993 1994 1995 1996 1997 1998 1999 2000 2001 2002	1983 1984 1985 1986 1987 1988 1989 1990 1991 1992 1993 1994 1995 1996 1997 1998 1999 2000 2001 2002 2003 2004 2005 2006 2007 2008 2009 2010 2011 2012 2013 2014 2015 2016 2017 2018 2019 2020 2021 2022	1983 1984 1985 1986 1987 1988 1989 1990 1991 1992 1993 1994 1995 1996 1997 1998 1999 2000 2001 2002 2003 2004 2005 2006 2007 2008 2009 2010 2011 2012 2013 2014 2015 2016 2017 2018 2019 2020 2021 2022 Nr. Name Label Survey period Survey frequency 3.155) sq_200701_4 2007 Jan		Do you think to evidence?	that the publi c	ues:	yes	undecided	no	ablished statis	tical		Variable description
1993 1994 1995 1996 1997 1998 1999 2000 2001 2002	1993 1994 1995 1996 1997 1998 1999 2000 2001 2002 2003 2004 2005 2006 2007 2008 2009 2010 2011 2012 2013 2014 2015 2016 2017 2018 2019 2020 2021 2022	1993 1994 1995 1996 1997 1998 1999 2000 2001 2002 2003 2004 2005 2006 2007 2008 2009 2010 2011 2012 2013 2014 2015 2016 2017 2018 2019 2020 2021 2022 Nr. Name Label Survey period Survey frequency 3.155) sq_200701_4 2007 Jan	01/2007	Do you think to evidence? Public final	that the publi colic debate iss	ues:	yes	undecided	no	ablished statis	tical		Variable description
	2003 2004 2005 2006 2007 2008 2009 2010 2011 2012 2013 2014 2015 2016 2017 2018 2019 2020 2021 2022	2003 2004 2005 2006 2007 2008 2009 2010 2011 2012 2013 2014 2015 2016 2017 2018 2019 2020 2021 2022 Nr. Name Label Survey period Survey frequency 3.155) sq_200701_4 2007 Jan	01/2007 Fime span	Do you think to evidence? Public final	that the publi colic debate issuance (public debate debat	ues: eficit, etc.)	yes [1]	undecided [2]	no [3]				Variable description
	2003 2004 2005 2006 2007 2008 2009 2010 2011 2012 2013 2014 2015 2016 2017 2018 2019 2020 2021 2022	2003 2004 2005 2006 2007 2008 2009 2010 2011 2012 2013 2014 2015 2016 2017 2018 2019 2020 2021 2022 Nr. Name Label Survey period Survey frequency 3.155) sq_200701_4 2007 Jan	01/2007 Fime span	Do you think to evidence? Public final	that the publi colic debate issuance (public debate debat	ues: eficit, etc.)	yes [1]	undecided [2]	no [3]			1992	Variable description
2003 2004 2005 2006 2007 2008 2009 2010 2011 2012	2013 2014 2015 2016 2017 2018 2019 2020 2021 2022 2018 2019 2020 2021 2022	2013 2014 2015 2016 2017 2018 2019 2020 2021 2022 Nr. Name Label Survey period Survey frequency 3.155) sq_200701_4 2007 Jan	01/2007 Fime span	Do you think to evidence? Public final of the variation 1984	that the publi c olic debate issuance (public debate deba	ues: eficit, etc.) 1986	yes [1] 1987	undecided [2]	no [3] 1989	1990	1991		Variable description
2003 2004 2005 2006 2007 2008 2009 2010 2011 2012	2013 2014 2015 2016 2017 2018 2019 2020 2021 2022 2018 2019 2020 2021 2022	2013 2014 2015 2016 2017 2018 2019 2020 2021 2022 Nr. Name Label Survey period Survey frequency 3.155) sq_200701_4 2007 Jan	01/2007 Fime span	Do you think to evidence? Public final of the variation 1984	that the publi c olic debate issuance (public debate deba	ues: eficit, etc.) 1986	yes [1] 1987	undecided [2]	no [3] 1989	1990	1991		Variable description
		Nr. Name Label Survey period Survey frequency 3.155) sq_200701_4 2007 Jan	01/2007 Fime span 1983	Public final	that the public blic debate issance (public debate) 1985	1986 1996	yes [1] 1987	undecided [2] 1988	no [3] 1989	1990	1991	2002	Variable description
2012		Nr. Name Label Survey period Survey frequency 3.155) sq_200701_4 2007 Jan	01/2007 Fime span 1983	Public final	that the public blic debate issance (public debate) 1985	1986 1996	yes [1] 1987	undecided [2] 1988	no [3] 1989	1990	1991	2002	Variable description
2013 2014 2015 2016 2017 2018 2019 2020 2021 2022	Nr. Name Label Survey period Survey frequency	3.155) sq_200701_4 2007 Jan	01/2007 Time span 1983 1993	Public final 1984 1994 2004	able 1985 2005	1986 1996	yes [1] 1987 1997 2007	undecided [2] 1988 1998	no [3] 1989 1999 2009	1990 2000 2010	2001	2002	Variable description
	Nr. Name Label Survey period Survey frequency	3.155) sq_200701_4 2007 Jan	01/2007 Time span 1983 1993	Public final 1984 1994 2004	able 1985 2005	1986 1996	yes [1] 1987 1997 2007	undecided [2] 1988 1998	no [3] 1989 1999 2009	1990 2000 2010	2001	2002	Variable description
	Survey period Survey frequency	3.155) sq_200701_4 2007 Jan	01/2007 Time span 1983 1993	Public final 1984 1994 2004	able 1985 2005	1986 1996	yes [1] 1987 1997 2007	undecided [2] 1988 1998	no [3] 1989 1999 2009	1990 2000 2010	2001	2002	Variable description
NIV NIOMA LANGU		3.155) sq_200701_4 2007 Jan	01/2007 Time span 1983 1993 2003	Public fina 1984 1994 2004	able 1985 2005	1986 1996 2006	yes [1] 1987 1997 2007	undecided [2] 1988 1998	no [3] 1989 1999 2009	1990 2000 2010	2001	2002	
Nr. Name Label Survey period Survey frequency	3.155) sq_200701_4 Jan	public debate based on evidence: knowledge economy	01/2007 Time span 1983 1993 2003	Public fina 1984 1994 2004	able 1985 2005	1986 1996 2006	yes [1] 1987 1997 2007	undecided [2] 1988 1998	no [3] 1989 1999 2009	1990 2000 2010	2001	2002	
3.155) sq_200701_4 2007 Jan			01/2007 Time span 1983 1993 2003	Public fina 1984 1994 2004 Name	ance (public de 1985 1995 2005	1986 1996 2006 Label	yes [1] 1987 1997 2007	undecided [2] 1988 1998 2008	no [3] 1989 1999 2009	1990 2000 2010 2020 Survey per	2001	2002	Survey frequency
	public debate based on evidence: knowledge economy	WORDING OF THE GUESTION	01/2007 Time span 1983 2003 2013	Public fina Public fina 1984 1994 2004 Name sq_200701	able 1985 2005	1986 1996 2006 Label	yes [1] 1987 1997 2007	undecided [2] 1988 1998 2008	no [3] 1989 1999 2009	1990 2000 2010 2020 Survey per	2001	2002	Survey frequency

01/2007

	Do you think evidence?	that the public	debate in yo	ur country is, ii	n general, base	d on well est	ablished statist	tical	
		blic debate issu ge economy (F		yes [1]	undecided [2]	no [3]			
	of the varia		1000	1007	1000	1000	1000	1001	1002
1983	1984	1985	1986	1987	1988	1989	1990	1991	1992
1993	1994	1995	1996	1997	1998	1999	2000	2001	2002
2003	2004	2005	2006	2007	2008	2009	2010	2011	2012
2013	2014	2015	2016	2017	2018	2019	2020	2021	2022
Nr.	Name Label Survey period								

							0 m 1 0 7 p 0 m			Con requiency
L56)	sq_200701	5					2007			Jan
	_	_	public debate	e based on evid	dence: environ	ment/energy				
ording.	of the questi	on								
oranig	or the questi	OII								
										Variable description
1/2007										
		that the publi c	c debate in you	ur country is, i	n general, base	ed on well est	ablished statis	tical		
	evidence?									
	Pul	olic debate iss	ues:]			
				yes	undecided	no				
	Environm	nent / energy ((pollution)	[1]	[2]	[3]				
							_			
ime spa	n of the varia	ıble								
1983	1984	1985	1986	1987	1988	1989	1990	1991	1992	
1993	1994	1995	1996	1997	1998	1999	2000	2001	2002	
2003	2004	2005	2006	2007	2008	2009	2010	2011	2012	
2003	2001	2303	2300	2007	2300	2303	2310	2311	2012	
					l					
2013	2014	2015	2016	2017	2018	2019	2020	2021	2022	-
2013	2014	2015	2010	2017	2010	2019	2020	2021	2022	

Nr.	Name	Label	Survey period	Survey frequency
3.157)	sa 200701 6	public debate based on evidence: labour market	2007	Jan



1983	1984	1985	1986	1987	1988	1989	1990	1991	1992
1993	1994	1995	1996	1997	1998	1999	2000	2001	2002
2003	2004	2005	2006	2007	2008	2009	2010	2011	2012
2013	2014	2015	2016	2017	2018	2019	2020	2021	2022

Label

Nr.

3.159)

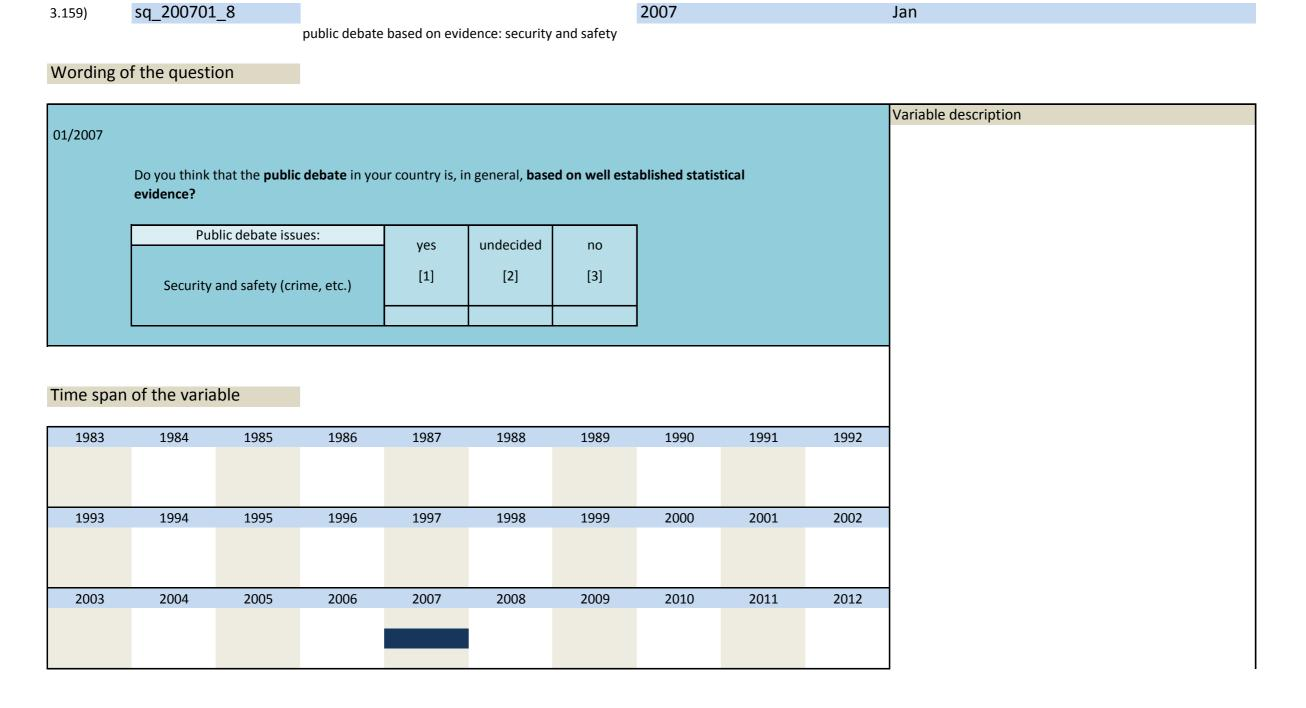
Name

158)	sq_200701	_7					2007			Jan
			public debate	based on evid	lence: social co	nditions				
Vording c	of the questi	on								
1/2007										Variable description
	Do you think t	that the public	c debate in you	ır country is, iı	n general, base	d on well esta	ablished statist	ical		
	Puk	olic debate issu	ues:	yes	undecided	no				
	Social co	nditions (pove	erty, etc.)	[1]	[2]	[3]				
ime span	of the varia	1985	1986	1987	1988	1989	4000			
					2555	1969	1990	1991	1992	
1993	1994	1995	1996	1997	1998	1989	2000	2001	2002	
1993	2004	1995 2005	1996 2006							
				1997	1998	1999	2000	2001	2002	
2003	2004	2005	2006	1997 2007	1998 2008	1999 2009	2000	2001	2002	Survey frequency

Survey period

Survey frequency

Jan



2007

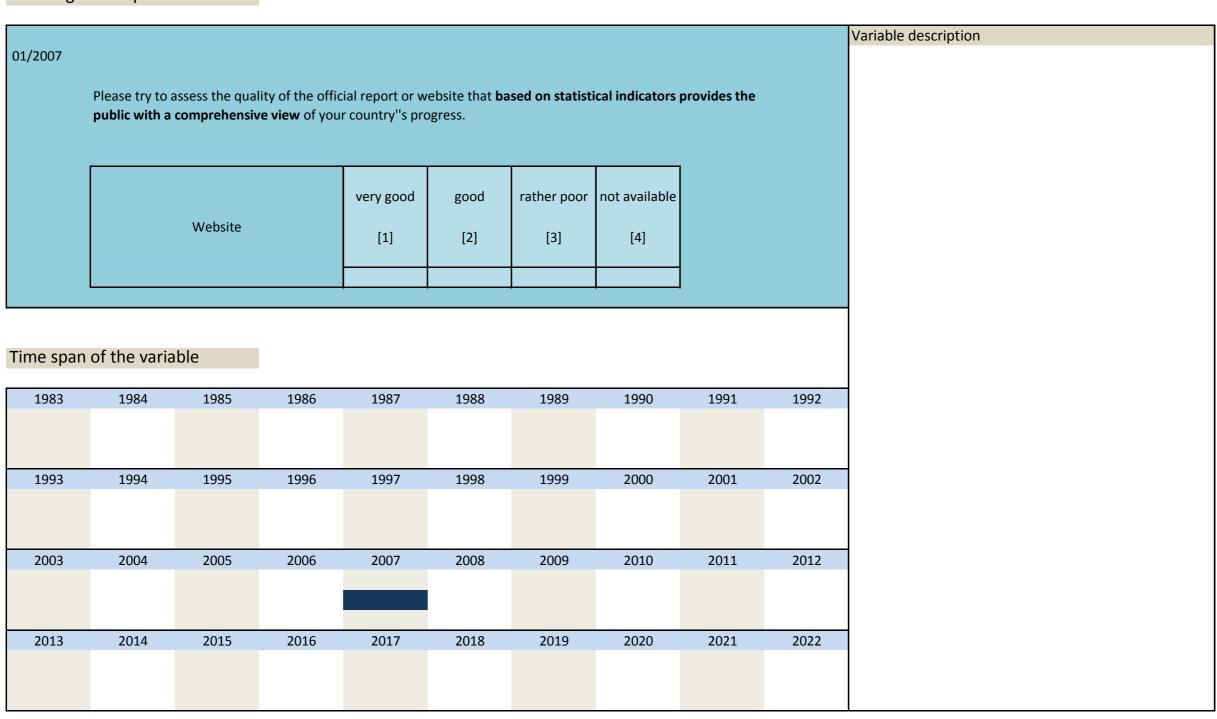
2013	2014	2015	2016	2017	2018	2019	2020	2021	2022

Nr.	Name	Label	Survey period	Survey frequency
3.160)	sq_200701_9	quality of information source: report	2007	Jan

.007										Variable description	on	
				cial report or wo		sed on statisti	cal indicators _l	provides the				
		Report		very good	good	rather poor	not available					
				[-]	[-]	[9]	[.,]					
	of the varia	able 1985	1986	1987	1988	1989	1990	1991	1992			
			1986	1987	1988	1989	1990	1991	1992			
1983 1993			1986	1987	1988	1989	2000	2001	1992 2002			
1983	1984	1985										

Nr.	Name	Label	Survey period	Survey frequency
3.161)	sq_200701_10	quality of information source: website	2007	Jan

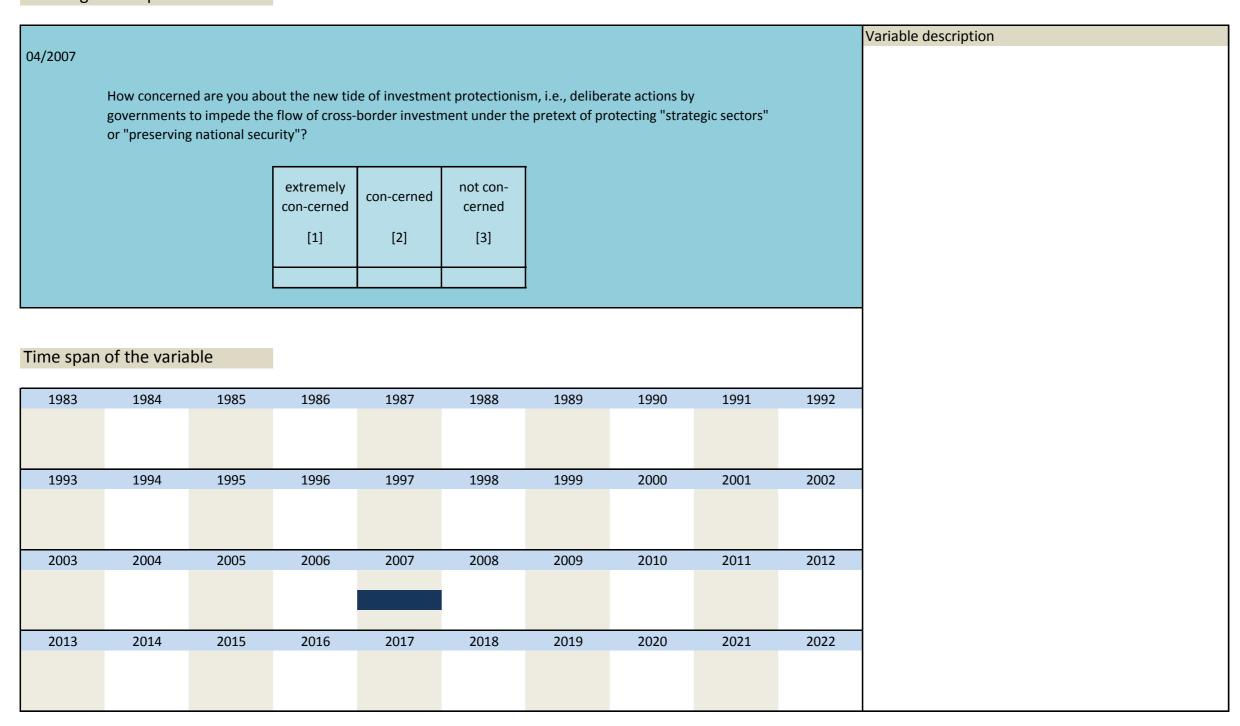
Wording of the question



Nr. Name Label Survey period Survey frequency

3.162) sq_200704_1 investment protectionism concerns 2007 Apr

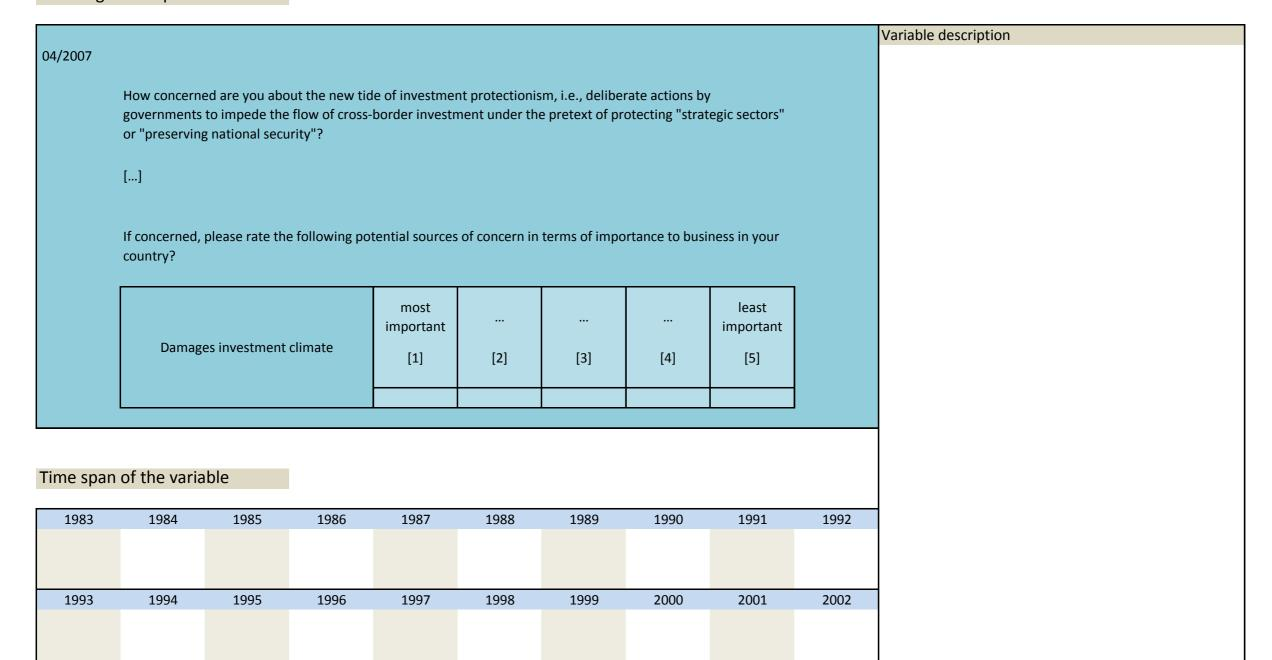
Wording of the question



Nr. Name Label Survey period Survey frequency

3.163) sq_200704_2 investment protectionism concerns: investment climate 2007 Apr

Wording of the question



Nr.	Name	Label	Survey period	Survey frequency
3.164)	sq_200704_3	investment protectionism concerns: costs	2007	Apr

Nr.

Nr.

Name

Name

Label

Label

04/2007										
	How concerned are you about the new tide of investment protectionism, i.e., deliberate actions by governments to impede the flow of cross-border investment under the pretext of protecting "strategic sectors" or "preserving national security"? []									
	[]									
If concerned, please rate the following potential sources of concern in terms of importance to business in your country?										
				most important				least important		
		Increases costs	S	[1]	[2]	[3]	[4]	[5]		
Time spar	n of the varia	able								
1983	1984	1985	1986	1987	1988	1989	1990	1991	1992	
1993	1994	1995	1996	1997	1998	1999	2000	2001	2002	
2003	2004	2005	2006	2007	2008	2009	2010	2011	2012	
2013	2014	2015	2016	2017	2018	2019	2020	2021	2022	

Survey period

Survey frequency

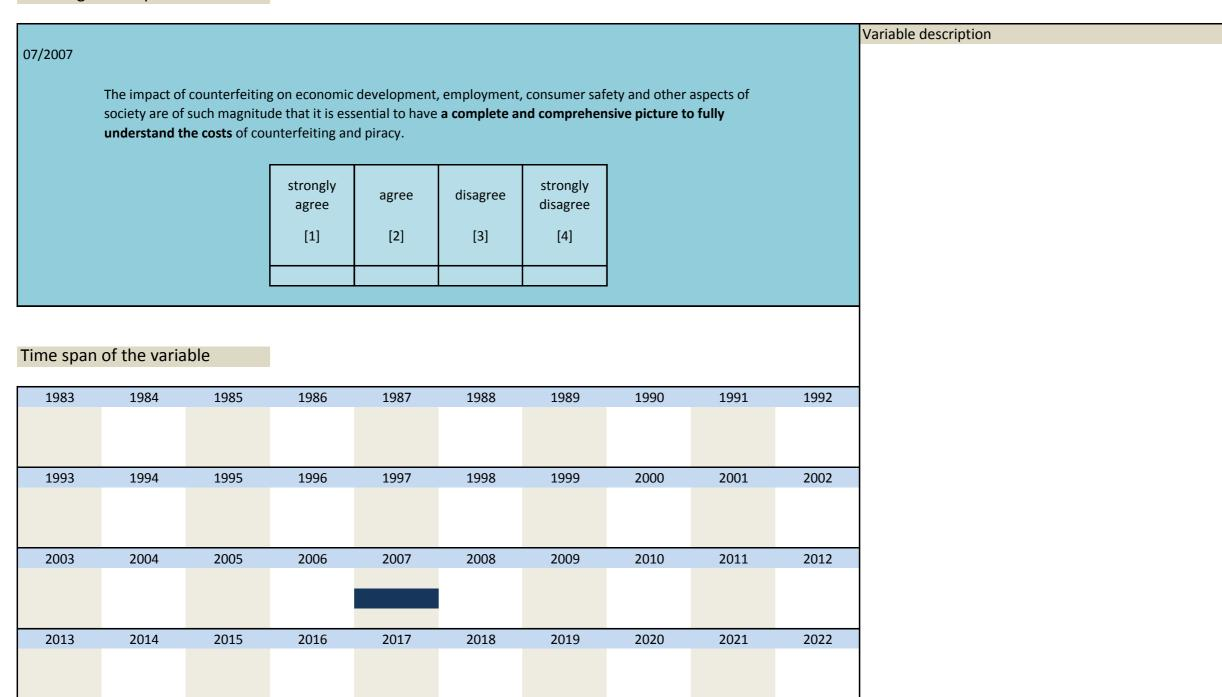
Survey frequency

	sq_200704	_4					2007			Apr
			investment p	rotectionism co	ncerns: comp	etitiveness				
rding (of the questi	on								
										Variable description
2007										Variable description
		to impede the	flow of cross-	le of investmen border investm						
	[]									
	į <i>j</i>									
	If concerned,	please rate the	e following po	tential sources	of concern in	terms of impo	rtance to busi	ness in your		
	country?		01			·		·		
				mant				least		
				most important				least important		
	Decrea	ases competiti	veness	[1]	[2]	[3]	[4]	[5]		
ne spar	n of the varia	ıble								
			1986	1987	1988	1989	1990	1991	1992	
ne spar	n of the varia	1985	1986	1987	1988	1989	1990	1991	1992	
			1986	1987	1988	1989	1990	1991	1992	
			1986 1996	1987	1988 1998	1989	1990	1991	1992	
1983	1984	1985								
1983	1984	1985 1995	1996	1997	1998	1999	2000	2001	2002	
1983	1984	1985								
1983	1984	1985 1995	1996	1997	1998	1999	2000	2001	2002	
1983	1984	1985 1995 2005	1996 2006	2007	1998 2008	1999 2009	2000	2001	2002	
1983	1984	1985 1995	1996	1997	1998	1999	2000	2001	2002	

Survey period

										Variable description
07										
		to impede the	flow of cross	de of investmer -border investm						
	[]									
	If concerned, country?	please rate the	e following po	tential sources	of concern in	terms of impo	rtance to busi	ness in your		
	Forces com	panies to find	alternative	most important				least important		
		markets		[1]	[2]	[3]	[4]	[5]		
me spai	n of the varia	ble								
1983	1984	1985	1986	1987	1988	1989	1990	1991	1992	
1993	1994	1995	1996	1997	1998	1999	2000	2001	2002	
2003	2004	2005	2006	2007	2008	2009	2010	2011	2012	
2013	2014	2015	2016	2017	2018	2019	2020	2021	2022	

Nr.	Name	Label	Survey period	Survey frequency	
3.167)	sq_200707_1	necessary to have comprehensive picture of	2007	Jul	
		counterfeiting			



1	Nr.	Name	Label	Survey period	Survey frequency
3	3.168)	sq_200707_2	actions against counterfeiting required	2007	Jul

Nr.

Name

Label

07/2007											
No matter what the actual total cost of counterfeiting and piracy might be, the problem is of such magnitude that it requires strong and sustained actions from governments and businesses.											
			strongly agree [1]	agree	disagree [3]	strongly disagree [4]					
			[+]	[~]	[2]	[۴]					
Time spar	n of the varia	ble 1985	1986	1987	1988	1989	1990	1991	1992		
1993	1994	1995	1996	1997	1998	1999	2000	2001	2002		
2003	2004	2005	2006	2007	2008	2009	2010	2011	2012		
2013	2014	2015	2016	2017	2018	2019	2020	2021	2022		

Survey period

Survey frequency

	sq_200707	7_3	more resources and enforcement required against counterfeiting			2007			Jul	
Wording (of the quest	ion	l							
07/2007										Variable description
		provide strong	ing and piracy v ger enforcemer							
			strongly agree [1]	agree	disagree	strongly disagree [4]				
ime spar	n of the varia	able								
Time spar 1983	n of the varia	able 1985	1986	1987	1988	1989	1990	1991	1992	
			1986	1987	1988	1989	1990	1991	1992	
1983	1984	1985								
1983	1984	1985								

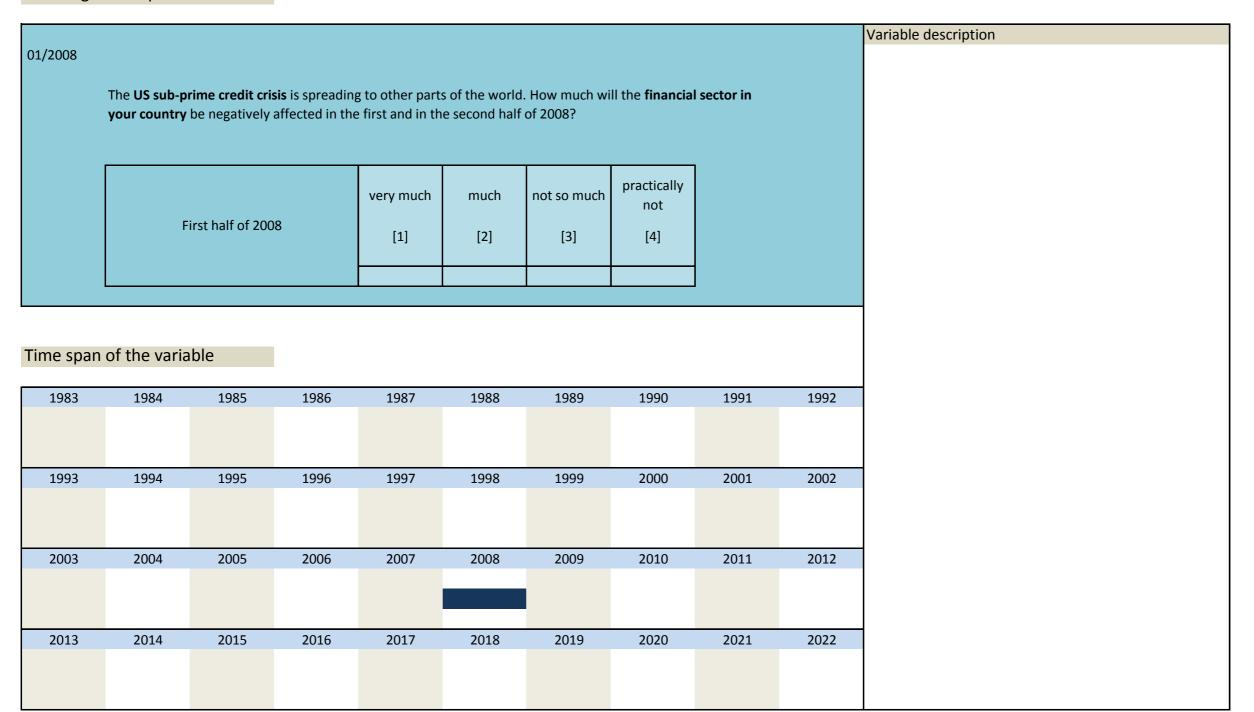
	Nr.	Name	Label	Survey period	Survey frequency
3.170) sq_200710_1 sovereign wealth funds concerns 2007 Oct	3.170)	sq_200710_1	sovereign wealth funds concerns	2007	Oct

Wording of the question

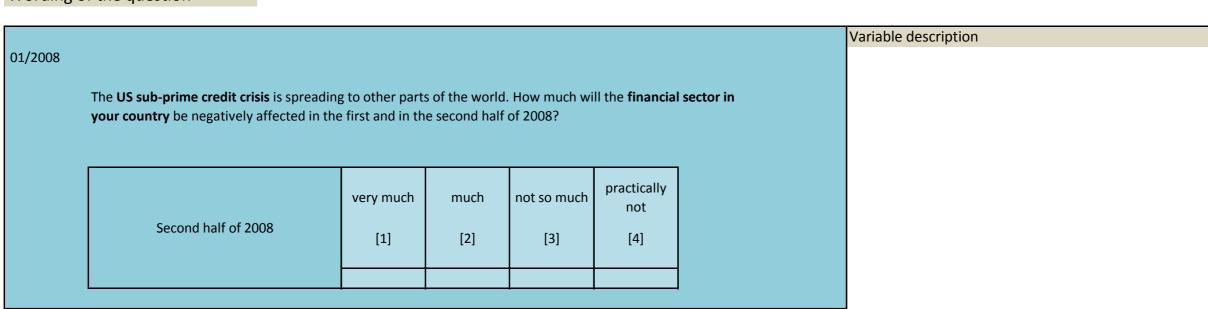
Lately, large investment funds owned or controlled by certain governments have aroused concern - mainly on the grounds of security or political interference in business decisions - by taking over or buying important stakes in foreign private companies. How concerned are you that the activities of the so-called sovereign wealth funds will become an increasingly-used pretext to introduce protectionist restrictions on foreign inward investment?

			very con- cerned [1]	con-cerned	not con- cerned				
1983	of the varia	1985	1986	1987	1988	1989	1990	1991	1992
1993	1994	1995	1996	1997	1998	1999	2000	2001	2002
2003	2004	2005	2006	2007	2008	2009	2010	2011	2012
2013	2014	2015	2016	2017	2018	2019	2020	2021	2022

Nr.	Name	Label	Survey period	Survey frequency
3.171)	sq_200801_1	sub-prime credit crisis effects in first half of 2008	2008	Jan



Nr.	Name	Label	Survey period	Survey frequency
3.172)	sq_200801_2		2008	Jan
		sub-prime credit crisis effects in second half of 2008		



83	1984	1985	1986	1987	1988	1989	1990	1991	1992
1993	1994	1995	1996	1997	1998	1999	2000	2001	2002
2003	2004	2005	2006	2007	2008	2009	2010	2011	2012
2013	2014	2015	2016	2017	2018	2019	2020	2021	2022

Nr.	Name	Label	Survey period	Survey frequency
3.173)	sq_200801_3	internet shutdown impact	2008	Jan

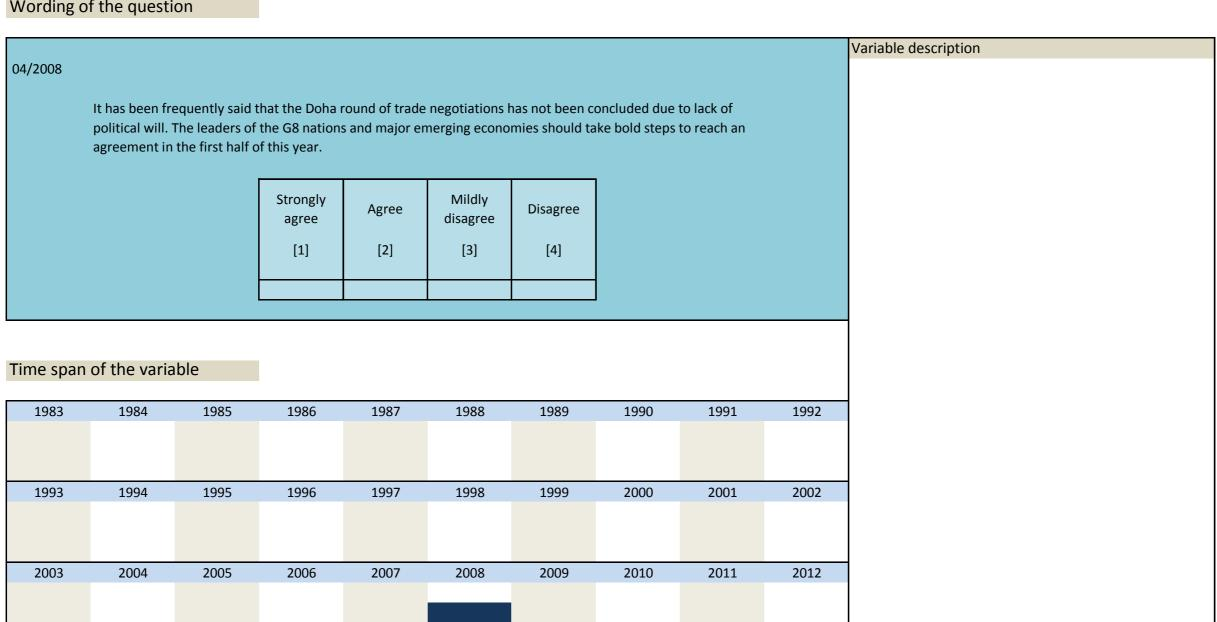
/2008										Variable description	
	If the Interne country's eco	t completely sh nomy?	nut down for a	day worldwid	e, what do you	ı predict would	d be the impac	t on your			
				- business wou to informatior			[1]				
		major	impact, but b	usiness would	continue to fu	nction	[2]				
			minor imp	act - with perio	odic delays		[3]				
		minim	nal - businesse	s would cope v	with little disru	uption	[4]				
	of the varia	able 1985	1986	1987	1988	1989	1990	1991	1992		
			1986	1987	1988	1989	1990	1991	1992		
1983			1986	1987	1988	1989	1990 2000	1991 2001	1992 2002		
1983 1993 2003	1984	1985									

Nr.	Name		Label				Survey pe	riod		Survey frequency
3.174)	sq_200803	L_4					2008			Jan
			stakeholders (developing int	ernet functior	ning policies				
Wording o	f the quest	ion								
										Variable description
01/2008										
	Should polici	es that affect t	the functioning	of the Interne	t be develope	d with the inpu	ıt of all stakel	nolders, such		
			ivil society and			a mar are mpt	at of an stailer	iolacio, sacii		
		T						1		
		yes, dee	per, ongoing m	ultistakeholde	r consultation	required	[1]			
		yes, but only	y periodic consu	ıltation is nece	essary with all	stakeholders	[2]			
			no consult	ation should b	e optional		[3]			
		no, policy d	evelopment reg	garding the Intocal authoritie		be left to the	[4]			
								_		
Time span	of the varia	able								
1983	1984	1985	1986	1987	1988	1989	1990	1991	1992	

1993	1994	1995	1996	1997	1998	1999	2000	2001	2002
2003	2004	2005	2006	2007	2008	2009	2010	2011	2012
2003	200.	2003	2000	2007	2000	2003	2010	2011	2012
2013	2014	2015	2016	2017	2018	2019	2020	2021	2022

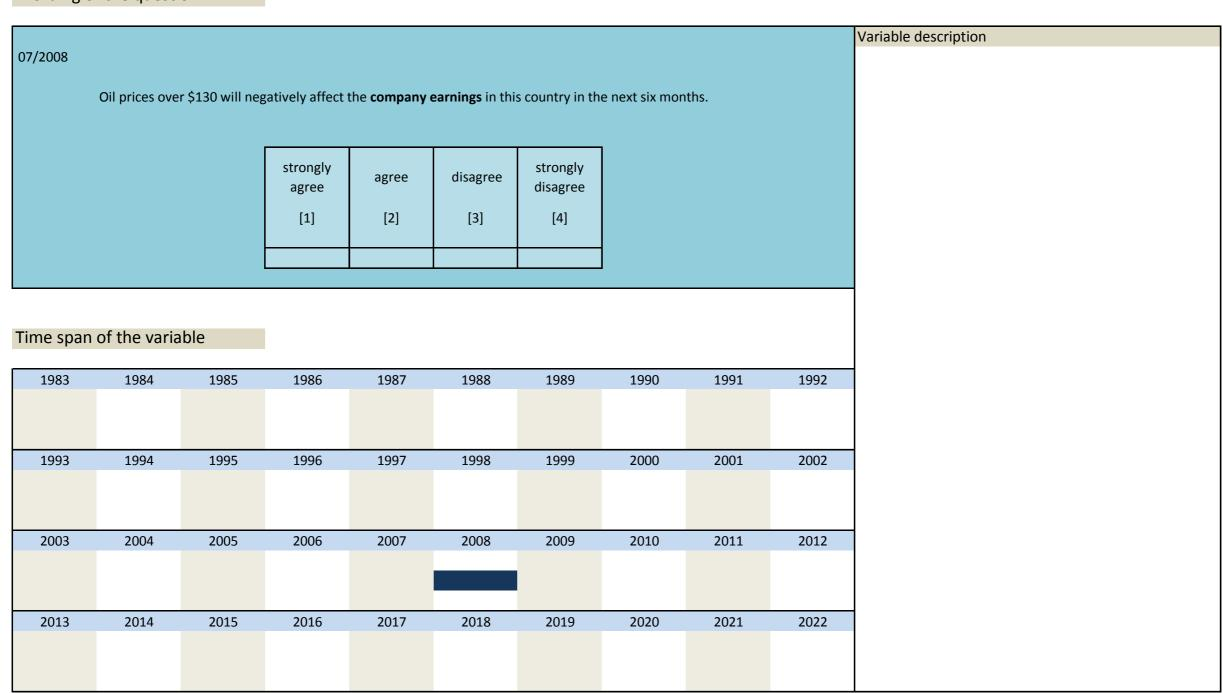
							Survey peri			Survey frequency	
75)	sq_200804	1	impact of succ	ecceful Dobo r	ound nagatisti	ions	2008			Anr	
75)	34_200804		impact of succ	essiui Dona i	ound negotiati	OHS	2006			Apr	
ording	of the questi	on									
										Variable description	
/2008											
	If the Doha ro	ound of trade	negotiations is	successfully	concluded in 20	008, what impa	act will it have	on the global			
	economy?										
			Very positive and	Positive	Rather small	No impact					
			noticable	impact	impact	on the global economy					
			impact								
			[1]	[2]	[3]	[4]					
ne spai	n of the varia	ible									
				1987	1988	1989	1990	1991	1992		
me spai	n of the varia	ible 1985	1986	1987	1988	1989	1990	1991	1992		
				1987	1988	1989	1990	1991	1992		
				1987	1988	1989	1990	1991	1992		
1983	1984	1985	1986								
1983	1984	1985	1986								
1983	1984	1985	1986								
1983	1984	1985 1995	1986	1997	1998	1999	2000	2001	2002		
1983	1984	1985 1995	1986	1997	1998	1999	2000	2001	2002		
1983	1984	1985 1995	1986	1997	1998	1999	2000	2001	2002		
1983 1993 2003	1984	1985 1995 2005	1986 1996 2006	1997 2007	1998 2008	1999 2009	2000	2001	2002		

Nr.	Name	Label	Survey period	Survey frequency
3.176)	sq_200804_2	no conclusion due to lack of political will	2008	Apr

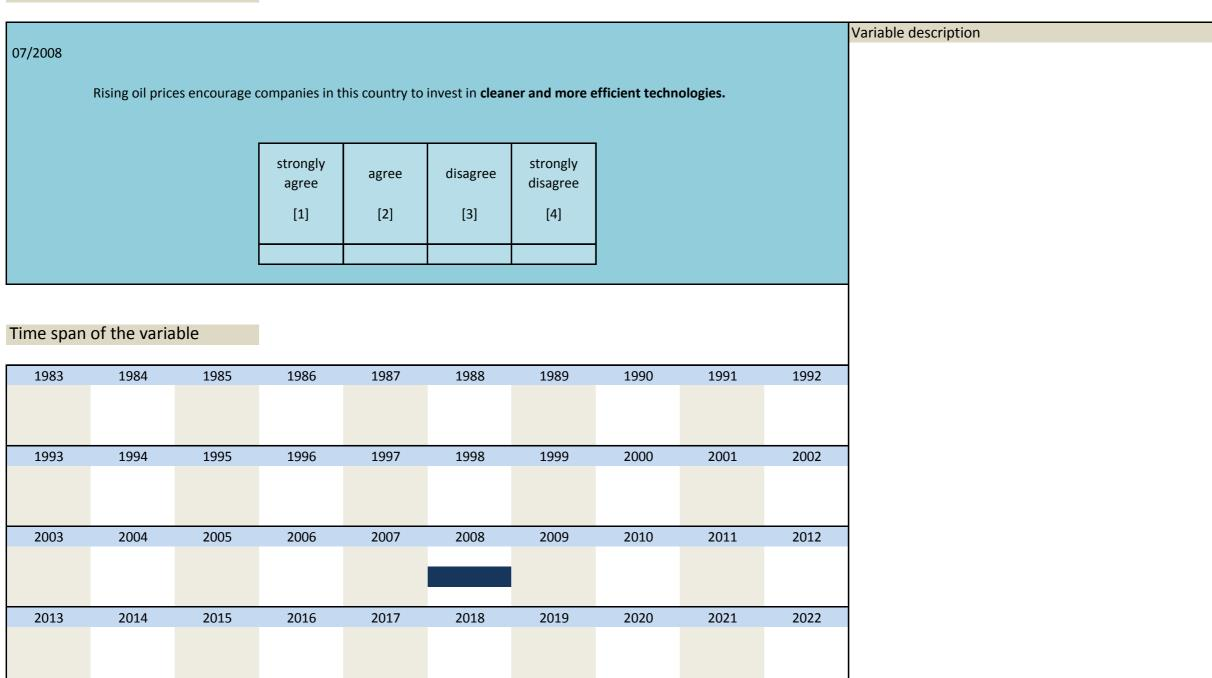


2013	2014	2015	2016	2017	2018	2019	2020	2021	2022

Nr.	Name	Label	Survey period	Survey frequency
3.177	sq_200807_1	negative effect of oil prices	2008	Jul



Nr.	Name	Label	Survey period	Survey frequency
3.178)	sq_200807_2	other technologies due to oil prices	2008	Jul

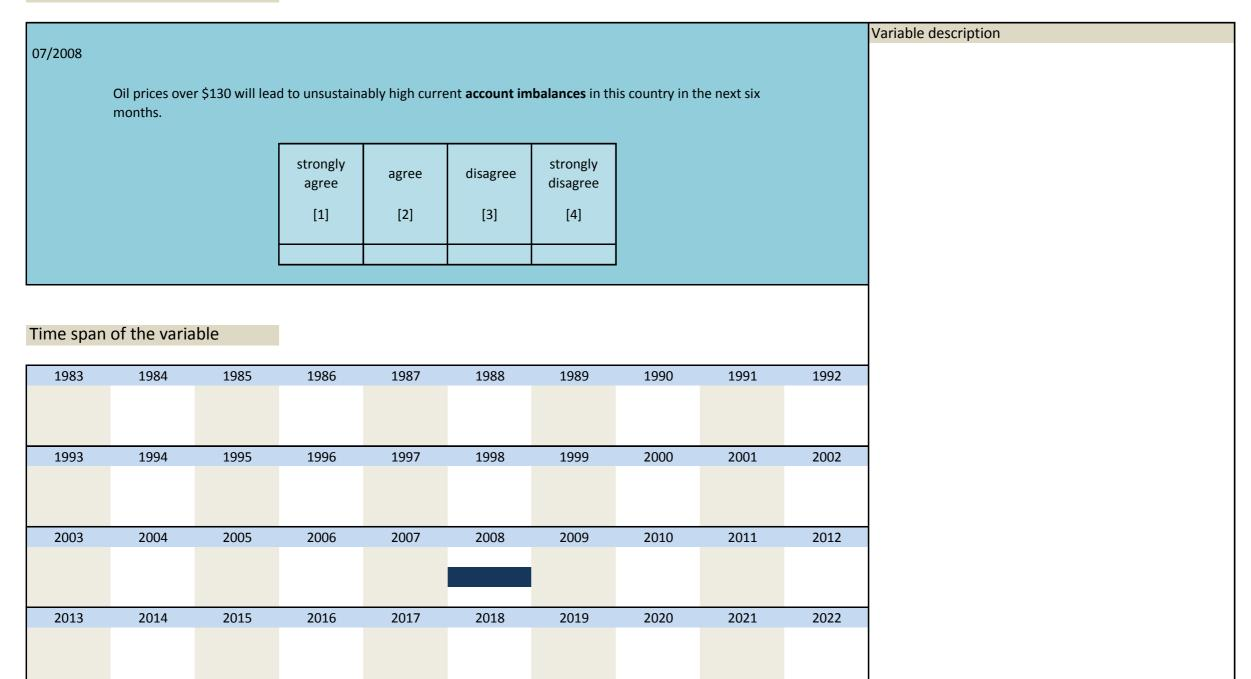


Nr.	Name	Label	Survey period	Survey frequency
3.179)	sq_200807_3	fossil fuel prices challenge enrgy needs	2008	Jul

										Variable description
2008										variable description
			il fuel sources							
	tandem with	oil, will serious	sly impair the a	bility of the e	conomy of this	country to me	eet ist energy r	needs.		
			strongly	agree	disagree	strongly				
			agree	ugice	disagree	disagree				
			[1]	[2]	[3]	[4]				
ne span	of the varia	ble								
1983	1984	1985	1986	1987	1988	1989	1990	1991	1992	
1993	1994	1995	1996	1997	1998	1999	2000	2001	2002	
	200 .	2000	2000	2007	2000	2000			2002	
2003	2004	2005	2006	2007	2008	2009	2010	2011	2012	
2013	2014	2015	2016	2017	2018	2019	2020	2021	2022	

IVI.	Name	Lanei	Survey period	Survey frequency
3.180)	sq_200807_4	account imbalances due to oil prices	2008	Jul

Wording of the question



Nr.	Name	Label	Survey period	Survey frequency
3.181)	sq_200807_5	disequilibrium due to oil prices	2008	Jul

Wording of the question

O7/2008

Oil prices over \$130 will create disequilibrium and enforce recessionary tendencies in the global economy in 2008.

			strongly agree [1]	agree [2]	disagree [3]	strongly disagree [4]			
Time span									
1983	1984	1985	1986	1987	1988	1989	1990	1991	1992
1993	1994	1995	1996	1997	1998	1999	2000	2001	2002
2003	2004	2005	2006	2007	2008	2009	2010	2011	2012
2013	2014	2015	2016	2017	2018	2019	2020	2021	2022

Nr.	Name		Label				Survey per	iod		Survey frequency
3.182)	sq_200810	_1	Doha round di	ifficulties affe	ct climate char	nge	2008			Oct
Wording	of the questi	on								
10/2008										Variable description
10/2000			national cooper ntal agreements			gotiations can	have negative	impact on		
			strongly agree	agree	mildly disagree	disagree				
			[1]	[2]	[3]	[4]				
							_			
Time spa	n of the varia	ble								
Time spa	n of the varia 1984	ble 1985	1986	1987	1988	1989	1990	1991	1992	
			1986	1987	1988	1989	1990	1991	1992	
1983	1984	1985								
1983	1984	1985								
1983	1984	1985 1995	1996	1997	1998	1999	2000	2001	2002	
1983	1984	1985 1995	1996	1997	1998	1999	2000	2001	2002	

.183)	sq_200810_2	unilateral trad		ffect trade mo	re than	2008	Oct
ording/	of the question						
/2008							Variable description
	Introducing unilateral tra national climate change p environmental practices.	oolicies is more li				orovoked by differences in o spread cleaner	
		strongly agree	agree	mildly disagree	disagree		
		[1]	[2]	[3]	[4]		
						j	

Survey frequency

Nr.

Name

Label

1983	1984	1985	1986	1987	1988	1989	1990	1991	1992
1993	1994	1995	1996	1997	1998	1999	2000	2001	2002
2003	2004	2005	2006	2007	2008	2009	2010	2011	2012
2013	2014	2015	2016	2017	2018	2019	2020	2021	2022

Label

Nr.

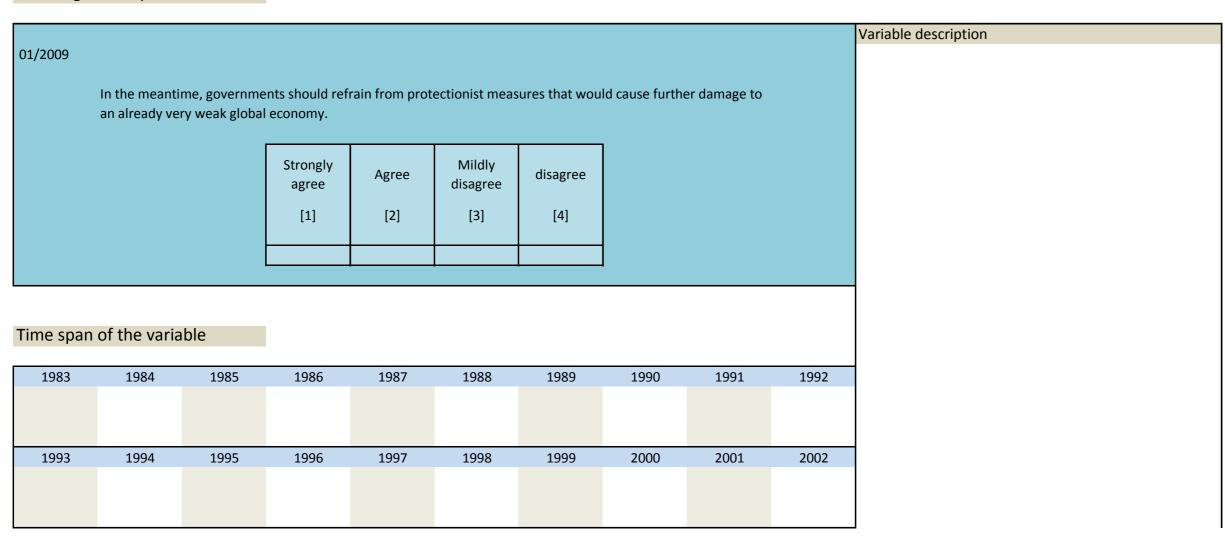
Name

184)	sq_200901	1	Doha round p impacts	otentially miti	gating financia	al crisis	2009			Jan
ording (of the questi	on								
./2009										Variable description
	significant ste	p to help rest	the Doha Rour ore confidence It will mitigate	in global marl	kets and interr	national coope				
			Strongly agree [1]	Agree [2]	Mildly disagree [3]	disagree [4]				
me spar	n of the varia	ble	l							
1983	1984	1985	1986	1987	1988	1989	1990	1991	1992	
1993	1994	1995	1996	1997	1998	1999	2000	2001	2002	
2003	2004	2005	2006	2007	2008	2009	2010	2011	2012	
2013	2014	2015	2016	2017	2018	2019	2020	2021	2022	

Survey period

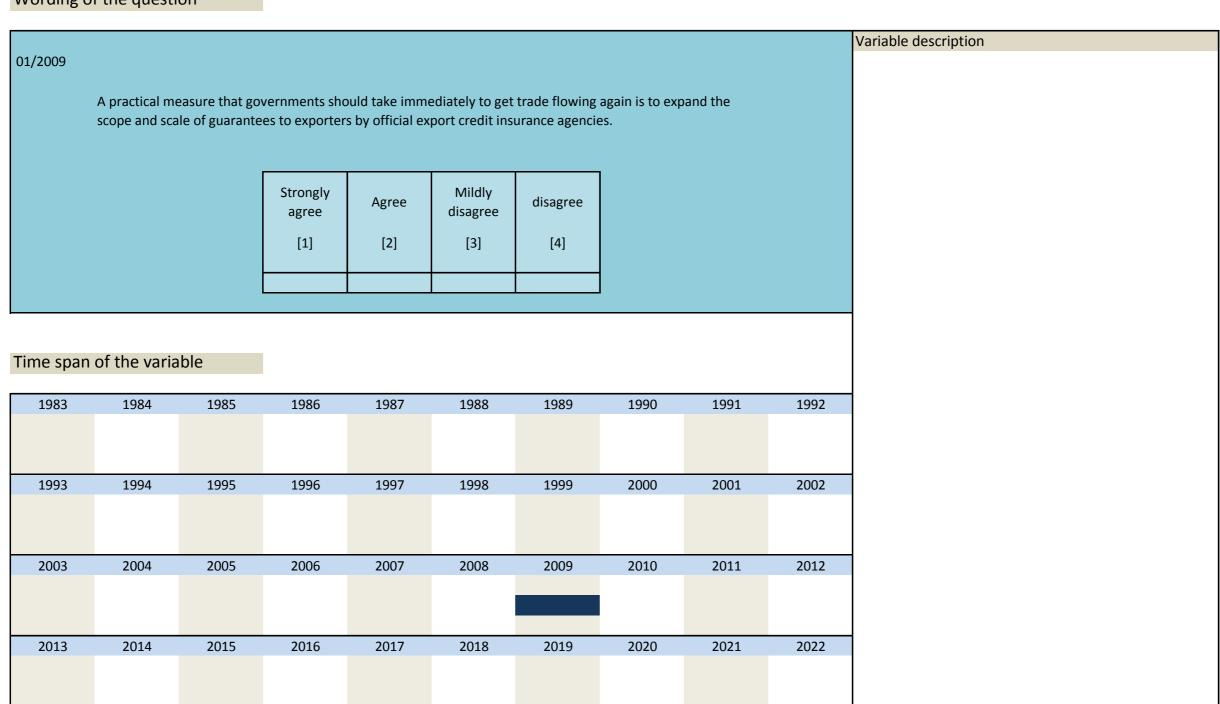
Survey frequency

INI .	Name	Lanei	Survey period	Survey frequency
3.185)	sq 200901 2	gov. should refrain from protectionist measures	2009	Jan
3.1037	54_=6656=_=	Box should remain from proceedionise measures	2005	

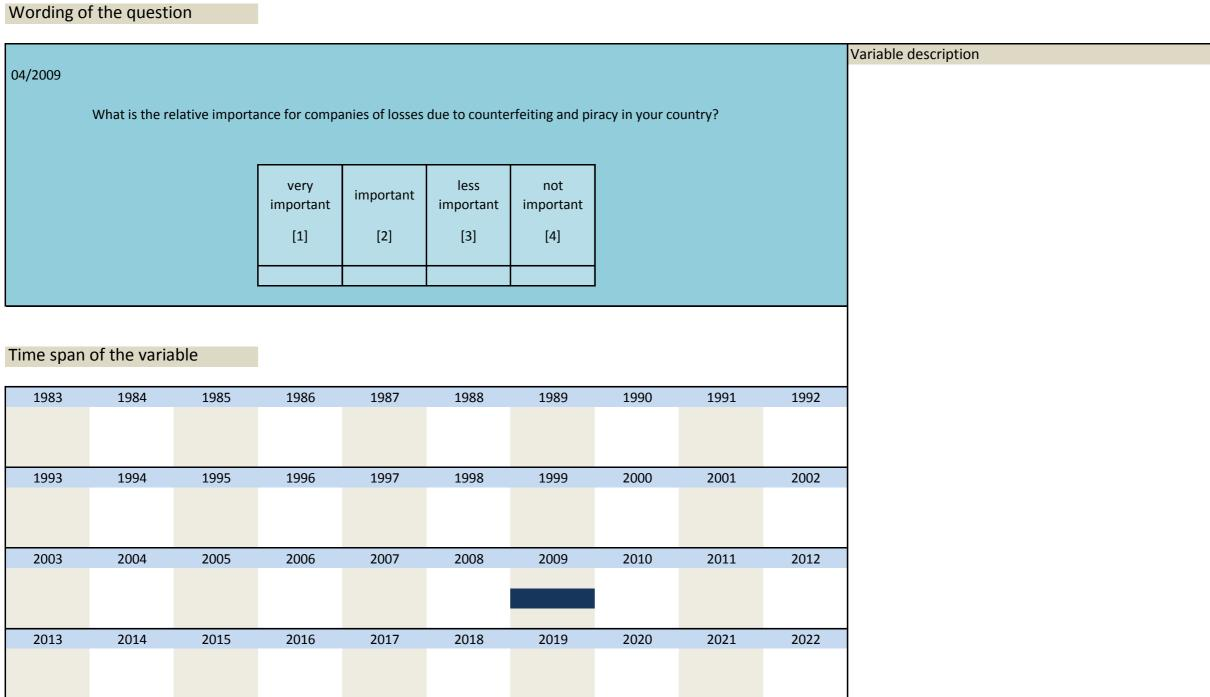


ı										
	2003	2004	2005	2006	2007	2008	2009	2010	2011	2012
	2013	2014	2015	2016	2017	2018	2019	2020	2021	2022
ı										
- 1										

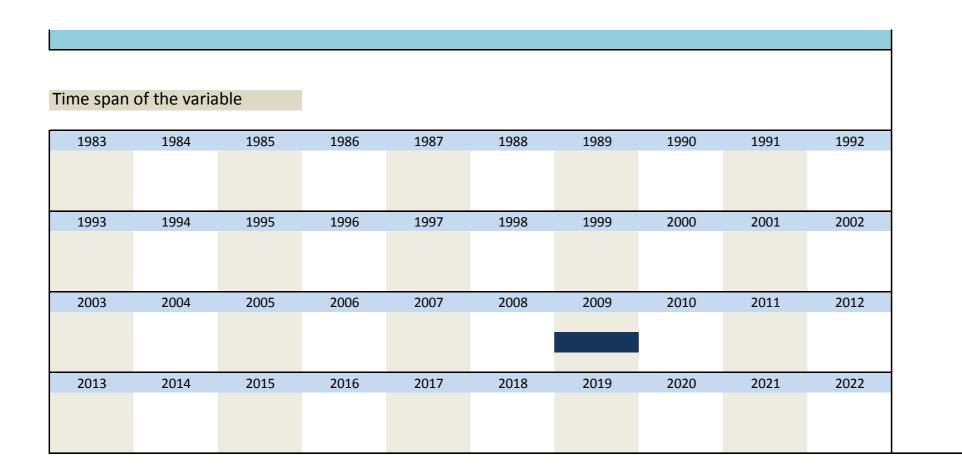
Nr.	Name	Label	Survey period	Survey frequency
2.100\	ca 200001 2	and thould account account to account and	2000	lan
3.186)	sq_200901_3	gov. should expand gaurantees to exporters	2009	Jan



Nr.	Name	Label	Survey period	Survey frequency	
3.187)	sq_200904_1	losses due to piracy and counterfeiting	2009	Apr	



National Control Survey Processor	Nr.	Name									
Part	3.188)	sq_200904	_2	investment a	against piracy a	nd counterfeit	ting	2009			Apr
### Survey period Survey frequency Parish Survey frequency	حمائم م										
Source companies inverse more insugnated a corporate preguents in the counterfeiting and princy? **Tree Sport of the variable** **Tree Sport of the variable	wording	of the questi	on								Variable description
Times span of the variable 1993	04/2009										variable description
1993		Should compa	anies invest r	more in upgrad	ing corporate p	orograms to lir	mit counterfeit	ting and piracy	?		
1994 1995 1996 1996 1996 1996 1997 1998 1990 2000 2001 2002				Yes [1]		No [2]]			
1994 1995 1996 1996 1996 1996 1997 1998 1990 2000 2001 2002											
1993 1994 1995 1996 1997 1998 1999 2000 2001 2002 2003 2004 2005 2006 2007 2008 2009 2000 2001 2002 2014 2014 2014 2015 2016 2017 2018 2019 2019 2010 2011 2012 2014 2014 2014 2015 2016 2017 2018 2019 2019 2019 2010 2011 2012 2014 2014 2015 2016 2017 2018 2019 2019 2019 2019 2019 2011 2012 2016 50 200904_3 cose powertness 20099 Apr Wording of the question 2009 Apr Wording of the question We full No [2] 1998 1098 1098 1098 1098 1098 1098 1099 2009 2019 1091 1092 2019 2019 2019 2019 2019 2019 2019 2019	Time spa	n of the varia	ıble								
2003 2001 2005 2006 2007 2008 2007 2008 2009 2010 2011 2002 2014 2015 2018 2017 2018 2017 2018 2019 2001 2021 2014 2015 2018 2017 2018 2019 2001 2021 2002 2024 200904 3 cost ip awareness 2009 Apr Wording of the question 1983 1984 1985 1988 1987 1988 1989 2000 2001 2001 1993 2094 1985 2996 1987 1988 1989 2000 2001 2001 2003 2004 2005 2008 2007 2008 2009 2001 2001 2002 2013 2014 2015 2016 2017 2018 2019 2000 2021 2002 2013 2014 2015 2016 2017 2018 2019 2009 2000 2021 2002 2013 2014 2015 2016 2017 2018 2019 2009 3000 2021 2002 2013 2014 2015 2016 2017 2018 2019 2009 3000 3001 3002 2013 2014 2015 2016 2017 2018 2019 2000 2021 2002 2013 2014 2015 2016 2017 2018 2019 2009 3001 3001 Nording of the question 2009 Jul Variable description Variable description Variable description	1983	1984	1985	1986	1987	1988	1989	1990	1991	1992	
2003 2004 2005 2006 2007 2008 2007 2011 2012 2012 2014 2015 2011 2015 2011 2017 2011 2017 2011 2017 2011 2017 2018 2019 2101 2017 2011 2017 2012 2018 2019 2101 2021 2022 2019 Apr Wording of the question											
2013	1993	1994	1995	1996	1997	1998	1999	2000	2001	2002	
2013											
Name	2003	2004	2005	2006	2007	2008	2009	2010	2011	2012	
Name											
Nording of the question Nording of the variable	2013	2014	2015	2016	2017	2018	2019	2020	2021	2022	
Nording of the question Nording of the variable											
Mording of the question More or less Not sufficient Sufficient Sufficient More or less Not sufficient Suff	Nr.	Name		Label				Survey per	riod		Survey frequency
Mording of the question		ca 200004	. 2	union in account				2000			Anr
Variable description Variable	2 100\	3U / UU 7U4	·_၁	raise ip awai	elless			2009			Αρι
Consumer demand for fake products is part of the problem. Should corporations upgrade consumer awareness efforts on the value of intellectual property and the ment of protecting II? Yes [1]	3.189)	<u> </u>									
1983 1984 1985 1986 1987 1988 1989 1990 1991 1992 1993 1994 1995 1996 1997 1998 1999 2000 2001 2002 2003 2004 2005 2006 2007 2008 2009 2010 2011 2012 2013 2014 2015 2016 2017 2018 2019 2020 2021 2022 2024 2025 2026 2027 2028 2029 2020 2021 2022 2022 2022 2022 2022 2022 2022 2022 2023 2024 2025 2026		of the questi	mand for fak					grade consume	er awareness		Variable description
1983 1984 1985 1986 1987 1988 1989 1990 1991 1992 1993 1994 1995 1996 1997 1998 1999 2000 2001 2002 2003 2004 2005 2006 2007 2008 2009 2010 2011 2012 2013 2014 2015 2016 2017 2018 2019 2020 2021 2022 Nr. Name Label Survey period Survey frequency 1990 1991 1992 Nr. Name Label Survey period Survey frequency 1990 1991 1992 1993 1994 1995 1996 1997 1998 1999 2000 2001 2011 2012 2013 2014 2015 2016 2017 2018 2019 2020 2021 2022 Nr. Name Label Survey period Survey frequency 1909 1911 1992 1900 1991 1992 1900 2010 2011 2012 2013 2014 2015 2016 2017 2018 2019 2020 2021 2022 Nr. Name Label Survey period Survey frequency 1909 1910 1992 1900 1991 1992 1900 2010 2011 2012 2013 2014 2015 2016 2017 2018 2019 2020 2021 2022 2014 2015 2016 2017 2018 2019 2020 2021 2022 2015 2016 2017 2018 2019 2020 2021 2022 2017 2018 2019 2020 2021 2022 2018 2019 2020 2021 2022 2019 2020 2021 2022 2021 2022 2021 2022 2021 2022 2021 2022 2021 2022 2021 2022 2021 2022 2021 2022 2021 2022 2021 2022 2021 2022	Wording	of the questi	mand for fak	ellectual proper		rit of protectin		grade consumo	er awareness		Variable description
1993 1994 1995 1996 1997 1998 1999 2000 2001 2002 2003 2004 2005 2006 2007 2008 2009 2010 2011 2012 2013 2014 2015 2016 2017 2018 2019 2020 2021 2022 Nr. Name Label Survey period Survey frequency .190) Sq_200907_1 policy measures against crisis 2009 Jul Wording of the question 107/2009 How do you assess volume and structure of policy measures to fight financial and economic crisis in your country? Fully More or less Sufficient s	Wording	of the questi	mand for fak	ellectual proper		rit of protectin		grade consume	er awareness		Variable description
2003 2004 2005 2006 2007 2008 2009 2010 2011 2012 2013 2014 2015 2016 2017 2018 2019 2020 2021 2022 Nr. Name Label Survey period Survey frequency .190) sq_200907_1 policy measures against crisis 2009 Jul Wording of the question The wording of the question Variable description Variable description Variable description	Wording 04/2009	Consumer de efforts on the	mand for fak	ellectual proper		rit of protectin		grade consumo	er awareness		Variable description
2003 2004 2005 2006 2007 2008 2009 2010 2011 2012 2013 2014 2015 2016 2017 2018 2019 2020 2021 2022 Nr. Name Label Survey period Survey frequency .190) sq_200907_1 policy measures against crisis 2009 Jul Wording of the question The wording of the question Variable description Variable description Variable description	Wording 04/2009 Time spa	Consumer de efforts on the	mand for fak value of inte	ellectual proper Yes [1]	rty and the mer	it of protectin	g it?]		1992	Variable description
2013 2014 2015 2016 2017 2018 2019 2020 2021 2022 Nr. Name Label Survey period Survey frequency .190) Sq_200907_1 policy measures against crisis 2009 Jul Wording of the question Variable description Variable description Variable description	Wording 04/2009 Time spai	Consumer de efforts on the	mand for fak value of inte	Yes [1]	1987	No [2]	1989	1990	1991		Variable description
2013 2014 2015 2016 2017 2018 2019 2020 2021 2022 Nr. Name Label Survey period Survey frequency .190) Sq_200907_1 policy measures against crisis 2009 Jul Wording of the question Variable description Variable description Variable description	Wording 04/2009 Time spai	Consumer de efforts on the	mand for fak value of inte	Yes [1]	1987	No [2]	1989	1990	1991		Variable description
Nr. Name Label Survey period Survey frequency 190) sq_200907_1 policy measures against crisis 2009 Jul Nording of the question 17/2009 How do you assess volume and structure of policy measures to fight financial and economic crisis in your country? Fully More or less Not sufficient sufficient sufficient	Wording 04/2009 Time span 1983	Consumer de efforts on the 1984	mand for fak value of inte	Yes [1]	1987 1997	1988	1989 1999	1990	1991	2002	Variable description
Nording of the question How do you assess volume and structure of policy measures to fight financial and economic crisis in your country? Fully sufficient Sufficie	Wording 04/2009 Time span 1983	Consumer de efforts on the 1984	mand for fak value of inte	Yes [1]	1987 1997	1988	1989 1999	1990	1991	2002	Variable description
Nording of the question How do you assess volume and structure of policy measures to fight financial and economic crisis in your country? Fully sufficient Sufficie	04/2009 Time span 1983 1993	Consumer de efforts on the 1984	mand for fak value of inte	1986 1996	1987 1997 2007	1988 1998	1989 1999 2009	1990 2000 2010	2001	2002	Variable description
Nording of the question How do you assess volume and structure of policy measures to fight financial and economic crisis in your country? Fully sufficient Sufficie	04/2009 Time span 1983 1993	Consumer de efforts on the 1984	mand for fak value of inte	1986 1996	1987 1997 2007	1988 1998	1989 1999 2009	1990 2000 2010	2001	2002	Variable description
Wording of the question O7/2009 How do you assess volume and structure of policy measures to fight financial and economic crisis in your country? Fully More or less sufficient sufficient sufficient	Wording 04/2009 Time spai 1983 2003	Consumer de efforts on the 1984 1994 2004	mand for fak value of inte	Yes [1] 1986 1996 2006	1987 1997 2007	1988 1998	1989 1999 2009	2000	2001	2002	
How do you assess volume and structure of policy measures to fight financial and economic crisis in your country? Fully More or less Not sufficient sufficient sufficient	04/2009 Time span 1983 1993	Consumer de efforts on the 1984 1994 2004	mand for fak value of inte	Yes [1] 1986 1996 2006	1987 1997 2007	1988 1998	1989 1999 2009	2000	2001	2002	
How do you assess volume and structure of policy measures to fight financial and economic crisis in your country? Fully More or less Sufficient Suffici	Wording 04/2009 Time spai 1983 2003	Consumer de efforts on the 1984 1994 2004 Name	mand for fake value of interest value of interes	Yes [1] 1986 1996 2006 Label	1987 1997 2007	1988 1998 2008	1989 1999 2009	1990 2000 2010 2020	2001	2002	Survey frequency
How do you assess volume and structure of policy measures to fight financial and economic crisis in your country? Fully More or less sufficient sufficient sufficient sufficient	Wording 04/2009 Time span 1983 2003 2013 Nr. 3.190)	Consumer de efforts on the 1984 1994 2004 Name sq_200907	mand for fak value of inte 1985 1995 2005	Yes [1] 1986 1996 2006 Label	1987 1997 2007	1988 1998 2008	1989 1999 2009	1990 2000 2010 2020	2001	2002	Survey frequency
country? Fully More or less Not sufficient sufficient sufficient	Wording 04/2009 Time spai 1983 2003 2013 Nr. 3.190) Wording	Consumer de efforts on the 1984 1994 2004 Name sq_200907	mand for fak value of inte 1985 1995 2005	Yes [1] 1986 1996 2006 Label	1987 1997 2007	1988 1998 2008	1989 1999 2009	1990 2000 2010 2020	2001	2002	Survey frequency Jul
sufficient sufficient sufficient	Wording 04/2009 Time span 1983 2003 2013 Nr. 3.190)	Consumer de efforts on the 1984 1984 1994 2004 Name sq_200907	mand for fake value of interest value of interes	Yes [1] 1986 1996 2006 Label policy measu	1987 1997 2007 2017	1988 1998 2008	1989 1999 2009	1990 2000 2010 2020 Survey per 2009	1991 2001 2011 2021	2002	Survey frequency Jul
	Wording 04/2009 Time spai 1983 2003 2013 Nr. 3.190) Wording	Consumer de efforts on the 1984 1984 1994 2004 Name sq_200907 of the questi	mand for fake value of interest value of interes	Yes [1] 1986 1996 2006 Label policy measu	1987 1997 2007 2017	1988 1998 2008	1989 1999 2009	1990 2000 2010 2020 Survey per 2009	1991 2001 2011 2021	2002	Survey frequency Jul
	Wording 04/2009 Time spai 1983 2003 2013 Nr. 3.190) Wording	Consumer de efforts on the 1984 1984 1994 2004 Name sq_200907 of the questi	mand for fake value of interest value of interes	1986 1996 2006 2016 Label policy measure and structure	1987 1997 2007 2017 of policy meas	1988 1998 2008 Sis Not	1989 1999 2009	1990 2000 2010 2020 Survey per 2009	1991 2001 2011 2021	2002	Survey frequency Jul



Label

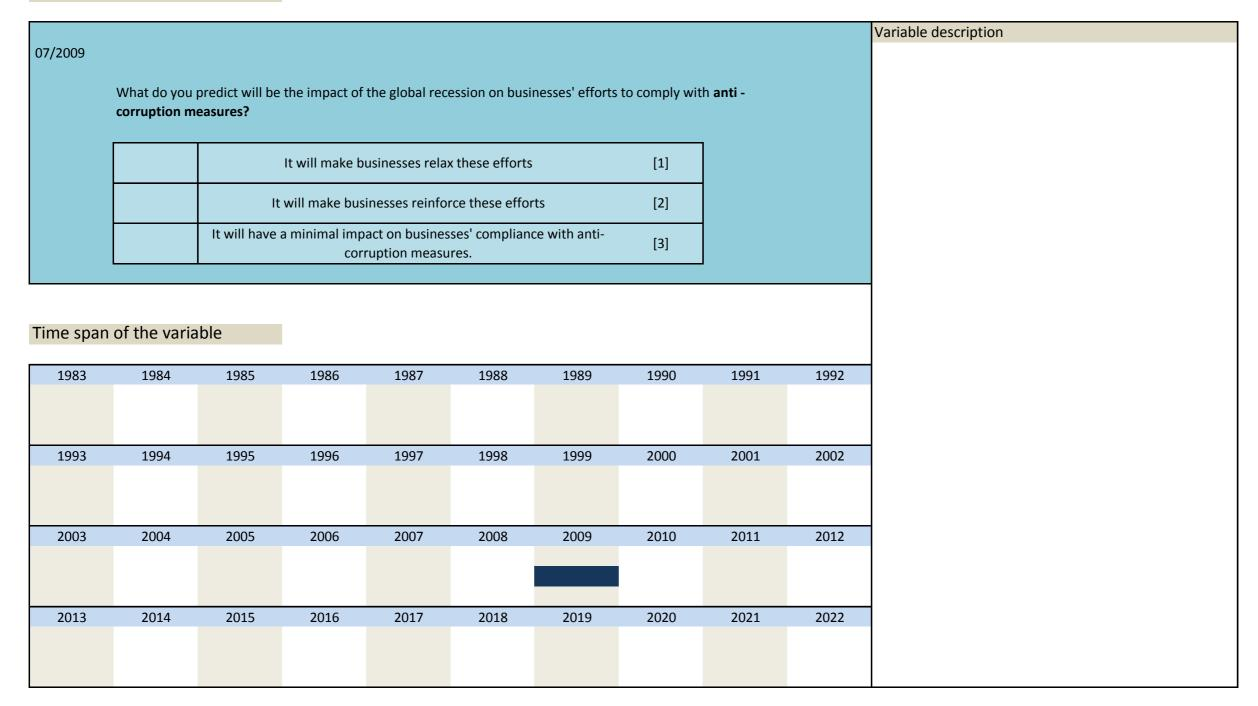
Nr.

Name

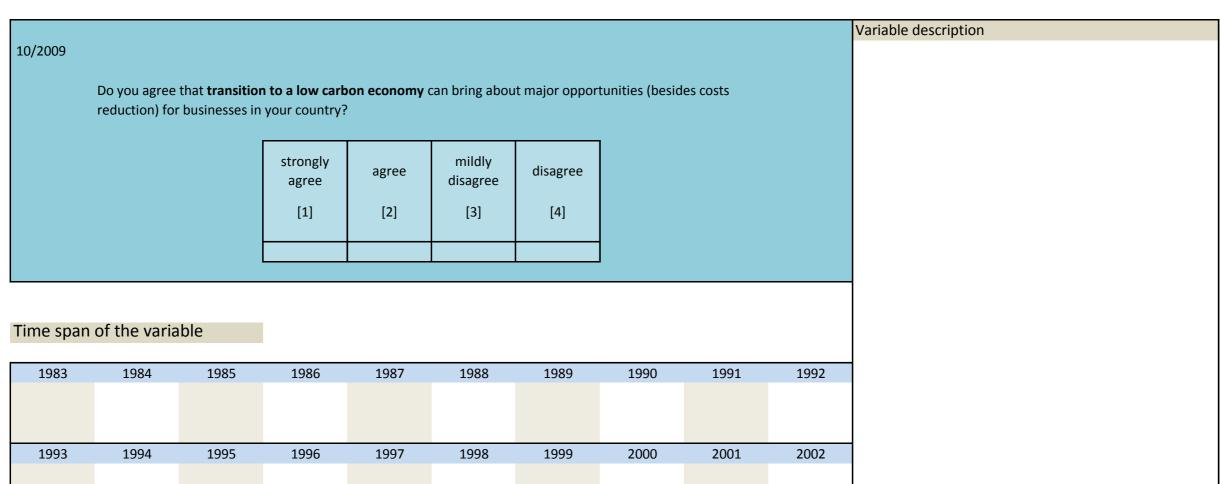
3.191)	sq_200907_2	impact of recession on anti corruption measures	2009	Jul	
Wording	of the question				

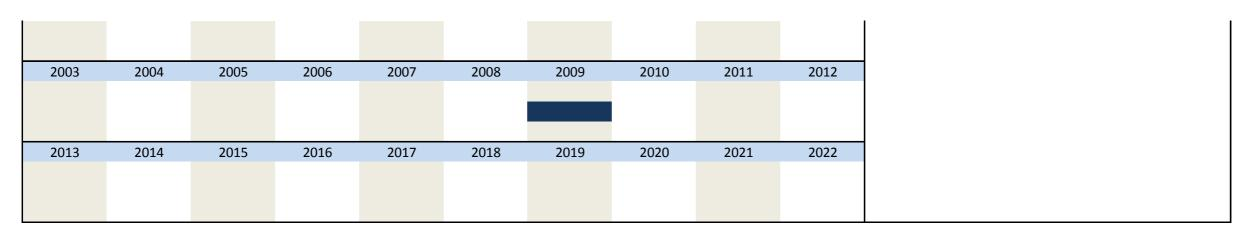
Survey period

Survey frequency



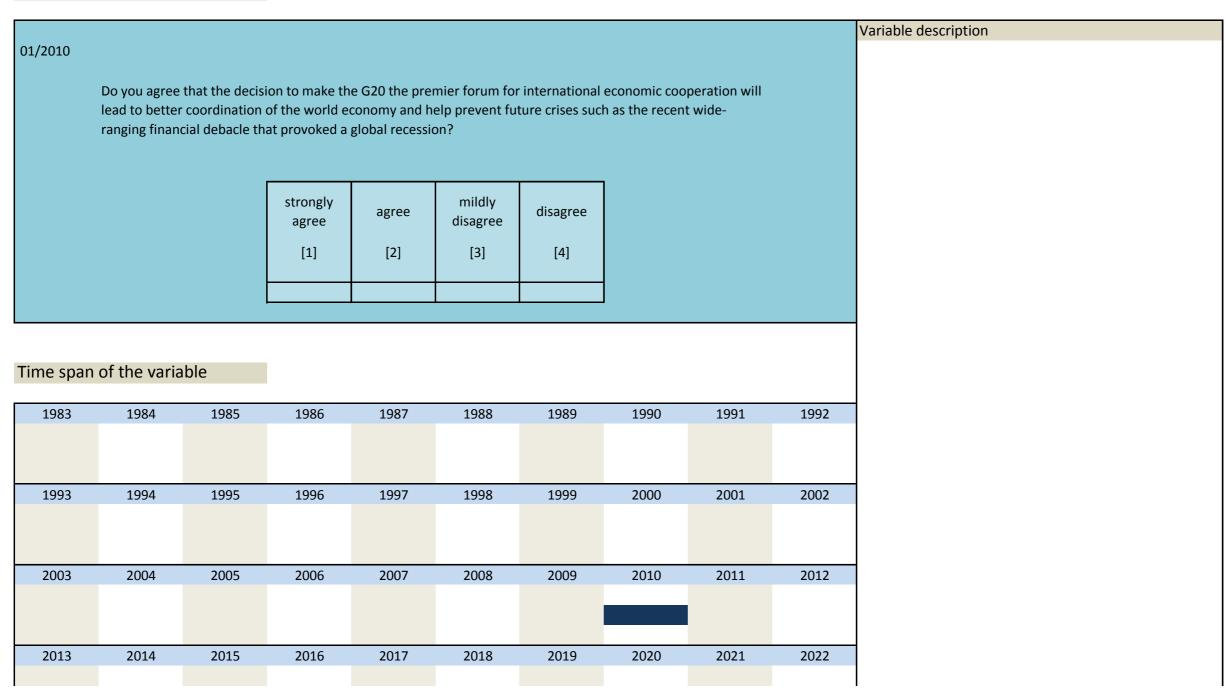
Nr.	Name	Label	Survey period	Survey frequency
3.192)	sq 200910 1	low carbon economy opportunities	2009	Oct





Nr. Label Survey period Survey frequency Name sq_200910_2 Oct 3.193) guidelines support the fight against climate change Wording of the question Variable description 10/2009 Do you think that **clear and transparent guidelines** would help businesses in your country to innovate and to invest technologies designed to meet the challenges of climate change? strongly mildly disagree agree disagree agree [1] [2] [3] [4] Time span of the variable

Nr.	Name	Label	Survey period	Survey frequency
3.194)	sa 201001 1	G20 leads to better coordination	2010	lan
3.134)	34 ZUIUUI I	G20 leads to better coordination	2010	Jan



95)	sq_201004		impact of stir	nulus package (debt on econo		2010			Apr
ording (of the questi									
/2010			Variable description							
The massive public debts and deficits of many countries resulting from the economic stimulus packages implemented during the worldwide recession threaten to undermine the recovery that is underway. What impact do you think this issue will have on the economic recovery in your country? The negative impact will be:										
			great	moderate [2]	low [3]	no impact				
	e span of the variable									
ne spar	n of the varia	able								
	n of the varia	able 1985	1986	1987	1988	1989	1990	1991	1992	
			1986	1987	1988	1989	1990	1991	1992	
1983 1993			1986 1996	1987 1997	1988 1998	1989 1999	1990	1991	1992 2002	
1983	1984	1985								
1983	1984	1985								
1983	1984	1985 1995	1996	1997	1998	1999	2000	2001	2002	
1983	1984	1985 1995	1996	1997	1998	1999	2000	2001	2002	
1983 1993 2003	1984	1985 1995 2005	1996 2006	1997 2007	1998 2008	1999 2009	2000	2001	2002	

Survey frequency

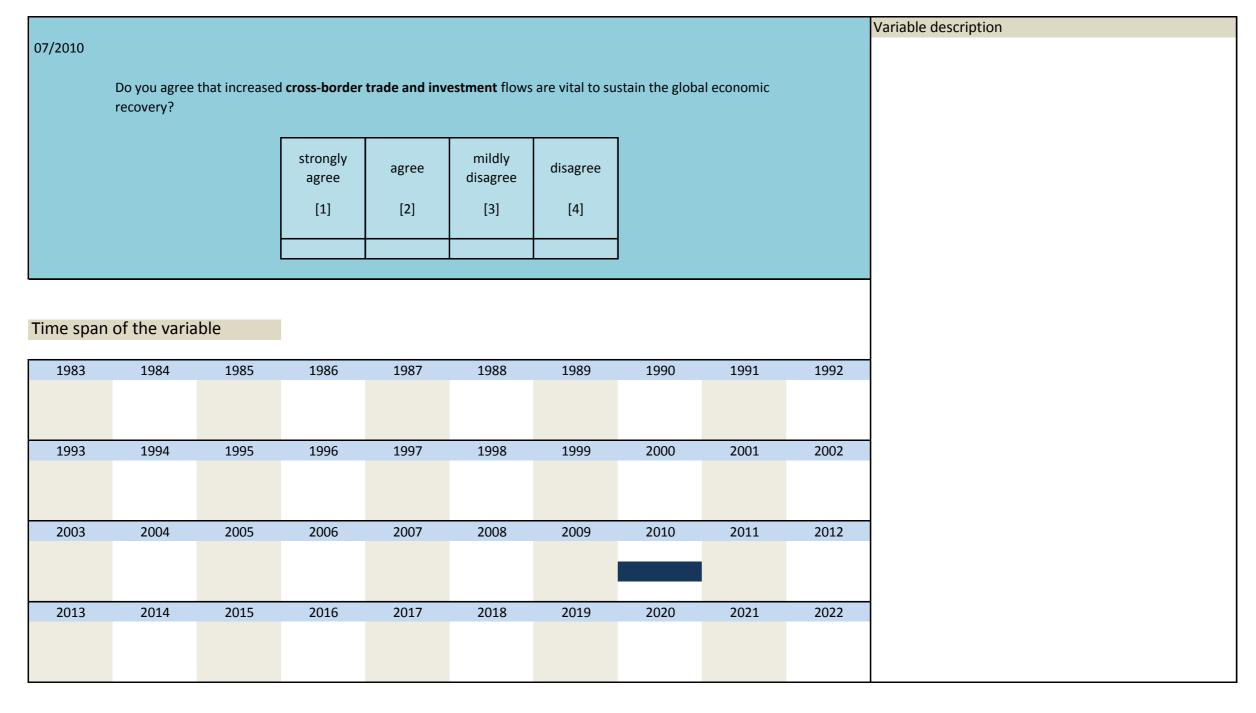
Nr.	Name	Label	Survey period	Survey frequency
3.196)	sq 201007 1	cross-border trade vital for economic recovery	2010	Jul
,	'- -	•		

Wording of the question

Nr.

Name

Label



Nr.	Name	Label	Survey period	Survey frequency
		_		
3.197)	sq_201007_2	increasing cross-border trade/investment: eliminating	2010	Jul
		protectionism		

Nr.

Name

Label

										Variable description
07/2010										
	What, accord	ing to your opi	nion, would h	elp increase cu	irrent levels of	cross-border t	trade and inve	stment most		
	effectively in	your country?								
				most	important	less				
				important		important				
	elimination	n of protectioni	st practices	[1]	[2]	[3]				
				[±]	[2]	[5]				
Time span	of the varia	able								
1983	1984	1985	1986	1987	1988	1989	1990	1991	1992	
1993	1994	1995	1996	1997	1998	1999	2000	2001	2002	
1555	1334	1333	1330	1337	1556	1333	2000	2001	2002	
2003	2004	2005	2006	2007	2008	2009	2010	2011	2012	
2013	2014	2015	2016	2017	2018	2019	2020	2021	2022	

Survey period

Survey frequency

ording o	f the questi	on								
2010										Variable description
	What, accordi			elp increase cu	irrent levels of	cross-border t	trade and inve	stment most		
	clearer	trade terms a	nd rules	most important [1]	important	less important [3]				
	of the varia		1986	1987	1988	1989	1990	1991	1992	
ne span 1983	of the varia	ble 1985	1986	1987	1988	1989	1990	1991	1992	
			1986	1987	1988	1989	1990	1991	1992	
1983	1984	1985								

Nr.	Name	Label				Survey period	Survey frequency	
3.199)	sq_201007_4	increasing cros	s-border trad	le/investment	: trade	2010	Jul	
		finance						
Wording	of the question							
							Variable description	
07/2010								
	What, according to your effectively in your countr		lp increase cu	rrent levels of	cross-border	trade and investment most		
	, ,	,				1		
	to the second							

	gicalci av	απαυπτή Οι τια	ue illialice	[1]	[2]	[3]			
Time span	of the varia	ble							
1983	1984	1985	1986	1987	1988	1989	1990	1991	1992
1993	1994	1995	1996	1997	1998	1999	2000	2001	2002
2003	2004	2005	2006	2007	2008	2009	2010	2011	2012
2013	2014	2015	2016	2017	2018	2019	2020	2021	2022

•	Name		Label				Survey per	iod		Survey frequency
00)	sq_201007	_5	increasing cro	oss-border trac	ide/investment: consumer 2010					Jul
ording	of the question									
//2010			Variable description							
	What, accordi		oinion, would h ?	elp increase cu	ırrent levels of	^f cross-border	trade and inve	stment most		
	increase	ed consumer	demand	most important [1]	important	less important [3]				
					.,		_			
me spa	n of the varia	ble								
1983	1984	1985	1986	1987	1988	1989	1990	1991	1992	
1993	1994	1995	1996	1997	1998	1999	2000	2001	2002	
2003	2004	2005	2006	2007	2008	2009	2010	2011	2012	
2013	2014	2015	2016	2017	2018	2019	2020	2021	2022	

3.201)	sq_201007_	_6	increasing cro	oss-border trad	le/investment	: currency		Jul		
Wording	of the question	on								
										Variable description
07/2010										
	What, accordir effectively in y			elp increase cu	rrent levels of	cross-border	trade and inve	stment most		
				most important	important	less important				
	more balan	ced currency	y valuations	[1]	[2]	[3]				
]			
Time spai	n of the varial	ole								
1983	1984	1985	1986	1987	1988	1989	1990	1991	1992	
										I

Survey frequency

Label

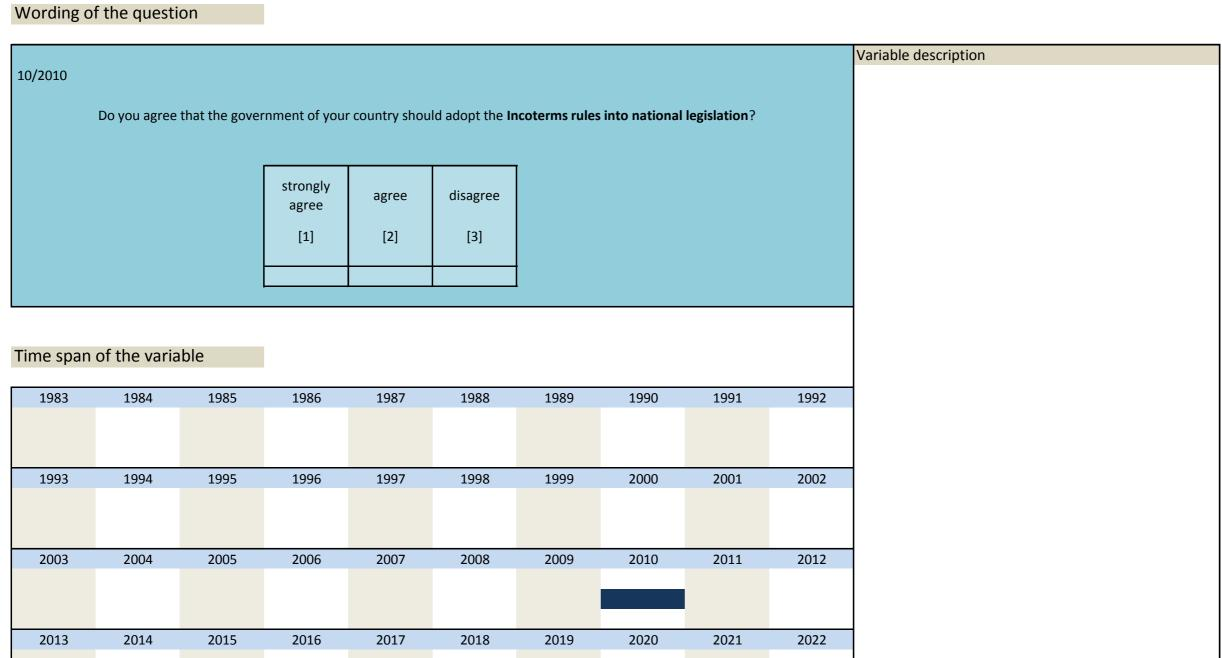
Nr.

Name

1993	1994	1995	1996	1997	1998	1999	2000	2001	2002
2003	2004	2005	2006	2007	2008	2009	2010	2011	2012
2013	2014	2015	2016	2017	2018	2019	2020	2021	2022

Nr.	Name		Label				Survey perio	od		Survey frequency
3.202)	sq_201010) 1	common rules	s/standards fa	cilitate int. tra	de	2010			Oct
J. 202)	09000			,, , , , , , , , , , , , , , , , , , , ,						
Mondina	of the accest:									
wording	of the questi	OH								
									Variable description	
10/2010										
	International	trade is facilita	ated by broad s	global use of c	ommon rules a	and standards	, such as ICC's I I	ncoterms		
	rules (for exa						•			
						Ī				
			strongly	agree	disagree					
			agree							
			[1]	[2]	[3]					
Time spar	n of the varia	ıble								
1983	1984	1985	1986	1987	1988	1989	1990	1991	1992	
1993	1994	1995	1996	1997	1998	1999	2000	2001	2002	
2003	2004	2005	2006	2007	2008	2009	2010	2011	2012	
2013	2014	2015	2016	2017	2018	2019	2020	2021	2022	

Nr.	Name	Label	Survey period	Survey frequency	
3.203)	sq_201010_2	implementing Incoterms rules into legislation	2010	Oct	



3.204)	sq_201101	_1					2011			Jan
Wording	of the questi	on	currency wars	signal of prot	ectionism beii	ng a threat				
04/2014										Variable description
01/2011		that the so-ca	lled currency wonally?	vars are a clea	r signal that pi	rotectionism is	looming as a	major threat		
		strongly agree	rather agree	rather disagree	strongly disagree	don't know, no answer possible				
		[1]	[2]	[3]	[4]	[5]				
	n of the varia		1006	1007	1000	1000	1000	1001	1003	
1983	1984	1985	1986	1987	1988	1989	1990	1991	1992	
1993	1994	1995	1996	1997	1998	1999	2000	2001	2002	
2003	2004	2005	2006	2007	2008	2009	2010	2011	2012	
2013	2014	2015	2016	2017	2018	2019	2020	2021	2022	

Survey frequency

Survey frequency

Nr.

Nr.

Name

Name

Label

Label

			imbalances							
rding o	f the questi	on								
2011										Variable description
2011	Should busine	ess be urging t	he G20 forum t	to play a stror	nger leadership	role				
		obal economic		strongly agree	rather agree	rather disagree	strongly disagree			
	(e.g. curren	etc.)?	nus/ dencit,	[1]	[2]	[3]	[4]			
ne span	of the varia	ble								
	of the varia	ble 1985	1986	1987	1988	1989	1990	1991	1992	
1983	1984	1985								
			1986	1987	1988	1989	1990	1991	1992	
1983	1984	1985								
1983	1984 1994	1985 1995	1996	1997	1998	1999	2000	2001	2002	

Survey period

Nr.	Name	Label	Survey period	Survey frequency
3.206)	sq_201104_2	G20 should play leadership role to: promote regulatory	2011	Apr
		convergence		

4/2011										Variable description	
	Should busine	ess be urging th	ne G20 forum	to play a stror	nger leadership	role		1			
		egulatory conv		strongly agree	rather agree	rather disagree	strongly disagree				
	financial m	arket, environr	ment, etc.)?	[1]	[2]	[3]	[4]				
ime span	of the varia	ible									
ime span	of the varia	1985	1986	1987	1988	1989	1990	1991	1992		
			1986	1987	1988	1989	1990	1991	1992		
			1986 1996	1987 1997	1988 1998	1989 1999	1990	1991 2001	1992		
1983	1984	1985									
1983	1984	1985									
1983	1984 1994	1985 1995	1996	1997	1998	1999	2000	2001	2002		

Nr.	Name		Label				Survey per	iod		Survey frequency
3.207)	sq_201104	_3	G20 and priva	ate sectors fight	ting corruption	n for	2011			Apr
Wording o	of the questi	on								
04/2011	Can the G20's contribute to			te sector to stre	engthen corpo	orate efforts in	combating co	rruption help		Variable description
			strongly agree [1]	rather agree	rather disagree [3]	strongly disagree [4]				
Time spar	n of the varia	ble 1985	1986	1987	1988	1989	1990	1991	1992	
1993	1994	1995	1996	1997	1998	1999	2000	2001	2002	

Nr.	Name	Label		Survey period	Survey frequency
3.208)	sq_201107_1	G20 priorities: fighting prote	ctionism	2011	Jul
Wording	g of the question				
					Variable description
07/2011					variable description
07/2011					
07,2011					
57,2011	Among the policy issues lis	ted below, what priority shoul	ld the G20 give to each th	is year:	
3,72011	Among the policy issues lis	most	Id the G20 give to each the important less important		

	the Doha I	Round trade ne	egotiations	[1]	[2]	[3]			
Time span	of the varia	ible							
1983	1984	1985	1986	1987	1988	1989	1990	1991	1992
1993	1994	1995	1996	1997	1998	1999	2000	2001	2002
2003	2004	2005	2006	2007	2008	2009	2010	2011	2012
2013	2014	2015	2016	2017	2018	2019	2020	2021	2022

Survey frequency

Survey frequency

Nr.

Nr.

Name

Label

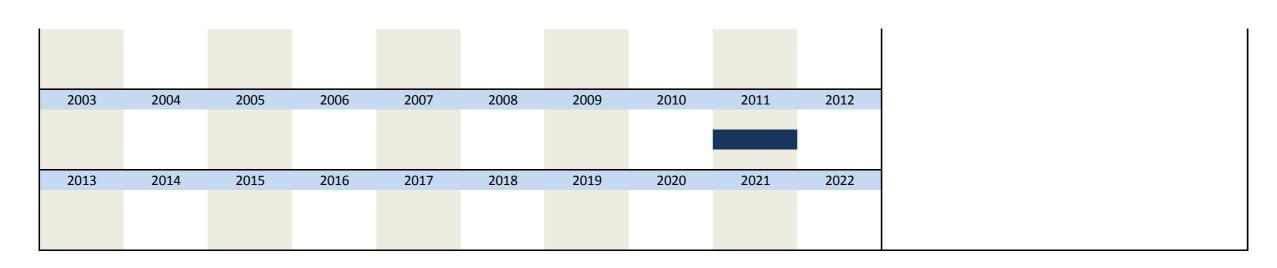
Name

Label

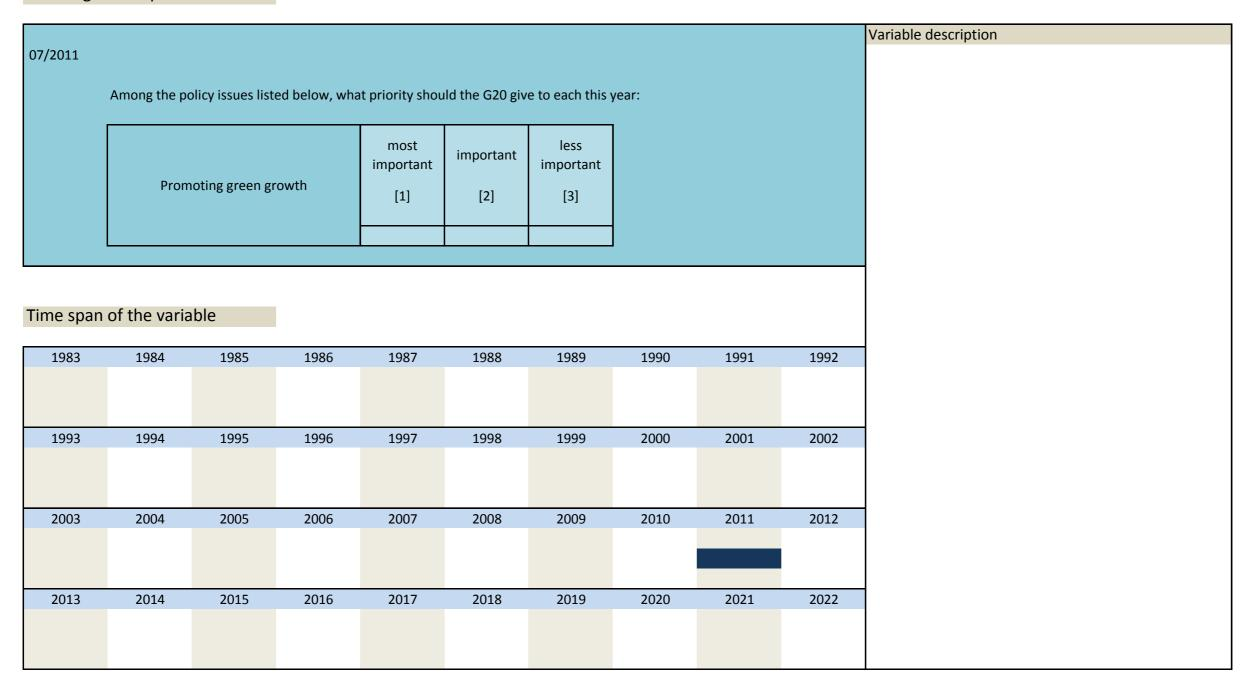
9)	sq_201107		G20 priorities	. mternat. mor	ietai y system	TEIUIIII	2011			Jul	
rding o	of the questi	on									
.011										Variable description	
	Among the po	olicy issues list	ed below, wha	t priority shou	ld the G20 give	e to each this y	/ear:				
	Reforming t	he internation system	al monetary	most important [1]	important	less important [3]					
ie span	n of the varia	ble									
	n of the varia	ble 1985	1986	1987	1988	1989	1990	1991	1992		
			1986	1987	1988	1989	1990	1991	1992		
ne span 1983 1993			1986	1987	1988	1989	1990	1991	1992		
1983	1984	1985									
1983	1984	1985									
1983	1984	1985 1995	1996	1997	1998	1999	2000	2001	2002		

3.210)	sq_201107	_3	G20 priorities	: improving fia	nncial regulatio	on	2011			Jul
Wording	of the questi	on								
07/2011										Variable description
	Among the po	olicy issues liste	ed below, wha	t priority shou	ıld the G20 giv	e to each this y	year:			
	Improvi	ng financial reg	tulation	most important	important	less important				
	improvi	iig iiilaliciai reį	guiation	[1]	[2]	[3]				
Time spar	n of the varia	ıble								
1983	1984	1985	1986	1987	1988	1989	1990	1991	1992	
1003	1004	1005	1005	1007	1000	1000	2000	2004	2002	
1993	1994	1995	1996	1997	1998	1999	2000	2001	2002	1

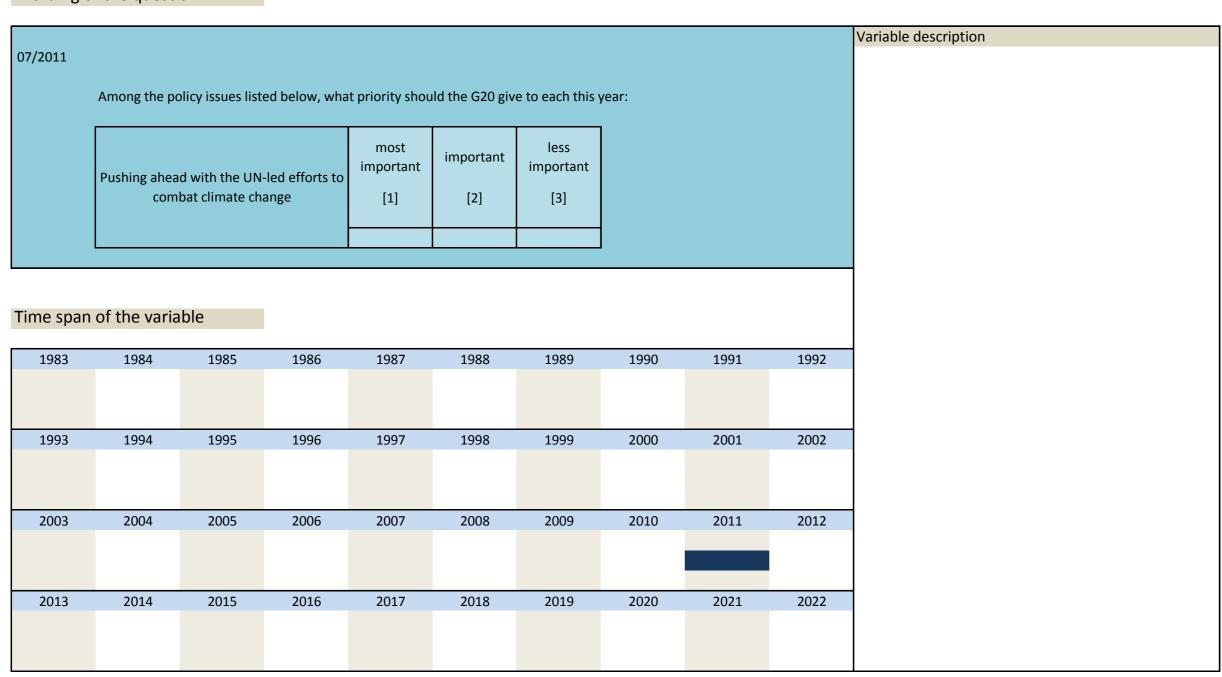
Survey period



Nr.	Name	Label	Survey period	Survey frequency
3.211)	sq_201107_4	G20 priorities: green growth	2011	Jul



Nr.	Name	Label	Survey period	Survey frequency
3.212)	sq_201107_5	G20 priorities: combat climate change	2011	Jul



Label Survey period Survey frequency Nr. Name sq_201107_6 2011 Jul 3.213) G20 priorities: internat. cooperation against corruption Wording of the question Variable description 07/2011 Among the policy issues listed below, what priority should the G20 give to each this year: less most important important important Strengthening international cooperation against corruption in business [1] [2] [3] transactions Time span of the variable 1986 1983 1984 1985 1987 1988 1989 1990 1991 1992 1994 1995 1993 1996 1997 1998 1999 2000 2001 2002 2004 2003 2005 2006 2007 2008 2009 2010 2011 2012 2014 2015 2017 2021 2013 2016 2018 2019 2020 2022 Label Survey period Survey frequency Nr. Name sq_201107_7 Jul 3.214) 2011 G20 priorities: price volatility Wording of the question Variable description 07/2011 Among the policy issues listed below, what priority should the G20 give to each this year: less most important important important Reducing price volatility in commodities [1] [2] [3] Time span of the variable 1990 1983 1984 1985 1986 1987 1988 1989 1991 1992 1993 1994 1995 1996 1997 1998 1999 2000 2001 2002 2003 2004 2005 2006 2007 2008 2009 2010 2011 2012 2013 2014 2015 2016 2017 2018 2021 2022 2019 2020 Nr. Label Survey period Survey frequency Name G20 priorities: coordination against external payment 2011 sq_201107_8 Jul 3.215) imbalances Wording of the question Variable description 07/2011 Among the policy issues listed below, what priority should the G20 give to each this year:

		oordination to r es in countries' payments		most important [1]	important [2]	less important [3]			
Time span	of the varia	ble							
1983	1984	1985	1986	1987	1988	1989	1990	1991	1992
1993	1994	1995	1996	1997	1998	1999	2000	2001	2002
2003	2004	2005	2006	2007	2008	2009	2010	2011	2012
2013	2014	2015	2016	2017	2018	2019	2020	2021	2022

2 246)	ca 201107	0					2011			To I
3.216)	sq_201107_9 G20 priorities: unemployment						2011			Jul
Wording (of the questic	on	ı							
										Variable description
07/2011										
	Among the policy issues listed below, what priority should the G20 give to each t						year:			
	Fighting un	employment	by creating	most important	important	less important				
		roductive job		[1]	[2]	[3]				
Time spar	n of the varial	ole	ı							
1983	1984	1985	1986	1987	1988	1989	1990	1991	1992	

Survey frequency

Time span	of the varia	ble							
1983	1984	1985	1986	1987	1988	1989	1990	1991	1992
1993	1994	1995	1996	1997	1998	1999	2000	2001	2002
2003	2004	2005	2006	2007	2008	2009	2010	2011	2012
2013	2014	2015	2016	2017	2018	2019	2020	2021	2022

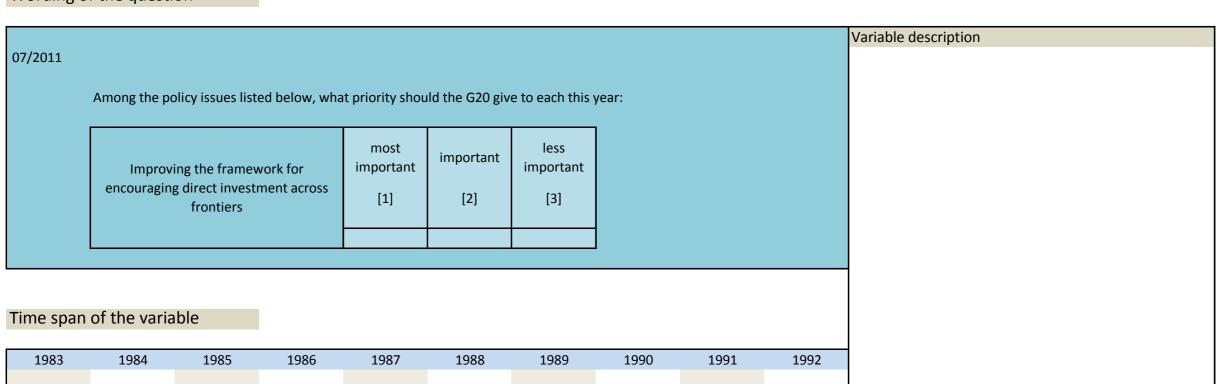
Nr.	Name	Label	Survey period	Survey frequency	
3.217)	sq 201107 10	G20 priorities: direct investment across frontiers	2011	Jul	

Wording of the question

Nr.

Name

Label



- 1										
	1993	1994	1995	1996	1997	1998	1999	2000	2001	2002
	2003	2004	2005	2006	2007	2008	2009	2010	2011	2012
	2013	2014	2015	2016	2017	2018	2019	2020	2021	2022

lr.	Name		Label				Survey per	iod		Survey frequency
218)	sq_201107	: other			2011			Jul		
Vording	of the questi	on								
7/2011										Variable description
	Among the po	olicy issues liste	ed below, wha	t priority shou	ld the G20 giv	e to each this	year:			
	Oth	ers, please spe	ecify	most important [1]	important	less important [3]				
]			
ime spar	n of the varia	ble								
1983	1984	1985	1006	1007	1000	4000				
			1986	1987	1988	1989	1990	1991	1992	
1993	1994	1995	1986	1997	1988	1989	2000	2001	1992	
1993	1994	1995								
			1996	1997	1998	1999	2000	2001	2002	
			1996	1997	1998	1999	2000	2001	2002	

Nr.	Name	Label	Survey period	Survey frequency	
3.219)	sq 201110 1	awareness of ICANN programme approvement	2011	Oct	

Variable description 10/2011 In June 2011, the Internet Corporation for Assigned Names and Numbers (ICANN) approved a programme to allow companies, organizations and communities to apply to operate an Internet domain name ending that corresponds to words or phrases, including an organization's name or brand. This means that companies, instead of having their brand or name before the ".com", could apply for a domain name extension that ends with their own brand name - effectively staking out their own piece of the Internet and allowing for a greater choice of possible domain names. a) Were you previously aware that ICANN had approved this programme for new domain name extensions? no [2] yes [1] Time span of the variable

2013	2014	2015	2016	2017	2018	2019	2020	2021	2022

Survey period Survey frequency Nr. Name Label sq_201110_2 Oct 3.220) sufficiently informed about ICANN programme approvement

Wording of the question

responds to words or tead of having their b th their own brand na pice of possible doma	rganizations and commods or phrases, including their brand or name befored name - effectively statement of this new programme, yes [1]	Assigned Names and Nur nunities to apply to opera g an organization's name ore the ".com", could app aking out their own piece e, do you feel that you ha no [2]	te an Internet do or brand. This m ly for a domain n of the Internet a	eans that companies that companies extension and allowing formation about it	ding that panies, n that ends or a greater	
the variable	yes [1]	no [2]]	·?	
			1989			
	985 1986	1987 1988	1989			
4004 400-	985 1986	1987 1988	1989			
1984 1985			1303	1990	1991	1992
1994 1995	995 1996	1997 1998	1999	2000	2001	2002
2004 2005	.005 2006	2007 2008	2009	2010	2011	2012
2014 2015	015 2016	2017 2018	2019	2020	2021	2022

Nr.	Name	Label	Survey period	Survey frequency
3.221)	sq_201110_3	business opportunities due to ICANN programme	2011	Oct

Wording of the question

Variable description 10/2011 In June 2011, the Internet Corporation for Assigned Names and Numbers (ICANN) approved a programme to allow companies, organizations and communities to apply to operate an Internet domain name ending that corresponds to words or phrases, including an organization's name or brand. This means that companies, instead of having their brand or name before the ".com", could apply for a domain name extension that ends with their own brand name - effectively staking out their own piece of the Internet and allowing for a greater choice of possible domain names. c) Do you believe that this new programme for domain name extensions offers a significant business opportunity to enterprises? yes [1] no [2] probably [3] Time span of the variable

Nr.	Name Label						Survey period			Survey frequency
3.222)	sq_20120	1 1	damage due t	to collapsing E	Eurozone: short	term	2012			Jan
			damage due t	.0 conapsing E		. term	2012			
Wording	of the quest	tion								
01/2012										Variable description
			for the world of to purely nati			s if the Eurozo	ne collapsed a	and all		
						1: 1:1]			
	in the	short-term (1-	-3 years)	very [1]	mode-rately [2]	slightly [3]				
				[±]	[2]	[3]				
Time snar	n of the vari	ahle								
1983	1984	1985	1986	1987	1988	1989	1990	1991	1992	
1993	1994	1995	1996	1997	1998	1999	2000	2001	2002	
2003	2004	2005	2006	2007	2008	2009	2010	2011	2012	
2013	2014	2015	2016	2017	2018	2019	2020	2021	2022	
2013	2014	2015	2016	2017	2018	2019	2020	2021	2022	
Nr.	Name		Label				Survey per	riod		Survey frequency
3.223)	sq_20120	1_2	damage due t	to collapsing E	Eurozone: mid-	and long-	2012			Jan
			damage due t term	to collapsing E	Eurozone: mid-	and long-	2012			Jan
	sq_20120 of the quest			o collapsing E	Eurozone: mid-	and long-	2012			
	of the quest	tion	term							Jan Variable description
Wording (of the quest	tion		economy and	global busines			and all		
Wording (of the quest	tion	term	economy and	global busines			and all		
Wording (of the quest How damagi member cou	tion ing would it be untries returne	term	economy and onal currencie	global busines es?	s if the Eurozo		and all		
Wording (of the quest How damagi member cou	tion ing would it be untries returne	term for the world ed to purely nati	economy and onal currencied very	global busines es? mode-rately	s if the Eurozo		and all		
Wording (of the quest How damagi member cou	tion ing would it be untries returne	term for the world ed to purely nati	economy and onal currencied very	global busines es? mode-rately	s if the Eurozo		and all		
01/2012	of the quest How damagi member cou	ing would it be intries returne and long-term years)	term for the world ed to purely nati	economy and onal currencied very	global busines es? mode-rately	s if the Eurozo		and all		
01/2012	of the quest How damagi member cou	ing would it be intries returne and long-term years)	term for the world ed to purely nati	economy and onal currencied very	global busines es? mode-rately	s if the Eurozo		and all	1992	
O1/2012 Time spar	How damagi member cou	ing would it be intries returne and long-term years)	for the world of to purely nation (more than 3	very	global busines es? mode-rately [2]	s if the Eurozo	one collapsed a		1992	
O1/2012 Time spar	How damagi member cou	ing would it be intries returne and long-term years)	for the world of to purely nation (more than 3	very	global busines es? mode-rately [2]	s if the Eurozo	one collapsed a		1992	
01/2012 Time spar 1983	How damagi member could in the mid-	and long-term years) able 1985	for the world of to purely nation (more than 3	very [1] 1987	global busines es? mode-rately [2] 1988	s if the Eurozo slightly [3] 1989	1990	1991	2002	
Time spar	How damagi member cou	and long-term years)	for the world of to purely nation (more than 3	very [1]	global busines es? mode-rately [2]	s if the Eurozo	ne collapsed a	1991		
01/2012 Time spar 1983	How damagi member could in the mid-	and long-term years) able 1985	for the world of to purely nation (more than 3	very [1] 1987	global busines es? mode-rately [2] 1988	s if the Eurozo slightly [3] 1989	1990	1991	2002	
01/2012 Time spar 1983 2003	How damagi member could in the mid-	and long-term years) able 1985 2005	for the world of to purely nation (more than 3) 1986 1996	very [1] 1987 2007	global busines es? mode-rately [2] 1988 1998	slightly [3] 1989 2009	1990 2000	2001	2002	
01/2012 Time spar 1983 2003	How damagi member could in the mid-	and long-term years) able 1985 2005	for the world of to purely nation (more than 3) 1986 1996	very [1] 1987 2007	global busines es? mode-rately [2] 1988 1998	slightly [3] 1989 2009	1990 2000	2001	2002	
01/2012 Time spar 1983 2003	How damagi member could in the mid-	and long-term years) able 1985 2005	for the world of to purely nation (more than 3) 1986 1996	very [1] 1987 2007	global busines es? mode-rately [2] 1988 1998	slightly [3] 1989 2009	1990 2000	2001	2002	
01/2012 Time spar 1983 2003	How damagi member coulons in the mid- in of the variable 1984 2004	and long-term years) able 1985 2005	1986 1996 2006 Label	very [1] 1987 2007	global busines es? mode-rately [2] 1988 1998	slightly [3] 1989 2009	1990 2000 2010	2001	2002	Variable description

/2012										Variable description	on
	growth and so	ustainable deve , business and	elopment in al civil society pr	Il countries to epare to gath	better addres er again in Ric	d upon the world s environmenta o (Rio+20) to asso do you agree wit	l degradation ess progress r	As nade towards			
	cooperat	een sufficient l tion by governr vironmental iss	ments on	agree [1]	agree partially [2]	do not agree at all [3]					
ne span	of the varia	able 1985	1986	1987	1988	1989	1990	1991	1992		
			1986	1987	1988 1998	1989	1990 2000	2001	1992 2002		
1983	1984	1985									

Survey frequency

Nr.

Name

Label

25)	sq_201204		successful into business prac		vironmental ir	mpact into	2012			Apr
ording	of the questi	on								
/ 2012										Variable description
	growth and su governments,	ustainable deve , business and	elopment in al civil society pr	l countries to epare to gathe	better address er again in Rio	upon the work senvironmenta (Rio+20) to ass o you agree wi	l degradation. ess progress r	. As nade towards		
		s succeeded in tal impacts into practices		agree [1]	agree partially [2]	do not agree at all [3]				
ne spar	n of the varia	ible								
ne spar 1983	n of the varia	ible 1985	1986	1987	1988	1989	1990	1991	1992	
			1986	1987	1988	1989	1990	1991	1992	
1983	1984	1985								

Nr.	Name	Label	Survey period	Survey frequency
3.226)	sq_201204_3		2012	Apr
,	<u> </u>	Rio+20 outcomes: multilat. environmental governance		
Wording o	of the question			
				Variable description
04/2012				

Twenty years ago, a path-breaking UN summit in Rio de Janeiro called upon the world to foster economic growth and sustainable development in all countries to better address environmental degradation. As governments, business and civil society prepare to gather again in Rio (Rio+20) to assess progress made towards sustainable development over the past two decades, to what extent do you agree with the following statements?

The main outcomes from Rio+20 to promote sustainable development and alleviate poverty should be:

enhanced multilateral environmental governance	agree	agree partially [2]	do not agree at all [3]

Time span of the variable

1983	1984	1985	1986	1987	1988	1989	1990	1991	1992
1993	1994	1995	1996	1997	1998	1999	2000	2001	2002
2003	2004	2005	2006	2007	2008	2009	2010	2011	2012
2013	2014	2015	2016	2017	2018	2019	2020	2021	2022

Nr. Name Label Survey period Survey frequency

2012

Apr

Apr

Variable description

3.227) sq_201204_4 Rio+20 outcomes: private sector in decision-making

Wording of the question

04/2012

Twenty years ago, a path-breaking UN summit in Rio de Janeiro called upon the world to foster economic growth and sustainable development in all countries to better address environmental degradation. As governments, business and civil society prepare to gather again in Rio (Rio+20) to assess progress made towards sustainable development over the past two decades, to what extent do you agree with the following statements?

The main outcomes from Rio+20 to promote sustainable development and alleviate poverty should be:

a greater role for the private sector in the decision-making process	agree	agree partially [2]	do not agree at all [3]

Time span of the variable

1983	1984	1985	1986	1987	1988	1989	1990	1991	1992
1993	1994	1995	1996	1997	1998	1999	2000	2001	2002
2003	2004	2005	2006	2007	2008	2009	2010	2011	2012
2013	2014	2015	2016	2017	2018	2019	2020	2021	2022

Nr. Name Label Survey period Survey frequency

3.228) sq_201204_5 Rio+20 outcomes: understanding of conditions for

green economy

Wording of the question

2012

l/2012										Variable description
	growth and so	ago, a path-br ustainable dev , business and evelopment ov								
	The main out	comes from R								
	needed to fo	erstanding of to oster a transition green economy	on towards a	agree	agree partially [2]	do not agree at all [3]				
ne spar	n of the varia	able								
1983	1984	1985	1986	1987	1988	1989	1990	1991	1992	
1993	1994	1995	1996	1997	1998	1999	2000	2001	2002	
2003	2004	2005	2006	2007	2008	2009	2010	2011	2012	
	2014			2017	2018	2019	2020	2021	2022	4

Survey frequency

Survey frequency

Name

Nr.

Nr.

3.230)

Name

Label

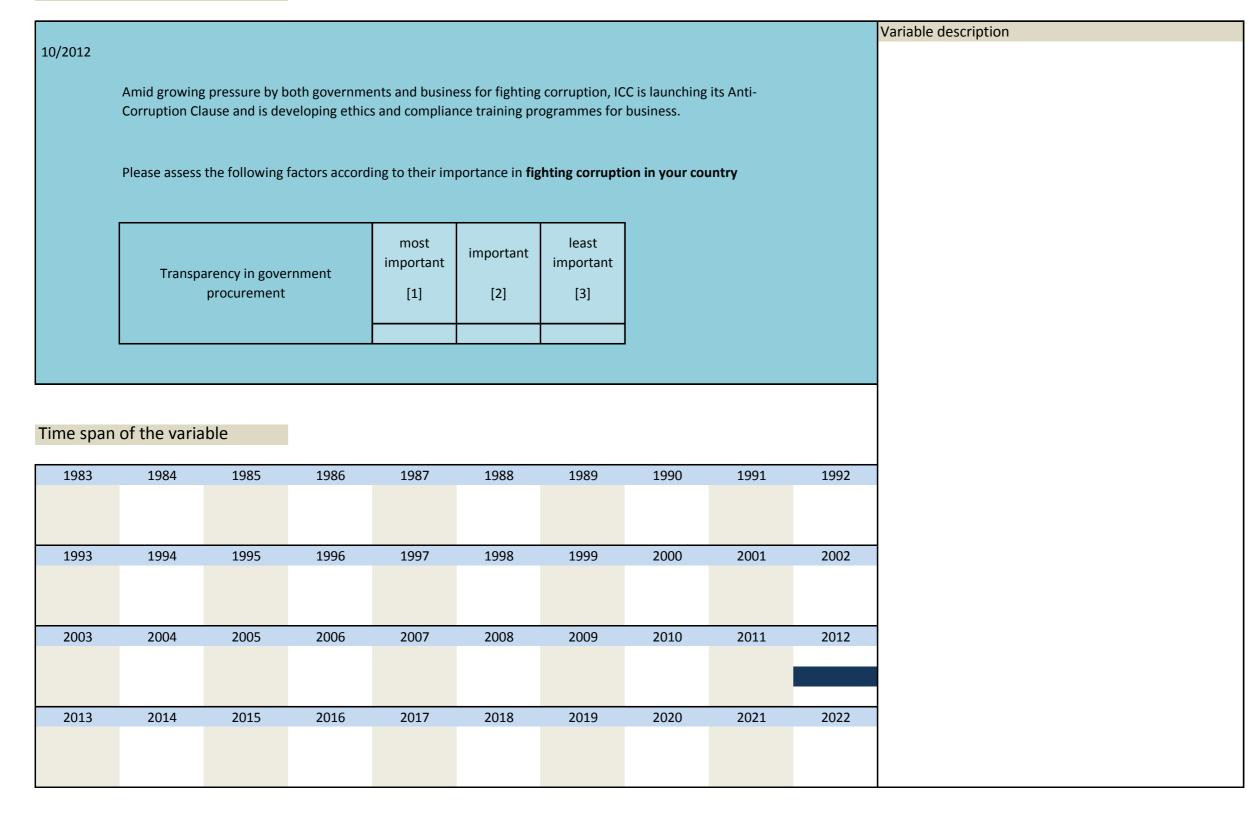
Label

rding	of the questi	on	global rules									
ruing 0	n the questi	OII								Mariabla da		
2012										Variable de	scription	
	Against a bac	kground of gro	owing protecti	onism in many	parts of the w	orld. ICC has r	ecently issued	its 2012				
				to encourage a								
				y should be urg				ateral				
	agreement to	provide a ira	mework or en	norceable globa	arrules for fill	emationalinv	esunenti					
			strongly agree	rather agree	rather disgree	strongly disagree						
			[1]	[2]	[3]	[4]						
ie span	of the varia	able										
ne span	of the varia	able 1985	1986	1987	1988	1989	1990	1991	1992			
				1987	1988	1989	1990	1991	1992			
1983	1984	1985	1986									
1983				1987	1988	1989	1990	1991	1992			
1983	1984	1985	1986									
1983 1993	1984	1985	1986									
	1984 1994	1985 1995	1986	1997	1998	1999	2000	2001	2002			
1983 1993	1984 1994	1985 1995	1986	1997	1998	1999	2000	2001	2002			

Survey period

										Variable description
				ents and busine s and complian				its Anti-		
	Would greate productivity a									
			strongly agree [1]	rather agree	rather disgree [3]	strongly disagree [4]				
ime span	of the varia	1985	1986	1987	1988	1989	1990	1991	1992	
1983	1984	1985	1980	1987	1988	1989	1990	1991	1992	
1993	1994	1995	1996	1997	1998	1999	2000	2001	2002	
2003	2004	2005	2006	2007	2008	2009	2010	2011	2012	
2013	2014	2015	2016	2017	2018	2019	2020	2021	2022	

Nr.	Name	Label	Survey period	Survey frequency	
0.004)	201210 2		2012	0-4	
3.231)	sq 201210 2	anti-corruption factors: transparency	2012	Oct	



Nr.	Name	Label	Survey period	Survey frequency
				_
3.232)	sq_201210_3	anti-corruption factors: sectoral initiatives	2012	Oct

10/2012												
		Amid growing pressure by both governments and business for fighting corruption, ICC is launching its Anti- Corruption Clause and is developing ethics and compliance training programmes for business.										
	Please assess	the following f	factors accord	ling to their im	portance in fi g	thting corruption	on in your cou	ıntry				
	Promot	ing sectoral ini	tiatives	most important [1]	important [2]	least important [3]						
	6.1											
	n of the varia											
1983	1984	1985	1986	1987	1988	1989	1990	1991	1992			
1993	1994	1995	1996	1997	1998	1999	2000	2001	2002			
2003	2004	2005	2006	2007	2008	2009	2010	2011	2012			
2013	2014	2015	2016	2017	2018	2019	2020	2021	2022			

Nr.	Name	Label	Survey period	Survey frequency
3.233)	sq_201210_4	anti-corruption factors: private sector in review	2012	Oct
		mechanisms		

2012										Variable descriptio	n	
			ooth governme eveloping ethics					its Anti-				
	Please assess	the following	factors accordi	ing to their im	portance in fig	hting corruption	on in your cou	untry				
		private sector m for the UN C	r in the review	most important	important	least important						
	against Corr	ruption and the ibery Convent	e OECD Anti-	[1]	[2]	[3]						
	n of the varia		1096	1007	1000	1000	1000	1001	1002			
	n of the varia 1984	able 1985	1986	1987	1988	1989	1990	1991	1992			
e spar 1983 1993			1986	1987	1988	1989	1990	1991	1992			
.983	1984	1985										

Nr.	Name	Label	Survey period	Survey frequency
3.234)	sq_201210_5	anti-corruption factors: public-private partnerships on	2012	Oct
		capacity-building and training		
Wording of	of the question			

/2012										/ariable descripti
72012						corruption, IC ogrammes for		its Anti-		
	Please assess	the following f	factors accord	ing to their im	portance in fig	thting corruption	on in your cou	ntry		
		ıblic-private pa y-building and		most important [1]	important	least important [3]				
me spai	n of the varia	ible								
1983	1984	1985	1986	1987	1988					
					1300	1989	1990	1991	1992	
					1500	1989	1990	1991	1992	
1993	1994	1995	1996	1997	1998	1989	1990 2000	1991	1992 2002	
1993	1994	1995	1996	1997						
1993	1994	1995	1996 2006	1997						
					1998	1999	2000	2001	2002	
					1998	1999	2000	2001	2002	
2003	2004	2005	2006	2007	1998 2008	1999 2009	2000	2001	2002	

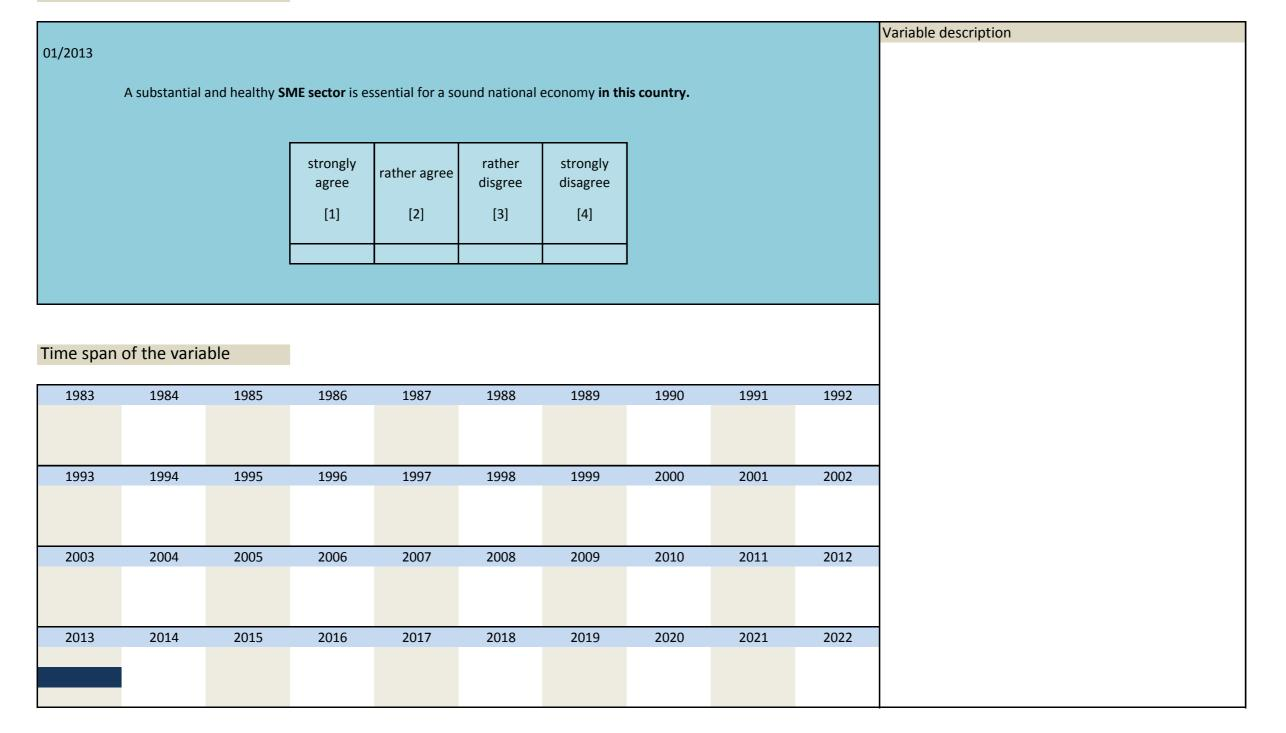
3.235) sq_201210_6 Oct	
anti-corruption factors: business codes of conduct	

Variable description 10/2012 Amid growing pressure by both governments and business for fighting corruption, ICC is launching its Anti-Corruption Clause and is developing ethics and compliance training programmes for business. Please assess the following factors according to their importance in **fighting corruption in your country** least most importantEncouraging the adoption of business important important codes of conduct with a specific focus on [1] [3] [2] SMEs Time span of the variable

Nr.	Name	Label	Survey period	Survey frequency	
3.236)	sq 201301 1	SME bank credits affected by financial crisis	2013	Jan	

./2013										Variable descriptio	n	
		nk credit for sn wide financial		um-sized enter n 2008.	prises (SMEs)	in this country	/ was negative	ely affected				
			strongly agree	rather agree	aisgree	strongly disagree						
			[1]	[2]	[3]	[4]						
ne span	of the varia	able										
ne span 1983	of the varia	able 1985	1986	1987	1988	1989	1990	1991	1992			
			1986 1996	1987	1988 1998	1989	1990	2001	1992			
1983	1984	1985										

Nr.	Name	Label	Survey period	Survey frequency
3.237)	sq_201301_2	SME essential for economy	2013	Jan



INI.	Ivaille	Label	Survey period	Survey frequency
3.238)	sq_201304_1	assessment of World Trade Agenda initiative	2013	Apr
/		0		r

Wording of the question

O4/2013

ICC has launched the World Trade Agenda initiative to promote international trade and investment as adebtfree stimulus to increase global economic growth and job creation. More specifically, its aims are
a) to harvest the progress already made and other "do-able" elements in the stalled Doha Round of multilateral trade negotiations, and
b) to advance trade and investment policy 'beyond Doha'.

	Н	ow do you judg	e this initiativ	e?	very important [1]	mode-rately important [2]	un- important [3]		
Time span	of the varia	able							
1983	1984	1985	1986	1987	1988	1989	1990	1991	1992
1000			1000						2222
1993	1994	1995	1996	1997	1998	1999	2000	2001	2002
2003	2004	2005	2006	2007	2008	2009	2010	2011	2012
2013	2014	2015	2016	2017	2018	2019	2020	2021	2022

Nr.

Nr.

Name

Label

Name

Label

Survey frequency

Survey frequency

			facilitation ag	reement								
rding c	of the questi	on										
2013										Variable descriptio	n	
	free stimulus a) to harvest t trade negotia	to increase glo the progress al tions, and	bal economic	growth and jo nd other "do-a	b creation. Mobile" elements	ational trade a ore specifically, s in the stalled	its aims are					
			principal elem		very important	mode-rately important	un- important					
			ent on trade fa	[1]	[2]	[3]						
ne span	n of the varia	ıble										
ne span	n of the varia	ble 1985	1986	1987	1988	1989	1990	1991	1992			
			1986	1987	1988	1989	1990	1991	1992			
			1986	1987	1988	1989	1990	1991	1992			
1983	1984	1985										

3.240)	sq_201304_3	World Trade Agenda initiative elements: product	2013	Apr
		coverage of IT agreement		
Wording	of the question			
	or uno quocuon			
				Variable description
04/2013				
	ICC has launched the World	d Trade Agenda initiative to promote international trade	e and investment as adebt-	
		obal economic growth and job creation. More specifica		
		lready made and other "do-able" elements in the stalle	d Doha Round of multilateral	
	trade negotiations, and	restment policy 'beyond Doha'.		
	b) to advance trade and my	restrictit policy beyond bona.		

Survey period

	World Trad Further retechnology pr	e Agenda acco educe barriers oducts and se of the WTO's	principal element ording to their to trade in inf rvices by expan Information Te	importance ormation nding product	important	mode-rately important [2]	un- important [3]		
me span	of the varia	ible 1985	1986	1987	1988	1989	1990	1991	1992
1993	1994	1995	1996	1997	1998	1999	2000	2001	2002
2003	2004	2005	2006	2007	2008	2009	2010	2011	2012
2013	2014	2015	2016	2017	2018	2019	2020	2021	2022

Survey frequency

Nr.

Name

	sq_201304		World Trade A			multilat	2013			Apr
ording	of the questi	on								
/2013										Variable description
	free stimulus a) to harvest t trade negotia	to increase glo he progress a tions, and	I Trade Agenda obal economic Iready made an estment policy	growth and jo nd other "do-a	b creation. Moble" elements	ore specifically	, its aims are			
			g principal elemording to their		very important	mode-rately important	un- important			
	Begin worl		ultilateral fram al investment	nework for	[1]	[2]	[3]			
ne spa	n of the varia	ble								
ne spa	n of the varia	ble 1985	1986	1987	1988	1989	1990	1991	1992	
			1986	1987	1988	1989	1990	1991	1992	
			1986	1987	1988	1989	1990	1991	1992	
1983	1984	1985								
1983	1984	1985								
1983	1984	1985 1995 2005	1996 2006	1997 2007	1998 2008	1999	2000	2001	2002	
1983	1984	1985 1995	1996	1997	1998	1999	2000	2001	2002	

Nr.	Name	Label	Survey period	Survey frequency
3.242)	sq_201304_5 World Trade Agenda initiative elements: multilat and sectoral negotiating approaches		2013	Apr
Wording o	of the question			
0.1/0.10				Variable description
04/2013	free stimulus to increase gla a) to harvest the progress a trade negotiations, and	d Trade Agenda initiative to promote international trade obal economic growth and job creation. More specificall already made and other "do-able" elements in the stalled restment policy 'beyond Doha'.	y, its aims are	

		s the following le Agenda acco			very important	mode-rately important	un- important		
		rade in services ectoral negotia			[1]	[2]	[3]		
L									
ime span	of the varia	able							
1983	1984	1985	1986	1987	1988	1989	1990	1991	1992
1993	1994	1995	1996	1997	1998	1999	2000	2001	2002
2002	2004	2005	2006	2007	2008	2009	2010	2011	2012
2003									
2003									

Nr.

Name

Label

Survey frequency

	sq_201304		World Trade A			ower barriers	2013			Apr
ording o	of the questi	on								
/2013										Variable description
	free stimulus	to increase glo the progress al tions, and	bal economic ready made a	growth and jo nd other "do-a	b creation. Moble" elements	ational trade a ore specifically s in the stalled	, its aims are			
		s the following le Agenda acco			very important	mode-rately important	un- important			
	Lower barri	ers to trade in serv		l goods and	[1]	[2]	[3]			
ne span	of the varia	ible								
me span	of the varia	ible 1985	1986	1987	1988	1989	1990	1991	1992	
			1986	1987	1988	1989	1990	1991	1992	
			1986	1987	1988	1989	1990	1991	1992	
1983	1984	1985								
1983	1984	1985								
1983	1984	1985 1995	1996	1997	1998	1999	2000	2001	2002	
1983	1984	1985 1995	1996	1997	1998	1999	2000	2001	2002	

Nr.	Name	Label	Survey period	Survey frequency
3.244)	sq_201304_7	World Trade Agenda initiative elements: trade rules	2013	Apr
		compatibility		
Wording o	f the question			
				Variable description
04/2013				variable description
	ICC has launched the Worl	d Trada Aganda initiativa ta promoto international trada	and investment as adobt	
		d Trade Agenda initiative to promote international trade lobal economic growth and job creation. More specifical		
	a) to harvest the progress a trade negotiations, and	already made and other "do-able" elements in the stalled	d Doha Round of multilateral	
	trade perceiptions and			

		s the following le Agenda acco			very important	mode-rately important	un- important		
		patibility and c and the rules o trade agr	f regional and		[1]	[2]	[3]		
a cnan	of the varia	phla							
1983	1984	1985	1986	1987	1988	1989	1990	1991	1992
	4004	1995	1996	1997	1998	1999	2000	2001	2002
1993	1994								
1993	2004	2005	2006	2007	2008	2009	2010	2011	2012

Survey frequency

Nr.

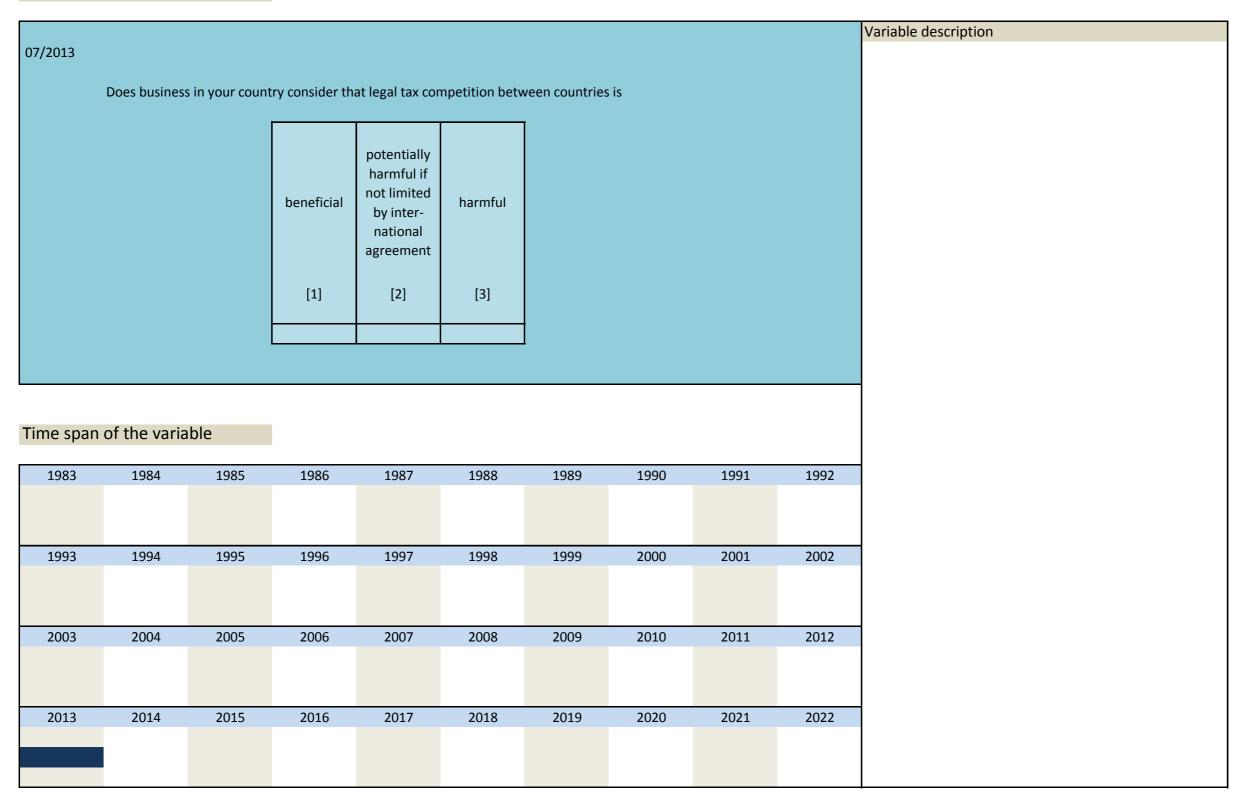
Name

			negotiating ap	proaches						
ording o	of the questi	on								
2013										Variable description
	free stimulus a) to harvest t trade negotia	to increase glo he progress a tions, and	Trade Agenda obal economic Iready made ar estment policy	growth and jo nd other "do-a	b creation. Mo ble" elements	ore specifically	, its aims are			
			g principal elem ording to their i		very important	mode-rately important	un- important			
			egotiating appro e 21st. century		[1]	[2]	[3]			
ne spar	n of the varia	ble	l							
1002	1984									
1983	1304	1985	1986	1987	1988	1989	1990	1991	1992	
1983	1904	1985	1986	1987	1988	1989	1990	1991	1992	
	1994	1985	1986 1996	1987	1988	1989	1990 2000	2001	1992 2002	
1983										
1993	1994	1995	1996	1997	1998	1999	2000	2001	2002	

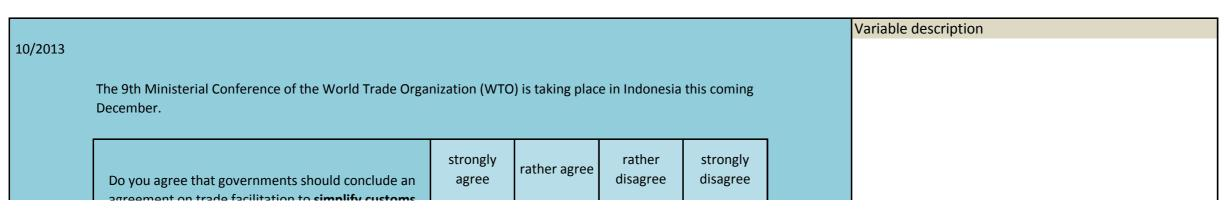
Nr.	Name	Label	Survey period	Survey frequency
3.246)	sq_201307_1	tax most burdensome for administration	2013	Jul
Wording o	of the question			
				Variable description
				·
07/2013				
07/2013				
07/2013	Which tax do you find mo s	st burdensome in administrative terms (bureaucracy) fo	r business in your country?	
07/2013	Which tax do you find mo s	st burdensome in administrative terms (bureaucracy) fo	r business in your country?	

		Corporate income tax	VAT/ sales taxes [2]	Energy taxes [3]	Branch- specific taxes [4]	Employers' social security contribu- tions [5]			
Time span	of the varia	able 1985	1986	1987	1988	1989	1990	1991	1992
1963	1904	1983	1980	1987	1986	1909	1990	1991	1992
1993	1994	1995	1996	1997	1998	1999	2000	2001	2002
2003	2004	2005	2006	2007	2008	2009	2010	2011	2012
2013	2014	2015	2016	2017	2018	2019	2020	2021	2022

Nr.	Name	Label	Survey period	Survey frequency
3.247)	sq_201307_2	legal tax competition	2013	Jul



Nr.	Name	Label	Survey period	Survey frequency
3.248)	sq 201310 1	WTO agreement on trade facilitation	2013	Oct
0.2.07	040_0_			



	agreement	proced	•	iry custoilis	[1]	[2]	[3]	[4]	
ime span	of the varia	able							
1983	1984	1985	1986	1987	1988	1989	1990	1991	1992
1993	1994	1995	1996	1997	1998	1999	2000	2001	2002
2003	2004	2005	2006	2007	2008	2009	2010	2011	2012
2013	2014	2015	2016	2017	2018	2019	2020	2021	2022

Nr.	Name		Label				Survey per	iod		Survey frequency
3.249)	sq_201310	_2	WTO agreeme			es to	2013			Oct
Wording	of the questi	on	l							
10/2013										Variable description
10/2013	The 9th Minis	terial Confere	nce of the Wor	ld Trade Orga	nization (WTC)) is taking plac	e in Indonesia	this coming		
	governmer pragmatic ne trade with	nts should agr egotiating app in a multilate	n Round, do you ree to employ a proaches to libe ral framework	Iternative, ralize world including	strongly agree [1]	rather agree	rather disagree [3]	strongly disagree [4]		
	plurilateral	and sectoral a	approaches wh	ere useful?						
Time spa	n of the varia	ble								
1983	1984	1985	1986	1987	1988	1989	1990	1991	1992	
1993	1994	1995	1996	1997	1998	1999	2000	2001	2002	
2003	2004	2005	2006	2007	2008	2009	2010	2011	2012	
2013	2014	2015	2016	2017	2018	2019	2020	2021	2022	

Nr.	Name	Label				Survey per	iod	Survey frequency
3.250)	sq_201401_1	effect of less expa	ansionary L	JS monetary p	olicy on your:	2014		Jan
		GDP						
Wording	of the question							
								Variable description
01/2014								
	How would a less expansion	onary monetary pol	licy in the U	S ("tapering")	affect the foll	owing compor	nents in this	
	country?.							
			Strong	Moderate	No	Moderate	Strong	
	CDD	i	increase	increase	change	decrease	decrease	
	GDP		[1]	[2]	[3]	[4]	[5]	
Time spar	n of the variable							
								1

1983	1984	1985	1986	1987	1988	1989	1990	1991	1992
1993	1994	1995	1996	1997	1998	1999	2000	2001	2002
2003	2004	2005	2006	2007	2008	2009	2010	2011	2012
2013	2014	2015	2016	2017	2018	2019	2020	2021	2022

Nr.

Name

Label

Nr.	Name		Label				Survey per	iod		Survey frequency
3.251)	sq_201401_	2	effect of less of exchange rate		JS monetary p	olicy on your:	2014			Jan
Wording	of the questio	n	exerialize rate	. pc. 00						
wording	of the questio	11								
01/2014										Variable description
	How would a le	ess expansio	nary monetary	policy in the U	JS ("tapering")	affect the foll	owing compor	nents in this		
				Strong	Moderate	No	Moderate	Strong		
		xchange rate per US dollar		increase [1]	increase [2]	change [3]	decrease [4]	decrease [5]		
		(x:US \$)								
Time spai	n of the variab	ole								
1983	1984	1985	1986	1987	1988	1989	1990	1991	1992	
1993	1994	1995	1996	1997	1998	1999	2000	2001	2002	
2003	2004	2005	2006	2007	2008	2009	2010	2011	2012	
2003	2001	2003	2000	2007	2000	2003	2010	2011	2012	
2013	2014	2015	2016	2017	2018	2019	2020	2021	2022	
										1

.252) Vording o	sq_201401 of the questi			expansionary lestments by for		olicy on your:	2014			Jan
12044										Variable description
1/2014	How would a country?.	less expansion	ary monetary	policy in the L	JS ("tapering")	affect the foll	owing compor	ents in this		
		folio - investm by foreigners	ents	Strong increase [1]	Moderate increase [2]	No change [3]	Moderate decrease [4]	Strong decrease [5]		
me span	n of the varia	ble								
1983	1984	1985	1986	1987	1988	1989	1990	1991	1992	
1993	1994	1995	1996	1997	1998	1999	2000	2001	2002	

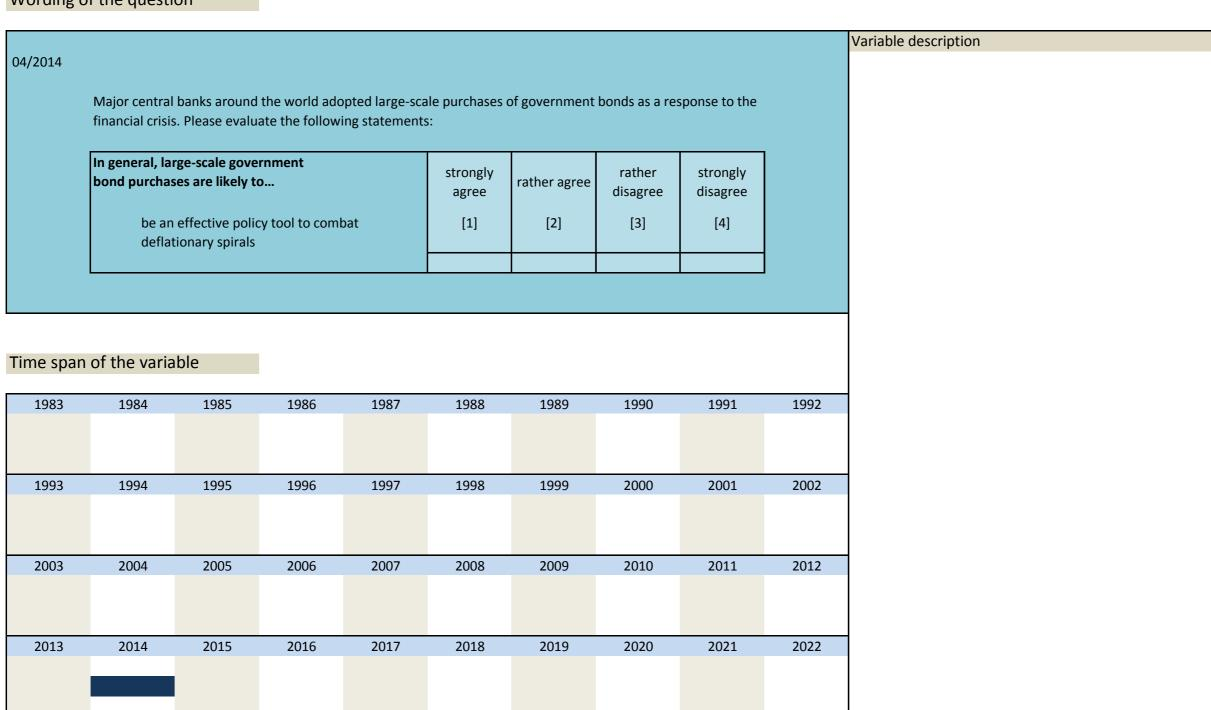
Survey period

Survey frequency

2003	2004	2005	2006	2007	2008	2009	2010	2011	2012
2013	2014	2015	2016	2017	2018	2019	2020	2021	2022

q_201401_4 the question low would a less ountry?.		long-term int		JS monetary p	olicy on your:	2014			Jan
low would a less		nary monetary	policy in the U						
	s expansior	nary monetary	policy in the U						h
	s expansior	nary monetary	policy in the U						Variable description
				IS ("tapering")	affect the foll	owing compon	ents in this		
			Strong	Moderate	No	Moderate	Strong		
Long-term interest rates			increase [1]	increase [2]	change [3]	decrease [4]	decrease [5]		
1984	1985	1986	1987	1988	1989	1990	1991	1992	
1984	1985	1986	1987	1988	1989	1990	1991	1992	
1004	1005	1006	1007	1000	1000	2000	2001	2002	
1994	1995	1996	1997	1998	1999	2000	2001	2002	
1994	1995	1996 2006	1997	1998	1999	2000	2001	2002	
2004	2005	2006	2007	2008	2009	2010	2011	2012	
f	the variable	the variable	the variable	the variable	the variable	the variable	the variable	the variable	the variable

INT.	Name	Label	Survey period	Survey frequency
3.254)	sa 201404 1	bond purchases: combat deflationary spirals	2014	Apr
		,		· 1*·



Nr.	Name		Label				Survey per	iod		Survey frequency
3.255)	sq_201404	_2	bond purchas	es: lead to hig	sh mid-term in	flation	2014			Apr
	_	_								
Wording	of the questi	on								
04/2014										Variable description
04/2014										
						of government	bonds as a res	sponse to the		
	IIIIanciai crisis	. Please evalu	ate the followi	ng statement	5.					
	In general, la				strongly		rather	strongly		
	bond purchas	ond purchases are likely to				rather agree	disagree	disagree		
			n in the mediu		[1]	[2]	[3]	[4]		
	due to	excess centra	al bank money							
Time spar	n of the varia	ble								
1983	1984	1985	1986	1987	1988	1989	1990	1991	1992	
2555		2565	2566	250.	2300	2505	2330	2002		
1993	1994	1995	1996	1997	1998	1999	2000	2001	2002	
2003	2004	2005	2006	2007	2008	2009	2010	2011	2012	
2013	2014	2015	2016	2017	2018	2019	2020	2021	2022	
Nr.	Name		Label				Survey per	iod		Survey frequency

Nr.	Name	Labei	Survey period	Survey frequency	
	201101 2		2011	•	
3.256)	sq_201404_3	bond purchases: reduce funding costs	2014	Apr	

į	Major central financial crisis		the world ado						
		. Please evalua				of government	bonds as a res	ponse to the	
	In general, lar				strongly agree	rather agree	rather disagree	strongly disagree	
	reduce costs	e public and pr	rivate sector fu	unding	[1]	[2]	[3]	[4]	
ime span	of the varia	ble							
1983	1984	1985	1986	1987	1988	1989	1990	1991	1992
1993	1994	1995	1996	1997	1998	1999	2000	2001	2002
2003	2004	2005	2006	2007	2008	2009	2010	2011	2012
2013	2014	2015	2016	2017	2018	2019	2020	2021	2022

Nr	ſ.	Name	Label	Survey period	Survey frequency
3.2	257)	sq_201404_4		2014	Apr
			bond purchases: reduce mid-term fiscal discipline		

ancial crisis. Plea	ase evaluate the fo			of government								
		Major central banks around the world adopted large-scale purchases of government bonds as a response to the financial crisis. Please evaluate the following statements:										
In general, large-scale government bond purchases are likely to				rather agree	rather disagree	strongly disagree						
reduce fiscal discipline in the medium-term			[1]	[2]	[3]	[4]						
the variable												
1984	1985 198	6 1987	1988	1989	1990	1991	1992					
1994 1	1995 1990	6 1997	1998	1999	2000	2001	2002					
2004 2	2005 2000	6 2007	2008	2009	2010	2011	2012					
2014 2	2015 201	6 2017	2018	2019	2020	2021	2022					
2044		2015 2010	2015 2016 2017	2015 2016 2017 2018	2015 2016 2017 2018 2019	2015 2016 2017 2018 2019 2020	2015 2016 2017 2018 2019 2020 2021	2015 2016 2017 2018 2019 2020 2021 2022	2015 2016 2017 2018 2019 2020 2021 2022	2015 2016 2017 2018 2019 2020 2021 2022		

Survey frequency

Nr.

Name

ording o	of the questi	on													
	Tire questi	J11								Variable description					
/2014										Variable description					
	Major central financial crisis														
	In general, large-scale government bond purchases are likely to				strongly agree	rather agree	rather disagree	strongly disagree							
	allow more time to introduce structural reforms				[1]	[2]	[3]	[4]							
	reform														
	reforr														
	of the varia	ble													
ne span			1986	1987	1988	1989	1990	1991	1992						
	of the varia	ble	1986	1987	1988	1989	1990	1991	1992						
	of the varia	ble	1986	1987	1988	1989	1990	1991	1992						
1983	of the varia	ble 1985													
1983	of the varia	ble 1985													
1983	1984 1994	ble 1985 1995	1996	1997	1998	1999	2000	2001	2002						

Nr.	Name	Label		9	Survey peri	od		Survey frequency
3.259)	sq_201404_6	bond purchases: lead to loss o	of central hank	2	2014			Apr
3.2337	04_202.000	independence	or certiful bullik					
Wording	of the question							
vvorunig	n the question							
								Variable description
04/2014								
	Major central banks aroun	d the world adopted large-scale	purchases of gove	vernment b	onds as a res	ponse to the		
	Major central banks around the world adopted large-scale purchases of government bonds as a response to the financial crisis. Please evaluate the following statements:							
	In general, large-scale gov	ernment						
	bond purchases are likely		strongly rathe	er agree	rather disagree	strongly disagree		
			agree		uisagiee	uisagiee		

		to a loss of cent fiscal policy	tral bank indep	oendence	[1]	[2]	[3]	[4]	
Time span	of the varia	able							
1983	1984	1985	1986	1987	1988	1989	1990	1991	1992
1993	1994	1995	1996	1997	1998	1999	2000	2001	2002
2003	2004	2005	2006	2007	2008	2009	2010	2011	2012
2013	2014	2015	2016	2017	2018	2019	2020	2021	2022

lr.	Name	Name Label					Survey per	iod		Survey frequency
.260)	sq_201404	_7	bond purchas	es: trigger mid	d-term asset p	2014 term asset price bubbles				Apr
Vording	of the question	on								
04/2014										Variable description
			d the world add			of government	bonds as a re	sponse to the		
	In general, large-scale government bond purchases are likely to				strongly agree	rather agree	rather disagree	strongly disagree		
	trigge	r asset price	bubbles in the r	medterm	[1]	[2]	[3]	[4]		
ime spa	n of the varia	ble								
1983	1984	1985	1986	1987	1988	1989	1990	1991	1992	
1993	1994	1995	1996	1997	1998	1999	2000	2001	2002	
2003	2004	2005	2006	2007	2008	2009	2010	2011	2012	
2013	2014	2015	2016	2017	2018	2019	2020	2021	2022	
										1

3.261)	sq_201404_8	bond purchases: prevent sh overshooting	bond purchases: prevent short-term irrational overshooting				Apr	
Wording	of the question							
04/2014		und the world adopted large-sca valuate the following statements		of government	bonds as a res	sponse to the	Variable description	
	In general, large-scale go bond purchases are likel prevent short-ter in the financial m	ly to rm irrational overshooting	strongly agree [1]	rather agree	rather disagree [3]	strongly disagree [4]		
Time spa	n of the variable							

Survey frequency

Nr.

Name

1983	1984	1985	1986	1987	1988	1989	1990	1991	1992
1993	1994	1995	1996	1997	1998	1999	2000	2001	2002
2003	2004	2005	2006	2007	2008	2009	2010	2011	2012
2003	2001	2003	2000	2007	2000	2003	2010	2011	2012
2013	2014	2015	2016	2017	2018	2019	2020	2021	2022
2013	2014	2013	2010	2017	2010	2019	2020	2021	2022

Label

.62)	sq_201404		bond purchas markets	es: trigger cap	ital flows into	emerging	2014		A	pr	
ording	of the questi	on									
/2014									V	ariable description	
			the world ado ate the followi			of government	bonds as a res	ponse to the			
	In general, large-scale government bond purchases are likely to				strongly agree	rather agree	rather disagree	strongly disagree			
	trigger large capital flows into emerging markets, which may probably reverse quickly once the programs terminate			erse	[1]	[2]	[3]	[4]			
ne spa	n of the varia	ble									
1983	1984	1985	1986	1987	1988	1989	1990	1991	1992		
	1994										
1993	1554	1995	1996	1997	1998	1999	2000	2001	2002		
1993	2004	2005	1996 2006	2007	2008	2009	2000	2001	2002		

Survey period

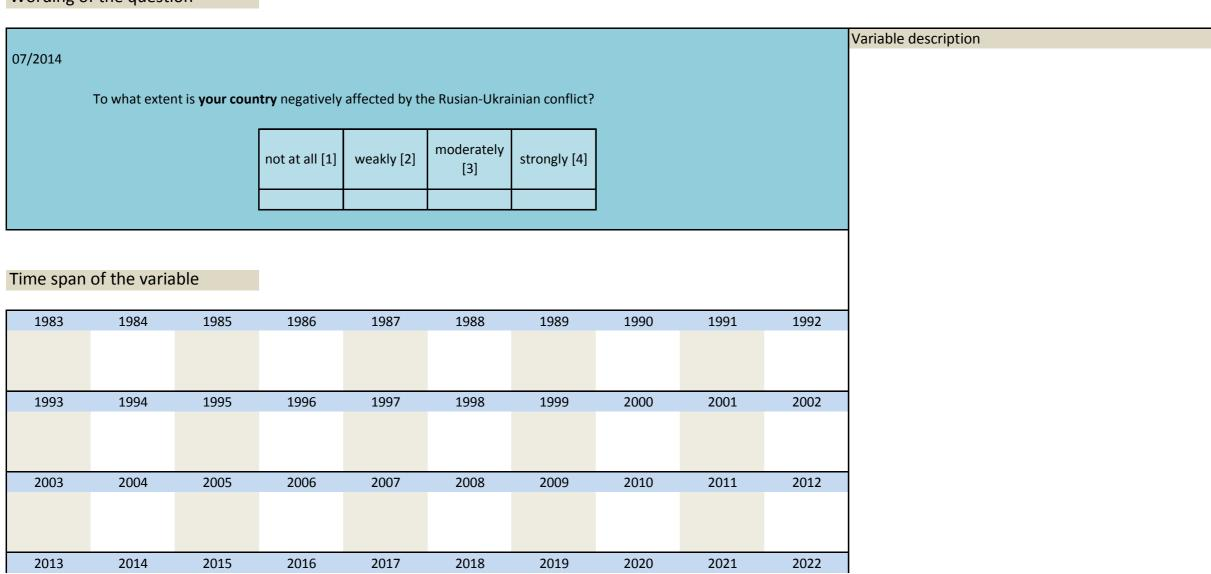
Survey frequency

Nr.	Name	Label	Survey period	Survey frequency	
3.263)	sq_201407_1	effect of Russian-Ukrainian conflict	2014	Jul	

Wording of the question

Nr.

Name



Nr.	Name	Label	9	Survey period	Survi	ev frequency	

2014

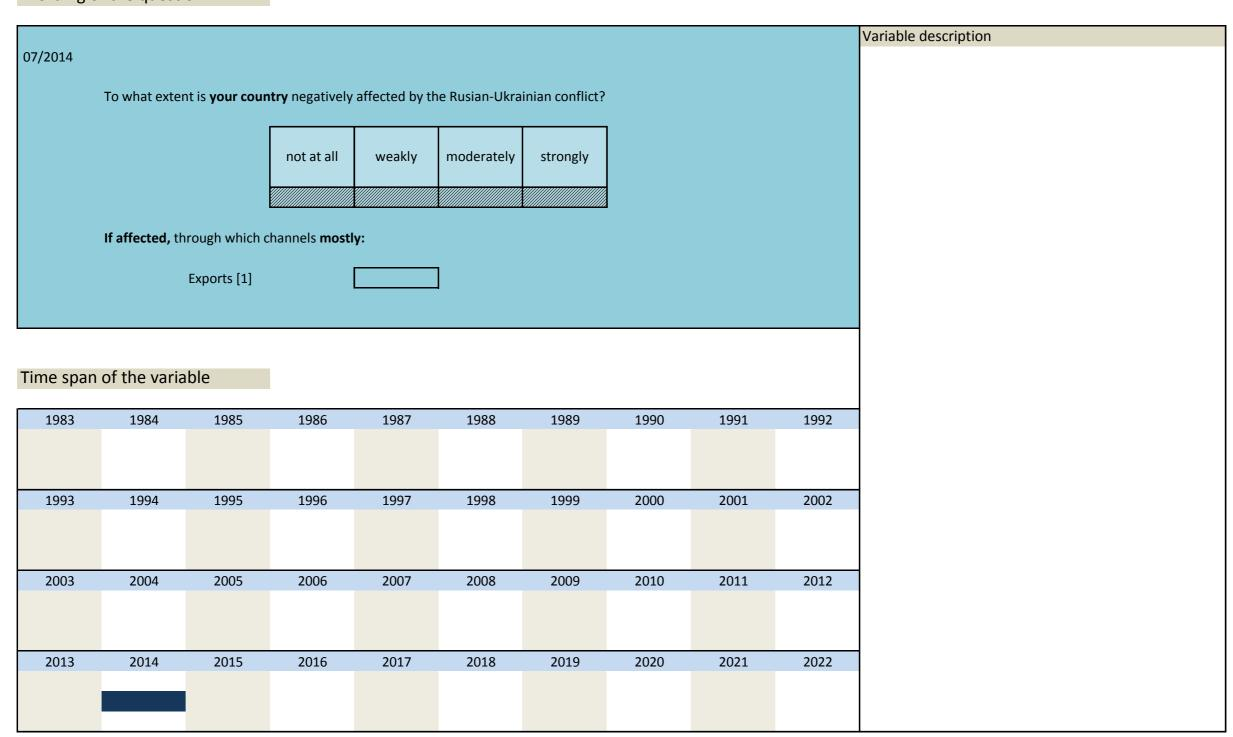
effect of Russian-Ukrainian conflict: exports

Jul

Wording of the question

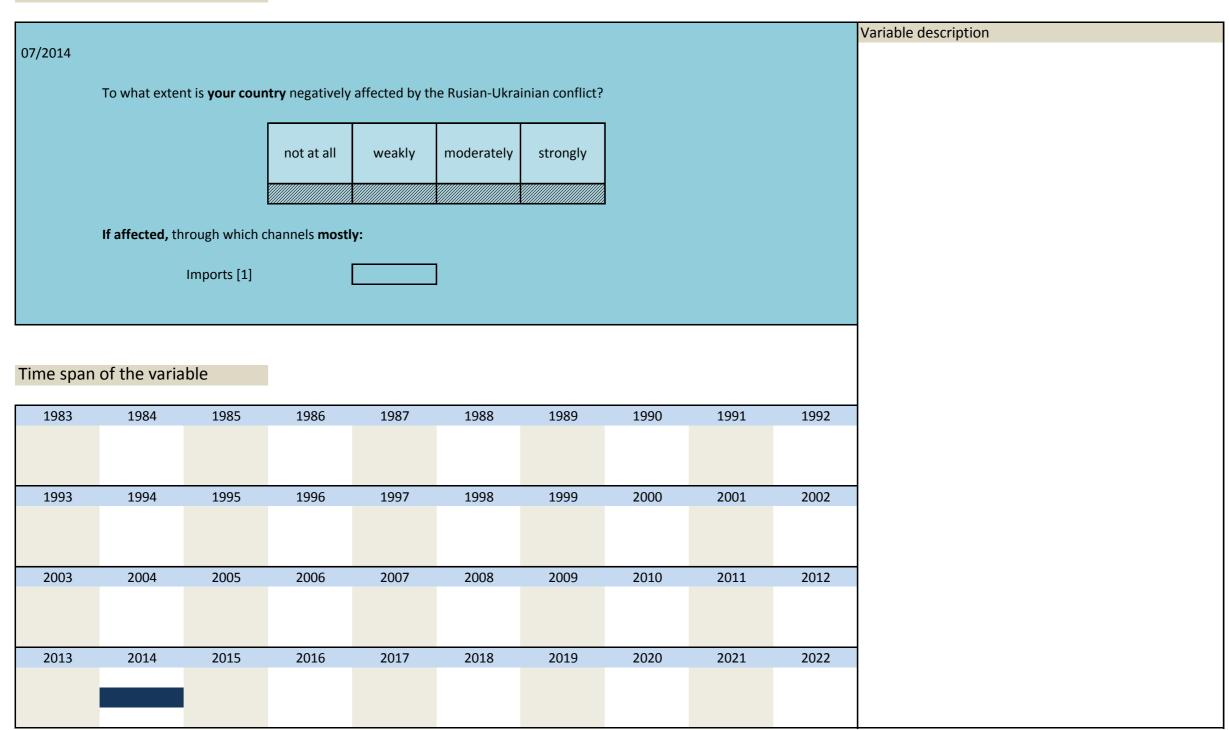
3.264)

sq_201407_2



Nr.	Name	Label	Survey period	Survey frequency
3.265)	sq_201407_3	effect of Russian-Ukrainian conflict: imports	2014	Jul

Wording of the question



Nr. Name Label Survey period Survey frequency

sq_201407_4 Jul 3.266) effect of Russian-Ukrainian conflict: foreign direct investment Wording of the question Variable description 07/2014 To what extent is **your country** negatively affected by the Rusian-Ukrainian conflict? not at all weakly moderately strongly **If affected,** through which channels **mostly**: Foreign direct investment [1] Time span of the variable Label Survey period Survey frequency Nr. Name sq_201407_5 Jul 3.267) effect of Russian-Ukrainian conflict: financial markets Wording of the question Variable description 07/2014 To what extent is **your country** negatively affected by the Rusian-Ukrainian conflict? not at all weakly moderately strongly **If affected,** through which channels **mostly**: Financial markets [1] Time span of the variable

INT.	Name	Labei	Survey period	Survey frequency
3.268)	sq_201407_6		2014	Jul
,	- -	effect of Russian-Ukrainian conflict: energy prices		
Wording of	of the question			
				Variable description

07/2014													
	To what extent is your country negatively affected by the Rusian-Ukrainian conflict?												
	not at all weakly moderately strongly												
	If affected, through which channels mostly:												
		Energy prices	[1]										
Time span	of the varia	ible											
1983	1984	1985	1986	1987	1988	1989	1990	1991	1992				
1993	1994	1995	1996	1997	1998	1999	2000	2001	2002				
2003	2004	2005	2006	2007	2008	2009	2010	2011	2012				
2013	2014	2015	2016	2017	2018	2019	2020	2021	2022				

Survey frequency

Nr.

Name

3.269)	sq_201407_7 effect of Russian-Ukrainian conflict: energy supplies						2014			Jul
Wording	of the questi	ion								
07/2014										Variable description
.,,	To what exter	nt is your coun								
			not at all	weakly	moderately	strongly				
	If affected, th	nrough which c	hannels mostl	v:	X/////////////////////////////////////					
		Energy supplie								
Time snai	n of the varia	ahle								
1983	1984	1985	1986	1987	1988	1989	1990	1991	1992	
1993	1994	1995	1996	1997	1998	1999	2000	2001	2002	
2003	2004	2005	2006	2007	2008	2009	2010	2011	2012	
2013	2014	2015	2016	2017	2018	2019	2020	2021	2022	

Nı	r.	Name	Label				Survey period	Survey frequency
2.1	270)	ca 201407 0					2014	Jul
3.4	270)	sq_201407_8	-ff+f-D:		fl:		2014	Jui
			effect of Russi	an-ukrainian (connict: pontic	al Stability		
W	ording o	f the question						
	0.000							
								Variable description
07	7/2014							
		To what extent is your coun	itry negatively	affected by th	e Rusian-Ukra	inian conflict?		
							l	
			not at all	weakly	moderately	strongly		
				camy		31.31.61		

Time span		rough which cl Political stabil		y:					
1983	1984	1985	1986	1987	1988	1989	1990	1991	1992
1993	1994	1995	1996	1997	1998	1999	2000	2001	2002
2003	2004	2005	2006	2007	2008	2009	2010	2011	2012
2013	2014	2015	2016	2017	2018	2019	2020	2021	2022

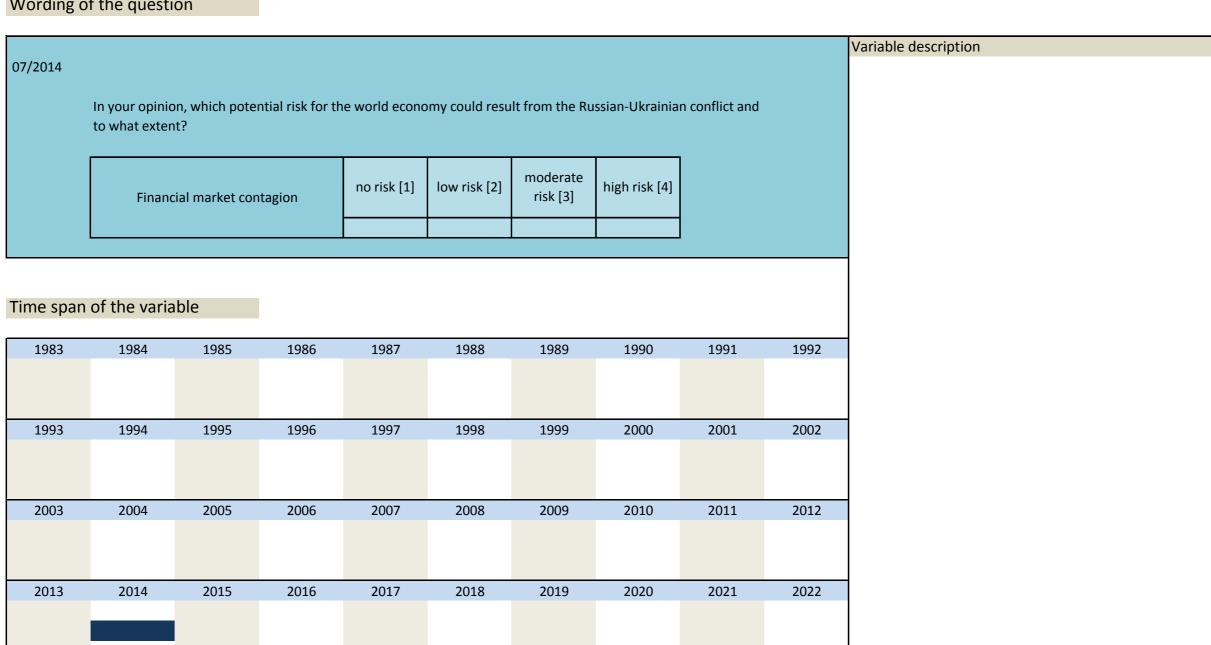
Nr.	Name		Label				Survey peri	od		Survey frequency
3.271)	sq_201407_9	ı	risk from Russ relations	ian-Ukrainian	conflict: freez	ing trade	2014			Jul
Wording	of the question									
07/2014										Variable description
	In your opinion, v	which poten	ntial risk for th	e world econo						
	Freezing	g trade relat	tions	no risk [1]	low risk [2]	moderate risk [3]	high risk [4]			
Time spar	of the variable	1985	1986	1987	1988	1989	1990	1991	1992	
1993	1994	1995	1996	1997	1998	1999	2000	2001	2002	
2003	2004	2005	2006	2007	2008	2009	2010	2011	2012	
2013	2014	2015	2016	2017	2018	2019	2020	2021	2022	
Nr.	Name		Label				Survey peri	od		Survey frequency

3.272)	sq_201407	_	risk from Russ prices	sian-Ukrainian	conflict: rising	energy	2014			Jul	
Wording o	Wording of the question										
07/2014				Variable description							
	to what exter	on, which pote nt?	ntial risk for th	ie world econd							
	Ris	sing energy pri	ces	no risk [1]	low risk [2]	moderate risk [3]	high risk [4]				
Time span	of the varia	able									
1983	1984	1985	1986	1987	1988	1989	1990	1991	1992		

1993	1994	1995	1996	1997	1998	1999	2000	2001	2002
2003	2004	2005	2006	2007	2008	2009	2010	2011	2012
2013	2014	2015	2016	2017	2018	2019	2020	2021	2022

	Name		Label				Survey peri	od		Survey frequency
273)	sq_201407_11 risk from Russian-Ukrainian conflict: threat to energy supplies						2014			Jul
ording	of the questi	on	1							
7/2014										Variable description
	In your opinio to what exten		ential risk for th	ne world econo	omy could resu	It from the Ru	ssian-Ukrainian	conflict and		
	Threa	nt to energy su	upplies	no risk [1]	low risk [2]	moderate risk [3]	high risk [4]			
										1
me spa	n of the varia	ıble								
me spa	n of the varia	1985	1986	1987	1988	1989	1990	1991	1992	
			1986	1987	1988	1989	1990	1991	1992	
			1986 1996	1987	1988 1998	1989	1990 2000	1991 2001	1992	
1983	1984	1985 1995	1996	1997	1998	1999	2000	2001	2002	
1983	1984	1985								
1983	1984	1985 1995	1996	1997	1998	1999	2000	2001	2002	
1983	1984	1985 1995 2005	1996 2006	1997 2007	1998 2008	1999	2000	2001	2002	

Nr.	Name	Label	Survey period	Survey frequency
3.274)	sq_201407_12	risk from Russian_Ukrainian conflict: financial market	2014	Jul
		contagion		



3.275) sq_201407_13 2014 Jul

risk from Russian_Ukrainian conflict: military escalation

Wording of the question

In your opinion, which potential risk for the world economy could result from the Russian-Ukrainian conflict and to what extent? Military escalation														
In your opinion, which potential risk for the world economy could result from the Russian-Ukrainian conflict and to what extent? Military escalation														
to what extent? Military escalation	07/2014													
to what extent? Military escalation							l+ f +l D	aatam Illonatuta						
No risk [1] low risk [2] moderate risk [3] high risk [4]				ntial risk for th	ie world econd	imy coula resu	it from the Ru	ssian-Ukrainia	n conflict and					
Time span of the variable 1983		to what exter	WHAT EXTERIT:											
Time span of the variable 1983														
Time span of the variable 1983					no risk [1]	low risk [2]		high risk [4]						
1983 1984 1985 1986 1987 1988 1989 1990 1991 1992 1993 1994 1995 1996 1997 1998 1999 2000 2001 2002 2003 2004 2005 2006 2007 2008 2009 2010 2011 2012		M	lilitary escalation	on	110 1131 [1]	10W 115K [2]	risk [3]	11181111317 [1]						
1983 1984 1985 1986 1987 1988 1989 1990 1991 1992 1993 1994 1995 1996 1997 1998 1999 2000 2001 2002 2003 2004 2005 2006 2007 2008 2009 2010 2011 2012														
1983 1984 1985 1986 1987 1988 1989 1990 1991 1992 1993 1994 1995 1996 1997 1998 1999 2000 2001 2002 2003 2004 2005 2006 2007 2008 2009 2010 2011 2012														
1983 1984 1985 1986 1987 1988 1989 1990 1991 1992 1993 1994 1995 1996 1997 1998 1999 2000 2001 2002 2003 2004 2005 2006 2007 2008 2009 2010 2011 2012														
1983 1984 1985 1986 1987 1988 1989 1990 1991 1992 1993 1994 1995 1996 1997 1998 1999 2000 2001 2002 2003 2004 2005 2006 2007 2008 2009 2010 2011 2012														
1993 1994 1995 1996 1997 1998 1999 2000 2001 2002 2003 2004 2005 2006 2007 2008 2009 2010 2011 2012	Time spa	n of the varia	ıble											
1993 1994 1995 1996 1997 1998 1999 2000 2001 2002 2003 2004 2005 2006 2007 2008 2009 2010 2011 2012														
2003 2004 2005 2006 2007 2008 2009 2010 2011 2012	1983	1984	1985	1986	1987	1988	1989	1990	1991	1992				
2003 2004 2005 2006 2007 2008 2009 2010 2011 2012														
2003 2004 2005 2006 2007 2008 2009 2010 2011 2012														
2003 2004 2005 2006 2007 2008 2009 2010 2011 2012														
	1993	1994	1995	1996	1997	1998	1999	2000	2001	2002				
2013 2014 2015 2016 2017 2018 2019 2020 2021 2022	2003	2004	2005	2006	2007	2008	2009	2010	2011	2012				
2013 2014 2015 2016 2017 2018 2019 2020 2021 2022														
2013 2014 2015 2016 2017 2018 2019 2020 2021 2022														
2013 2014 2015 2016 2017 2018 2019 2020 2021 2022														
	2013	2014	2015	2016	2017	2018	2019	2020	2021	2022				

Nr		Name	Label	Survey period	Survey frequency
		201110 1		2011	
3.2	76)	sq_201410_1	TTIP: influences demand for final goods exports to EU $\&$	2014	Oct
			US		
			US		

2014										Variable description
	will potential	tates and the E ly have an impa full implement	act on other c	ountries	antic Trade ar	nd Investment	Partnership (1	TTIP) whiich		
		or final goods e ry to the US and influenced		positively [1]	no impact [2]	negatively [3]				
me span	of the varia	1985	1986	1987	1988	1989	1990	1991	1992	
1303	1304	1303	1500	1307	1500	1503	1330	1551	1332	
1993	1994	1995	1996	1997	1998	1999	2000	2001	2002	
2002	2004	2005	2006	2007	2008	2009	2010	2011	2012	
2003										

Nr.	Name	Label	Survey period	Survey frequency
3.277)	sq_201410_2	TTIP: influences demand for intermediate goods	2014	Oct
		exports to EU & US		
Wording	of the question			
				Variable description
10/2014				
		the EU are negotiating a Transatlantic Trade and Investme impact on other countries	ent Partnership (TTIP) whiich	
	will potentially have all	impact on other countries		

	demand for intermediate goods exports (e.g. copper, machinery parts) from your country to the US and EU wil be influenced			positively [1]	no impact [2]	negatively [3]			
ïme span	of the varia	ble							
1983	1984	1985	1986	1987	1988	1989	1990	1991	1992
1993	1994	1995	1996	1997	1998	1999	2000	2001	2002
2003	2004	2005	2006	2007	2008	2009	2010	2011	2012
2013	2014	2015	2016	2017	2018	2019	2020	2021	2022

Nr.

Nr.

Name

Label

Name

Label

Survey frequency

Survey frequency

3.278)	sq_201410	_3	TTIP: influenc	es overall wor	dwide exports	5	2014			Oct
Wording of the question										
10/2014										Variable description
	The United St will potential									
	With success	full implement	tation of TTIP.							
		ntry's overall v		positively [1]	no impact [2]	negatively [3]				
Time spa	n of the varia	ble								
1983	1984	1985	1986	1987	1988	1989	1990	1991	1992	
1993	1994	1995	1996	1997	1998	1999	2000	2001	2002	
2003	2004	2005	2006	2007	2008	2009	2010	2011	2012	
2013	2014	2015	2016	2017	2018	2019	2020	2021	2022	

3.279)	sq_201501_1 bank	c asset quality reviews in	n the past 5 ye	ears	2015	Jan
Wording	of the question					
01/2015						Variable description
	It is often argued that asset qualit capital shortfalls among private b					
	a) Have regulatory authorities in country conducted a bank asset review in the past 5 years?	quality yes [1]	no [2]	don't know [3]		
Time spa	n of the variable					

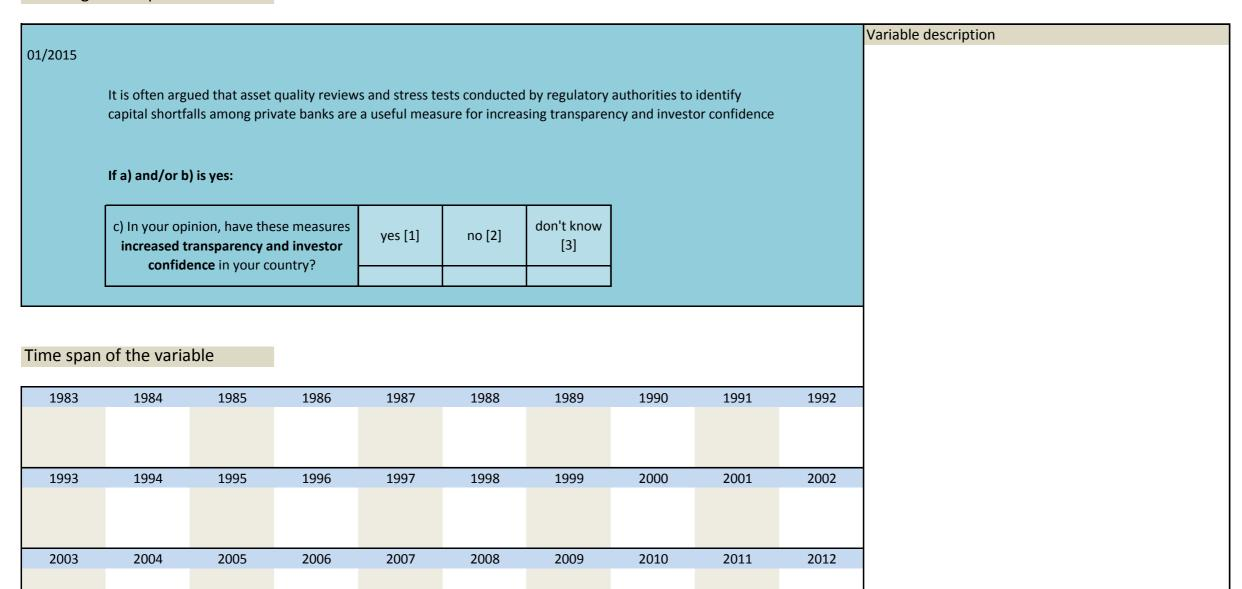
Survey period

1983	1984	1985	1986	1987	1988	1989	1990	1991	1992
1993	1994	1995	1996	1997	1998	1999	2000	2001	2002
2003	2004	2005	2006	2007	2008	2009	2010	2011	2012
2013	2014	2015	2016	2017	2018	2019	2020	2021	2022

Nr.	Name	Label	Survey period	Survey frequency
3.280)	sq_201501_2	bank stress test in the past 5 years	2015	Jan

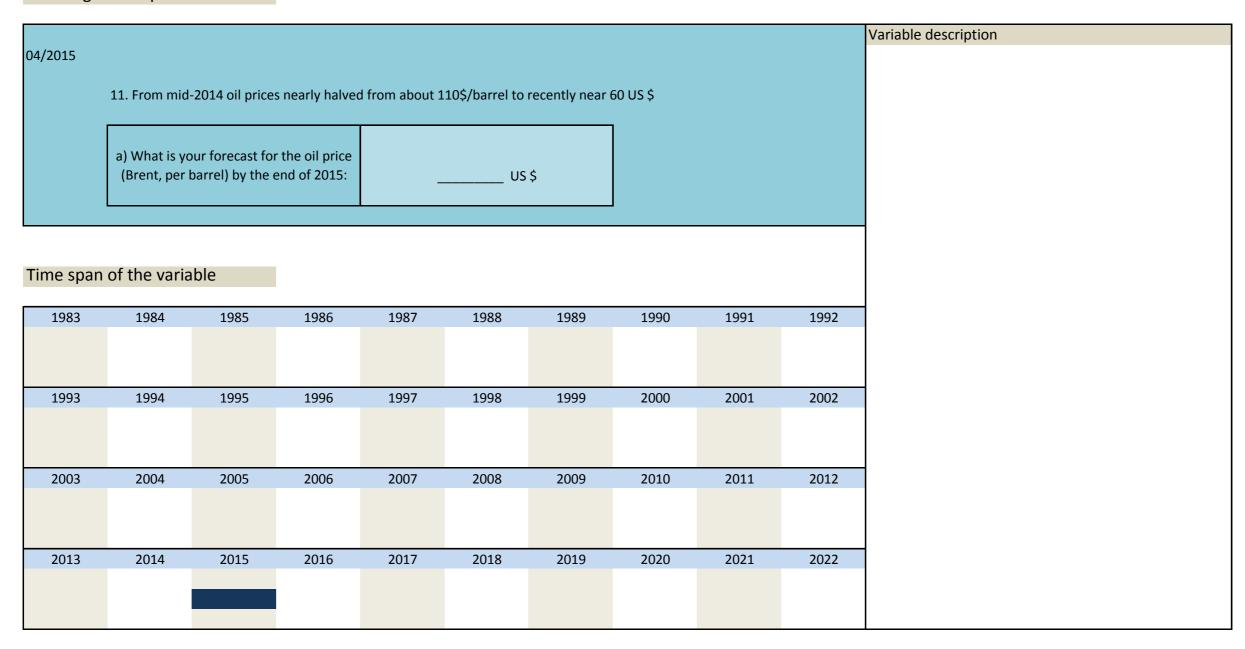
1/2015										Variable description
						d by regulatory a sing transparen				
	country cond	ulatory authori ducted a bank s he past 5 years	stress test in	yes [1]	no [2]	don't know [3]				
•	n of the varia									
1983	1984	1985	1986	1987	1988	1989	1990	1991	1992	
1993	1994	1995	1996	1997	1998	1999	2000	2001	2002	
1993	2004	1995 2005	1996 2006	1997	1998	2009	2000	2001	2002	

Nr.	Name	Label	Survey period	Survey frequency
3.281)	sq_201501_3	increased transparency and investor confidence due to	2015	Jan
		asset quality review/stress test		

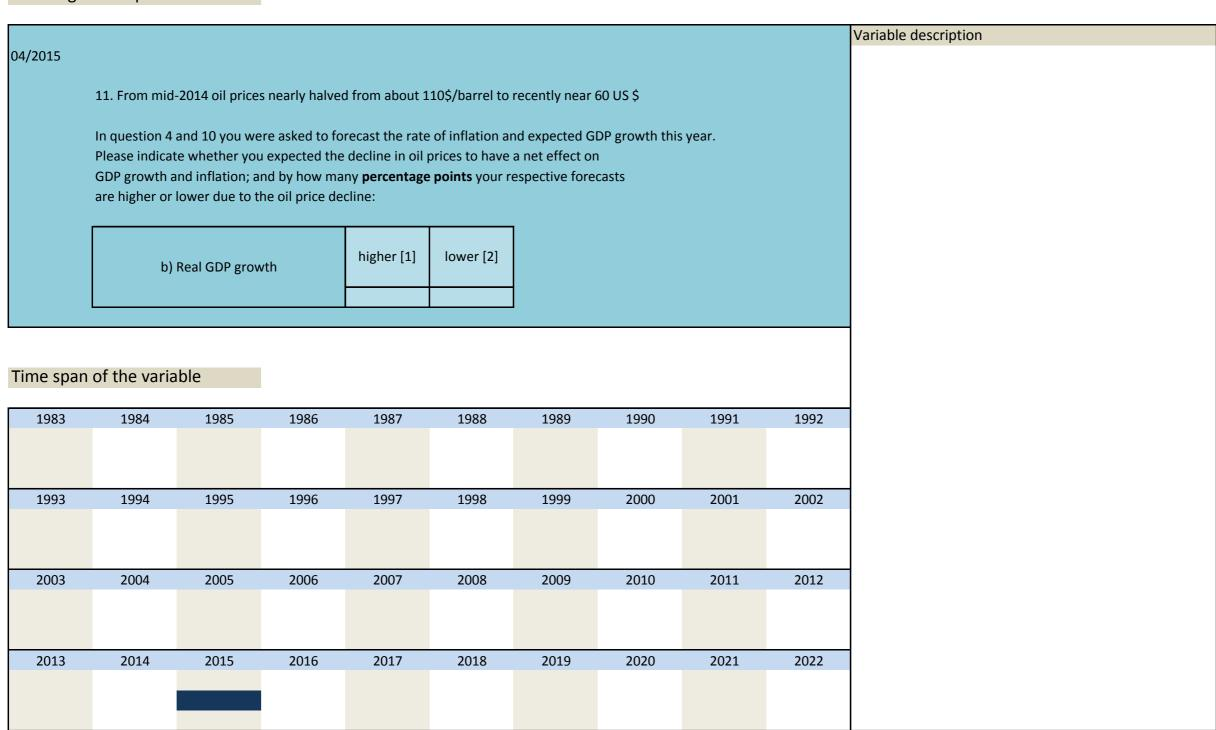


2013	2014	2015	2016	2017	2018	2019	2020	2021	2022

Nr.	Name	Label	Survey period	Survey frequency
3.282)	sq 201504 1	oil price by the end of 2015	2014	Apr



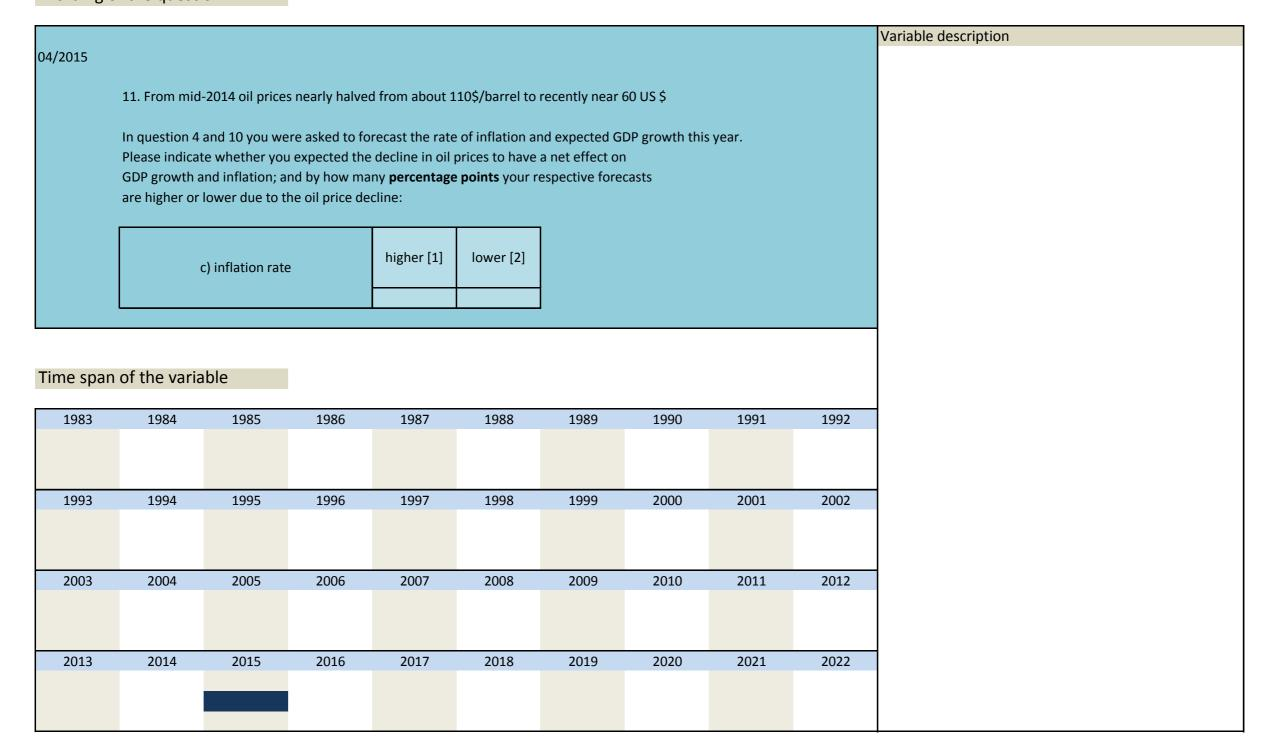
Nr.	Name	Label	Survey period	Survey frequency
3.283)	sq 201504 2	effect of oil price decline on real GDP growth	2014	Apr



Nr.	Name	Label	Survey period	Survey frequency
3.284)	sq_201504_3	effect of oil price decline on real GDP growth in	2015	Apr

04/2015										Variable description
	11. From mid	l-2014 oil prices	s nearly halve	d from about 1	110\$/barrel to	recently near	60 US \$			
	Please indica GDP growth	and 10 you we te whether you and inflation; a lower due to th								
	b)	Real GDP grow	vth	contribut	ion in percent	age points				
Time spa	n of the varia	able								
1983	1984	1985	1986	1987	1988	1989	1990	1991	1992	
1993	1994	1995	1996	1997	1998	1999	2000	2001	2002	
2003	2004	2005	2006	2007	2008	2009	2010	2011	2012	
2013	2014	2015	2016	2017	2018	2019	2020	2021	2022	

Nr.	Name	Label	Survey period	Survey frequency	
3.285	sq_201504_4	effect of oil price decline on inflation rate	2015	Apr	



Nr.	Name	Label	Survey period	Survey frequency
0.005)	201F04 F		2015	Ann
3.286)	sq_201504_5	effect of oil price decline on inflation rate in percentage	2015	Apr
		points		
	C			
Wording of	f the question			
				Variable description
04/2015				

	11. From mid-2014 oil prices nearly halved from about 110\$/barrel to recently near 60 US \$ In question 4 and 10 you were asked to forecast the rate of inflation and expected GDP growth this year. Please indicate whether you expected the decline in oil prices to have a net effect on GDP growth and inflation; and by how many percentage points your respective forecasts are higher or lower due to the oil price decline: contribution in percentage points											
		c) inflation rate	2	contributi	on in percent	age points						
Time spar	n of the varia	able										
1983	1984	1985	1986	1987	1988	1989	1990	1991	1992			
1993	1994	1995	1996	1997	1998	1999	2000	2001	2002			
2003	2004	2005	2006	2007	2008	2009	2010	2011	2012			
2013	2014	2015	2016	2017	2018	2019	2020	2021	2022			

	Name		Label				Survey per	iod		Survey frequency
3.287)	sq_201510	0_1	Greece and tl	he Eurozone: G	reece should e	exit (earlier ass	sessment)			Oct
Wording (of the questi	ion								
10/2015										Variable description
-5, -5 -5	11. WES spec	ial question on	Greece							
	Eurozo	favour of Gree ne in the cours ions in June/Ju	e of the	yes [1]	no [2]					
- ·			ı							
Time spar	n of the varia	able								
Time spar	n of the varia	able 1985	1986	1987	1988	1989	1990	1991	1992	
			1986	1987	1988	1989	1990	1991	1992	
			1986 1996	1987	1988	1989	1990	1991	1992 2002	
1983	1984	1985								
1983	1984	1985								
1983 1993	1984	1985 1995	1996	1997	1998	1999	2000	2001	2002	
1983 1993	1984	1985 1995	1996	1997	1998	1999	2000	2001	2002	
1983 1993 2003	1984	1985 1995 2005	1996 2006	1997 2007	1998 2008	1999 2009	2000	2001	2002	

Nr.	Name	Label	Survey period	Survey frequency
3.288)	sq_201510_2	Greece and the Eurozone: Greece should exit		Oct
Wording	of the question			
	·			
				Variable description
10/2015				
	11. WES special question	on Greece		
	question			

11. WES special question on Greece

What is your position now?

Greece should exit the Eurozone yes [1] no [2]

Time span	of the varia	able							
1983	1984	1985	1986	1987	1988	1989	1990	1991	1992
1993	1994	1995	1996	1997	1998	1999	2000	2001	2002
2003	2004	2005	2006	2007	2008	2009	2010	2011	2012
2013	2014	2015	2016	2017	2018	2019	2020	2021	2022


	Name		Label				Survey per	iod		Survey frequency
3.289)	sq_201510)_3	Greece and th	ne Eurozone: IN	ЛF should provide	e credit	2015			Oct
Wording	g of the questi	ion								
10/2015										Variable description
	11. WES speci	ial question or	Greece							
	What is your	position now?								
	The IMF shou	uld provide cre	edit to Greece	yes [1]	no [2]					
Time spa	an of the varia	able								
Time spa	an of the varia	able 1985	1986	1987	1988	1989	1990	1991	1992	
			1986	1987	1988	1989	1990	1991	1992	
			1986	1987	1988	1989	1990	1991	1992	
1983	1984	1985								
1983	1984	1985								
1983 1993 2003	1984	1985 1995 2005	1996 2006	1997 2007	1998	1999	2000	2001	2002	
1983	1984	1985 1995	1996	1997	1998	1999	2000	2001	2002	

3.290)	sq_201510		Greece and th	ne Eurozone: e	conomic refor		2015			Oct
Wording	of the questi					p. 08. a				
										Variable description
10/2015										
	11. WES spec	ial question on	Greece							
	What is your	position now?								
		uld engage in t n programs in (yes [1]	no [2]					
Time spa	n of the varia	able								
1983	1984	1985	1986	1987	1988	1989	1990	1991	1992	
1993	1994	1995	1996	1997	1998	1999	2000	2001	2002	
2003	2004	2005	2006	2007	2008	2009	2010	2011	2012	1

Survey frequency

Nr.

Name



Nr.	Name	Label	Survey period	Survey frequency	
3.291)	sq 201601 1	terrorism affects the world economy	2016	Jan	

Wording of the question Variable description 01/2016 11. WES Opinions on the econoic impact of terrorism are divided: while some experts see no, or negligent effects on the business cycle, others fear a demand shock or strong effects on business and consumer confidence, with negative spillovers for the real economy How do you assess the effect of terrorism, or the potential fear of attacks, on economic sentiment for the world economy and your country respectively? low [2] moderate [3] high [4] absent [1] World economy Time span of the variable

Nr.	Name	Label	Survey period	Survey frequency
3.292)	sq_201601_2	terrorism affects your country	2016	Jan

/2016										Variable description	
	11. WES spec	ial question									
	business cycle		demand sho			experts see no, ess and consum					
		assess the effect your country i		, or the potent	ial fear of atta	acks, on econom	ic sentiment	for the world			
		your country		absent [1]	low [2]	moderate [3]	high [4]				
]			
me spar	n of the varia										
me spar 1983	n of the varia	able 1985	1986	1987	1988	1989	1990	1991	1992		
			1986	1987	1988	1989	1990	2001	1992		

2013	2014	2015	2016	2017	2018	2019	2020	2021	2022