

List of variables

Ifo World Economic Survey

Data: 1983-Q3 2016

As of October 2016

Contents Description of variables page 1-5 page 6-179

LMU-ifo Economics & Business Data Center (EBDC)

Poschingerstr. 5 81679 München





List of variables World Economic Survey

1. Identification variables

2. Standard questions

1. Identification variables

Nr.	Name	Label	Label
1.1)	year	year	Jahr
1.2)	month	month	Monat
1.3)	id	ID-code, 8-digit: 1600xxxx	ID, 8-stellig: 1600xxxx
1.4)	fbv	survey mode	Umfragemodus
1.5)	country	country code	Land
1.6)	ig	income group	Einkommensgruppe
1.7)	noq_1	number of the questionnaire (part of the identifier)	Fragebogennummer (Teil der ID)
1.8)	noq_2	number of the questionnaire (part of the identifier)	Fragebogennummer (Teil der ID)
1.9)	affiliation	current affiliation	derzeitige Zugehörigkeit
1.10)	institution	institution	Institution
1.11)	runnum	running number	Laufende Nummer
1.12)	cweight	country weight	Gewichtung Land
1.13)	weight	expert weight	Expertengewichtung
1.14)	rt	record type	record type

2. Standard questions

Nr.	Name	Label	Label
2.1)	gson	judgement, present economic situation	Einschätzung allgemeine aktuelle Wirtschaftslage
2.2)	gsop	economic situation compared to last year	Allgemeine Wirtschaftslage im Vergleich zu letztem Jahr
2.3)	gsof	economic situation end of next 6 months	Allgemeine aktuelle Wirtschaftslage ende der nächsten 6 Monate
2.3)	gscn		
	-	judgement, present economic situation	Investitionen (aktuelle Einschätzung)
2.5)	gscp	economic situation compared to last year	Investitionen (im Vergleich zu letztem Jahr)
2.6)	gscf	economic situation end of next 6 months	Investitionen (nächste 6-12 Monate)
2.7)	gspn	judgement, present economic situation	Privatkonsum (aktuelle Einschätzung)
2.8)	gspp	economic situation compared to last year	Privatkonsum (im Vergleich zu letztem Jahr)
2.9)	gspf	economic situation end of next 6 months	Privatkonsum (nächste 6-12 Monate)
2.10)	tvex	foreign trade volume export	Außenhandelsvolumen Exporte
2.11)	tvim	foreign trade volume import	Außenhandelsvolumen Importe
2.12)	tbal	trade balance	Handelsbilanz
2.13)	cprice	consumer prices	Konsumentenpreise
2.14)	infl	inflation rate	Inflationsrate
2.15)	infr	inflation rate in %	Inflationsrate in %
2.16)	irst	interest rate short-term	kurzfristige Zinsen
2.17)	irlt	interest rate long-term	langfristige Zinsen
2.18)	cuus	currencies US \$	Währungen US\$
2.19)	cude	currencies DM / Euro-DM (10/2000) / DM-Euro (1/2001-	Währungen DM / Euro-DM (10/2000) / DM-Euro (1/2001-
		-10/2001) / Euro (from 1/2002)	-10/2001) / Euro (ab 1/2002)
2.20)	cuuk	currencies UK L	Währungen UK L
2.21)	cujp	currencies YEN	Währungen YEN
2.22)	vaus	value of US \$	Wert US \$
2.23)	dspl	domestic share prices	Aktienkurse Inland
2.24)	ep01	problem government policy	Problem: Politik der Regierung
2.25)	ep02	problem insufficient demand	Problem: unzureichende Nachfrage
2.26)	ep03	problem unemployment	Problem: Arbeitslosigkeit
2.27)	ep04	problem inflation	Problem: Inflation
	ep05	problem competitiveness	Problem: Wettbewerbsfähigkeit
2.29)	ep06	problem trade barriers	Problem:: Handelsbarrieren
2.30)	ep07	problem skilled labour	Problem: ausgebildete Arbeit
2.31)	ep08	problem public deficits	Problem: öffentliches Haushaltsdefizit
2.32)	ep09	problem foreign debts	Problem: Auslandsschulden
2.33)	ep10	problem capital shortage	Problem: Kapitalmangel
2.34)	ep11	problem corruption	Problem: Korruption
2.35)	cfi1	climate foreign investors, at present	Klima Ausländische Investoren: aktuell
2.36)	cfi2	climate foreign investors, next 6 months	Klima Ausländische Investoren: nächste 6 Monate
2.37)	cfi3	climate foreign investors, at present, legal	Klima Ausländische Investoren: aktuell, gesetzlich
2.38)	cfi4	climate foreign investors, at present, political	Klima Ausländische Investoren: aktuell, polititsch
2.39)	cfi5	climate foreign investors, next 6 months, legal	Klima Ausländische Investoren: nächste 6 Monate, gesetzlich
2.40)	cfi6	climate foreign investors, next 6 months, political	Klima Ausländische Investoren: nächste 6 Monate, politisch
2.41)	imep	important measures of economic policy	Wichtige Maßnahmen der Wirtschaftspolitik
2.42)	cstrcred	constraint on supply of bank credit to firms	Eingeschränkte Bankenkredite an Firmen
2.43)	gdpn	growth of GDP (%) (with decimal points)	BIP-Wachstum (%) (mit Dezimalpunkt)
2.44)	gdpf	expected growth of real GDP	Erwartetes Wachstum des realen BIP
2.45)	gdpfpct	expected growth rate of real GDP	Erwartete Wachstumsrate des realen GDP
2.46)	gson_vas	VAS present situation	Aktuelle Situation
2.47)	click1	clicks gson_vas	Klicks gson_vas
2.44)	gsof vas	VAS expectations	Erwartungen
2.49)	click2	clicks gsof_vas	Klicks gsof_vas
2.50)	gson_vasb	VAS present situation (test)	Aktuelle Situation (Test)
2.50)	click1b	clicks gson_vasb (test)	Klicks gson_vas (Test)
2.52)	gsof_vasb	VAS expectations (test)	Erwartungen (Test)
2.52)	click2b	clicks gsof_vasb (test)	Klicks gsof_vas (Test)
2.53)	infm	expected inflation medium term	Erwartete mittelfristige Inflation
2.541			

3. Special questions

Nr.	Name	Label	Label
2.1)	ra 1		
3.1)	rq_1	default treatment question 1	Behandlung bei Zahlungsunfähigkeit Frage 1
3.2)	rq_2	default treatment question 2	Behandlung bei Zahlungsunfähigkeit Frage 2
3.3)	rq_3	default treatment question 3	Behandlung bei Zahlungsunfähigkeit Frage 3
3.4)	rq_4	default treatment question 4	Behandlung bei Zahlungsunfähigkeit Frage 4
3.5)	rq_5	default treatment question 5	Behandlung bei Zahlungsunfähigkeit Frage 5

3.6)	rq_6	default treatment question 6	Behandlung bei Zahlungsunfähigkeit Frage 6
3.7)	rq_7	default treatment question 7	Behandlung bei Zahlungsunfähigkeit Frage 7
3.8)	rq_8	default treatment question 8	Behandlung bei Zahlungsunfähigkeit Frage 8
3.9) 3.10)	rq_9 sq 198503 1	default treatment question 9	Behandlung bei Zahlungsunfähigkeit Frage 9 BIP Wachstum 10 Jahre
3.10)	sq_198503_2	gdp growth 10 years gdp growth 10 years influence: public capital expenditures	Einfluss BIP Wachstum 10 Jahre: öffentliche Kapitalausgaben
3.12)	sq 198503 3	gdp growth 10 years influence: private capital expenditures	Einfluss BIP Wachstum 10 Jahre: private Kapitalausgaben
3.13)	sq_198503_4	gdp growth 10 years influence: private consumption	Einfluss BIP Wachstum 10 Jahre: privater Konsum
3.14)	sq_198503_5	gdp growth 10 years influence: exports	Einfluss BIP Wachstum 10 Jahre: Exporte
3.15)	sq_198503_6	gdp growth 10 years influence: supply of skilled labour	Einfluss BIP Wachstum 10 Jahre: Angebot an qualifizierter Arbeit
3.16)	sq_198503_7 sq_198503_8	gdp growth 10 years influence: costs of production	Einfluss BIP Wachstum 10 Jahre: Produktionskosten
3.17) 3.18)	sq_198503_8	gdp growth 10 years influence: technical progress gdp growth 10 years influence: natural resources	Einfluss BIP Wachstum 10 Jahre: Technischer Fortschritt Einfluss BIP Wachstum 10 Jahre: Natürliche Ressourcen
3.19)	sq_198503_10	gdp growth 10 years influence: environmental problems	Einfluss BIP Wachstum 10 Jahre: Umweltprobleme
3.20)	sq_198503_11	gdp growth 10 years influence: political stability	Einfluss BIP Wachstum 10 Jahre: Politische Stabilität
3.21)	sq_199004_1	competitiveness due to eastern liberalization	Wettbewerbsfähigkeit durch Ost-liberalisierung
3.22)	sq_199004_2	increased competitiveness: foreign investments	Gesteigerte Wettbewerbsfähigkeit: Auslandsinvestitionen
3.23) 3.24)	sq_199004_3 sq_199004_4	increased competitiveness: liberalization at home	Gesteigerte Wettbewerbsfähigkeit: Inländische liberalisierung
3.24)	sq 199004 5	increased competitiveness: foreign demand decreased competitiveness, competition from: East Germany	Gesteigerte Wettbewerbsfähigkeit: Auslandsnachfrage Gesunkene Wettbewerbsfähigkeit, Wettbewerb aus: Ostdeutschland
3.26)	sq_199004_6	decreased competitiveness, competition from: Hungary	Gesunkene Wettbewerbsfähigkeit, Wettbewerb aus: Ostaeutschland
3.27)	sq_199004_7	decreased competitiveness, competition from: Poland	Gesunkene Wettbewerbsfähigkeit, Wettbewerb aus: Polen
3.28)	sq_199004_8	decreased competitiveness, competition from: Romania	Gesunkene Wettbewerbsfähigkeit, Wettbewerb aus: Rumänien
3.29)	sq_199004_9	decreased competitiveness, competition from: Bulgaria	Gesunkene Wettbewerbsfähigkeit, Wettbewerb aus: Bulgarien
3.30) 3.31)	sq_199004_10 sq_199004_11	decreased competitiveness, competition from: CSSR	Gesunkene Wettbewerbsfähigkeit, Wettbewerb aus: CSSR
3.31)	sq 199004 12	decreased competitiveness, competition from: USSR capital inflow due to eastern liberalization	Gesunkene Wettbewerbsfähigkeit, Wettbewerb aus: der UdSSR Kapitalzufluss durch Ost-liberalisierung
3.33)	sq_199004_13	economy due to eastern liberalization	Wirtschaft durch Ost-liberalisierung
		foreign investment due to eastern liberalization: mainly Eastern	-
3.34)	sq_199004_14	Germany	Auslandsinvestitionen durch Ost-liberalisierung: v.A. Ostdeutschland
3.35)	sq_199004_15	foreign investment due to eastern liberalization: mainly Hungary	Auslandsinvestitionen durch Ost-liberalisierung: v.A. Ungarn
3.36)	sq_199004_16	foreign investment due to eastern liberalization: mainly Poland	Auslandsinvestitionen durch Ost-liberalisierung: v.A. Polen
3.37)	sq_199004_17	foreign investment due to eastern liberalization: mainly Romania	Auslandsinvestitionen durch Ost-liberalisierung: v.A. Rumänien
3.38)	sq 199004 18	foreign investment due to eastern liberalization: mainly Bulgaria	Auslandsinvestitionen durch Ost-liberalisierung: v.A. Bulgarien
3.38) 3.39)	sq_199004_18 sq_199004_19	foreign investment due to eastern liberalization: mainly Bugaria	Auslandsinvestitionen durch Ost-liberalisierung: v.A. CSSR
3.40)	sq_199004_20	foreign investment due to eastern liberalization: mainly USSR	Auslandsinvestitionen durch Ost-liberalisierung: v.A. UdSSR
3.41)	sq_199004_21	foreign investment due to eastern liberalization: no answer possible	Auslandsinvestitionen durch Ost-liberalisierung: keine Antwort möglich
3.42)	sq_199010_1	oil price below 20 US\$	Ölpreis unter 20 US\$
3.43)	sq_199010_2	oil price between 20 and 25 US\$	Ölpreis zwischen 20 und 25 US\$
3.44)	sq_199010_3 sq_199010_4	oil price between 26 and 30 US\$	Ölpreis zwischen 26 und 30 US\$
3.45) 3.46)	sq_199010_4 sq_199010_5	oil price above 30 US\$ impact of gulf crisis on economic growth	Ölpreis über 30 US\$ Einfluss der Golfkrise auf das Wirtschaftswachstum
3.47)	sq_199010_6	impact of gulf crisis on private investment	Einfluss der Golfkrise auf private Investitionen
3.48)	sq_199010_7	impact of gulf crisis on employment opportunities	Einfluss der Golfkrise auf Arbeitsmöglichkeiten
3.49)	sq_199010_8	impact of gulf crisis on private sector profits	Einfluss der Golfkrise auf Gewinne im Privatsektor
3.50)	sq_199010_9	impact of gulf crisis on inflation rate	Einfluss der Golfkrise auf die Inflationsrate
3.51)	sq_199010_10	impact of gulf crisis on interest rates	Einfluss der Golfkrise auf Zinsen
3.52) 3.53)	sq_199010_11 sq_199010_12	impact of gulf crisis on public finance impact of gulf crisis on trade balance	Einfluss der Golfkrise auf öffentliche Finanzen Einfluss der Golfkrise auf die Handelsbilanz
,			5-Jahres Beurteilung: Großes Welthandelswachstum durch recht offene Märkte
3.54) 3.55)	sq_199101_1 sq_199101_2	5 year assessment: high growth of world trade by fairly open markets 5 year assessment: increasing protectionism of USA	5-Jahres Beurteilung: Steigender Protektionismus der USA
,	- 1 <u>_</u> <u>_</u> -		
3.56)	sq_199101_3	5 year assessment: increasing protectionism of European community	
3.57)	sq_199101_4	5 year assessment: increasing protectionism of Japan	5-Jahres Beurteilung: Steigender Protektionismus von Japan
3.58) 3.59)	sq_199101_5 sq_199101_6	5 year assessment: increasing protectionism of this region 5 year assessment: negative impact due to protectionism	5-Jahres Beurteilung: Steigender Protektionismus dieser Region 5-Jahres Beurteilung: Negative Auswirkungen durch Protektionismus
			5-Jahres Beurteilung: Intensivere Integration von Handel und Investitionen
3.60)	sq_199101_7	5 year assessment: more intensive integration of trade and investmer	
3.61)	sq_199101_8	5 year assessment: better integration of this region into world trade	5-Jahres Beurteilung: Bessere Integration dieser region in den Welthandel
3.62)	sq_199101_9	5 year assessment: emergence of tri-polar world	5-Jahres Beurteilung: Entstehung einer tripolaren Welt
3.63) 3.64)	sq_199204_1 sq_199204_2	European currency facilitates capital movements European currency reduces relative importance of US\$	Europäische Währung erleichtert Kapitalfluss Europäische Währung reduziert die relative Bedeutung des US\$
3.65)	sq_199204_3	European currency facilitates international trade	Europäische Währung erleichtert internationalen Handel
2 (()			Europäische Währung erleichtert Turismus und persönliche Beweglichkeit
3.66) 3.67)	sq_199204_4 sq_199204_5	European currency facilitates tourism and personal movement European currency has other effects	Europäische Währung hat andere Effekte
3.68)	sq_199204_5	EMU will stimulate trade	EMU regt Handel an
3.69)	sq_199204_7	EMU will lead to more protectionism	EMU führt zu mehr Protektionismus
		EMU will stimulate world trade	EMU regt Welthandel an
3.70)	sq_199204_8		-
3.71)	sq_199204_9	EMU will not impact foreign trade volumes	EMUS wird Auslandshandelsvolumina nicht beeinflussen
3.71) 3.72)	sq_199204_9 sq_199204_10	EMU will not impact foreign trade volumes impact Maastricht convention 10 years	EMUS wird Auslandshandelsvolumina nicht beeinflussen Einfluss Maastricht Konvention 10 Jahre
3.71) 3.72) 3.73)	sq_199204_9 sq_199204_10 sq_199204_11	EMU will not impact foreign trade volumes impact Maastricht convention 10 years obstacles to EMU: inflation rates	EMUS wird Auslandshandelsvolumina nicht beeinflussen Einfluss Maastricht Konvention 10 Jahre EMU Hindernisse: Inflationsraten
3.71) 3.72)	sq_199204_9 sq_199204_10	EMU will not impact foreign trade volumes impact Maastricht convention 10 years	EMUS wird Auslandshandelsvolumina nicht beeinflussen Einfluss Maastricht Konvention 10 Jahre
3.71) 3.72) 3.73) 3.74)	sq_199204_9 sq_199204_10 sq_199204_11 sq_199204_12 sq_199204_13 sq_199204_14	EMU will not impact foreign trade volumes impact Maastricht convention 10 years obstacles to EMU: inflation rates obstacles to EMU: budget deficit	EMUS wird Auslandshandelsvolumina nicht beeinflussen Einfluss Maastricht Konvention 10 Jahre EMU Hindernisse: Inflationsraten EMU Hindernisse: Haushaltsdefizit
3.71) 3.72) 3.73) 3.74) 3.75) 3.76) 3.76)	sq_199204_9 sq_199204_10 sq_199204_11 sq_199204_12 sq_199204_13 sq_199204_14 sq_199204_14b	EMU will not impact foreign trade volumes impact Maastricht convention 10 years obstacles to EMU: inflation rates obstacles to EMU: budget deficit obstacles to EMU: high unemployment obstacles to EMU: income level obstacles to EMU: inflation rates	 EMUS wird Auslandshandelsvolumina nicht beeinflussen Einfluss Maastricht Konvention 10 Jahre EMU Hindernisse: Inflationsraten EMU Hindernisse: Haushaltsdefizit EMU Hindernisse: Hohe Arbeitslosigkeit EMU Hindernisse: Einkommensniveau EMU Hindernisse: Inflationsraten
3.71) 3.72) 3.73) 3.74) 3.75) 3.76) 3.76b) 3.77)	sq_199204_9 sq_199204_10 sq_199204_11 sq_199204_12 sq_199204_13 sq_199204_14 sq_199204_14 sq_199204_14b sq_199204_15	EMU will not impact foreign trade volumes impact Maastricht convention 10 years obstacles to EMU: inflation rates obstacles to EMU: budget deficit obstacles to EMU: high unemployment obstacles to EMU: income level obstacles to EMU: inflation rates EMU impact: inflation	 EMUS wird Auslandshandelsvolumina nicht beeinflussen Einfluss Maastricht Konvention 10 Jahre EMU Hindernisse: Inflationsraten EMU Hindernisse: Haushaltsdefizit EMU Hindernisse: Hohe Arbeitslosigkeit EMU Hindernisse: Einkommensniveau EMU Hindernisse: Inflationsraten EMU Hindernisse: Inflationsraten EMU Hindernisse: Inflationsraten
3.71) 3.72) 3.73) 3.74) 3.75) 3.76) 3.76) 3.76b) 3.77) 3.78)	sq_199204_9 sq_199204_10 sq_199204_11 sq_199204_12 sq_199204_13 sq_199204_14 sq_199204_14b sq_199204_14b sq_199204_15 sq_199204_16	EMU will not impact foreign trade volumes impact Maastricht convention 10 years obstacles to EMU: inflation rates obstacles to EMU: budget deficit obstacles to EMU: high unemployment obstacles to EMU: income level obstacles to EMU: inflation rates EMU impact: inflation EMU impact: trade with EC members	 EMUS wird Auslandshandelsvolumina nicht beeinflussen Einfluss Maastricht Konvention 10 Jahre EMU Hindernisse: Inflationsraten EMU Hindernisse: Haushaltsdefizit EMU Hindernisse: Hohe Arbeitslosigkeit EMU Hindernisse: Einkommensniveau EMU Hindernisse: Inflationsraten EMU Hindernisse: Inflationsraten EMU Einfluss: Inflation EMU Einfluss: Handel mit EG Mitgliedern
3.71) 3.72) 3.73) 3.74) 3.75) 3.76) 3.76b) 3.77) 3.78) 3.79)	<pre>sq_199204_9 sq_199204_10 sq_199204_11 sq_199204_12 sq_199204_13 sq_199204_13 sq_199204_14 sq_199204_14 sq_199204_15 sq_199204_15 sq_199204_16 sq_199204_17</pre>	EMU will not impact foreign trade volumes impact Maastricht convention 10 years obstacles to EMU: inflation rates obstacles to EMU: budget deficit obstacles to EMU: high unemployment obstacles to EMU: income level obstacles to EMU: inflation rates EMU impact: inflation EMU impact: trade with EC members EMU impact: trade with non-EC countries	 EMUS wird Auslandshandelsvolumina nicht beeinflussen Einfluss Maastricht Konvention 10 Jahre EMU Hindernisse: Inflationsraten EMU Hindernisse: Haushaltsdefizit EMU Hindernisse: Hohe Arbeitslosigkeit EMU Hindernisse: Einkommensniveau EMU Hindernisse: Inflationsraten EMU Hindernisse: Inflationsraten EMU Einfluss: Inflation EMU Einfluss: Handel mit EG Mitgliedern EMU Einfluss: Handel mit nicht-EG Ländern
3.71) 3.72) 3.73) 3.74) 3.75) 3.76) 3.76) 3.76b) 3.77) 3.78)	sq_199204_9 sq_199204_10 sq_199204_11 sq_199204_12 sq_199204_13 sq_199204_14 sq_199204_14b sq_199204_14b sq_199204_15 sq_199204_16	EMU will not impact foreign trade volumes impact Maastricht convention 10 years obstacles to EMU: inflation rates obstacles to EMU: budget deficit obstacles to EMU: high unemployment obstacles to EMU: income level obstacles to EMU: inflation rates EMU impact: inflation EMU impact: trade with EC members	 EMUS wird Auslandshandelsvolumina nicht beeinflussen Einfluss Maastricht Konvention 10 Jahre EMU Hindernisse: Inflationsraten EMU Hindernisse: Haushaltsdefizit EMU Hindernisse: Hohe Arbeitslosigkeit EMU Hindernisse: Einkommensniveau EMU Hindernisse: Inflationsraten EMU Hindernisse: Inflationsraten EMU Einfluss: Inflation EMU Einfluss: Handel mit EG Mitgliedern
3.71) 3.72) 3.73) 3.74) 3.75) 3.76) 3.76) 3.76) 3.77) 3.78) 3.79) 3.80) 3.81) 3.81) 3.82)	sq_199204_9 sq_199204_10 sq_199204_11 sq_199204_12 sq_199204_13 sq_199204_14 sq_199204_14b sq_199204_14b sq_199204_15 sq_199204_16 sq_199204_17 sq_199204_18 sq_199204_19 sq_199804_1	EMU will not impact foreign trade volumesimpact Maastricht convention 10 yearsobstacles to EMU: inflation ratesobstacles to EMU: budget deficitobstacles to EMU: high unemploymentobstacles to EMU: income levelobstacles to EMU: inflation ratesEMU impact: inflationEMU impact: trade with EC membersEMU impact: trade with non-EC countriesEMU impact: foreign ivestmentEMU impact: conomic growthAsian crisis impact: domestic price competition	 EMUS wird Auslandshandelsvolumina nicht beeinflussen Einfluss Maastricht Konvention 10 Jahre EMU Hindernisse: Inflationsraten EMU Hindernisse: Haushaltsdefizit EMU Hindernisse: Hohe Arbeitslosigkeit EMU Hindernisse: Einkommensniveau EMU Hindernisse: Inflationsraten EMU Hindernisse: Inflationsraten EMU Einfluss: Inflation EMU Einfluss: Handel mit EG Mitgliedern EMU Einfluss: Handel mit nicht-EG Ländern EMU Einfluss: Auslandsinvestitionen EMU Einfluss: Wirtschaftswachstum Einfluss Asienkrise: Inländischer Preiswettbewerb
3.71) 3.72) 3.73) 3.74) 3.75) 3.76) 3.76) 3.76) 3.77) 3.78) 3.79) 3.80) 3.81) 3.82) 3.82) 3.83)	sq_199204_9 sq_199204_10 sq_199204_11 sq_199204_12 sq_199204_13 sq_199204_14 sq_199204_14b sq_199204_14b sq_199204_15 sq_199204_16 sq_199204_17 sq_199204_18 sq_199204_19 sq_199804_1 sq_199804_2	EMU will not impact foreign trade volumesimpact Maastricht convention 10 yearsobstacles to EMU: inflation ratesobstacles to EMU: budget deficitobstacles to EMU: high unemploymentobstacles to EMU: inflation ratesobstacles to EMU: inflation ratesobstacles to EMU: inflation ratesEMU impact: inflationEMU impact: trade with EC membersEMU impact: trade with non-EC countriesEMU impact: foreign ivestmentEMU impact: conomic growthAsian crisis impact: domestic price competitionAsian crisis impact: export market price competition	 EMUS wird Auslandshandelsvolumina nicht beeinflussen Einfluss Maastricht Konvention 10 Jahre EMU Hindernisse: Inflationsraten EMU Hindernisse: Haushaltsdefizit EMU Hindernisse: Hohe Arbeitslosigkeit EMU Hindernisse: Einkommensniveau EMU Hindernisse: Inflationsraten EMU Hindernisse: Inflationsraten EMU Einfluss: Inflation EMU Einfluss: Handel mit EG Mitgliedern EMU Einfluss: Handel mit nicht-EG Ländern EMU Einfluss: Wirtschaftswachstum Einfluss Asienkrise: Inländischer Preiswettbewerb Einfluss Asienkrise: Exportmarkt Preiswettbewerb
3.71) 3.72) 3.73) 3.74) 3.75) 3.76) 3.76) 3.76) 3.77) 3.78) 3.79) 3.80) 3.81) 3.81) 3.82) 3.83) 3.83)	sq_199204_9 sq_199204_10 sq_199204_11 sq_199204_12 sq_199204_13 sq_199204_14 sq_199204_14 sq_199204_15 sq_199204_15 sq_199204_16 sq_199204_17 sq_199204_18 sq_199204_19 sq_199804_1 sq_199804_2 sq_199804_3	EMU will not impact foreign trade volumesimpact Maastricht convention 10 yearsobstacles to EMU: inflation ratesobstacles to EMU: budget deficitobstacles to EMU: high unemploymentobstacles to EMU: inflation ratesobstacles to EMU: inflation ratesobstacles to EMU: inflation ratesEMU impact: inflationEMU impact: inflationEMU impact: trade with EC membersEMU impact: trade with non-EC countriesEMU impact: foreign ivestmentEMU impact: foreign ivestmentEMU impact: economic growthAsian crisis impact: export market price competitionAsian crisis impact: reduced domestic profit margins	 EMUS wird Auslandshandelsvolumina nicht beeinflussen Einfluss Maastricht Konvention 10 Jahre EMU Hindernisse: Inflationsraten EMU Hindernisse: Haushaltsdefizit EMU Hindernisse: Hohe Arbeitslosigkeit EMU Hindernisse: Einkommensniveau EMU Hindernisse: Inflationsraten EMU Hindernisse: Inflationsraten EMU Einfluss: Inflation EMU Einfluss: Handel mit EG Mitgliedern EMU Einfluss: Handel mit nicht-EG Ländern EMU Einfluss: Auslandsinvestitionen EMU Einfluss: Wirtschaftswachstum Einfluss Asienkrise: Inländischer Preiswettbewerb Einfluss Asienkrise: exportmarkt Preiswettbewerb Einfluss Asienkrise: verkleinerte inländische Gewinnspannen
3.71) 3.72) 3.73) 3.74) 3.75) 3.76) 3.76) 3.76) 3.77) 3.78) 3.79) 3.80) 3.81) 3.82) 3.82) 3.83) 3.84) 3.85)	sq_199204_9 sq_199204_10 sq_199204_11 sq_199204_12 sq_199204_13 sq_199204_14 sq_199204_14b sq_199204_14b sq_199204_15 sq_199204_16 sq_199204_17 sq_199204_17 sq_199204_19 sq_199804_1 sq_199804_2 sq_199804_3 sq_199804_4	EMU will not impact foreign trade volumesimpact Maastricht convention 10 yearsobstacles to EMU: inflation ratesobstacles to EMU: budget deficitobstacles to EMU: high unemploymentobstacles to EMU: income levelobstacles to EMU: inflation ratesEMU impact: inflationEMU impact: inflationEMU impact: trade with EC membersEMU impact: trade with non-EC countriesEMU impact: foreign ivestmentEMU impact: conomic growthAsian crisis impact: export market price competitionAsian crisis impact: reduced domestic profit marginsAsian crisis impact: reduced profit margins in export markets	 EMUS wird Auslandshandelsvolumina nicht beeinflussen Einfluss Maastricht Konvention 10 Jahre EMU Hindernisse: Inflationsraten EMU Hindernisse: Haushaltsdefizit EMU Hindernisse: Hohe Arbeitslosigkeit EMU Hindernisse: Einkommensniveau EMU Hindernisse: Inflationsraten EMU Hindernisse: Inflationsraten EMU Einfluss: Inflation EMU Einfluss: Handel mit EG Mitgliedern EMU Einfluss: Handel mit nicht-EG Ländern EMU Einfluss: Auslandsinvestitionen EMU Einfluss: Wirtschaftswachstum Einfluss Asienkrise: Inländischer Preiswettbewerb Einfluss Asienkrise: verkleinerte inländische Gewinnspannen Einfluss Asienkrise: verkleinerte Gewinnspannen in Exportmärkten
3.71) 3.72) 3.73) 3.74) 3.75) 3.76) 3.76) 3.76) 3.77) 3.78) 3.79) 3.80) 3.81) 3.81) 3.82) 3.83) 3.83)	sq_199204_9 sq_199204_10 sq_199204_11 sq_199204_12 sq_199204_13 sq_199204_14 sq_199204_14 sq_199204_15 sq_199204_15 sq_199204_16 sq_199204_17 sq_199204_18 sq_199204_19 sq_199804_1 sq_199804_2 sq_199804_3	EMU will not impact foreign trade volumesimpact Maastricht convention 10 yearsobstacles to EMU: inflation ratesobstacles to EMU: budget deficitobstacles to EMU: high unemploymentobstacles to EMU: inflation ratesobstacles to EMU: inflation ratesobstacles to EMU: inflation ratesEMU impact: inflationEMU impact: inflationEMU impact: trade with EC membersEMU impact: trade with non-EC countriesEMU impact: foreign ivestmentEMU impact: foreign ivestmentEMU impact: economic growthAsian crisis impact: export market price competitionAsian crisis impact: reduced domestic profit margins	 EMUS wird Auslandshandelsvolumina nicht beeinflussen Einfluss Maastricht Konvention 10 Jahre EMU Hindernisse: Inflationsraten EMU Hindernisse: Haushaltsdefizit EMU Hindernisse: Hohe Arbeitslosigkeit EMU Hindernisse: Einkommensniveau EMU Hindernisse: Inflationsraten EMU Hindernisse: Inflationsraten EMU Einfluss: Inflation EMU Einfluss: Handel mit EG Mitgliedern EMU Einfluss: Handel mit nicht-EG Ländern EMU Einfluss: Auslandsinvestitionen EMU Einfluss: Wirtschaftswachstum Einfluss Asienkrise: Inländischer Preiswettbewerb Einfluss Asienkrise: exportmarkt Preiswettbewerb Einfluss Asienkrise: verkleinerte inländische Gewinnspannen
3.71) 3.72) 3.73) 3.74) 3.75) 3.76) 3.76) 3.76) 3.77) 3.78) 3.79) 3.80) 3.81) 3.82) 3.81) 3.82) 3.83) 3.83) 3.83) 3.84)	sq_199204_9 sq_199204_10 sq_199204_11 sq_199204_12 sq_199204_13 sq_199204_14 sq_199204_14b sq_199204_15 sq_199204_15 sq_199204_16 sq_199204_17 sq_199204_18 sq_199204_19 sq_199804_1 sq_199804_2 sq_199804_3 sq_199804_4 sq_199804_5	EMU will not impact foreign trade volumesimpact Maastricht convention 10 yearsobstacles to EMU: inflation ratesobstacles to EMU: budget deficitobstacles to EMU: high unemploymentobstacles to EMU: inflation ratesobstacles to EMU: inflation ratesextremeobstacles to EMU: inflation ratesEMU impact: inflationEMU impact: trade with EC membersEMU impact: trade with non-EC countriesEMU impact: foreign ivestmentEMU impact: conomic growthAsian crisis impact: export market price competitionAsian crisis impact: reduced domestic profit marginsAsian crisis impact: reduced profit margins in export marketsAsian crisis impact: dampened economic growth	 EMUS wird Auslandshandelsvolumina nicht beeinflussen Einfluss Maastricht Konvention 10 Jahre EMU Hindernisse: Inflationsraten EMU Hindernisse: Haushaltsdefizit EMU Hindernisse: Hohe Arbeitslosigkeit EMU Hindernisse: Einkommensniveau EMU Hindernisse: Inflationsraten EMU Hindernisse: Inflationsraten EMU Einfluss: Inflation EMU Einfluss: Handel mit EG Mitgliedern EMU Einfluss: Handel mit nicht-EG Ländern EMU Einfluss: Auslandsinvestitionen EMU Einfluss: Wirtschaftswachstum Einfluss Asienkrise: Inländischer Preiswettbewerb Einfluss Asienkrise: expleinerte inländische Gewinnspannen Einfluss Asienkrise: verkleinerte Gewinnspannen in Exportmärkten Einfluss Asienkrise: gedämpftes Wirtschaftswachstum Erwartetes BIP Wachstum ohne Asienkrise Wahrscheinlichkeit, dass der Euro wichtige Reserve für Zentralbanken ist
3.71) 3.72) 3.73) 3.74) 3.75) 3.76) 3.76) 3.76) 3.77) 3.78) 3.79) 3.80) 3.81) 3.82) 3.81) 3.82) 3.83) 3.84) 3.84) 3.85) 3.86) 3.87)	sq_199204_9 sq_199204_10 sq_199204_11 sq_199204_12 sq_199204_13 sq_199204_14 sq_199204_14 sq_199204_15 sq_199204_15 sq_199204_16 sq_199204_17 sq_199204_18 sq_199204_19 sq_199804_1 sq_199804_1 sq_199804_2 sq_199804_3 sq_199804_4 sq_199804_5 sq_199804_6 sq_199804_6	EMU will not impact foreign trade volumesimpact Maastricht convention 10 yearsobstacles to EMU: inflation ratesobstacles to EMU: budget deficitobstacles to EMU: high unemploymentobstacles to EMU: inflation ratesobstacles to EMU: inflation ratesEMU impact: inflationEMU impact: inflationEMU impact: trade with EC membersEMU impact: trade with non-EC countriesEMU impact: foreign ivestmentEMU impact: economic growthAsian crisis impact: export market price competitionAsian crisis impact: reduced domestic profit marginsAsian crisis impact: competiti profit marginsAsian crisis impact: competiti profit marginsAsian crisis impact: competiti profit marginsAsian crisis impact: competit profit marginsAsian crisis impact: competiti profit marginsAsian crisis impact: competiti profit marginsAsian crisis impact: domestic profit marginsAsian crisis impact: domestic profit margins in export marketsAsian crisis impact: domestic profit margins in export marketsAsian crisis impact: domestic profit margins in export marketsAsian crisis impact: domened economic growthexpected gdp growth without asian crisis	EMUS wird Auslandshandelsvolumina nicht beeinflussenEinfluss Maastricht Konvention 10 JahreEMU Hindernisse: InflationsratenEMU Hindernisse: HaushaltsdefizitEMU Hindernisse: Hohe ArbeitslosigkeitEMU Hindernisse: EinkommensniveauEMU Hindernisse: InflationsratenEMU Einfluss: InflationEMU Einfluss: InflationEMU Einfluss: Handel mit EG MitgliedernEMU Einfluss: Handel mit nicht-EG LändernEMU Einfluss: AuslandsinvestitionenEMU Einfluss: WirtschaftswachstumEinfluss Asienkrise: Inländischer PreiswettbewerbEinfluss Asienkrise: verkleinerte inländische GewinnspannenEinfluss Asienkrise: verkleinerte Gewinnspannen in ExportmärktenEinfluss Asienkrise: gedämpftes Wirtschaftswachstum
3.71) 3.72) 3.73) 3.74) 3.75) 3.76) 3.76) 3.76) 3.77) 3.78) 3.79) 3.80) 3.81) 3.82) 3.81) 3.82) 3.83) 3.84) 3.85) 3.86) 3.86) 3.87) 3.88)	<pre>sq_199204_9 sq_199204_10 sq_199204_11 sq_199204_12 sq_199204_13 sq_199204_14 sq_199204_14b sq_199204_15 sq_199204_15 sq_199204_16 sq_199204_17 sq_199204_18 sq_199204_19 sq_199804_1 sq_199804_2 sq_199804_2 sq_199804_3 sq_199804_4 sq_199804_5 sq_199804_5 sq_199804_6 sq_199807_1 sq_199807_2 sq_199807_3</pre>	EMU will not impact foreign trade volumesimpact Maastricht convention 10 yearsobstacles to EMU: inflation ratesobstacles to EMU: budget deficitobstacles to EMU: high unemploymentobstacles to EMU: income levelobstacles to EMU: inflation ratesEMU impact: inflationEMU impact: trade with EC membersEMU impact: trade with non-EC countriesEMU impact: foreign ivestmentEMU impact: economic growthAsian crisis impact: export market price competitionAsian crisis impact: reduced domestic profit marginsAsian crisis impact: dampened economic growthexpected gdp growth without asian crisischances euro is important reserve currency for central banks	 EMUS wird Auslandshandelsvolumina nicht beeinflussen Einfluss Maastricht Konvention 10 Jahre EMU Hindernisse: Inflationsraten EMU Hindernisse: Haushaltsdefizit EMU Hindernisse: Hohe Arbeitslosigkeit EMU Hindernisse: Einkommensniveau EMU Hindernisse: Inflationsraten EMU Einfluss: Inflation EMU Einfluss: Inflation EMU Einfluss: Handel mit EG Mitgliedern EMU Einfluss: Handel mit nicht-EG Ländern EMU Einfluss: Auslandsinvestitionen EMU Einfluss: Wirtschaftswachstum Einfluss Asienkrise: Inländischer Preiswettbewerb Einfluss Asienkrise: verkleinerte inländische Gewinnspannen Einfluss Asienkrise: verkleinerte Gewinnspannen in Exportmärkten Einfluss Asienkrise: gedämpftes Wirtschaftswachstum Erwartetes BIP Wachstum ohne Asienkrise Wahrscheinlichkeit, dass der Euro wichtige Reserve für Zentralbanken ist
3.71) 3.72) 3.73) 3.74) 3.75) 3.76) 3.76) 3.76) 3.77) 3.78) 3.79) 3.80) 3.81) 3.82) 3.81) 3.82) 3.83) 3.84) 3.85) 3.84) 3.85) 3.86) 3.87) 3.88) 3.88) 3.89) 3.90) 3.90)	<pre>sq_199204_9 sq_199204_10 sq_199204_11 sq_199204_12 sq_199204_13 sq_199204_14 sq_199204_14 sq_199204_15 sq_199204_16 sq_199204_16 sq_199204_17 sq_199204_18 sq_199204_19 sq_199804_1 sq_199804_1 sq_199804_2 sq_199804_3 sq_199804_3 sq_199804_4 sq_199804_5 sq_199804_5 sq_199804_6 sq_199807_1 sq_199807_1 sq_199807_3 sq_199807_4</pre>	EMU will not impact foreign trade volumesimpact Maastricht convention 10 yearsobstacles to EMU: inflation ratesobstacles to EMU: budget deficitobstacles to EMU: high unemploymentobstacles to EMU: income levelobstacles to EMU: inflation ratesEMU impact: inflationEMU impact: trade with EC membersEMU impact: foreign ivestmentEMU impact: conomic growthAsian crisis impact: export market price competitionAsian crisis impact: reduced domestic profit marginsAsian crisis impact: dampened economic growthexpected gdp growth without asian crisischances euro is important transaction medium for private investorsexpected euro/US\$ exchange rate 12 monthsexpected euro/US\$ exchange rate 3 years	 EMUS wird Auslandshandelsvolumina nicht beeinflussen Einfluss Maastricht Konvention 10 Jahre EMU Hindernisse: Inflationsraten EMU Hindernisse: Haushaltsdefizit EMU Hindernisse: Hohe Arbeitslosigkeit EMU Hindernisse: Hohe Arbeitslosigkeit EMU Hindernisse: Inflationsraten EMU Hindernisse: Inflationsraten EMU Einfluss: Inflation EMU Einfluss: Handel mit EG Mitgliedern EMU Einfluss: Handel mit nicht-EG Ländern EMU Einfluss: Auslandsinvestitionen EMU Einfluss: Wirtschaftswachstum Einfluss Asienkrise: Inländischer Preiswettbewerb Einfluss Asienkrise: verkleinerte inländische Gewinnspannen Einfluss Asienkrise: gedämpftes Wirtschaftswachstum Erwartetes BIP Wachstum ohne Asienkrise Wahrscheinlichkeit, dass der Euro wichtige Reserve für Zentralbanken ist Wahscheinlichkeit, dass der Euro ein wichtiges transkationsmedium für private Investoren ist Erwarteter Euro/US\$ Wechselkurs 12 Monate Erwarteter Euro/US\$ Wechselkurs 3 Jahre
3.71) 3.72) 3.73) 3.74) 3.75) 3.76) 3.76) 3.76) 3.77) 3.78) 3.79) 3.80) 3.81) 3.82) 3.81) 3.82) 3.83) 3.84) 3.85) 3.84) 3.85) 3.86) 3.87) 3.88) 3.89) 3.89)	<pre>sq_199204_9 sq_199204_10 sq_199204_11 sq_199204_12 sq_199204_13 sq_199204_14 sq_199204_14b sq_199204_15 sq_199204_15 sq_199204_16 sq_199204_17 sq_199204_18 sq_199204_19 sq_199804_1 sq_199804_2 sq_199804_2 sq_199804_3 sq_199804_4 sq_199804_5 sq_199804_5 sq_199804_6 sq_199807_1 sq_199807_2 sq_199807_3</pre>	EMU will not impact foreign trade volumesimpact Maastricht convention 10 yearsobstacles to EMU: inflation ratesobstacles to EMU: budget deficitobstacles to EMU: high unemploymentobstacles to EMU: income levelobstacles to EMU: inflation ratesEMU impact: inflationEMU impact: trade with EC membersEMU impact: trade with non-EC countriesEMU impact: foreign ivestmentEMU impact: conomic growthAsian crisis impact: export market price competitionAsian crisis impact: reduced domestic profit marginsAsian crisis impact: dampened economic growthAsian crisis impact: dampened economic growthexpected gdp growth without asian crisischances euro is important transaction medium for private investorsexpected euro/US\$ exchange rate 12 months	 EMUS wird Auslandshandelsvolumina nicht beeinflussen Einfluss Maastricht Konvention 10 Jahre EMU Hindernisse: Inflationsraten EMU Hindernisse: Haushaltsdefizit EMU Hindernisse: Hohe Arbeitslosigkeit EMU Hindernisse: Einkommensniveau EMU Hindernisse: Inflationsraten EMU Einfluss: Inflation EMU Einfluss: Handel mit EG Mitgliedern EMU Einfluss: Handel mit nicht-EG Ländern EMU Einfluss: Wirtschaftswachstum Einfluss Asienkrise: Inländischer Preiswettbewerb Einfluss Asienkrise: explortmarkt Preiswettbewerb Einfluss Asienkrise: verkleinerte Gewinnspannen in Exportmärkten Einfluss Asienkrise: gedämpftes Wirtschaftswachstum Erwartetes BIP Wachstum ohne Asienkrise Wahrscheinlichkeit, dass der Euro ein wichtiges transkationsmedium für private Investoren ist Erwarteter Euro/US\$ Wechselkurs 12 Monate

96)	sq_200204_2 sq_200204_3	accountancy standards and implementation need to be more rigorous	Buchhaltungsstandards und deren Ausführung müssen strenger sein Implementation von Buchhaltungsstandards muss verbessert werden
97)	sq_200204_4		Nicht notwendig Buchhaltungsstandards oder deren Implementation zu verändern
98)	sq_200204_5	improved financial reporting by stronger regulation	verbesserte Finanzauskunft durch stärkere Regulierung
99)	sq_200204_6	improved financial reporting by stronger corporate governance	verbesserte Finanzauskunft durch stärkere Unternehmensführung
100)	sq_200301_1		Bedrohung durch globale Deflation
101)	sq_200301_2		Bedrohung durch lokale Deflation
102) 103)	sq_200304_1 sq_200304_2		Einfluss von Anti-Terror Maßnahmen auf das Geschäft
103)	34_200304_2		Zufriedenheit mit Geschäftskooperation für Sicherheit Zufriedenheit mit Betonung auf Koordination internationaler
104)	sq_200304_3		Sicherheitsmaßnahmen
105)	sq_200307_1		Einfluss von SARS auf das Wirtschaftswachstum
106) 107)	sq_200307_2 sq_200307_3		Geschäftsreisen reduziert aufgrund von SARS
108)	sq_200310_1		Erwarteter negativer Einfluss von SARS auf Geschäftsbeziehungen Einfluss von Spam auf seriöses online Marketing
109)	sq_200310_2		Spam: seriöses online Marketing beschränkt
110)	sq_200310_3		Spam: Behinderung Ihres Geschäfts
111) 112)	sq_200401_1 sq_200401_2	· ·	Angst vor Terrorismus beeinflusst Geschäftserwartungen
112) 113)	sq_200401_2 sq_200401_3		Kostensteigerungen durch Anti-Terror-Sicherheitsmaßnahmen Wirtschaftserwartungen 1-2 Jahre
114)	sq_200404_1		Wichtigkeit, dass Doha-Runde wieder auf Kurs kommt
115)	sq_200404_2	satisfaction with containment of protectionism	Zufriedenheit über Eindämmung von Protektionismus
L16)	sq_200407_1		Einfluss der Globalisierung auf die Wirtschaft (Land)
L17)	sq_200407_2 sq_200407_3		Einfluss der Globalisierung auf die wirtschaftliche Wohlfahrt (Land)
L18) L19)	sq_200407_5 sq_200410_1		Einfluss der Globalisierung auf die wirtschaftliche Wohlfahrt (Welt) Offizielle Arbeitslosenrate
[1]	34_200410_1		
120)	sq_200410_2	persons seeking work compared to official unemployment rate	Arbeitssuchende im vergelich zu offizieller Arbeitslorenrate
121)	sq_200410_3	approx. effective unemployment rate	Näherungsweise effektive Arbeitslosenrate
L22)	sq_200410_4	employment next year vs. this year	Beschäftigung nächstes Jahr im Vergeleich zu Beschäftigung dieses Jahr
LZZ) L23)	sq_200410_4 sq_200501_1		Problem des Diebstahls von geistigem Eigentum (allgemein)
L24)	sq_200501_2		Problem des Diebstahls von geistigem Eigentum (Land)
L25)	sq_200501_3		Notwendigkeit, dass Regierung geistiges Eigentum schützt (allgemein)
126)	sq_200501_4		Notwendigkeit, dass Regierung geistiges Eigentum schützt (Land)
L27)	sq_200504_1	necessity G8 ensuring Doha round conclusion	Notwendigkeit, dass G8 Entschluss der Doha-Runde gewährleistet
128)	sq_200504_2	Doha round contributes to achieve Millenium Development Goals	Doha-Runde trägt zur Erreichung der Millenium Entwicklungsziele bei
129)	sq_200504_3		Privatsektor wichtig für Lösungen für den Klimawandel
130)	sq_200507_1		Bedeutung des Internets für Privatgebrauch
131)	sq_200507_2	importance of internet for business	Bedeutung des Internets für Geschäfte
L32)	sq_200507_3		Grad der digitalen Kluft
133)	sq_200507_4		Intenet am besten wie jetzt mit Stakeholdern
134) 135)	sq_200507_5 sq_200510_1		Internet-Verantwortlichkeit sollte zu Regierungen übergehen Beduetung eines WTO-Konsens für Landwirtschaft
1997	54_ 2 00010_1		· ·
136)	sq_200510_2	importance of WTO consensus in market access of industrial goods	Bedeutung eines WTO-Konsens für den Marktzugang von Industriegütern
137)	sq_200510_3		Bedeutung eines WTO-Konsens für den Dienstleistungssektor
138)	sq_200510_4		Bedeutung eines WTO-Konsens für Handelserleichterungen
139) 140)	sq_200510_5 sq_200601_1		Bedeutung eines WTO-Konsens wegen speziellen Behandlungen Einfluss steigender Ölpreise auf Geschäfte
140)	34_200001_1		
141)	sq_200601_2	companies trying to improve energy efficiency due to rising oil prices	Firmen versuchen Energieeffizienz wegen steigender Ölpreise zu verbessern
142)	sq_200604_1		Volumen von Fälschungen
-			Verständnis des Risikos durch Fälschungen
143)	sq_200604_2		Available defining a statistic of a statistic definition of the statistic definition o
143) 144)	sq_200604_2 sq_200604_3	foreign investment in not ip protecting countries	Auslandsinvestitionen in Länder ohne Schutz geistigen Eigentums
-	sq_200604_2 sq_200604_3 sq_200607_1	foreign investment in not ip protecting countriesAconcern about intergovernemntal internet involvementE	Bedenken bezüglich zwischenstaatlicher Internet-Verwicklung
143) 144) 145)	sq_200604_2 sq_200604_3	foreign investment in not ip protecting countriesAconcern about intergovernemntal internet involvementIimportance of business shaping internet governanceI	
L43) L44) L45) L46) L47) L48)	sq_200604_2 sq_200604_3 sq_200607_1 sq_200607_2 sq_200610_1 sq_200610_2	foreign investment in not ip protecting countriesAconcern about intergovernemntal internet involvementIimportance of business shaping internet governanceIWTO negotiation suspension concernsIWTO negotiation suspension concerns: export opportunities	Bedenken bezüglich zwischenstaatlicher Internet-Verwicklung Bedeutung, dass Führung des Internets geschäftsgeprägt ist Bedenken bzgl. WTO Verhandlungsaufschub Bedenken bzgl. WTO Verhandlungsaufschub: Exportmöglichkeiten
43) 44) 45) 46) 47) 48) 49)	sq_200604_2 sq_200604_3 sq_200607_1 sq_200607_2 sq_200610_1 sq_200610_2 sq_200610_3	foreign investment in not ip protecting countriesAconcern about intergovernemntal internet involvementEimportance of business shaping internet governanceEWTO negotiation suspension concernsEWTO negotiation suspension concerns: export opportunitiesEWTO negotiation suspension concerns: protectionismE	Bedenken bezüglich zwischenstaatlicher Internet-Verwicklung Bedeutung, dass Führung des Internets geschäftsgeprägt ist Bedenken bzgl. WTO Verhandlungsaufschub Bedenken bzgl. WTO Verhandlungsaufschub: Exportmöglichkeiten Bedenken bzgl. WTO Verhandlungsaufschub: Protektionismus
43) 44) 45) 46) 46) 47) 48) 48) 49)	sq_200604_2 sq_200604_3 sq_200607_1 sq_200607_2 sq_200610_1 sq_200610_2 sq_200610_3 sq_200610_4	foreign investment in not ip protecting countriesAconcern about intergovernemntal internet involvementEimportance of business shaping internet governanceEWTO negotiation suspension concernsEWTO negotiation suspension concerns: export opportunitiesEWTO negotiation suspension concerns: protectionismEWTO negotiation suspension concerns: protectionismE	Bedenken bezüglich zwischenstaatlicher Internet-Verwicklung Bedeutung, dass Führung des Internets geschäftsgeprägt ist Bedenken bzgl. WTO Verhandlungsaufschub Bedenken bzgl. WTO Verhandlungsaufschub: Exportmöglichkeiten Bedenken bzgl. WTO Verhandlungsaufschub: Protektionismus Bedenken bzgl. WTO Verhandlungsaufschub: Handels-Streitigkeiten
.43) .44) .45) .46) .47) .48) .49) .50) .51)	sq_200604_2 sq_200604_3 sq_200607_1 sq_200607_2 sq_200610_1 sq_200610_2 sq_200610_3 sq_200610_4 sq_200610_5	foreign investment in not ip protecting countriesAconcern about intergovernemntal internet involvementEimportance of business shaping internet governanceEWTO negotiation suspension concernsEWTO negotiation suspension concerns: export opportunitiesEWTO negotiation suspension concerns: protectionismEWTO negotiation suspension concerns: protectionismEWTO negotiation suspension concerns: bilateral agreementsE	Bedenken bezüglich zwischenstaatlicher Internet-Verwicklung Bedeutung, dass Führung des Internets geschäftsgeprägt ist Bedenken bzgl. WTO Verhandlungsaufschub Bedenken bzgl. WTO Verhandlungsaufschub: Exportmöglichkeiten Bedenken bzgl. WTO Verhandlungsaufschub: Protektionismus Bedenken bzgl. WTO Verhandlungsaufschub: Handels-Streitigkeiten Bedenken bzgl. WTO Verhandlungsaufschub: zweiseitige Übereinkünfte
143) 144) 145) 146) 147) 148) 149) 150) 151) 152)	sq_200604_2 sq_200604_3 sq_200607_1 sq_200607_2 sq_200610_1 sq_200610_2 sq_200610_3 sq_200610_4	foreign investment in not ip protecting countries//concern about intergovernemntal internet involvementIimportance of business shaping internet governanceIWTO negotiation suspension concernsIWTO negotiation suspension concerns: export opportunitiesIWTO negotiation suspension concerns: protectionismIWTO negotiation suspension concerns: trade disputesIWTO negotiation suspension concerns: trade disputesIWTO negotiation suspension concerns: bilateral agreementsIWTO negotiateral agreementsIWTO negotiateral agreementsIWTO negotiateral agreementsIWTO negotiateral agreementsI	Bedenken bezüglich zwischenstaatlicher Internet-Verwicklung Bedeutung, dass Führung des Internets geschäftsgeprägt ist Bedenken bzgl. WTO Verhandlungsaufschub Bedenken bzgl. WTO Verhandlungsaufschub: Exportmöglichkeiten Bedenken bzgl. WTO Verhandlungsaufschub: Protektionismus Bedenken bzgl. WTO Verhandlungsaufschub: Handels-Streitigkeiten
 43) 44) 45) 46) 47) 48) 49) 50) 51) 52) 53) 54) 	sq_200604_2 sq_200604_3 sq_200607_1 sq_200607_2 sq_200610_1 sq_200610_2 sq_200610_3 sq_200610_4 sq_200610_5 sq_200701_1 sq_200701_2 sq_200701_3	foreign investment in not ip protecting countries//concern about intergovernemntal internet involvementIimportance of business shaping internet governanceIWTO negotiation suspension concernsIWTO negotiation suspension concerns: export opportunitiesIWTO negotiation suspension concerns: protectionismIWTO negotiation suspension concerns: trade disputesIWTO negotiation suspension concerns: trade disputesIWTO negotiation suspension concerns: bilateral agreementsIpublic debate based on evidence: economic growthIpublic debate based on evidence: financial conditionsIpublic debate based on evidence: public financeI	Bedenken bezüglich zwischenstaatlicher Internet-Verwicklung Bedeutung, dass Führung des Internets geschäftsgeprägt ist Bedenken bzgl. WTO Verhandlungsaufschub Bedenken bzgl. WTO Verhandlungsaufschub: Exportmöglichkeiten Bedenken bzgl. WTO Verhandlungsaufschub: Protektionismus Bedenken bzgl. WTO Verhandlungsaufschub: Handels-Streitigkeiten Bedenken bzgl. WTO Verhandlungsaufschub: zweiseitige Übereinkünfte Öffentliche Debatte beweisgestützt: Wirtschaftswachstum Öffentliche Debatte beweisgestützt. Finanzbedingungen Öffentliche Debatte beweisgestützt: Öffentliche Finanzen
 43) 44) 45) 46) 47) 48) 49) 50) 51) 52) 53) 54) 	sq_200604_2 sq_200604_3 sq_200607_1 sq_200607_2 sq_200610_1 sq_200610_2 sq_200610_3 sq_200610_4 sq_200610_5 sq_200701_1 sq_200701_2 sq_200701_3 sq_200701_4	foreign investment in not ip protecting countriesconcern about intergovernemntal internet involvementimportance of business shaping internet governanceWTO negotiation suspension concernsWTO negotiation suspension concerns: export opportunitiesWTO negotiation suspension concerns: protectionismWTO negotiation suspension concerns: protectionismWTO negotiation suspension concerns: protectionismWTO negotiation suspension concerns: trade disputesWTO negotiation suspension concerns: bilateral agreementspublic debate based on evidence: economic growthpublic debate based on evidence: financial conditionspublic debate based on evidence: public financepublic debate based on evidence: knowledge economy	Bedenken bezüglich zwischenstaatlicher Internet-Verwicklung Bedeutung, dass Führung des Internets geschäftsgeprägt ist Bedenken bzgl. WTO Verhandlungsaufschub Bedenken bzgl. WTO Verhandlungsaufschub: Exportmöglichkeiten Bedenken bzgl. WTO Verhandlungsaufschub: Protektionismus Bedenken bzgl. WTO Verhandlungsaufschub: Handels-Streitigkeiten Bedenken bzgl. WTO Verhandlungsaufschub: zweiseitige Übereinkünfte Öffentliche Debatte beweisgestützt: Wirtschaftswachstum Öffentliche Debatte beweisgestützt. Finanzbedingungen Öffentliche Debatte beweisgestützt: Öffentliche Finanzen
 43) 44) 45) 46) 47) 48) 49) 50) 51) 52) 53) 54) 55) 56) 	sq_200604_2 sq_200604_3 sq_200607_1 sq_200607_2 sq_200610_1 sq_200610_2 sq_200610_3 sq_200610_4 sq_200610_5 sq_200701_1 sq_200701_2 sq_200701_3 sq_200701_4 sq_200701_5	foreign investment in not ip protecting countriesconcern about intergovernemntal internet involvementimportance of business shaping internet governanceWTO negotiation suspension concernsWTO negotiation suspension concerns: export opportunitiesWTO negotiation suspension concerns: protectionismWTO negotiation suspension concerns: protectionismWTO negotiation suspension concerns: trade disputesWTO negotiation suspension concerns: bilateral agreementsWTO negotiation suspension concerns: bilateral agreementspublic debate based on evidence: financial conditionspublic debate based on evidence: public financepublic debate based on evidence: knowledge economypublic debate based on evidence: environment/energy	Bedenken bezüglich zwischenstaatlicher Internet-Verwicklung Bedeutung, dass Führung des Internets geschäftsgeprägt ist Bedenken bzgl. WTO Verhandlungsaufschub Bedenken bzgl. WTO Verhandlungsaufschub: Exportmöglichkeiten Bedenken bzgl. WTO Verhandlungsaufschub: Protektionismus Bedenken bzgl. WTO Verhandlungsaufschub: Handels-Streitigkeiten Bedenken bzgl. WTO Verhandlungsaufschub: zweiseitige Übereinkünfte Öffentliche Debatte beweisgestützt: Wirtschaftswachstum Öffentliche Debatte beweisgestützt. Finanzbedingungen Öffentliche Debatte beweisgestützt: Öffentliche Finanzen Öffentliche Debatte beweisgestützt: Wissensökonomie
 43) 44) 45) 46) 47) 48) 49) 50) 51) 52) 53) 54) 55) 56) 57) 	sq_200604_2 sq_200604_3 sq_200607_1 sq_200607_2 sq_200610_1 sq_200610_2 sq_200610_3 sq_200610_4 sq_200610_5 sq_200701_1 sq_200701_2 sq_200701_3 sq_200701_3 sq_200701_5 sq_200701_6	foreign investment in not ip protecting countriesconcern about intergovernemntal internet involvementimportance of business shaping internet governanceWTO negotiation suspension concernsWTO negotiation suspension concerns: export opportunitiesWTO negotiation suspension concerns: protectionismWTO negotiation suspension concerns: protectionismWTO negotiation suspension concerns: trade disputesWTO negotiation suspension concerns: bilateral agreementsWTO negotiation suspension concerns: bilateral agreementspublic debate based on evidence: financial conditionspublic debate based on evidence: showledge economypublic debate based on evidence: environment/energypublic debate based on evidence: labour market	Bedenken bezüglich zwischenstaatlicher Internet-Verwicklung Bedeutung, dass Führung des Internets geschäftsgeprägt ist Bedenken bzgl. WTO Verhandlungsaufschub Bedenken bzgl. WTO Verhandlungsaufschub: Exportmöglichkeiten Bedenken bzgl. WTO Verhandlungsaufschub: Protektionismus Bedenken bzgl. WTO Verhandlungsaufschub: Handels-Streitigkeiten Bedenken bzgl. WTO Verhandlungsaufschub: zweiseitige Übereinkünfte Öffentliche Debatte beweisgestützt: Wirtschaftswachstum Öffentliche Debatte beweisgestützt. Finanzbedingungen Öffentliche Debatte beweisgestützt: Öffentliche Finanzen Öffentliche Debatte beweisgestützt: Wissensökonomie Öffentliche Debatte beweisgestützt: Arbeitsmarkt
 43) 44) 45) 46) 47) 48) 49) 50) 51) 52) 53) 54) 55) 56) 57) 58) 	sq_200604_2 sq_200604_3 sq_200607_1 sq_200607_2 sq_200610_1 sq_200610_2 sq_200610_3 sq_200610_4 sq_200610_5 sq_200701_1 sq_200701_2 sq_200701_2 sq_200701_3 sq_200701_5 sq_200701_5 sq_200701_6 sq_200701_7	foreign investment in not ip protecting countriesconcern about intergovernemntal internet involvementimportance of business shaping internet governanceWTO negotiation suspension concernsWTO negotiation suspension concerns: export opportunitiesWTO negotiation suspension concerns: protectionismWTO negotiation suspension concerns: protectionismWTO negotiation suspension concerns: trade disputesWTO negotiation suspension concerns: bilateral agreementsWTO negotiation suspension concerns: bilateral agreementsWTO negotiation suspension concerns: bilateral agreementspublic debate based on evidence: economic growthpublic debate based on evidence: financial conditionspublic debate based on evidence: public financepublic debate based on evidence: howledge economypublic debate based on evidence: environment/energypublic debate based on evidence: labour marketpublic debate based on evidence: labour marketpublic debate based on evidence: social conditions	Bedenken bezüglich zwischenstaatlicher Internet-Verwicklung Bedeutung, dass Führung des Internets geschäftsgeprägt ist Bedenken bzgl. WTO Verhandlungsaufschub Bedenken bzgl. WTO Verhandlungsaufschub: Exportmöglichkeiten Bedenken bzgl. WTO Verhandlungsaufschub: Protektionismus Bedenken bzgl. WTO Verhandlungsaufschub: Handels-Streitigkeiten Bedenken bzgl. WTO Verhandlungsaufschub: zweiseitige Übereinkünfte Öffentliche Debatte beweisgestützt: Wirtschaftswachstum Öffentliche Debatte beweisgestützt. Finanzbedingungen Öffentliche Debatte beweisgestützt: Öffentliche Finanzen Öffentliche Debatte beweisgestützt: Wissensökonomie Öffentliche Debatte beweisgestützt: Arbeitsmarkt Öffentliche Debatte beweisgestützt: Arbeitsmarkt
 43) 44) 45) 46) 47) 48) 49) 50) 50) 51) 52) 53) 53) 55) 56) 57) 58) 59) 	sq_200604_2 sq_200604_3 sq_200607_1 sq_200607_2 sq_200610_1 sq_200610_2 sq_200610_3 sq_200610_4 sq_200610_5 sq_200701_1 sq_200701_2 sq_200701_3 sq_200701_3 sq_200701_5 sq_200701_6	foreign investment in not ip protecting countriesconcern about intergovernemntal internet involvementimportance of business shaping internet governanceWTO negotiation suspension concernsWTO negotiation suspension concerns: export opportunitiesWTO negotiation suspension concerns: protectionismWTO negotiation suspension concerns: protectionismWTO negotiation suspension concerns: trade disputesWTO negotiation suspension concerns: bilateral agreementsWTO negotiation suspension concerns: bilateral agreementspublic debate based on evidence: economic growthpublic debate based on evidence: public financepublic debate based on evidence: environment/energypublic debate based on evidence: environment/energypublic debate based on evidence: social conditionspublic debate based on evidence: social conditionspublic debate based on evidence: social conditionspublic debate based on evidence: social conditions	Bedenken bezüglich zwischenstaatlicher Internet-Verwicklung Bedeutung, dass Führung des Internets geschäftsgeprägt ist Bedenken bzgl. WTO Verhandlungsaufschub Bedenken bzgl. WTO Verhandlungsaufschub: Exportmöglichkeiten Bedenken bzgl. WTO Verhandlungsaufschub: Protektionismus Bedenken bzgl. WTO Verhandlungsaufschub: Handels-Streitigkeiten Bedenken bzgl. WTO Verhandlungsaufschub: zweiseitige Übereinkünfte Öffentliche Debatte beweisgestützt: Wirtschaftswachstum Öffentliche Debatte beweisgestützt. Finanzbedingungen Öffentliche Debatte beweisgestützt: Öffentliche Finanzen Öffentliche Debatte beweisgestützt: Wissensökonomie Öffentliche Debatte beweisgestützt: Arbeitsmarkt
 43) 44) 45) 46) 47) 48) 49) 50) 51) 52) 53) 54) 55) 56) 57) 58) 59) 60) 	sq_200604_2 sq_200604_3 sq_200607_1 sq_200607_2 sq_200610_1 sq_200610_2 sq_200610_3 sq_200610_4 sq_200610_5 sq_200701_1 sq_200701_2 sq_200701_2 sq_200701_3 sq_200701_3 sq_200701_5 sq_200701_5 sq_200701_6 sq_200701_7 sq_200701_7 sq_200701_9 sq_200701_10	foreign investment in not ip protecting countriesconcern about intergovernemntal internet involvementimportance of business shaping internet governanceWTO negotiation suspension concernsWTO negotiation suspension concerns: export opportunitiesWTO negotiation suspension concerns: protectionismWTO negotiation suspension concerns: trade disputesWTO negotiation suspension concerns: trade disputesWTO negotiation suspension concerns: bilateral agreementsPublic debate based on evidence: economic growthpublic debate based on evidence: financial conditionspublic debate based on evidence: nublic financepublic debate based on evidence: environment/energypublic debate based on evidence: environment/energypublic debate based on evidence: action marketpublic debate based on evidence: social conditionspublic debate based on evidence: social conditions	Bedenken bezüglich zwischenstaatlicher Internet-Verwicklung Bedeutung, dass Führung des Internets geschäftsgeprägt ist Bedenken bzgl. WTO Verhandlungsaufschub Bedenken bzgl. WTO Verhandlungsaufschub: Exportmöglichkeiten Bedenken bzgl. WTO Verhandlungsaufschub: Protektionismus Bedenken bzgl. WTO Verhandlungsaufschub: Handels-Streitigkeiten Bedenken bzgl. WTO Verhandlungsaufschub: zweiseitige Übereinkünfte Öffentliche Debatte beweisgestützt: Wirtschaftswachstum Öffentliche Debatte beweisgestützt. Finanzbedingungen Öffentliche Debatte beweisgestützt: Öffentliche Finanzen Öffentliche Debatte beweisgestützt: Wissensökonomie Öffentliche Debatte beweisgestützt: Arbeitsmarkt Öffentliche Debatte beweisgestützt: Soziale Bedingungen Öffentliche Debatte beweisgestützt: Sicherheit
 43) 44) 45) 46) 47) 48) 49) 50) 51) 52) 53) 55) 56) 57) 58) 59) 60) 61) 62) 	sq_200604_2 sq_200607_1 sq_200607_2 sq_200610_1 sq_200610_2 sq_200610_3 sq_200610_3 sq_200610_5 sq_200701_1 sq_200701_1 sq_200701_2 sq_200701_3 sq_200701_3 sq_200701_5 sq_200701_5 sq_200701_7 sq_200701_7 sq_200701_7 sq_200701_9 sq_200701_10 sq_200704_1	foreign investment in not ip protecting countriesconcern about intergovernemntal internet involvementimportance of business shaping internet governanceWTO negotiation suspension concernsWTO negotiation suspension concerns:WTO negotiation suspension concerns: export opportunitiesWTO negotiation suspension concerns: protectionismWTO negotiation suspension concerns: protectionismWTO negotiation suspension concerns: trade disputesWTO negotiation suspension concerns: bilateral agreementspublic debate based on evidence: economic growthpublic debate based on evidence: financial conditionspublic debate based on evidence: number financepublic debate based on evidence: environment/energypublic debate based on evidence: social conditionspublic debate based on evidence: security and safetyquality of information source: reportquality of information source: websiteinvestment protectionism concerns	Bedenken bezüglich zwischenstaatlicher Internet-Verwicklung Bedeutung, dass Führung des Internets geschäftsgeprägt ist Bedenken bzgl. WTO Verhandlungsaufschub Bedenken bzgl. WTO Verhandlungsaufschub: Exportmöglichkeiten Bedenken bzgl. WTO Verhandlungsaufschub: Protektionismus Bedenken bzgl. WTO Verhandlungsaufschub: Handels-Streitigkeiten Bedenken bzgl. WTO Verhandlungsaufschub: zweiseitige Übereinkünfte Öffentliche Debatte beweisgestützt: Wirtschaftswachstum Öffentliche Debatte beweisgestützt: Wirtschaftswachstum Öffentliche Debatte beweisgestützt: Öffentliche Finanzen Öffentliche Debatte beweisgestützt: Umwelt/Energie Öffentliche Debatte beweisgestützt: Arbeitsmarkt Öffentliche Debatte beweisgestützt: Soziale Bedingungen Öffentliche Debatte beweisgestützt: Sicherheit Qualität der Informationsquellen: Bericht Qualität der Informationsquellen: Website Bedenken bezüglich Investitionsprotektionismus
 43) 44) 45) 46) 47) 48) 49) 50) 51) 52) 53) 54) 55) 56) 57) 58) 59) 60) 61) 62) 63) 	sq_200604_2 sq_200607_1 sq_200607_2 sq_200610_1 sq_200610_2 sq_200610_3 sq_200610_3 sq_200610_5 sq_200701_1 sq_200701_2 sq_200701_2 sq_200701_3 sq_200701_3 sq_200701_5 sq_200701_5 sq_200701_6 sq_200701_7 sq_200701_7 sq_200701_9 sq_200701_9 sq_200701_10 sq_200704_1 sq_200704_2	foreign investment in not ip protecting countriesconcern about intergovernemntal internet involvementimportance of business shaping internet governanceWTO negotiation suspension concernsWTO negotiation suspension concerns: export opportunitiesWTO negotiation suspension concerns: protectionismWTO negotiation suspension concerns: protectionismWTO negotiation suspension concerns: trade disputesWTO negotiation suspension concerns: trade disputesWTO negotiation suspension concerns: bilateral agreementspublic debate based on evidence: economic growthpublic debate based on evidence: financial conditionspublic debate based on evidence: state disputespublic debate based on evidence: environment/energypublic debate based on evidence: environment/energypublic debate based on evidence: labour marketpublic debate based on evidence: social conditionspublic debate based on evidence: security and safetyquality of information source: reportquality of information source: websiteinvestment protectionism concernsinvestment protectionism concerns	Bedenken bezüglich zwischenstaatlicher Internet-Verwicklung Bedeutung, dass Führung des Internets geschäftsgeprägt ist Bedenken bzgl. WTO Verhandlungsaufschub Bedenken bzgl. WTO Verhandlungsaufschub: Exportmöglichkeiten Bedenken bzgl. WTO Verhandlungsaufschub: Protektionismus Bedenken bzgl. WTO Verhandlungsaufschub: Handels-Streitigkeiten Bedenken bzgl. WTO Verhandlungsaufschub: Handels-Streitigkeiten Bedenken bzgl. WTO Verhandlungsaufschub: zweiseitige Übereinkünfte Öffentliche Debatte beweisgestützt: Wirtschaftswachstum Öffentliche Debatte beweisgestützt: Wirtschaftswachstum Öffentliche Debatte beweisgestützt: Öffentliche Finanzen Öffentliche Debatte beweisgestützt: Wissensökonomie Öffentliche Debatte beweisgestützt: Arbeitsmarkt Öffentliche Debatte beweisgestützt: Soziale Bedingungen Öffentliche Debatte beweisgestützt: Soziale Bedingungen
 (43) (44) (45) (46) (47) (48) (49) (50) (51) (52) (53) (53) (54) (55) (56) (57) (58) (59) (60) (61) (62) (63) (64) 	sq_200604_2 sq_200604_3 sq_200607_1 sq_200607_2 sq_200610_1 sq_200610_2 sq_200610_3 sq_200610_5 sq_200701_4 sq_200701_2 sq_200701_3 sq_200701_3 sq_200701_5 sq_200701_5 sq_200701_6 sq_200701_7 sq_200701_7 sq_200701_9 sq_200701_9 sq_200701_10 sq_200704_1 sq_200704_2 sq_200704_3	foreign investment in not ip protecting countries ////////////////////////////////////	Bedenken bezüglich zwischenstaatlicher Internet-VerwicklungBedeutung, dass Führung des Internets geschäftsgeprägt istBedenken bzgl. WTO VerhandlungsaufschubBedenken bzgl. WTO Verhandlungsaufschub: ExportmöglichkeitenBedenken bzgl. WTO Verhandlungsaufschub: ProtektionismusBedenken bzgl. WTO Verhandlungsaufschub: ProtektionismusBedenken bzgl. WTO Verhandlungsaufschub: Handels-StreitigkeitenBedenken bzgl. WTO Verhandlungsaufschub: zweiseitige ÜbereinkünfteÖffentliche Debatte beweisgestützt: WirtschaftswachstumÖffentliche Debatte beweisgestützt: VirtschaftswachstumÖffentliche Debatte beweisgestützt: Öffentliche FinanzenÖffentliche Debatte beweisgestützt: WissensökonomieÖffentliche Debatte beweisgestützt: WissensökonomieÖffentliche Debatte beweisgestützt: Soziale BedingungenÖffentliche Debatte beweisgestützt: Soziale BedingungenBedenken bezüglich InvestitionsprotektionismusBedenken bezüglich Investitionsprotektionismus: InvestitonsklimaBedenken bezüglich Investitionsprotektionismus: Kosten
 (43) (44) (45) (46) (47) (48) (49) (50) (51) (52) (53) (53) (54) (55) (56) (57) (58) (59) (60) (61) (62) (63) (64) 	sq_200604_2 sq_200607_1 sq_200607_2 sq_200610_1 sq_200610_2 sq_200610_3 sq_200610_3 sq_200610_5 sq_200701_1 sq_200701_2 sq_200701_2 sq_200701_3 sq_200701_3 sq_200701_5 sq_200701_5 sq_200701_6 sq_200701_7 sq_200701_7 sq_200701_9 sq_200701_9 sq_200701_10 sq_200704_1 sq_200704_2	foreign investment in not ip protecting countries ////////////////////////////////////	Bedenken bezüglich zwischenstaatlicher Internet-Verwicklung Bedeutung, dass Führung des Internets geschäftsgeprägt ist Bedenken bzgl. WTO Verhandlungsaufschub Bedenken bzgl. WTO Verhandlungsaufschub: Exportmöglichkeiten Bedenken bzgl. WTO Verhandlungsaufschub: Protektionismus Bedenken bzgl. WTO Verhandlungsaufschub: Handels-Streitigkeiten Bedenken bzgl. WTO Verhandlungsaufschub: zweiseitige Übereinkünfte Öffentliche Debatte beweisgestützt: Wirtschaftswachstum Öffentliche Debatte beweisgestützt: Wirtschaftswachstum Öffentliche Debatte beweisgestützt: Öffentliche Finanzen Öffentliche Debatte beweisgestützt: Uissensökonomie Öffentliche Debatte beweisgestützt: Umwelt/Energie Öffentliche Debatte beweisgestützt: Soziale Bedingungen Öffentliche Debatte be
 43) 44) 45) 46) 47) 48) 49) 50) 51) 52) 53) 54) 55) 56) 57) 58) 59) 60) 61) 62) 63) 64) 65) 	sq_200604_2 sq_200604_3 sq_200607_1 sq_200607_2 sq_200610_1 sq_200610_2 sq_200610_3 sq_200610_5 sq_200701_4 sq_200701_2 sq_200701_3 sq_200701_3 sq_200701_5 sq_200701_5 sq_200701_6 sq_200701_7 sq_200701_7 sq_200701_9 sq_200701_9 sq_200701_10 sq_200704_1 sq_200704_2 sq_200704_3	foreign investment in not ip protecting countriesconcern about intergovernemntal internet involvementimportance of business shaping internet governanceWTO negotiation suspension concernsWTO negotiation suspension concerns: export opportunitiesWTO negotiation suspension concerns: protectionismWTO negotiation suspension concerns: trade disputesWTO negotiation suspension concerns: bilateral agreementspublic debate based on evidence: economic growthpublic debate based on evidence: financial conditionspublic debate based on evidence: number financepublic debate based on evidence: number financepublic debate based on evidence: environment/energypublic debate based on evidence: environment/energypublic debate based on evidence: social conditionspublic debate based on evidence: security and safetyquality of information source: reportquality of information source: websiteinvestment protectionism concerns: investment climateinvestment protectionism concerns: competitiveness	Bedenken bezüglich zwischenstaatlicher Internet-Verwicklung Bedeutung, dass Führung des Internets geschäftsgeprägt ist Bedenken bzgl. WTO Verhandlungsaufschub Bedenken bzgl. WTO Verhandlungsaufschub: Exportmöglichkeiten Bedenken bzgl. WTO Verhandlungsaufschub: Protektionismus Bedenken bzgl. WTO Verhandlungsaufschub: Handels-Streitigkeiten Bedenken bzgl. WTO Verhandlungsaufschub: zweiseitige Übereinkünfte Öffentliche Debatte beweisgestützt: Wirtschaftswachstum Öffentliche Debatte beweisgestützt: Wirtschaftswachstum Öffentliche Debatte beweisgestützt: Öffentliche Finanzen Öffentliche Debatte beweisgestützt: Uissensökonomie Öffentliche Debatte beweisgestützt: Umwelt/Energie Öffentliche Debatte beweisgestützt: Soziale Bedingungen Öffentliche Debatte beweisgestützt: Soziale Bedingungen Öffentliche Debatte beweisgestützt: Sicherheit Qualität der Informationsquellen: Bericht Qualität der Informationsquellen: Website Bedenken bezüglich Investitionsprotektionismus Bedenken bezüglich Investitionsprotektionismus: Investitonsklima Bedenken bezüglich Investitionsprotektionismus: Kosten Bedenken bezüglich Investitionsprotektionismus: Kosten
 43) 44) 45) 46) 47) 48) 49) 50) 51) 52) 53) 55) 55) 56) 57) 58) 59) 60) 61) 62) 63) 64) 65) 66) 67) 	sq_200604_2 sq_200607_1 sq_200607_2 sq_200610_1 sq_200610_2 sq_200610_3 sq_200610_5 sq_200610_5 sq_200701_1 sq_200701_2 sq_200701_3 sq_200701_3 sq_200701_5 sq_200701_5 sq_200701_5 sq_200701_7 sq_200701_7 sq_200701_7 sq_200701_9 sq_200701_9 sq_200704_1 sq_200704_1 sq_200704_1 sq_200704_3 sq_200704_3 sq_200704_4	foreign investment in not ip protecting countries ////////////////////////////////////	Bedenken bezüglich zwischenstaatlicher Internet-Verwicklung Bedeutung, dass Führung des Internets geschäftsgeprägt ist Bedenken bzgl. WTO Verhandlungsaufschub Bedenken bzgl. WTO Verhandlungsaufschub: Exportmöglichkeiten Bedenken bzgl. WTO Verhandlungsaufschub: Protektionismus Bedenken bzgl. WTO Verhandlungsaufschub: Handels-Streitigkeiten Bedenken bzgl. WTO Verhandlungsaufschub: zweiseitige Übereinkünfte Öffentliche Debatte beweisgestützt: Wirtschaftswachstum Öffentliche Debatte beweisgestützt: Wirtschaftswachstum Öffentliche Debatte beweisgestützt: Öffentliche Finanzen Öffentliche Debatte beweisgestützt: Uissensökonomie Öffentliche Debatte beweisgestützt: Umwelt/Energie Öffentliche Debatte beweisgestützt: Soziale Bedingungen Öffentliche Debatte beweisgestützt: Soziale Bedingungen Öffentliche Debatte beweisgestützt: Sicherheit Qualität der Informationsquellen: Bericht Qualität der Informationsquellen: Website Bedenken bezüglich Investitionsprotektionismus Bedenken bezüglich Investitionsprotektionismus: Investitonsklima Bedenken bezüglich Investitionsprotektionismus: Kosten Bedenken bezüglich Investitionsprotektionismus: Kosten
 43) 44) 45) 46) 47) 48) 49) 50) 51) 52) 53) 55) 56) 57) 56) 57) 58) 59) 60) 61) 62) 63) 64) 65) 66) 67) 	sq_200604_2 sq_200604_3 sq_200607_1 sq_200607_2 sq_200610_1 sq_200610_2 sq_200610_3 sq_200610_5 sq_200701_1 sq_200701_2 sq_200701_2 sq_200701_3 sq_200701_5 sq_200701_5 sq_200701_5 sq_200701_7 sq_200701_7 sq_200701_7 sq_200701_9 sq_200701_9 sq_200701_10 sq_200704_1 sq_200704_1 sq_200704_3 sq_200704_3 sq_200704_5	foreign investment in not ip protecting countries ////////////////////////////////////	Bedenken bezüglich zwischenstaatlicher Internet-Verwicklung Bedeutung, dass Führung des Internets geschäftsgeprägt ist Bedenken bzgl. WTO Verhandlungsaufschub: Exportmöglichkeiten Bedenken bzgl. WTO Verhandlungsaufschub: Protektionismus Bedenken bzgl. WTO Verhandlungsaufschub: Protektionismus Bedenken bzgl. WTO Verhandlungsaufschub: Handels-Streitigkeiten Bedenken bzgl. WTO Verhandlungsaufschub: zweiseitige Übereinkünfte Öffentliche Debatte beweisgestützt: Wirtschaftswachstum Öffentliche Debatte beweisgestützt: Virtschaftswachstum Öffentliche Debatte beweisgestützt: Öffentliche Finanzen Öffentliche Debatte beweisgestützt: Wissensökonomie Öffentliche Debatte beweisgestützt: Wissensökonomie Öffentliche Debatte beweisgestützt: Soziale Bedingungen Öffentliche Debatte beweisgestützt Soziale Bedingungen Öffentliche Debatte beweisgestützt Soziale Bedingungen Öffentliche Debatte beweisgestützter Bedenken bezüglich Invest
 43) 44) 45) 46) 47) 48) 49) 50) 51) 52) 53) 55) 56) 57) 58) 59) 60) 61) 62) 63) 64) 65) 66) 67) 68) 	sq_200604_2 sq_200607_1 sq_200607_2 sq_200610_1 sq_200610_2 sq_200610_3 sq_200610_5 sq_200701_1 sq_200701_2 sq_200701_3 sq_200701_4 sq_200701_5 sq_200701_5 sq_200701_6 sq_200701_7 sq_200701_7 sq_200701_9 sq_200701_9 sq_200701_9 sq_200704_1 sq_200704_1 sq_200704_1 sq_200704_2 sq_200704_3 sq_200704_3 sq_200704_3 sq_200704_5 sq_200704_5 sq_200707_1 sq_200707_1	foreign investment in not ip protecting countries ////////////////////////////////////	Bedenken bezüglich zwischenstaatlicher Internet-Verwicklung Bedeutung, dass Führung des Internets geschäftsgeprägt ist Bedenken bzgl. WTO Verhandlungsaufschub: Exportmöglichkeiten Bedenken bzgl. WTO Verhandlungsaufschub: Protektionismus Bedenken bzgl. WTO Verhandlungsaufschub: Protektionismus Bedenken bzgl. WTO Verhandlungsaufschub: Handels-Streitigkeiten Bedenken bzgl. WTO Verhandlungsaufschub: zweiseitige Übereinkünfte Öffentliche Debatte beweisgestützt: Wirtschaftswachstum Öffentliche Debatte beweisgestützt: Wirtschaftswachstum Öffentliche Debatte beweisgestützt: Virtschaftswachstum Öffentliche Debatte beweisgestützt: Wissensökonomie Öffentliche Debatte beweisgestützt: Wissensökonomie Öffentliche Debatte beweisgestützt: Umwelt/Energie Öffentliche Debatte beweisgestützt: Soziale Bedingungen Öffentliche Debatte beweisgestützt: Soziale Bedingungen Öffentliche Debatte beweisgestützt: Sicherheit Qualität der Informationsquellen: Bericht Qualität der Informationsquellen: Website Bedenken bezüglich Investitionsprotektionismus: Investitonsklima Bedenken bezüglich Investitionsprotektionismus: Wettbewerbsfähigkeit Bedenken bezüglich Investitionsprotektionismus: Wettbewerbsfähigkeit Bedenken bezüglich Investitionsprotektionismus: Drängen in alternative Märk Notwendig ein umfassendes Bild von Produktfälschung zu haben
 43) 44) 45) 46) 47) 48) 49) 50) 51) 52) 53) 55) 56) 57) 58) 59) 60) 61) 62) 63) 64) 65) 66) 67) 68) 69) 	sq_200604_2 sq_200607_1 sq_200607_2 sq_200610_1 sq_200610_2 sq_200610_3 sq_200610_5 sq_200701_1 sq_200701_2 sq_200701_3 sq_200701_3 sq_200701_5 sq_200701_5 sq_200701_6 sq_200701_7 sq_200701_7 sq_200701_7 sq_200701_9 sq_200701_9 sq_200701_10 sq_200704_1 sq_200704_1 sq_200704_2 sq_200704_3 sq_200704_3 sq_200704_3 sq_200704_5 sq_200704_5 sq_200707_1 sq_200707_1 sq_200707_3	foreign investment in not ip protecting countries ////////////////////////////////////	Bedenken bezüglich zwischenstaatlicher Internet-Verwicklung Bedeutung, dass Führung des Internets geschäftsgeprägt ist Bedenken bzgl. WTO Verhandlungsaufschub: Exportmöglichkeiten Bedenken bzgl. WTO Verhandlungsaufschub: Protektionismus Bedenken bzgl. WTO Verhandlungsaufschub: Protektionismus Bedenken bzgl. WTO Verhandlungsaufschub: Handels-Streitigkeiten Bedenken bzgl. WTO Verhandlungsaufschub: zweiseitige Übereinkünfte Öffentliche Debatte beweisgestützt: Wirtschaftswachstum Öffentliche Debatte beweisgestützt: Wirtschaftswachstum Öffentliche Debatte beweisgestützt: Soziale Genomie Öffentliche Debatte beweisgestützt: Wissensökonomie Öffentliche Debatte beweisgestützt: Arbeitsmarkt Öffentliche Debatte beweisgestützt: Soziale Bedingungen Öffentliche Debatte beweisgestützt: Soziale Bedingungen Bedenken bezüglich Investitionsprotektionismus: Investitonsklima Bedenken bezüglich Investitionsprotektionismus: Kosten Bedenken bezüglich Investitionsprotektionismus: Wettbewerbsfähigkeit Bedenken bezüglich Investitionsprotektionismus: Drängen in alternative Märk Notwendig ein umfassendes Bild von Produktfälschung zu haben Handlungen gegen Fälschungen notwendig mehr Ressourcen und Vollstreckung gegen produktfälschung notwendig
 43) 44) 45) 46) 47) 48) 49) 50) 51) 52) 53) 56) 57) 58) 59) 60) 61) 62) 63) 64) 65) 66) 67) 68) 69) 70) 	sq_200604_2 sq_200607_1 sq_200607_2 sq_200610_1 sq_200610_2 sq_200610_3 sq_200610_5 sq_200701_1 sq_200701_2 sq_200701_3 sq_200701_4 sq_200701_5 sq_200701_6 sq_200701_7 sq_200701_7 sq_200701_7 sq_200701_9 sq_200701_9 sq_200701_10 sq_200704_1 sq_200704_1 sq_200704_2 sq_200704_3 sq_200704_3 sq_200704_3 sq_200704_5 sq_200704_5 sq_200704_5 sq_200707_1 sq_200707_1 sq_200707_1 sq_200707_3 sq_200710_1	foreign investment in not ip protecting countries ////////////////////////////////////	Bedenken bezüglich zwischenstaatlicher Internet-Verwicklung Bedeutung, dass Führung des Internets geschäftsgeprägt ist Bedenken bzgl. WTO Verhandlungsaufschub: Exportmöglichkeiten Bedenken bzgl. WTO Verhandlungsaufschub: Protektionismus Bedenken bzgl. WTO Verhandlungsaufschub: Protektionismus Bedenken bzgl. WTO Verhandlungsaufschub: Handels-Streitigkeiten Bedenken bzgl. WTO Verhandlungsaufschub: zweiseitige Übereinkünfte Öffentliche Debatte beweisgestützt: Wirtschaftswachstum Öffentliche Debatte beweisgestützt: Sinanzbedingungen Öffentliche Debatte beweisgestützt: Sinanzbedingungen Öffentliche Debatte beweisgestützt: Umsensökonomie Öffentliche Debatte beweisgestützt: Umselt/Energie Öffentliche Debatte beweisgestützt: Soziale Bedingungen Öffentliche Debatte beweisgestützt: Soziale Bedingungen Bedenken bezüglich Investitionsprotektionismus Bedenken bezüglich Investitionsprotektionismus: Investitonsklima Bedenken bezüglich Investitionsprotektionismus: Kosten Bedenken bezüglich Investitionsprotektionismus: Wettbewerbsfähigkeit Bedenken bezüglich Investitionsprotektionismus: Drängen in alternative Märl Notwendig ein umfassendes Bild von Produktfälschung zu haben Handlungen gegen Fälschungen notwendig mehr Ressourcen und Vollstreckung gegen produktfälschung notwendig
 43) 44) 45) 46) 47) 48) 49) 50) 51) 52) 53) 54) 55) 56) 57) 58) 59) 60) 61) 62) 63) 64) 65) 66) 67) 68) 69) 70) 71) 	sq_200604_2 sq_200607_1 sq_200607_2 sq_200610_1 sq_200610_2 sq_200610_3 sq_200610_5 sq_200701_1 sq_200701_2 sq_200701_3 sq_200701_3 sq_200701_5 sq_200701_5 sq_200701_6 sq_200701_7 sq_200701_7 sq_200701_9 sq_200701_9 sq_200701_10 sq_200704_1 sq_200704_1 sq_200704_2 sq_200704_3 sq_200704_3 sq_200704_3 sq_200704_3 sq_200704_4 sq_200704_5 sq_200704_5 sq_200707_1 sq_200707_1 sq_200707_3 sq_200707_3 sq_200801_1 sq_200801_1	foreign investment in not ip protecting countries ////////////////////////////////////	Bedenken bezüglich zwischenstaatlicher Internet-Verwicklung Bedeutung, dass Führung des Internets geschäftsgeprägt ist Bedenken bzgl. WTO Verhandlungsaufschub: Exportmöglichkeiten Bedenken bzgl. WTO Verhandlungsaufschub: Protektionismus Bedenken bzgl. WTO Verhandlungsaufschub: Protektionismus Bedenken bzgl. WTO Verhandlungsaufschub: Handels-Streitigkeiten Bedenken bzgl. WTO Verhandlungsaufschub: zweiseitige Übereinkünfte Öffentliche Debatte beweisgestützt: Wirtschaftswachstum Öffentliche Debatte beweisgestützt: Wirtschaftswachstum Öffentliche Debatte beweisgestützt: Finanzbedingungen Öffentliche Debatte beweisgestützt: Wissensökonomie Öffentliche Debatte beweisgestützt: Wissensökonomie Öffentliche Debatte beweisgestützt: Soziale Bedingungen Öffentliche Debatte beweisgestützt: Soziale Bedingungen Bedenken bezüglich Investitionsprotektionismus Bedenken bezüglich Investitionsprotektionismus: Investitonsklima Bedenken bezüglich Investitionsprotektionismus: Kosten Bedenken bezüglich Investitionsprotektionismus: Wettbewerbsfähigkeit Bedenken bezüglich Investitionsprotektionismus: Drängen in alternative Märl Notwendig ein umfassendes Bild von Produktfälschung zu haben Handlungen gegen Fälschungen notwendig mehr Ressourcen und Vollstreckung gegen produktfälschung notwendig
 43) 44) 45) 46) 47) 48) 49) 50) 51) 52) 53) 55) 56) 57) 58) 59) 60) 61) 62) 63) 64) 65) 66) 67) 68) 69) 70) 72) 73) 	sq_200604_2 sq_200607_1 sq_200607_2 sq_200610_1 sq_200610_2 sq_200610_3 sq_200610_5 sq_200701_1 sq_200701_2 sq_200701_3 sq_200701_4 sq_200701_5 sq_200701_5 sq_200701_7 sq_200701_7 sq_200701_9 sq_200701_9 sq_200701_10 sq_200704_1 sq_200704_1 sq_200704_2 sq_200704_3 sq_200704_3 sq_200704_3 sq_200704_3 sq_200704_3 sq_200704_3 sq_200704_3 sq_200704_3 sq_200704_3 sq_200704_3 sq_200704_3 sq_200704_3 sq_200704_3 sq_200704_3 sq_200704_3 sq_200704_3 sq_200704_3 sq_200704_3 sq_200704_3	foreign investment in not ip protecting countries ////////////////////////////////////	Bedenken bezüglich zwischenstaatlicher Internet-Verwicklung Bedeutung, dass Führung des Internets geschäftsgeprägt ist Bedenken bzgl. WTO Verhandlungsaufschub Bedenken bzgl. WTO Verhandlungsaufschub: Exportmöglichkeiten Bedenken bzgl. WTO Verhandlungsaufschub: Protektionismus Bedenken bzgl. WTO Verhandlungsaufschub: Handels-Streitigkeiten Bedenken bzgl. WTO Verhandlungsaufschub: zweiseitige Übereinkünfte Öffentliche Debatte beweisgestützt: Wirtschaftswachstum Öffentliche Debatte beweisgestützt: Virtschaftswachstum Öffentliche Debatte beweisgestützt: Vissensökonomie Öffentliche Debatte beweisgestützt: Uissensökonomie Öffentliche Debatte beweisgestützt: Vissensökonomie Öffentliche Debatte beweisgestützt: Soziale Bedingungen Öffentliche Debatte beweisgestützt: Soziale Bedingungen Öffentliche Debatte beweisgestützt: Soziale Bedingungen Öffentliche Debatte beweisgestützt: Soziale Bedingungen Öffentliche Debatte beweisgestützt: Sicherheit Qualität der Informationsquellen: Bericht Qualität der Informationsquellen: Website Bedenken bezüglich Investitionsprotektionismus: Investitonsklima Bedenken bezüglich Investitionsprotektionismus: Kosten Bedenken bezüglich Investitionsprotektionismus: Wettbewerbsfähigkeit Bedenken bezüglich Investitionsprotektionismus: Drängen in alternative Märk Notwendig ein umfassendes Bild von Produktfälschung zu haben Handlungen gegen Fälschungen notwendig mehr Ressourcen und Vollstreckung gegen produktfälschung notwendig Staatsfonds Bedenken Effekte der Subprime-Kredit Krise in der ersten Hälfte von 2008
 43) 44) 45) 46) 47) 48) 49) 50) 51) 52) 53) 55) 56) 57) 58) 59) 60) 61) 62) 63) 64) 65) 66) 67) 68) 69) 70) 71) 72) 73) 74) 	sq_200604_2 sq_200607_1 sq_200607_2 sq_200610_1 sq_200610_2 sq_200610_3 sq_200610_5 sq_200701_1 sq_200701_2 sq_200701_3 sq_200701_3 sq_200701_5 sq_200701_6 sq_200701_7 sq_200701_7 sq_200701_7 sq_200701_9 sq_200701_9 sq_200701_10 sq_200704_1 sq_200704_1 sq_200704_2 sq_200704_3 sq_200704_4	foreign investment in not ip protecting countries ////////////////////////////////////	Bedenken bezüglich zwischenstaatlicher Internet-Verwicklung Bedeutung, dass Führung des Internets geschäftsgeprägt ist Bedenken bzgl. WTO Verhandlungsaufschub: Exportmöglichkeiten Bedenken bzgl. WTO Verhandlungsaufschub: Protektionismus Bedenken bzgl. WTO Verhandlungsaufschub: Handels-Streitigkeiten Bedenken bzgl. WTO Verhandlungsaufschub: Handels-Streitigkeiten Bedenken bzgl. WTO Verhandlungsaufschub: zweiseitige Übereinkünfte Öffentliche Debatte beweisgestützt: Wirtschaftswachstum Öffentliche Debatte beweisgestützt: Wirtschaftswachstum Öffentliche Debatte beweisgestützt: Finanzbedingungen Öffentliche Debatte beweisgestützt: Umselt/Energie Öffentliche Debatte beweisgestützt: Umselt/Energie Öffentliche Debatte beweisgestützt: Soziale Bedingungen Öffentliche Informationsquellen: Website Bedenken bezüglich Investitionsprotektionismus: Investitonsklima Bedenken bezüglich Investitionsprotektionismus: Wettbewerbsfähigkeit Bedenken bezüglich Investitionsprotektionismus: Drängen in alternative Märl Notwendig ein umfassendes Bild von Produktfälschung zu haben Handlungen gegen Fälschungen notwendig mehr Ressourcen und Vollstreckung gegen produktfälschung notwendig Staatsfonds Bedenken Effekte der Subprime-Kredit Krise in der ersten Hälfte von 2008 Effekte der Subprime-Kredit krise in der zweiten Hälfte von 2008 Einfluss eines Internet-Ausfalls Stakeholder in Entwicklung von Politiken bzgl Internetfunktionalität
 43) 44) 45) 46) 47) 48) 49) 50) 51) 52) 53) 55) 56) 57) 58) 59) 60) 61) 62) 63) 64) 65) 66) 67) 68) 69) 70) 71) 72) 73) 74) 75) 	sq_200604_2 sq_200607_1 sq_200607_2 sq_200610_1 sq_200610_2 sq_200610_3 sq_200610_5 sq_200701_1 sq_200701_2 sq_200701_3 sq_200701_4 sq_200701_5 sq_200701_6 sq_200701_6 sq_200701_7 sq_200701_7 sq_200701_9 sq_200701_9 sq_200701_9 sq_200704_1 sq_200704_1 sq_200704_1 sq_200704_2 sq_200704_3 sq_200704_4	foreign investment in not ip protecting countries ////////////////////////////////////	Bedenken bezüglich zwischenstaatlicher Internet-Verwicklung Bedeutung, dass Führung des Internets geschäftsgeprägt ist Bedenken bzgl. WTO Verhandlungsaufschub: Exportmöglichkeiten Bedenken bzgl. WTO Verhandlungsaufschub: Protektionismus Bedenken bzgl. WTO Verhandlungsaufschub: Protektionismus Bedenken bzgl. WTO Verhandlungsaufschub: Zweiseitige Übereinkünfte Öffentliche Debatte beweisgestützt: Wirtschaftswachstum Öffentliche Debatte beweisgestützt: Wirtschaftswachstum Öffentliche Debatte beweisgestützt: Sinanzbedingungen Öffentliche Debatte beweisgestützt: Vissensökonomie Öffentliche Debatte beweisgestützt: Vissensökonomie Öffentliche Debatte beweisgestützt: Sicherheit Qualität der Informationsquellen: Bericht Qualität der Informationsquellen: Website Bedenken bezüglich Investitionsprotektionismus: Investitonsklima Bedenken bezüglich Investitionsprotektionismus: Wettbewerbsfähigkeit Bedenken bezüglich Investitionsprotektionismus: Drängen in alternative Märl Notwendig ein umfassendes Bild von Produktfälschung zu haben Handlungen gegen Fälschungen notwendig Staatsfonds Bedenken Effekte der Subprime-Kredit Krise in der ersten Hälfte von 2008 Effekte der Subprime-Kredit Krise in der Zweiten Hälfte von 2008 Einfluss eines Internet-Ausfalls Stakeholder in Entwicklung von Politiken bzgl Internetfunktionalität Einfluss eines Internet-Ausfalls
 43) 44) 45) 46) 47) 48) 49) 50) 51) 52) 53) 55) 56) 57) 58) 56) 57) 58) 59) 60) 61) 62) 63) 64) 65) 66) 67) 68) 69) 70) 71) 72) 73) 74) 75) 76) 	sq_200604_2 sq_200607_1 sq_200607_2 sq_200610_1 sq_200610_2 sq_200610_3 sq_200610_5 sq_200701_1 sq_200701_1 sq_200701_2 sq_200701_3 sq_200701_5 sq_200701_6 sq_200701_7 sq_200701_7 sq_200701_7 sq_200701_9 sq_200701_9 sq_200701_9 sq_200704_1 sq_200704_1 sq_200704_1 sq_200704_2 sq_200704_3 sq_200704_3 sq_200704_3 sq_200704_3 sq_200704_3 sq_200704_5 sq_200704_5 sq_200704_5 sq_200704_5 sq_200704_5 sq_200707_1 sq_200707_1 sq_200707_1 sq_200707_2 sq_200707_3 sq_200707_3 sq_200707_3 sq_200801_1 sq_200801_1 sq_200801_2 sq_200801_4 sq_200801_4 sq_200804_1 sq_200804_1	foreign investment in not ip protecting countries ////////////////////////////////////	Bedenken bezüglich zwischenstaatlicher Internet-Verwicklung Bedeutung, dass Führung des Internets geschäftsgeprägt ist Bedenken bzgl. WTO Verhandlungsaufschub: Exportmöglichkeiten Bedenken bzgl. WTO Verhandlungsaufschub: Protektionismus Bedenken bzgl. WTO Verhandlungsaufschub: Protektionismus Bedenken bzgl. WTO Verhandlungsaufschub: Protektionismus Bedenken bzgl. WTO Verhandlungsaufschub: zweiseitige Übereinkünfte Öffentliche Debatte beweisgestützt: Wirtschaftswachstum Öffentliche Debatte beweisgestützt: Wirtschaftswachstum Öffentliche Debatte beweisgestützt: Virssensökonomie Öffentliche Debatte beweisgestützt: Sisensökonomie Öffentliche Debatte beweisgestützt: Umwelt/Energie Öffentliche Debatte beweisgestützt: Soziale Bedingungen Öffentliche Debatte beweisgestützt: Soziale Bedenken bezüglich Investitionsprotektionismus Bedenken bezüglich Investitionsprotektionismus: Investitonsklima Bedenken bezüglich Investitionsprotektionismus: Kosten Bedenken bezüglich Investitionsprotektionismus: Drängen in alternative Märl Notwendig ein umfassendes Bild von Produktfälschung zu haben Handlungen gegen Fälschungen notwendig mehr Ressourcen und Vollstreckung gegen produktfälschung notwendig Staatsfonds Bedenken Effekte der Subprime-Kredit Krise in der ersten Hälfte von 2008 Effekte der Subprime-Kredit Krise in der zweiten Hälfte von 2008 Effekte der Subprime-Kredit Krise in der Zweiten Hälfte von 2008 Effekte der Subprime-Kredit Krise in der Zweiten Hälfte von 2008 Effekte der Subprime-Kredit Krise in der Zweiten Hälfte von 2008 Effekte der Subprime-Kredit Krise in der Zweiten Hälfte vo
 43) 44) 45) 46) 47) 48) 49) 50) 51) 52) 53) 55) 56) 57) 58) 59) 60) 61) 62) 63) 64) 65) 66) 67) 68) 69) 70) 71) 72) 73) 74) 75) 76) 77) 	sq_200604_2 sq_200607_1 sq_200607_2 sq_200610_1 sq_200610_2 sq_200610_3 sq_200610_5 sq_200701_1 sq_200701_2 sq_200701_3 sq_200701_3 sq_200701_5 sq_200701_5 sq_200701_6 sq_200701_7 sq_200701_7 sq_200701_7 sq_200701_9 sq_200701_9 sq_200701_10 sq_200704_1 sq_200704_1 sq_200704_2 sq_200704_3 sq_200704_3 sq_200704_3 sq_200704_3 sq_200704_3 sq_200704_3 sq_200704_3 sq_200704_3 sq_200704_3 sq_200704_1 sq_200704_3 sq_200704_1 sq_200704_3 sq_200704_1 sq_200704_2 sq_200704_3 sq_200704_3 sq_200704_3 sq_200704_3 sq_200704_1 sq_200704_3 sq_200704_3 sq_200704_1 sq_200704_3 sq_200704_3 sq_200704_4	foreign investment in not ip protecting countries ////////////////////////////////////	Bedenken bezüglich zwischenstaatlicher Internet-Verwicklung Bedeutung, dass Führung des Internets geschäftsgeprägt ist Bedenken bzgl. WTO Verhandlungsaufschub: Exportmöglichkeiten Bedenken bzgl. WTO Verhandlungsaufschub: Protektionismus Bedenken bzgl. WTO Verhandlungsaufschub: Protektionismus Bedenken bzgl. WTO Verhandlungsaufschub: Protektionismus Bedenken bzgl. WTO Verhandlungsaufschub: zweiseitige Übereinkünfte Öffentliche Debatte beweisgestützt: Wirtschaftswachstum Öffentliche Debatte beweisgestützt: Wirtschaftswachstum Öffentliche Debatte beweisgestützt: Vissensökonomie Öffentliche Debatte beweisgestützt: Vissensökonomie Öffentliche Debatte beweisgestützt: Sisensökonomie Öffentliche Debatte beweisgestützt: Soziale Bedingungen Öffentliche Debatte beweisgestützt: Soziale Bedenken bezüglich Investitionsprotektionismus Bedenken bezüglich Investitionsprotektionismus: Investitonsklima Bedenken bezüglich Investitionsprotektionismus: Wettbewerbsfähigkeit Bedenken bezüglich Investitionsprotektionismus: Drängen in alternative Märl Notwendig ein umfassendes Bild von Produktfälschung zu haben Handlungen gegen Fälschungen notwendig mehr Ressourcen und Vollstreckung gegen produktfälschung notwendig Staatsfonds Bedenken Effekte der Subprime-Kredit Krise in der ersten Hälfte von 2008 Effekte der Subprime-Kredit Krise in der Zweiten Hälfte von 2008 Effekte der Subprime-Kredit krise in der Zweiten Hälfte von 2008 Effekte der Subprime-Kredit krise in der Zweiten Hälfte von 2008 Effekte der Subprime-Kredit krise in der Zweiten Hälfte von 2008 Effekte der Subprime-Kredit krise in der Zwe
 43) 44) 45) 46) 47) 48) 49) 50) 51) 52) 53) 55) 56) 57) 58) 59) 60) 61) 62) 63) 64) 65) 66) 67) 68) 69) 70) 71) 72) 73) 74) 75) 76) 77) 	sq_200604_2 sq_200607_1 sq_200607_2 sq_200610_1 sq_200610_2 sq_200610_3 sq_200610_5 sq_200701_1 sq_200701_1 sq_200701_2 sq_200701_3 sq_200701_5 sq_200701_6 sq_200701_7 sq_200701_7 sq_200701_7 sq_200701_9 sq_200701_9 sq_200701_9 sq_200704_1 sq_200704_1 sq_200704_1 sq_200704_2 sq_200704_3 sq_200704_3 sq_200704_3 sq_200704_3 sq_200704_3 sq_200704_5 sq_200704_5 sq_200704_5 sq_200704_5 sq_200704_5 sq_200707_1 sq_200707_1 sq_200707_1 sq_200707_2 sq_200707_3 sq_200707_3 sq_200707_3 sq_200801_1 sq_200801_1 sq_200801_2 sq_200801_4 sq_200801_4 sq_200804_1 sq_200804_1	foreign investment in not ip protecting countries ////////////////////////////////////	Bedenken bezüglich zwischenstaatlicher Internet-Verwicklung Bedeutung, dass Führung des Internets geschäftsgeprägt ist Bedenken bzgl. WTO Verhandlungsaufschub: Exportmöglichkeiten Bedenken bzgl. WTO Verhandlungsaufschub: Protektionismus Bedenken bzgl. WTO Verhandlungsaufschub: Protektionismus Bedenken bzgl. WTO Verhandlungsaufschub: Protektionismus Bedenken bzgl. WTO Verhandlungsaufschub: zweiseitige Übereinkünfte Öffentliche Debatte beweisgestützt: Wirtschaftswachstum Öffentliche Debatte beweisgestützt: Wirtschaftswachstum Öffentliche Debatte beweisgestützt: Virssensökonomie Öffentliche Debatte beweisgestützt: Sisensökonomie Öffentliche Debatte beweisgestützt: Umwelt/Energie Öffentliche Debatte beweisgestützt: Soziale Bedingungen Öffentliche Debatte beweisgestützt: Soziale Bedenken bezüglich Investitionsprotektionismus Bedenken bezüglich Investitionsprotektionismus: Investitonsklima Bedenken bezüglich Investitionsprotektionismus: Kosten Bedenken bezüglich Investitionsprotektionismus: Drängen in alternative Märl Notwendig ein umfassendes Bild von Produktfälschung zu haben Handlungen gegen Fälschungen notwendig mehr Ressourcen und Vollstreckung gegen produktfälschung notwendig Staatsfonds Bedenken Effekte der Subprime-Kredit Krise in der ersten Hälfte von 2008 Effekte der Subprime-Kredit Krise in der zweiten Hälfte von 2008 Effekte der Subprime-Kredit Krise in der Zweiten Hälfte von 2008 Effekte der Subprime-Kredit Krise in der Zweiten Hälfte von 2008 Effekte der Subprime-Kredit Krise in der Zweiten Hälfte von 2008 Effekte der Subprime-Kredit Krise in der Zweiten Hälfte vo
 43) 44) 45) 46) 47) 48) 49) 50) 51) 52) 53) 55) 56) 57) 56) 57) 56) 57) 56) 57) 56) 57) 56) 57) 56) 60) 61) 62) 63) 64) 65) 66) 67) 63) 64) 65) 66) 67) 68) 69) 70) 73) 73) 74) 75) 76) 77) 78) 	sq_200604_2 sq_200607_1 sq_200607_2 sq_200610_1 sq_200610_2 sq_200610_3 sq_200610_5 sq_200701_1 sq_200701_2 sq_200701_3 sq_200701_4 sq_200701_5 sq_200701_6 sq_200701_6 sq_200701_7 sq_200701_7 sq_200701_9 sq_200701_9 sq_200701_9 sq_200704_1 sq_200704_1 sq_200704_2 sq_200704_3 sq_200704_3 sq_200704_3 sq_200704_3 sq_200704_3 sq_200704_5 sq_200704_5 sq_200704_5 sq_200704_5 sq_200707_3 sq_200707_3 sq_200707_1 sq_200707_3 sq_200707_3 sq_200707_3 sq_200801_1 sq_200801_1 sq_200801_2 sq_200801_4 sq_200801_2 sq_200801_4 sq_200804_1 sq_200804_1 sq_200804_1 sq_200804_2 sq_200807_3	foreign investment in not ip protecting countries concern about intergovernemntal internet involvement importance of business shaping internet governance WTO negotiation suspension concerns: export opportunities WTO negotiation suspension concerns: export opportunities WTO negotiation suspension concerns: trade disputes WTO negotiation suspension concerns: bilateral agreements public debate based on evidence: financial conditions public debate based on evidence: nowledge economy public debate based on evidence: nowledge economy public debate based on evidence: social conditions public debate based on evidence: social conditions investment protectionism concerns: investment protectionism concerns: investment protectionism concerns: social investment protectionism concerns: costs investment protectionism concerns sub-prime credit crisis effects in first half o	Bedenken bezüglich zwischenstaatlicher Internet-Verwicklung Bedeutung, dass Führung des Internets geschäftsgeprägt ist Bedenken bzgl. WTO Verhandlungsaufschub: Exportmöglichkeiten Bedenken bzgl. WTO Verhandlungsaufschub: Protektionismus Bedenken bzgl. WTO Verhandlungsaufschub: Protektionismus Bedenken bzgl. WTO Verhandlungsaufschub: Handels-Streitigkeiten Bedenken bzgl. WTO Verhandlungsaufschub: zweiseitige Übereinkünfte Öffentliche Debatte beweisgestützt: Wirtschaftswachstum Öffentliche Debatte beweisgestützt: Sinarbedingungen Öffentliche Debatte beweisgestützt: Sinarbedingungen Öffentliche Debatte beweisgestützt: Umwelt/Energie Öffentliche Debatte beweisgestützt: Soziale Bedingungen Öffentliche Debatte beweisgestützt: Scherheit Qualität der Informationsquellen: Bericht Qualität der Informationsquellen: Website Bedenken bezüglich Investitionsprotektionismus Bedenken bezüglich Investitionsprotektionismus: Investitonsklima Bedenken bezüglich Investitionsprotektionismus: Sosten Bedenken bezüglich Investitionsprotektionismus: Drängen in alternative Märl Notwendig ein umfassendes Bild von Produktfälschung zu haben Handlungen gegen Fälschungen notwendig mehr Ressourcen und Vollstreckung gegen produktfälschung notwendig Staatsfonds Bedenken Effekte der Subprime-Kredit Krise in der ersten Hälfte von 2008 Effekte der Subprime-Kredit krise in der zweiten Hälfte von 2008 Eifinfluse eines Internet-Ausfalls Stakeholder in Entwicklung von Politiken bzgl Internetfunktionalität Einfluss eines Internet-Ausfalls Stakeholder in Entwicklung von Politiken bzgl Internetfunktionalität Einfluss erfolgreiche Doha-Runden Verhandlungen
 43) 44) 45) 46) 47) 48) 49) 50) 51) 52) 53) 55) 56) 57) 56) 57) 58) 59) 60) 61) 62) 63) 64) 65) 66) 67) 68) 69) 70) 71) 72) 73) 74) 75) 76) 77) 78) 79) 80) 	sq_200604_2 sq_200607_1 sq_200607_2 sq_200610_1 sq_200610_2 sq_200610_3 sq_200610_5 sq_200701_1 sq_200701_2 sq_200701_3 sq_200701_5 sq_200701_6 sq_200701_6 sq_200701_7 sq_200701_7 sq_200701_9 sq_200701_9 sq_200701_9 sq_200704_1 sq_200704_1 sq_200704_2 sq_200704_3 sq_200704_3 sq_200704_3 sq_200704_3 sq_200704_3 sq_200704_5 sq_200704_3 sq_200704_5 sq_200704_3 sq_200707_1 sq_200707_3 sq_200707_1 sq_200707_3 sq_200707_1 sq_200707_3 sq_200707_1 sq_200801_1 sq_200801_1 sq_200801_1 sq_200801_2 sq_200801_3 sq_200801_4 sq_200801_4 sq_200801_4 sq_200801_1 sq_200801_2 sq_200801_3 sq_200801_4 sq_200801_2 sq_200807_1 sq_200807_1	foreign investment in not ip protecting countries ////////////////////////////////////	Bedenken bezüglich zwischenstaatlicher Internet-Verwicklung Bedeutung, dass Führung des Internets geschäftsgeprägt ist Bedenken bzgl. WTO Verhandlungsaufschub: Exportmöglichkeiten Bedenken bzgl. WTO Verhandlungsaufschub: Protektionismus Bedenken bzgl. WTO Verhandlungsaufschub: Protektionismus Bedenken bzgl. WTO Verhandlungsaufschub: zweiseitige Übereinkünfte Öffentliche Debatte beweisgestützt: Wirtschaftswachstum Öffentliche Debatte beweisgestützt: Wirtschaftswachstum Öffentliche Debatte beweisgestützt: Wirtschaftswachstum Öffentliche Debatte beweisgestützt: Wissensökonomie Öffentliche Debatte beweisgestützt: Wissensökonomie Öffentliche Debatte beweisgestützt: Wissensökonomie Öffentliche Debatte beweisgestützt: Soiale Bedingungen Öffentliche Debatte beweisgestützt: Soiale Bedingungen Bedenken bezüglich Investitionsprotektionismus: Investitonsklima Bedenken bezüglich Investitionsprotektionismus: Drängen in alternative Märl Notwendig ein umfassendes Bild von Produktfälschung zu haben Handlungen gegen Fälschungen notwendig mehr Ressourcen und Vollstreckung gegen produktfälschung notwendig Staatsfonds Bedenken Effekte der Subprime-Kredit Krise in der ersten Hälfte von 2008 Einfluss eines Internet-Ausfalls Stakeholder in Entwicklung von Politiken bzgl Internetf
 43) 44) 45) 46) 47) 48) 49) 50) 51) 52) 53) 55) 56) 57) 56) 57) 58) 59) 60) 61) 62) 63) 64) 65) 66) 67) 68) 69) 70) 71) 72) 73) 74) 75) 76) 77) 78) 79) 80) 	sq_200604_2 sq_200607_1 sq_200607_2 sq_200610_1 sq_200610_2 sq_200610_3 sq_200610_5 sq_200701_1 sq_200701_2 sq_200701_3 sq_200701_4 sq_200701_5 sq_200701_6 sq_200701_6 sq_200701_7 sq_200701_7 sq_200701_9 sq_200701_9 sq_200701_9 sq_200704_1 sq_200704_1 sq_200704_2 sq_200704_3 sq_200704_3 sq_200704_3 sq_200704_3 sq_200704_3 sq_200704_5 sq_200704_5 sq_200704_5 sq_200704_5 sq_200707_3 sq_200707_3 sq_200707_1 sq_200707_3 sq_200707_3 sq_200707_3 sq_200801_1 sq_200801_1 sq_200801_2 sq_200801_4 sq_200801_2 sq_200801_4 sq_200804_1 sq_200804_1 sq_200804_1 sq_200804_2 sq_200807_3	foreign investment in not ip protecting countries ////////////////////////////////////	Bedenken bezüglich zwischenstaatlicher Internet-Verwicklung Bedeutung, dass Führung des Internets geschäftsgeprägt ist Bedenken bzgl. WTO Verhandlungsaufschub: Exportmöglichkeiten Bedenken bzgl. WTO Verhandlungsaufschub: Protektionismus Bedenken bzgl. WTO Verhandlungsaufschub: Protektionismus Bedenken bzgl. WTO Verhandlungsaufschub: zweiseitige Übereinkünfte Öffentliche Debatte beweisgestützt: Wirtschaftswachstum Öffentliche Debatte beweisgestützt: Wirtschaftswachstum Öffentliche Debatte beweisgestützt: Wirtschaftswachstum Öffentliche Debatte beweisgestützt: Wissensökonomie Öffentliche Debatte beweisgestützt: Wissensökonomie Öffentliche Debatte beweisgestützt: Wissensökonomie Öffentliche Debatte beweisgestützt: Soziale Bedingungen Öffentliche Debatte beweisgestützt: Soziale Bedingungen Bedenken bezüglich Investitionsprotektionismus: Investitonsklima Bedenken bezüglich Investitionsprotektionismus: Wettbewerbsfähigkeit Bedenken bezüglich Investitionsprotektionismus: Drängen in alternative Märl Notwendig ein umfassendes Bild von Produktfälschung zu haben Handlungen gegen Fälschungen notwendig mehr Ressourcen und Vollstreckung gegen produktfälschung notwendig Staatsfonds Bedenken Effekte der Subprime-Kredit Krise in der ersten Hälfte von 2008 Einfluss eines Internet-Ausfalls Stakeholder in Entwicklung von Politiken bzgl Internetfunktionalität Einfluss erfo
143) 144) 145) 146) 147) 148) 149) 150) 151) 152) 153) 153) 153) 155) 157) 158) 157) 158) 157) 158) 157) 158) 160) 161) 162) 163) 164) 165) 166) 167) 168) 170) 171) 172) 173) 174) 175) 176) 177) 180) 180) 180)	sq_200604_2 sq_200607_1 sq_200607_2 sq_200610_1 sq_200610_2 sq_200610_3 sq_200610_4 sq_200610_5 sq_200701_1 sq_200701_2 sq_200701_3 sq_200701_5 sq_200701_5 sq_200701_6 sq_200701_7 sq_200701_9 sq_200701_9 sq_200704_1 sq_200704_1 sq_200704_2 sq_200704_3 sq_200704_3 sq_200704_3 sq_200704_3 sq_200704_3 sq_200704_3 sq_200704_5 sq_200704_5 sq_200704_5 sq_200704_3 sq_200704_1 sq_200704_2 sq_200704_3 sq_200704_3 sq_200704_1 sq_200704_2 sq_200704_3 sq_200704_1 sq_200704_2 sq_200704_3 sq_200704_1 sq_200704_1 sq_200704_2 sq_200704_1 sq_200704_2 sq_200704_1 sq_200704_2 sq_200704_1 sq_200704_2 sq_200704_1 sq_200704_2 sq_200704_2 sq_200704_2 sq_200704_3 sq_200704_2 sq_200704_3 sq_200704_2 sq_200704_3 sq_200704_2 sq_200704_3 sq_200704_2 sq_200704_3 sq_200704_2 sq_200704_3 sq_200704_2 sq_200704_3 sq_200704_3 sq_200704_2 sq_200704_3 sq_200704_2 sq_200704_3 sq_200704_3 sq_200704_2 sq_200704_3 sq_200704_2 sq_200704_3 sq_200704_2 sq_200704_2 sq_200704_3 sq_200704_3 sq_200704_3 sq_200704_3 sq_200704_3 sq_200704_3 sq_200704_3 sq_200704_3 sq_200704_3 sq_200704_3 sq_200704_3 sq_200704_3 sq_200704_3 sq_200704_3 sq_200704_3 sq_200704_3 sq_200704_3 sq_200704_3 sq_200704_3 sq_200707_3 sq_200707_3 sq_200707_3 sq_200707_3 sq_200707_3 sq_200801_1 sq_200801_1 sq_200801_2 sq_200807_3 sq_200807_3 sq_200807_4	foreign investment in not ip protecting countries ////////////////////////////////////	Bedenken bezüglich zwischenstaatlicher Internet-Verwicklung Bedeutung, dass Führung des Internets geschäftsgeprägt ist Bedenken bzgl. WTO Verhandlungsaufschub Bedenken bzgl. WTO Verhandlungsaufschub: Protektionismus Bedenken bzgl. WTO Verhandlungsaufschub: Protektionismus Bedenken bzgl. WTO Verhandlungsaufschub: Handels-Streitigkeiten Bedenken bzgl. WTO Verhandlungsaufschub: weiseitige Übereinkünfte Öffentliche Debatte beweisgestützt: Wirtschaftswachstum Öffentliche Debatte beweisgestützt: Wirtschaftswachstum Öffentliche Debatte beweisgestützt: Sociale Bedingungen Öffentliche Debatte beweisgestützt: Soziale Bedingungen Bedenken bezüglich Investitionsprotektionismus: Investitonsklima Bedenken bezüglich Investitionsprotektionismus: Unvestitonsklima Bedenken bezüglich Investitionsprotektionismus: Drängen in alternative Märk Notwendig ein umfassendes Bild von Produktfälschung zu haben Handlungen gegen Fälschungen notwendig Betastofods Bedenken Effekte der Subprime-Kredit Krise in der zweiten Hälfte von 2008 Effekte der Subprime-Kredit Krise in der zweiten Hälfte von 2008 Effekte de
 43) 44) 45) 46) 47) 48) 49) 50) 51) 52) 53) 55) 56) 57) 58) 59) 60) 61) 59) 60) 61) 62) 63) 64) 65) 66) 67) 63) 64) 65) 66) 67) 68) 69) 70) 71) 72) 73) 74) 75) 76) 77) 78) 79) 80) 	sq_200604_2 sq_200607_1 sq_200607_2 sq_200610_1 sq_200610_2 sq_200610_3 sq_200610_5 sq_200701_1 sq_200701_2 sq_200701_3 sq_200701_5 sq_200701_6 sq_200701_6 sq_200701_7 sq_200701_7 sq_200701_9 sq_200701_9 sq_200701_9 sq_200704_1 sq_200704_1 sq_200704_2 sq_200704_3 sq_200704_3 sq_200704_3 sq_200704_3 sq_200704_3 sq_200704_5 sq_200704_3 sq_200704_5 sq_200704_3 sq_200707_1 sq_200707_3 sq_200707_1 sq_200707_3 sq_200707_1 sq_200707_3 sq_200707_1 sq_200801_1 sq_200801_1 sq_200801_1 sq_200801_2 sq_200801_3 sq_200801_4 sq_200801_4 sq_200801_4 sq_200801_1 sq_200801_2 sq_200801_3 sq_200801_4 sq_200801_2 sq_200807_1 sq_200807_1	foreign investment in not ip protecting countries ////////////////////////////////////	Bedenken bezüglich zwischenstaatlicher Internet-Verwicklung Bedeutung, dass Führung des Internets geschäftsgeprägt ist Bedenken bzgl. WTO Verhandlungsaufschub: Exportmöglichkeiten Bedenken bzgl. WTO Verhandlungsaufschub: Protektionismus Bedenken bzgl. WTO Verhandlungsaufschub: Protektionismus Bedenken bzgl. WTO Verhandlungsaufschub: Protektionismus Bedenken bzgl. WTO Verhandlungsaufschub: Andels-Streitigkeiten Bedenken bzgl. WTO Verhandlungsaufschub: zweiseitige Übereinkünfte Öffentliche Debatte beweisgestützt: Wirtschaftswachstum Öffentliche Debatte beweisgestützt: Offentliche Finanzen Öffentliche Debatte beweisgestützt: Wirtschaftswachstum Öffentliche Debatte beweisgestützt: Wissensökonomie Öffentliche Debatte beweisgestützt: Soziale Bedingungen Öffentliche Debatte beweisgestützt: Soziale Bedingungen Öffentliche Debatte beweisgestützt: Soziale Bedingungen Öffentliche Debatte beweisgetützt: Soziale Bedingungen Bedenken bezüglich Investitionsprotektionismus: Investitonsklima Bedenken bezüglich Investitionsprotektionismus: Nestitonsklima Bedenken bezüglich Investitionsprotektionismus: Vettbewerbsfähigkeit Bedenken bezüglich Investitionsprotektionismus: Drängen in alternative Märf Notwendig ein umfassendes Bild von Produktfälschung zu haben Handlungen gegen Fälschungen notwendig mehr Ressourcen und Vollstreckung gegen produktfälschung notwendig Staatsfonds Bedenken Effekte der Subprime-Kredit Krise in der zweiten Hälfte von 2008 Effekte der Subprime-Kredit krise in der zweiten Hälfte von 2008 Effekte der Subprime-Kredit krise i

3.186)	200004 2		
3.186)	sq_200901_2	gov. should refrain from protectionist measures	Regierungen sollten keine Protektionsmaßnahmen ergreifen
-	sq 200901 3	gov. should expand gaurantees to exporters	Regierungen sollten Garantien an Exporteure erweitern
3.187)	sq_200904_1	losses due to piracy and counterfeiting	Verlust aufgrund von Piraterie und Fälschungen
	sq_200904_2	investment against piracy and counterfeiting	Investitionen gegen Piraterie und Fälschungen
3.189)	sq_200904_3	raise ip awareness	Erhöhen des Bewusstseins bzgl. Geistigen Eigentums
-	sq_200907_1	·	
		policy measures against crisis	Politikmaßnahmen gegn Krise
	sq_200907_2	impact of recession on anti corruption measures	Einfluss der Rezession auf Anti-Korruptionsmaßnahmen
	sq_200910_1	low carbon economy opportunities	Möglichkeiten Dekarbonisierung
3.193)	sq_200910_2	guidelines support the fight against climate change	Leitfäden unterstützen den Kampf gegen den Klimawandel
3.194)	sq_201001_1	G20 leads to better coordination	G20 führt zu besserer Koordination
3.195)	sq_201004_1	impact of stimulus package debt on economic recovery	Einfluss der Anreizpaketschuld auf wirtschaftliche Erholung
3.196)	sq_201007_1	cross-border trade vital for economic recovery	Grenzübergreifender Handel essentiell für wirtschaftliche Erholung
			Grenzübergreifendnen Handel/Investitionen erhöhen: Protektionismus
3.197)	sq_201007_2	increasing cross-border trade/investment: eliminating protectionism	eliminieren
5.1577	34_201007_2		ennineren
3.198)	sq_201007_3	increasing cross-border trade/investment: trade terms	Grenzübergreifenden handel/Investitionen erhöhen: Handelsbedingungen
3.199)	sq_201007_4	increasing cross-border trade/investment: trade finance	Grenzübergreifenden Handel/investitionen erhöhen: Handelsfinanz
	201007 5		Grenzübergreifenden Handel/investitionen erhöhen: Konsumentennachfrage
3.200)	sq_201007_5	increasing cross-border trade/investment: consumer demand	
			Grenzübergreifenden Handel/investitionen erhöhen: Währungsbewertungen
3.201)	sq_201007_6	increasing cross-border trade/investment: currency valuations	Grenzubergreihenden Handely investitionen erhöhen. Wahrungsbewertungen
3.202)	sq_201010_1	common rules/standards facilitate int. trade	einheitliche Regelungen/Standards erleichtern Handel
3.203)	sq_201010_2	implementing Incoterms rules into legislation	Incoterms Regelungen in die Gesetzgebung implementieren
3.204)	sq_201101_1	currency wars signal of protectionism being a threat	Währungskriege sind Zeichen, dass Protektionismus eine Bedrohung ist
			G20 sollte führende Rolle spielen um: globale wirtschaftliche Ungleichheiten zu
3.205)	sq_201104_1	G20 should play leadership role to: reduce global econ. imbalances	reduzieren
0.200,	·q		
2 206)	sa 201104 2	G20 should play leadership role to: promote regulatory convergence	G20 sollte führende Rolle spielen um: regulatorische Annäherung zu fördern
3.206)	sq_201104_2	G20 should play leadership role to: promote regulatory convergence	
	cg 201104 2		G20 und Privatsektoren bekämpfen Korruption für Wirtschaftswachstum
	sq_201104_3	G20 and private sectors fighting corruption for economic growth	· · ·
	sq_201107_1	G20 priorities: fighting protectionism	G20 Prioritäten: Protektionismus bekämpfen
	sq_201107_2	G20 priorities: internat. monetary system reform	G20 Prioritäten: Reform des internationalen monetären Systems
3.210)	sq_201107_3	G20 priorities: improving fiancial regulation	G20 Prioritäten: Finanzielle Regulierung verbessern
3.211)	sq_201107_4	G20 priorities: green growth	G20 Prioritäten: grünes Wachstum
3.212)	sq_201107_5	G20 priorities: combat climate change	G20 Prioritäten: Klimawandel bekämpfen
3.213)	sq_201107_6	G20 priorities: internat. cooperation against corruption	G20 Prioritäten: internationale Kooperation gegen Korruption
3.214)	sq_201107_7	G20 priorities: price volatility	G20 Prioritäten: Preisvolatilität
- 1			
3.215)	sq 201107 8	G20 priorities: coordination against external payment imbalances	G20 Prioritäten: Koordination gegen internationale Zahlungsungleichheiten
-	sq_201107_9	G20 priorities: unemployment	G20 Priorotaäten: Arbeitslosigkeit
3.210)	sq_201107_10		-
		G20 priorities: direct investment across frontiers	G20 Prioritäten: Grenzübergreifende Direktinvestititonen
3.218)	sq_201107_11	G20 priorities: other	G20 Prioritäten: andere
	sq_201110_1	awareness of ICANN programme approvement	Wissen über ICANN Programmzulassung
	sq_201110_2	sufficiently informed about ICANN programme approvement	Ausreichend informiert über ICANN Programmzulassung
	sq_201110_3	business opportunities due to ICANN programme	Geschätsmöglichkeiten durch ICANN Programm
3.222)	sq_201201_1	damage due to collapsing Eurozone: short term	Schaden durch Zusammenbrechen der Eurozone: kurze Frist
3.223)	sq_201201_2	damage due to collapsing Eurozone: mid- and long-term	Schaden durch Zusammenbruch der Eurozone: Mittlere und lange Frist
			Ausraichanda mahraaitiga Kaanaratian yan Dagiarungan in Umwaltfragan
3.224)	sq_201204_1	sufficient multilateral coop. by gov. on environmental issues	Ausreichende mehrseitige Kooperation von Regierungen in Umweltfragen
			Erfolgreiche Integration des Umwelteinflusses in Coschöftsbandlungen
3.225)	sq_201204_2	successful integration of environmental impact into business practices	Erfolgreiche Integration des Umwelteinflusses in Geschäftshandlungen
3.226)	sq_201204_3	Rio+20 outcomes: multilat. environmental governance	Rio+20 Ertgebnisse: mehrrseitige Umweltsteuerung
3.227)	sq_201204_4	Rio+20 outcomes: private sector in decision-making	Rio+20 Ergebnisse: Privatsektor im Entscheidungsprozess
3.228)	sq_201204_5	Rio+20 outcomes: understanding of conditions for green economy	Rio+20 Ergebnisse: Verstehen der Bedingungen für grüne Wirtschaft
			Mehrseitige einigung für Rahmenbedingungen für durchführbare globalöe
3.229)	sq_201207_1	multilat. agreement for framework of enforceable global rules	Regelungen
3.230)	sq_201210_1	emphasis on ethics improving economy	Betonung auf Ethik-verbessernde Wirtschaft
, 3.231)	sq_201210_2	anti-corruption factors: transparency	Anti-Korruptions Faktoren: Transparenz
	sq_201210_3	anti-corruption factors: sectoral initiatives	Anti-Korruptions faktoren: sektorielle Initiativen
3.233)	sq_201210_4	anti-corruption factors: private sector in review mechanisms	Anti-Korruptions Faktoren: Privater Sektor in Prüfungsmechanismus
3.2337	34_201210_4	· · ·	·
2 22 4	ar 201210 F	anti-corruption factors: public-private partnerships on capacity-	Anti-Korruptions Faktoren: öffentlich-private Partnerschaft bzgl.
-	sq_201210_5	building and training	Kapazitätenbildung und-training
3.235)	sq_201210_6	anti-corruption factors: business codes of conduct	Anti-Korruptions Faktoren: Geschäfts-Verhaltenskodex
	sq_201301_1	SME bank credits affected by financial crisis	SME Bankkredite beeinflusst von der Finanzkrise
3.237)	sq_201301_2	SME essential for economy	SME essentiell für die Wirtschaft
3.238)	sq_201304_1	assessment of World Trade Agenda initiative	Beurteilung der World Trade Agenda Initiative
			Beartenang der Wohld Hade Agenda initiative
3.239)	sq_201304_2	World Trade Agenda initiative elements: trade facilitation agreement	Elemente World Trade Agenda Initiative: Einigung Handelserleichterung
		World Trade Agenda initiative elements: trade facilitation agreement World Trade Agenda initiative elements: product coverage of IT	Elemente World Trade Agenda Initiative: Einigung Handelserleichterung
	sq_201304_2 sq_201304_3		
3.240)	sq_201304_3	World Trade Agenda initiative elements: product coverage of IT	Elemente World Trade Agenda Initiative: Einigung Handelserleichterung
3.240)		World Trade Agenda initiative elements: product coverage of IT agreement	Elemente World Trade Agenda Initiative: Einigung Handelserleichterung Elemente World Trade Agenda Initiative: Produktdeckung der IT Vereinbarung
3.240) 3.241)	sq_201304_3 sq_201304_4	World Trade Agenda initiative elements: product coverage of IT agreement World Trade Agenda initiative elements: multilat framework for	Elemente World Trade Agenda Initiative: Einigung Handelserleichterung Elemente World Trade Agenda Initiative: Produktdeckung der IT Vereinbarung Elemente World Trade Agenda Initiative: Mehrseitige Rahmenbedingungen für
3.240) 3.241)	sq_201304_3	World Trade Agenda initiative elements: product coverage of IT agreement World Trade Agenda initiative elements: multilat framework for internat. investment	Elemente World Trade Agenda Initiative: Einigung Handelserleichterung Elemente World Trade Agenda Initiative: Produktdeckung der IT Vereinbarung Elemente World Trade Agenda Initiative: Mehrseitige Rahmenbedingungen für internationale Investititonen
3.240) 3.241)	sq_201304_3 sq_201304_4	 World Trade Agenda initiative elements: product coverage of IT agreement World Trade Agenda initiative elements: multilat framework for internat. investment World Trade Agenda initiative elements: multilat and sectoral 	Elemente World Trade Agenda Initiative: Einigung Handelserleichterung Elemente World Trade Agenda Initiative: Produktdeckung der IT Vereinbarung Elemente World Trade Agenda Initiative: Mehrseitige Rahmenbedingungen für internationale Investititonen Elemente World Trade Agenda Initiative: multilaterale und sektorelle
3.240) 3.241) 3.242)	sq_201304_3 sq_201304_4	World Trade Agenda initiative elements: product coverage of IT agreementWorld Trade Agenda initiative elements: multilat framework for internat. investmentWorld Trade Agenda initiative elements: multilat and sectoral negotiating approaches	Elemente World Trade Agenda Initiative: Einigung Handelserleichterung Elemente World Trade Agenda Initiative: Produktdeckung der IT Vereinbarung Elemente World Trade Agenda Initiative: Mehrseitige Rahmenbedingungen für internationale Investititonen Elemente World Trade Agenda Initiative: multilaterale und sektorelle Verhandlungs-Herangehensweisen
3.240) 3.241) 3.242)	sq_201304_3 sq_201304_4 sq_201304_5	World Trade Agenda initiative elements: product coverage of IT agreement World Trade Agenda initiative elements: multilat framework for internat. investmentWorld Trade Agenda initiative elements: multilat and sectoral negotiating approaches World Trade Agenda initiative elements: lower barriers for trade of	Elemente World Trade Agenda Initiative: Einigung Handelserleichterung Elemente World Trade Agenda Initiative: Produktdeckung der IT Vereinbarung Elemente World Trade Agenda Initiative: Mehrseitige Rahmenbedingungen für internationale Investititonen Elemente World Trade Agenda Initiative: multilaterale und sektorelle Verhandlungs-Herangehensweisen Elemente World Trade Agenda Initiative: geringere Handelsbarrieren für Umweltgüter/-dienstleistungen
3.240) 3.241) 3.242) 3.243)	sq_201304_3 sq_201304_4 sq_201304_5	World Trade Agenda initiative elements: product coverage of IT agreementWorld Trade Agenda initiative elements: multilat framework for internat. investmentWorld Trade Agenda initiative elements: multilat and sectoral negotiating approachesWorld Trade Agenda initiative elements: lower barriers for trade of environmental goods/servicesWorld Trade Agenda initiative elements: trade rules compatibility	Elemente World Trade Agenda Initiative: Einigung Handelserleichterung Elemente World Trade Agenda Initiative: Produktdeckung der IT Vereinbarung Elemente World Trade Agenda Initiative: Mehrseitige Rahmenbedingungen für internationale Investititonen Elemente World Trade Agenda Initiative: multilaterale und sektorelle Verhandlungs-Herangehensweisen Elemente World Trade Agenda Initiative: geringere Handelsbarrieren für
3.240) 3.241) 3.242) 3.243)	sq_201304_3 sq_201304_4 sq_201304_5 sq_201304_6	 World Trade Agenda initiative elements: product coverage of IT agreement World Trade Agenda initiative elements: multilat framework for internat. investment World Trade Agenda initiative elements: multilat and sectoral negotiating approaches World Trade Agenda initiative elements: lower barriers for trade of environmental goods/services 	Elemente World Trade Agenda Initiative: Einigung Handelserleichterung Elemente World Trade Agenda Initiative: Produktdeckung der IT Vereinbarung Elemente World Trade Agenda Initiative: Mehrseitige Rahmenbedingungen für internationale Investititonen Elemente World Trade Agenda Initiative: multilaterale und sektorelle Verhandlungs-Herangehensweisen Elemente World Trade Agenda Initiative: geringere Handelsbarrieren für Umweltgüter/-dienstleistungen
3.240) 3.241) 3.242) 3.243) 3.244)	sq_201304_3 sq_201304_4 sq_201304_5 sq_201304_6	World Trade Agenda initiative elements: product coverage of IT agreementWorld Trade Agenda initiative elements: multilat framework for internat. investmentWorld Trade Agenda initiative elements: multilat and sectoral negotiating approachesWorld Trade Agenda initiative elements: lower barriers for trade of environmental goods/servicesWorld Trade Agenda initiative elements: trade rules compatibility	Elemente World Trade Agenda Initiative: Einigung Handelserleichterung Elemente World Trade Agenda Initiative: Produktdeckung der IT Vereinbarung Elemente World Trade Agenda Initiative: Mehrseitige Rahmenbedingungen für internationale Investititonen Elemente World Trade Agenda Initiative: multilaterale und sektorelle Verhandlungs-Herangehensweisen Elemente World Trade Agenda Initiative: geringere Handelsbarrieren für Umweltgüter/-dienstleistungen Elemente World Trade agenda Initiative: Kompatibilität von Handelsregelungen
 3.240) 3.241) 3.242) 3.243) 3.244) 3.245) 	sq_201304_3 sq_201304_4 sq_201304_5 sq_201304_6 sq_201304_7	World Trade Agenda initiative elements: product coverage of IT agreement World Trade Agenda initiative elements: multilat framework for internat. investment World Trade Agenda initiative elements: multilat and sectoral negotiating approaches World Trade Agenda initiative elements: lower barriers for trade of environmental goods/services World Trade Agenda initiative elements: trade rules compatibility World Trade Agenda initiative elements: trade rules compatibility	Elemente World Trade Agenda Initiative: Einigung Handelserleichterung Elemente World Trade Agenda Initiative: Produktdeckung der IT Vereinbarung Elemente World Trade Agenda Initiative: Mehrseitige Rahmenbedingungen für internationale Investititonen Elemente World Trade Agenda Initiative: multilaterale und sektorelle Verhandlungs-Herangehensweisen Elemente World Trade Agenda Initiative: geringere Handelsbarrieren für Umweltgüter/-dienstleistungen Elemente World Trade agenda Initiative: Kompatibilität von Handelsregelungen Elemente der World Trade Agenda Initiative: moderne Verhandlungs-Herangehensweisen
 3.240) 3.241) 3.242) 3.243) 3.244) 3.245) 3.246) 	sq_201304_3 sq_201304_4 sq_201304_5 sq_201304_6 sq_201304_7 sq_201304_8 sq_201307_1	World Trade Agenda initiative elements: product coverage of IT agreementWorld Trade Agenda initiative elements: multilat framework for internat. investmentWorld Trade Agenda initiative elements: multilat and sectoral negotiating approachesWorld Trade Agenda initiative elements: lower barriers for trade of environmental goods/servicesWorld Trade Agenda initiative elements: trade rules compatibility World Trade Agenda initiative elements: modern negotiating approachesWorld Trade Agenda initiative elements: modern negotiating approachesWorld Trade Agenda initiative elements: modern negotiating approachesTrade Agenda initiative elements: modern negotiating approachesWorld Trade Agenda initiative elements: modern negotiating approachesWorld Trade Agenda initiative elements: modern negotiating approachesTrade Agenda initiative for administration	Elemente World Trade Agenda Initiative: Einigung Handelserleichterung Elemente World Trade Agenda Initiative: Produktdeckung der IT Vereinbarung Elemente World Trade Agenda Initiative: Mehrseitige Rahmenbedingungen für internationale Investititonen Elemente World Trade Agenda Initiative: multilaterale und sektorelle Verhandlungs-Herangehensweisen Elemente World Trade Agenda Initiative: geringere Handelsbarrieren für Umweltgüter/-dienstleistungen Elemente World Trade agenda Initiative: Kompatibilität von Handelsregelungen Elemente der World Trade Agenda Initiative: moderne Verhandlungs-Herangehensweisen Steuer, die Verwaltung am meisten belastet
 3.240) 3.241) 3.242) 3.243) 3.244) 3.245) 3.246) 3.247) 	sq_201304_3 sq_201304_4 sq_201304_5 sq_201304_6 sq_201304_7 sq_201304_8 sq_201307_1 sq_201307_2	World Trade Agenda initiative elements: product coverage of IT agreementWorld Trade Agenda initiative elements: multilat framework for internat. investmentWorld Trade Agenda initiative elements: multilat and sectoral negotiating approachesWorld Trade Agenda initiative elements: lower barriers for trade of environmental goods/servicesWorld Trade Agenda initiative elements: trade rules compatibility World Trade Agenda initiative elements: modern negotiating approachesWorld Trade Agenda initiative elements: modern negotiating approachesWorld Trade Agenda initiative elements: modern negotiating approachesLower More Start	Elemente World Trade Agenda Initiative: Einigung Handelserleichterung Elemente World Trade Agenda Initiative: Produktdeckung der IT Vereinbarung Elemente World Trade Agenda Initiative: Mehrseitige Rahmenbedingungen für internationale Investititonen Elemente World Trade Agenda Initiative: multilaterale und sektorelle Verhandlungs-Herangehensweisen Elemente World Trade Agenda Initiative: geringere Handelsbarrieren für Umweltgüter/-dienstleistungen Elemente der World Trade Agenda Initiative: Kompatibilität von Handelsregelungen Elemente der World Trade Agenda Initiative: moderne Verhandlungs-Herangehensweisen Elemente der World Trade Agenda Initiative: Mehrseitige Rahmenbedingungen für Legaler Steuerwettbewerb
 3.240) 3.241) 3.242) 3.243) 3.244) 3.245) 3.246) 	sq_201304_3 sq_201304_4 sq_201304_5 sq_201304_6 sq_201304_7 sq_201304_8 sq_201307_1	World Trade Agenda initiative elements: product coverage of IT agreementWorld Trade Agenda initiative elements: multilat framework for internat. investmentWorld Trade Agenda initiative elements: multilat and sectoral negotiating approachesWorld Trade Agenda initiative elements: lower barriers for trade of environmental goods/servicesWorld Trade Agenda initiative elements: trade rules compatibility World Trade Agenda initiative elements: modern negotiating approachesWorld Trade Agenda initiative elements: modern negotiating approachesWorld Trade Agenda initiative elements: modern negotiating approachesMorld Trade Agenda initiative elements: modern negotiating approaches <td>Elemente World Trade Agenda Initiative: Einigung Handelserleichterung Elemente World Trade Agenda Initiative: Produktdeckung der IT Vereinbarung Elemente World Trade Agenda Initiative: Mehrseitige Rahmenbedingungen für internationale Investititonen Elemente World Trade Agenda Initiative: multilaterale und sektorelle Verhandlungs-Herangehensweisen Elemente World Trade Agenda Initiative: geringere Handelsbarrieren für Umweltgüter/-dienstleistungen Elemente der World Trade Agenda Initiative: moderne Verhandlungs- Herangehensweisen Steuer, die Verwaltung am meisten belastet Legaler Steuerwettbewerb WTO Einigung über Handelserleichterung</td>	Elemente World Trade Agenda Initiative: Einigung Handelserleichterung Elemente World Trade Agenda Initiative: Produktdeckung der IT Vereinbarung Elemente World Trade Agenda Initiative: Mehrseitige Rahmenbedingungen für internationale Investititonen Elemente World Trade Agenda Initiative: multilaterale und sektorelle Verhandlungs-Herangehensweisen Elemente World Trade Agenda Initiative: geringere Handelsbarrieren für Umweltgüter/-dienstleistungen Elemente der World Trade Agenda Initiative: moderne Verhandlungs- Herangehensweisen Steuer, die Verwaltung am meisten belastet Legaler Steuerwettbewerb WTO Einigung über Handelserleichterung
 3.240) 3.241) 3.242) 3.243) 3.243) 3.244) 3.245) 3.246) 3.247) 3.248) 	sq_201304_3 sq_201304_4 sq_201304_5 sq_201304_6 sq_201304_7 sq_201304_7 sq_201307_1 sq_201307_1 sq_201307_2 sq_201310_1	World Trade Agenda initiative elements: product coverage of IT agreementWorld Trade Agenda initiative elements: multilat framework for internat. investmentWorld Trade Agenda initiative elements: multilat and sectoral negotiating approachesWorld Trade Agenda initiative elements: lower barriers for trade of environmental goods/servicesWorld Trade Agenda initiative elements: trade rules compatibility World Trade Agenda initiative elements: modern negotiating approachesWorld Trade Agenda initiative elements: modern negotiating approachesWorld Trade Agenda initiative elements: modern negotiating approachesLower More Start	Elemente World Trade Agenda Initiative: Einigung Handelserleichterung Elemente World Trade Agenda Initiative: Produktdeckung der IT Vereinbarung Elemente World Trade Agenda Initiative: Mehrseitige Rahmenbedingungen für internationale Investititonen Elemente World Trade Agenda Initiative: multilaterale und sektorelle Verhandlungs-Herangehensweisen Elemente World Trade Agenda Initiative: geringere Handelsbarrieren für Umweltgüter/-dienstleistungen Elemente der World Trade Agenda Initiative: Kompatibilität von Handelsregelungen Elemente der World Trade Agenda Initiative: moderne Verhandlungs- Herangehensweisen Steuer, die Verwaltung am meisten belastet Legaler Steuerwettbewerb WTO Einigung über Handelserleichterung WTO Einigung über Vehandlungsweisen um multilateralen Welthandel zu
 3.240) 3.241) 3.242) 3.243) 3.243) 3.244) 3.245) 3.246) 3.247) 3.248) 3.249) 	sq_201304_3 sq_201304_4 sq_201304_5 sq_201304_6 sq_201304_7 sq_201304_8 sq_201307_1 sq_201307_2 sq_201310_1 sq_201310_2	World Trade Agenda initiative elements: product coverage of IT agreementWorld Trade Agenda initiative elements: multilat framework for internat. investmentWorld Trade Agenda initiative elements: multilat and sectoral negotiating approachesWorld Trade Agenda initiative elements: lower barriers for trade of environmental goods/servicesWorld Trade Agenda initiative elements: trade rules compatibilityWorld Trade Agenda initiative elements: modern negotiating approachesWorld Trade Agenda initiating world trade <td>Elemente World Trade Agenda Initiative: Einigung Handelserleichterung Elemente World Trade Agenda Initiative: Produktdeckung der IT Vereinbarung Elemente World Trade Agenda Initiative: Mehrseitige Rahmenbedingungen für internationale Investititonen Elemente World Trade Agenda Initiative: multilaterale und sektorelle Verhandlungs-Herangehensweisen Elemente World Trade Agenda Initiative: geringere Handelsbarrieren für Umweltgüter/-dienstleistungen Elemente World Trade agenda Initiative: Kompatibilität von Handelsregelungen Elemente der World Trade Agenda Initiative: moderne Verhandlungs- Herangehensweisen Steuer, die Verwaltung am meisten belastet Legaler Steuerwettbewerb WTO Einigung über Handelserleichterung WTO Einigung über Vehandlungsweisen um multilateralen Welthandel zu liberalisieren</td>	Elemente World Trade Agenda Initiative: Einigung Handelserleichterung Elemente World Trade Agenda Initiative: Produktdeckung der IT Vereinbarung Elemente World Trade Agenda Initiative: Mehrseitige Rahmenbedingungen für internationale Investititonen Elemente World Trade Agenda Initiative: multilaterale und sektorelle Verhandlungs-Herangehensweisen Elemente World Trade Agenda Initiative: geringere Handelsbarrieren für Umweltgüter/-dienstleistungen Elemente World Trade agenda Initiative: Kompatibilität von Handelsregelungen Elemente der World Trade Agenda Initiative: moderne Verhandlungs- Herangehensweisen Steuer, die Verwaltung am meisten belastet Legaler Steuerwettbewerb WTO Einigung über Handelserleichterung WTO Einigung über Vehandlungsweisen um multilateralen Welthandel zu liberalisieren
 3.240) 3.241) 3.242) 3.243) 3.243) 3.244) 3.245) 3.246) 3.247) 3.248) 	sq_201304_3 sq_201304_4 sq_201304_5 sq_201304_6 sq_201304_7 sq_201304_7 sq_201307_1 sq_201307_1 sq_201307_2 sq_201310_1	World Trade Agenda initiative elements: product coverage of IT agreementWorld Trade Agenda initiative elements: multilat framework for internat. investmentWorld Trade Agenda initiative elements: multilat and sectoral negotiating approachesWorld Trade Agenda initiative elements: lower barriers for trade of environmental goods/servicesWorld Trade Agenda initiative elements: trade rules compatibility World Trade Agenda initiative elements: modern negotiating approachesWorld Trade Agenda initiative elements: modern negotiating approachesWorld Trade Agenda initiative elements: modern negotiating approachesMorld Trade Agenda initiative elements: modern negotiating approachesWorld Trade Agenda initiative elements: modern negotiating approachesMorld Trade Agenda initiative elements: modern negotiating approaches <td>Elemente World Trade Agenda Initiative: Einigung Handelserleichterung Elemente World Trade Agenda Initiative: Produktdeckung der IT Vereinbarung Elemente World Trade Agenda Initiative: Mehrseitige Rahmenbedingungen für internationale Investitionen Elemente World Trade Agenda Initiative: multilaterale und sektorelle Verhandlungs-Herangehensweisen Elemente World Trade Agenda Initiative: geringere Handelsbarrieren für Umweltgüter/-dienstleistungen Elemente der World Trade Agenda Initiative: Kompatibilität von Handelsregelungen Elemente der World Trade Agenda Initiative: moderne Verhandlungs- Herangehensweisen Steuer, die Verwaltung am meisten belastet Legaler Steuerwettbewerb WTO Einigung über Handelserleichterung WTO Einigung über Vehandlungsweisen um multilateralen Welthandel zu liberalisieren Effekt von weniger expansiver US Geldpolitik auf Ihr: BIP</td>	Elemente World Trade Agenda Initiative: Einigung Handelserleichterung Elemente World Trade Agenda Initiative: Produktdeckung der IT Vereinbarung Elemente World Trade Agenda Initiative: Mehrseitige Rahmenbedingungen für internationale Investitionen Elemente World Trade Agenda Initiative: multilaterale und sektorelle Verhandlungs-Herangehensweisen Elemente World Trade Agenda Initiative: geringere Handelsbarrieren für Umweltgüter/-dienstleistungen Elemente der World Trade Agenda Initiative: Kompatibilität von Handelsregelungen Elemente der World Trade Agenda Initiative: moderne Verhandlungs- Herangehensweisen Steuer, die Verwaltung am meisten belastet Legaler Steuerwettbewerb WTO Einigung über Handelserleichterung WTO Einigung über Vehandlungsweisen um multilateralen Welthandel zu liberalisieren Effekt von weniger expansiver US Geldpolitik auf Ihr: BIP
 3.240) 3.241) 3.242) 3.243) 3.244) 3.245) 3.246) 3.247) 3.248) 3.249) 3.250) 	sq_201304_3 sq_201304_4 sq_201304_5 sq_201304_6 sq_201304_7 sq_201304_7 sq_201307_1 sq_201307_2 sq_201310_1 sq_201310_2 sq_201401_1	World Trade Agenda initiative elements: product coverage of IT agreementWorld Trade Agenda initiative elements: multilat framework for internat. investmentWorld Trade Agenda initiative elements: multilat and sectoral negotiating approachesWorld Trade Agenda initiative elements: lower barriers for trade of environmental goods/servicesWorld Trade Agenda initiative elements: trade rules compatibility World Trade Agenda initiative elements: trade rules compatibility World Trade Agenda initiative elements: modern negotiating approachesWorld Trade Agenda initiative elements: modern negotiating approachestax most burdensome for administration legal tax competition WTO agreement on trade facilitation WTO agreement on negotiating approaches to liberalize multilat. world trade effect of less expansionary US monetary policy on your: exchange rate	Elemente World Trade Agenda Initiative: Einigung Handelserleichterung Elemente World Trade Agenda Initiative: Produktdeckung der IT Vereinbarung Elemente World Trade Agenda Initiative: Mehrseitige Rahmenbedingungen für internationale Investititonen Elemente World Trade Agenda Initiative: multilaterale und sektorelle Verhandlungs-Herangehensweisen Elemente World Trade Agenda Initiative: geringere Handelsbarrieren für Umweltgüter/-dienstleistungen Elemente World Trade agenda Initiative: Kompatibilität von Handelsregelungen Elemente der World Trade Agenda Initiative: moderne Verhandlungs- Herangehensweisen Steuer, die Verwaltung am meisten belastet Legaler Steuerwettbewerb WTO Einigung über Handelserleichterung WTO Einigung über Vehandlungsweisen um multilateralen Welthandel zu liberalisieren
 3.240) 3.241) 3.242) 3.243) 3.243) 3.244) 3.245) 3.246) 3.247) 3.248) 3.249) 	sq_201304_3 sq_201304_4 sq_201304_5 sq_201304_6 sq_201304_7 sq_201304_8 sq_201307_1 sq_201307_2 sq_201310_1 sq_201310_2	World Trade Agenda initiative elements: product coverage of IT agreementWorld Trade Agenda initiative elements: multilat framework for internat. investmentWorld Trade Agenda initiative elements: multilat and sectoral negotiating approachesWorld Trade Agenda initiative elements: lower barriers for trade of environmental goods/servicesWorld Trade Agenda initiative elements: trade rules compatibility World Trade Agenda initiative elements: modern negotiating approachesWorld Trade Agenda initiative elements: modern negotiating elegal tax competitionWTO agreement on regotiating approaches to liberalize multilat. world tradeeffect of less expansionary US monetary policy on your: exchang	Elemente World Trade Agenda Initiative: Einigung Handelserleichterung Elemente World Trade Agenda Initiative: Produktdeckung der IT Vereinbarung Elemente World Trade Agenda Initiative: Mehrseitige Rahmenbedingungen für internationale Investitionen Elemente World Trade Agenda Initiative: multilaterale und sektorelle Verhandlungs-Herangehensweisen Elemente World Trade Agenda Initiative: geringere Handelsbarrieren für Umweltgüter/-dienstleistungen Elemente der World Trade Agenda Initiative: Kompatibilität von Handelsregelungen Elemente der World Trade Agenda Initiative: moderne Verhandlungs- Herangehensweisen Steuer, die Verwaltung am meisten belastet Legaler Steuerwettbewerb WTO Einigung über Handelserleichterung WTO Einigung über Vehandlungsweisen um multilateralen Welthandel zu liberalisieren Effekt von weniger expansiver US Geldpolitik auf Ihren: Wechselkurs pro US\$
 3.240) 3.241) 3.242) 3.243) 3.243) 3.244) 3.245) 3.246) 3.247) 3.248) 3.249) 3.250) 3.251) 	sq_201304_3 sq_201304_4 sq_201304_5 sq_201304_6 sq_201304_7 sq_201304_7 sq_201307_1 sq_201307_2 sq_201310_1 sq_201310_2 sq_201401_2	World Trade Agenda initiative elements: product coverage of IT agreementWorld Trade Agenda initiative elements: multilat framework for internat. investmentWorld Trade Agenda initiative elements: multilat and sectoral negotiating approachesWorld Trade Agenda initiative elements: lower barriers for trade of environmental goods/servicesWorld Trade Agenda initiative elements: lower barriers for trade of environmental goods/servicesWorld Trade Agenda initiative elements: trade rules compatibility World Trade Agenda initiative elements: modern negotiating approachestax most burdensome for administration legal tax competitionWTO agreement on trade facilitation WTO agreement on negotiating approaches to liberalize multilat. world tradeeffect of less expansionary US monetary policy on your: GDP effect of less expansionary US monetary policy on your: portfolio	Elemente World Trade Agenda Initiative: Einigung Handelserleichterung Elemente World Trade Agenda Initiative: Produktdeckung der IT Vereinbarung Elemente World Trade Agenda Initiative: Mehrseitige Rahmenbedingungen für internationale Investititonen Elemente World Trade Agenda Initiative: multilaterale und sektorelle Verhandlungs-Herangehensweisen Elemente World Trade Agenda Initiative: geringere Handelsbarrieren für Umweltgüter/-dienstleistungen Elemente World Trade agenda Initiative: Kompatibilität von Handelsregelungen Elemente der World Trade Agenda Initiative: moderne Verhandlungs- Herangehensweisen Steuer, die Verwaltung am meisten belastet Legaler Steuerwettbewerb WTO Einigung über Handelserleichterung WTO Einigung über Vehandlungsweisen um multilateralen Welthandel zu liberalisieren Effekt von weniger expansiver US Geldpolitik auf Ihren: Wechselkurs pro US\$
 3.240) 3.241) 3.242) 3.243) 3.243) 3.244) 3.245) 3.246) 3.247) 3.248) 3.249) 3.250) 3.251) 	sq_201304_3 sq_201304_4 sq_201304_5 sq_201304_6 sq_201304_7 sq_201304_7 sq_201307_1 sq_201307_2 sq_201310_1 sq_201310_2 sq_201401_1	World Trade Agenda initiative elements: product coverage of IT agreementWorld Trade Agenda initiative elements: multilat framework for internat. investmentWorld Trade Agenda initiative elements: multilat and sectoral negotiating approachesWorld Trade Agenda initiative elements: lower barriers for trade of environmental goods/servicesWorld Trade Agenda initiative elements: trade rules compatibility World Trade Agenda initiative elements: modern negotiating approachesWorld Trade Agenda initiative elements: modern negotiating effect of less expansionary US monetary policy on your: exchange rate per US\$effect of less expansionary US monetary policy on your: portfolio investments by foreigners	Elemente World Trade Agenda Initiative: Einigung Handelserleichterung Elemente World Trade Agenda Initiative: Produktdeckung der IT Vereinbarung Elemente World Trade Agenda Initiative: Mehrseitige Rahmenbedingungen für internationale Investitionen Elemente World Trade Agenda Initiative: multilaterale und sektorelle Verhandlungs-Herangehensweisen Elemente World Trade Agenda Initiative: geringere Handelsbarrieren für Umweltgüter/-dienstleistungen Elemente der World Trade Agenda Initiative: Kompatibilität von Handelsregelungen Elemente der World Trade Agenda Initiative: moderne Verhandlungs- Herangehensweisen Steuer, die Verwaltung am meisten belastet Legaler Steuerwettbewerb WTO Einigung über Handelserleichterung WTO Einigung über Vehandlungsweisen um multilateralen Welthandel zu liberalisieren Effekt von weniger expansiver US Geldpolitik auf Ihren: Wechselkurs pro US\$
3.240) 3.241) 3.242) 3.243) 3.244) 3.244) 3.245) 3.246) 3.247) 3.248) 3.248) 3.249) 3.250) 3.251) 3.251)	sq_201304_3 sq_201304_4 sq_201304_5 sq_201304_6 sq_201304_7 sq_201304_8 sq_201307_1 sq_201307_2 sq_201310_1 sq_201401_2 sq_201401_3	World Trade Agenda initiative elements: product coverage of IT agreementWorld Trade Agenda initiative elements: multilat framework for internat. investmentWorld Trade Agenda initiative elements: multilat and sectoral negotiating approachesWorld Trade Agenda initiative elements: lower barriers for trade of environmental goods/servicesWorld Trade Agenda initiative elements: trade rules compatibility World Trade Agenda initiative elements: trade rules compatibility World Trade Agenda initiative elements: modern negotiating approachestax most burdensome for administration legal tax competitionWTO agreement on trade facilitation WTO agreement on negotiating approaches to liberalize multilat. world tradeeffect of less expansionary US monetary policy on your: GDP effect of less expansionary US monetary policy on your: portfolio investments by foreigners effect of less expansionary US monetary policy on your: portfolio investments by foreigners effect of less expansionary US monetary policy on your: long-term	Elemente World Trade Agenda Initiative: Einigung Handelserleichterung Elemente World Trade Agenda Initiative: Produktdeckung der IT Vereinbarung Elemente World Trade Agenda Initiative: Mehrseitige Rahmenbedingungen für internationale Investititonen Elemente World Trade Agenda Initiative: multilaterale und sektorelle Verhandlungs-Herangehensweisen Elemente World Trade Agenda Initiative: geringere Handelsbarrieren für Umweltgüter/-dienstleistungen Elemente World Trade Agenda Initiative: Kompatibilität von Handelsregelungen Elemente der World Trade Agenda Initiative: moderne Verhandlungs- Herangehensweisen Steuer, die Verwaltung am meisten belastet Legaler Steuerwettbewerb WTO Einigung über Handelserleichterung WTO Einigung über Vehandlungsweisen um multilateralen Welthandel zu liberalisieren Effekt von weniger expansiver US Geldpolitik auf Ihren: Wechselkurs pro US\$
 3.240) 3.241) 3.242) 3.243) 3.243) 3.244) 3.245) 3.246) 3.247) 3.248) 3.249) 3.250) 3.251) 3.252) 3.253) 	sq_201304_3 sq_201304_4 sq_201304_5 sq_201304_6 sq_201304_7 sq_201304_7 sq_201307_1 sq_201307_2 sq_201310_1 sq_201310_2 sq_201401_2 sq_201401_3 sq_201401_4	World Trade Agenda initiative elements: product coverage of IT agreementWorld Trade Agenda initiative elements: multilat framework for internat. investmentWorld Trade Agenda initiative elements: multilat and sectoral negotiating approachesWorld Trade Agenda initiative elements: lower barriers for trade of environmental goods/servicesWorld Trade Agenda initiative elements: trade rules compatibility World Trade Agenda initiative elements: modern negotiating approachestax most burdensome for administration legal tax competition WTO agreement on trade facilitation WTO agreement on negotiating approaches to liberalize multilat. world trade effect of less expansionary US monetary policy on your: exchange rate per US\$effect of less expansionary US monetary policy on your: portfolio investments by foreigners effect of less expansionary US monetary policy on your: long-term interest rates	Elemente World Trade Agenda Initiative: Einigung Handelserleichterung Elemente World Trade Agenda Initiative: Produktdeckung der IT Vereinbarung Elemente World Trade Agenda Initiative: Mehrseitige Rahmenbedingungen für internationale Investititonen Elemente World Trade Agenda Initiative: multilaterale und sektorelle Verhandlungs-Herangehensweisen Elemente World Trade Agenda Initiative: geringere Handelsbarrieren für Umweltgüter/-dienstleistungen Elemente der World Trade Agenda Initiative: Kompatibilität von Handelsregelungen Elemente der World Trade Agenda Initiative: moderne Verhandlungs- Herangehensweisen Steuer, die Verwaltung am meisten belastet Legaler Steuerwettbewerb WTO Einigung über Handelserleichterung WTO Einigung über Vehandlungsweisen um multilateralen Welthandel zu liberalisieren Effekt von weniger expansiver US Geldpolitik auf Ihren: Wechselkurs pro US\$ Effekt von weniger expansiver US Geldpolitik auf Ihre: Portfolioinvestitionen von Ausländern
3.240) 3.241) 3.242) 3.243) 3.244) 3.244) 3.246) 3.247) 3.248) 3.248) 3.249) 3.249) 3.250) 3.251) 3.251) 3.252) 3.253) 3.253) 3.254)	sq_201304_3 sq_201304_4 sq_201304_5 sq_201304_6 sq_201304_7 sq_201304_8 sq_201307_1 sq_201307_2 sq_201310_1 sq_201310_2 sq_201401_1 sq_201401_3 sq_201401_4 sq_201404_1	World Trade Agenda initiative elements: product coverage of IT agreementWorld Trade Agenda initiative elements: multilat framework for internat. investmentWorld Trade Agenda initiative elements: multilat and sectoral negotiating approachesWorld Trade Agenda initiative elements: lower barriers for trade of environmental goods/servicesWorld Trade Agenda initiative elements: trade rules compatibility World Trade Agenda initiative elements: trade rules compatibility World Trade Agenda initiative elements: modern negotiating approaches tax most burdensome for administration legal tax competition WTO agreement on trade facilitation WTO agreement on negotiating approaches to liberalize multilat. world trade effect of less expansionary US monetary policy on your: GDP effect of less expansionary US monetary policy on your: portfolio investments by foreigners effect of less expansionary US monetary policy on your: portfolio investments by foreigners effect of less expansionary US monetary policy on your: portfolio investments by foreigners effect of less expansionary US monetary policy on your: portfolio investments by foreigners effect of less expansionary US monetary policy on your: long-term interest rates bond purchases: combat deflationary spirals	Elemente World Trade Agenda Initiative: Einigung Handelserleichterung Elemente World Trade Agenda Initiative: Produktdeckung der IT Vereinbarung Elemente World Trade Agenda Initiative: Mehrseitige Rahmenbedingungen für internationale Investititonen Elemente World Trade Agenda Initiative: multilaterale und sektorelle Verhandlungs-Herangehensweisen Elemente World Trade Agenda Initiative: geringere Handelsbarrieren für Umweltgüter/-dienstleistungen Elemente der World Trade Agenda Initiative: Mompatibilität von Handelsregelungen Elemente der World Trade Agenda Initiative: moderne Verhandlungs- Herangehensweisen Steuer, die Verwaltung am meisten belastet Legaler Steuerwettbewerb WTO Einigung über Handelserleichterung WTO Einigung über Vehandlungsweisen um multilateralen Welthandel zu liberalisieren Effekt von weniger expansiver US Geldpolitik auf Ihren: Wechselkurs pro US\$ Effekt von weniger expansiver US Geldpolitik auf Ihre: Portfolioinvestitionen von Ausländern Effekt von weniger expansiver US Geldpolitik auf Ihre: langfristigen Zinsen Effekt von weniger expansiver US Geldpolitik auf Ihre: langfristigen Zinsen
3.240) 3.241) 3.242) 3.243) 3.243) 3.244) 3.246) 3.247) 3.248) 3.249) 3.249) 3.249) 3.250) 3.251) 3.251) 3.252) 3.253) 3.254) 3.255)	sq_201304_3 sq_201304_4 sq_201304_5 sq_201304_6 sq_201304_7 sq_201307_1 sq_201307_2 sq_201310_1 sq_201310_2 sq_201401_2 sq_201401_3 sq_201401_4 sq_201404_1 sq_201404_1	World Trade Agenda initiative elements: product coverage of IT agreementWorld Trade Agenda initiative elements: multilat framework for internat. investmentWorld Trade Agenda initiative elements: multilat and sectoral negotiating approachesWorld Trade Agenda initiative elements: lower barriers for trade of environmental goods/servicesWorld Trade Agenda initiative elements: lower barriers for trade of environmental goods/servicesWorld Trade Agenda initiative elements: trade rules compatibility World Trade Agenda initiative elements: modern negotiating approaches tax most burdensome for administration legal tax competition WTO agreement on trade facilitation WTO agreement on negotiating approaches to liberalize multilat. world tradeeffect of less expansionary US monetary policy on your: GDP effect of less expansionary US monetary policy on your: exchange rate per US\$effect of less expansionary US monetary policy on your: portfolio investments by foreigners effect of less expansionary US monetary policy on your: long-term interest rates bond purchases: combat deflationary spirals bond purchases: lead to high mid-term inflation	Elemente World Trade Agenda Initiative: Einigung Handelserleichterung Elemente World Trade Agenda Initiative: Produktdeckung der IT Vereinbarung Elemente World Trade Agenda Initiative: Mehrseitige Rahmenbedingungen für internationale Investititonen Elemente World Trade Agenda Initiative: multilaterale und sektorelle Verhandlungs-Herangehensweisen Elemente World Trade Agenda Initiative: geringere Handelsbarrieren für Umweltgüter/-dienstleistungen Elemente World Trade agenda Initiative: Kompatibilität von Handelsregelungen Elemente World Trade Agenda Initiative: Mohrseitige Rahmenbedingungen für Umweltgüter/-dienstleistungen Elemente der World Trade Agenda Initiative: Mohrseitik von Handelsregelungen Elemente der World Trade Agenda Initiative: moderne Verhandlungs- Herangehensweisen Steuer, die Verwaltung am meisten belastet Legaler Steuerwettbewerb WTO Einigung über Handelserleichterung WTO Einigung über Vehandlungsweisen um multilateralen Welthandel zu liberalisieren Effekt von weniger expansiver US Geldpolitik auf Ihre: BP Effekt von weniger expansiver US Geldpolitik auf Ihre: Portfolioinvestitionen von Ausländern Effekt von weniger expansiver US Geldpolitik auf Ihre: langfristigen Zinsen Bondkäufe: Bekämpfen Deflationsspiralen Bondkäufe: führen zu hoher mittelfristiger Inflation
3.240) 3.241) 3.242) 3.243) 3.244) 3.244) 3.246) 3.247) 3.248) 3.247) 3.248) 3.249) 3.249) 3.250) 3.251) 3.252) 3.253) 3.254) 3.255) 3.256)	sq_201304_3 sq_201304_4 sq_201304_5 sq_201304_6 sq_201304_7 sq_201307_1 sq_201307_2 sq_201310_1 sq_201310_2 sq_201401_1 sq_201401_2 sq_201401_3 sq_201401_4 sq_201404_1 sq_201404_3	World Trade Agenda initiative elements: product coverage of IT agreementWorld Trade Agenda initiative elements: multilat framework for internat. investmentWorld Trade Agenda initiative elements: multilat and sectoral negotiating approachesWorld Trade Agenda initiative elements: lower barriers for trade of environmental goods/servicesWorld Trade Agenda initiative elements: trade rules compatibility World Trade Agenda initiative elements: trade rules compatibility World Trade Agenda initiative elements: modern negotiating approaches tax most burdensome for administration legal tax competition WTO agreement on trade facilitation WTO agreement on negotiating approaches to liberalize multilat. world tradeeffect of less expansionary US monetary policy on your: exchange rate per US\$effect of less expansionary US monetary policy on your: portfolio investments by foreigners effect of less expansionary US monetary policy on your: long-term interest rates bond purchases: combat deflationary spirals bond purchases: reduce funding costs	Elemente World Trade Agenda Initiative: Einigung Handelserleichterung Elemente World Trade Agenda Initiative: Produktdeckung der IT Vereinbarung Elemente World Trade Agenda Initiative: Mehrseitige Rahmenbedingungen für internationale Investititonen Elemente World Trade Agenda Initiative: multilaterale und sektorelle Verhandlungs-Herangehensweisen Elemente World Trade Agenda Initiative: geringere Handelsbarrieren für Umweltgüter/-dienstleistungen Elemente der World Trade Agenda Initiative: Mompatibilität von Handelsregelungen Elemente der World Trade Agenda Initiative: moderne Verhandlungs- Herangehensweisen Steuer, die Verwaltung am meisten belastet Legaler Steuerwettbewerb WTO Einigung über Handelserleichterung WTO Einigung über Vehandlungsweisen um multilateralen Welthandel zu liberalisieren Effekt von weniger expansiver US Geldpolitik auf Ihren: Wechselkurs pro US\$ Effekt von weniger expansiver US Geldpolitik auf Ihre: Portfolioinvestitionen von Ausländern Effekt von weniger expansiver US Geldpolitik auf Ihre: langfristigen Zinsen Effekt von weniger expansiver US Geldpolitik auf Ihre: langfristigen Zinsen
3.240) 3.241) 3.242) 3.243) 3.243) 3.244) 3.246) 3.247) 3.248) 3.249) 3.249) 3.249) 3.250) 3.251) 3.251) 3.252) 3.253) 3.254) 3.255)	sq_201304_3 sq_201304_4 sq_201304_5 sq_201304_6 sq_201304_7 sq_201304_7 sq_201307_1 sq_201307_2 sq_201310_1 sq_201310_2 sq_201401_2 sq_201401_3 sq_201401_3 sq_201404_1 sq_201404_1 sq_201404_1 sq_201404_3 sq_201404_3 sq_201404_4	World Trade Agenda initiative elements: product coverage of IT agreementWorld Trade Agenda initiative elements: multilat framework for internat. investmentWorld Trade Agenda initiative elements: multilat and sectoral negotiating approachesWorld Trade Agenda initiative elements: lower barriers for trade of environmental goods/servicesWorld Trade Agenda initiative elements: lower barriers for trade of environmental goods/servicesWorld Trade Agenda initiative elements: trade rules compatibility World Trade Agenda initiative elements: modern negotiating approaches tax most burdensome for administration legal tax competition WTO agreement on trade facilitation WTO agreement on negotiating approaches to liberalize multilat. world tradeeffect of less expansionary US monetary policy on your: GDP effect of less expansionary US monetary policy on your: exchange rate per US\$effect of less expansionary US monetary policy on your: portfolio investments by foreigners effect of less expansionary US monetary policy on your: long-term interest rates bond purchases: combat deflationary spirals bond purchases: lead to high mid-term inflation	Elemente World Trade Agenda Initiative: Einigung Handelserleichterung Elemente World Trade Agenda Initiative: Produktdeckung der IT Vereinbarung Elemente World Trade Agenda Initiative: Mehrseitige Rahmenbedingungen für internationale Investititonen Elemente World Trade Agenda Initiative: multilaterale und sektorelle Verhandlungs-Herangehensweisen Elemente World Trade Agenda Initiative: geringere Handelsbarrieren für Umweltgüter/-dienstleistungen Elemente World Trade agenda Initiative: Kompatibilität von Handelsregelungen Elemente World Trade Agenda Initiative: Mohrseitige Rahmenbedingungen für Umweltgüter/-dienstleistungen Elemente der World Trade Agenda Initiative: Mohrseitik von Handelsregelungen Elemente der World Trade Agenda Initiative: moderne Verhandlungs- Herangehensweisen Steuer, die Verwaltung am meisten belastet Legaler Steuerwettbewerb WTO Einigung über Handelserleichterung WTO Einigung über Vehandlungsweisen um multilateralen Welthandel zu liberalisieren Effekt von weniger expansiver US Geldpolitik auf Ihre: BP Effekt von weniger expansiver US Geldpolitik auf Ihre: Portfolioinvestitionen von Ausländern Effekt von weniger expansiver US Geldpolitik auf Ihre: langfristigen Zinsen Bondkäufe: Bekämpfen Deflationsspiralen Bondkäufe: führen zu hoher mittelfristiger Inflation
3.240) 3.241) 3.242) 3.243) 3.244) 3.245) 3.246) 3.247) 3.248) 3.249) 3.249) 3.249) 3.249) 3.249) 3.250) 3.251) 3.252) 3.253) 3.254) 3.255) 3.256) 3.257) 3.258)	sq_201304_3 sq_201304_4 sq_201304_5 sq_201304_6 sq_201304_7 sq_201307_1 sq_201307_2 sq_201307_2 sq_201310_1 sq_201401_2 sq_201401_3 sq_201401_3 sq_201404_1 sq_201404_1 sq_201404_3 sq_201404_3 sq_201404_5	World Trade Agenda initiative elements: product coverage of IT agreementWorld Trade Agenda initiative elements: multilat framework for internat. investmentWorld Trade Agenda initiative elements: multilat and sectoral negotiating approachesWorld Trade Agenda initiative elements: lower barriers for trade of environmental goods/servicesWorld Trade Agenda initiative elements: trade rules compatibility World Trade Agenda initiative elements: trade rules compatibility World Trade Agenda initiative elements: modern negotiating approaches tax most burdensome for administration legal tax competition WTO agreement on trade facilitation WTO agreement on negotiating approaches to liberalize multilat. world tradeeffect of less expansionary US monetary policy on your: exchange rate per US\$effect of less expansionary US monetary policy on your: portfolio investments by foreigners effect of less expansionary US monetary policy on your: long-term interest rates bond purchases: combat deflationary spirals bond purchases: reduce funding costs	Elemente World Trade Agenda Initiative: Einigung Handelserleichterung Elemente World Trade Agenda Initiative: Produktdeckung der IT Vereinbarung Elemente World Trade Agenda Initiative: Mehrseitige Rahmenbedingungen für internationale Investititonen Elemente World Trade Agenda Initiative: multilaterale und sektorelle Verhandlungs-Herangehensweisen Elemente World Trade Agenda Initiative: geringere Handelsbarrieren für Umweltgüter/-dienstleistungen Elemente World Trade Agenda Initiative: Kompatibilität von Handelsregelungen Elemente World Trade Agenda Initiative: Mohrseitige Nahmenbedingungen für Umweltgüter/-dienstleistungen Elemente der World Trade Agenda Initiative: moderne Verhandlungs- Herangehensweisen Steuer, die Verwaltung am meisten belastet Legaler Steuerwettbewerb WTO Einigung über Handelserleichterung WTO Einigung über Vehandlungsweisen um multilateralen Welthandel zu Iiberalisieren Effekt von weniger expansiver US Geldpolitik auf Ihre: Ingfristigen Zinsen Effekt von weniger expansiver US Geldpolitik auf Ihre: Portfolioinvestitionen von Ausländern Effekt von weniger expansiver US Geldpolitik auf Ihre: langfristigen Zinsen Bondkäufe: Bekämpfen Deflationsspiralen Bondkäufe: reduzieren Finanzierungskosten
3.240) 3.241) 3.242) 3.243) 3.244) 3.245) 3.246) 3.247) 3.248) 3.249) 3.249) 3.249) 3.249) 3.250) 3.251) 3.252) 3.253) 3.254) 3.255) 3.256) 3.257) 3.258)	sq_201304_3 sq_201304_4 sq_201304_5 sq_201304_6 sq_201304_7 sq_201304_7 sq_201307_1 sq_201307_2 sq_201310_1 sq_201310_2 sq_201401_2 sq_201401_3 sq_201401_3 sq_201404_1 sq_201404_1 sq_201404_1 sq_201404_3 sq_201404_3 sq_201404_4	World Trade Agenda initiative elements: product coverage of IT agreementWorld Trade Agenda initiative elements: multilat framework for internat. investmentWorld Trade Agenda initiative elements: multilat and sectoral negotiating approachesWorld Trade Agenda initiative elements: lower barriers for trade of environmental goods/servicesWorld Trade Agenda initiative elements: lower barriers for trade of environmental goods/servicesWorld Trade Agenda initiative elements: trade rules compatibility World Trade Agenda initiative elements: modern negotiating approaches tax most burdensome for administration legal tax competition WTO agreement on trade facilitation WTO agreement on negotiating approaches to liberalize multilat. world tradeeffect of less expansionary US monetary policy on your: GDP effect of less expansionary US monetary policy on your: portfolio investments by foreignerseffect of less expansionary US monetary policy on your: long-term interest ratesbond purchases: combat deflationary spirals bond purchases: reduce funding costs bond purchases: reduce funding costs bond purchases: reduce mid-term fiscal discipline	Elemente World Trade Agenda Initiative: Einigung Handelserleichterung Elemente World Trade Agenda Initiative: Produktdeckung der IT Vereinbarung Elemente World Trade Agenda Initiative: Mehrseitige Rahmenbedingungen für internationale Investititonen Elemente World Trade Agenda Initiative: multilaterale und sektorelle Verhandlungs-Herangehensweisen Elemente World Trade Agenda Initiative: geringere Handelsbarrieren für Umweltgüter/-dienstleistungen Elemente der World Trade Agenda Initiative: moderne Verhandlungs- Herangehensweisen Elemente der World Trade Agenda Initiative: moderne Verhandlungs- Herangehensweisen Steuer, die Verwaltung am meisten belastet Legaler Steuerwettbewerb WTO Einigung über Handelserleichterung WTO Einigung über Vehandlungsweisen um multilateralen Welthandel zu liberalisieren Effekt von weniger expansiver US Geldpolitik auf Ihre: Portfolioinvestitionen von Ausländern Effekt von weniger expansiver US Geldpolitik auf Ihre: Portfolioinvestitionen von Ausländern Endekäufe: Bekämpfen Deflationsspiralen Bondkäufe: reduzieren Finanzierungskosten Bondkäufe: reduzieren Finanzierungskosten
3.240) 3.241) 3.242) 3.243) 3.244) 3.245) 3.246) 3.247) 3.248) 3.249) 3.249) 3.249) 3.249) 3.249) 3.250) 3.251) 3.252) 3.253) 3.255) 3.256) 3.257) 3.258) 3.259)	sq_201304_3 sq_201304_4 sq_201304_5 sq_201304_6 sq_201304_7 sq_201307_1 sq_201307_2 sq_201310_1 sq_201310_2 sq_201401_2 sq_201401_3 sq_201401_3 sq_201404_1 sq_201404_1 sq_201404_1 sq_201404_5 sq_201404_5 sq_201404_6	World Trade Agenda initiative elements: product coverage of IT agreement World Trade Agenda initiative elements: multilat framework for internat. investment World Trade Agenda initiative elements: multilat and sectoral negotiating approaches World Trade Agenda initiative elements: lower barriers for trade of environmental goods/services World Trade Agenda initiative elements: trade rules compatibility World Trade Agenda initiative elements: modern negotiating approaches tax most burdensome for administration legal tax competition WTO agreement on trade facilitation WTO agreement on negotiating approaches to liberalize multilat. world trade effect of less expansionary US monetary policy on your: GDP effect of less expansionary US monetary policy on your: portfolio investments by foreigners effect of less expansionary US monetary policy on your: portfolio investments by foreigners effect of less expansionary US monetary policy on your: long-term interest rates bond purchases: combat deflationary spirals bond purchases: reduce funding costs bond purchases: reduce funding costs bond purchases: allow time for structura	Elemente World Trade Agenda Initiative: Einigung Handelserleichterung Elemente World Trade Agenda Initiative: Produktdeckung der IT Vereinbarung Elemente World Trade Agenda Initiative: Mehrseitige Rahmenbedingungen für internationale Investititonen Elemente World Trade Agenda Initiative: multilaterale und sektorelle Verhandlungs-Herangehensweisen Elemente World Trade Agenda Initiative: geringere Handelsbarrieren für Umweltgüter/-dienstleistungen Elemente World Trade Agenda Initiative: Kompatibilität von Handelsregelungen Elemente der World Trade Agenda Initiative: moderne Verhandlungs-Herangehensweisen Steuer, die Verwaltung am meisten belastet Legaler Steuerwettbewerb WTO Einigung über Handelserleichterung WTO Einigung über Vehandlungsweisen um multilateralen Welthandel zu liberalisieren Effekt von weniger expansiver US Geldpolitik auf Ihre: BIP Effekt von weniger expansiver US Geldpolitik auf Ihre: Portfolioinvestitionen von Ausländern Effekt von weniger expansiver US Geldpolitik auf Ihre: Iangfristigen Zinsen Bondkäufe: Bekämpfen Deflationsspiralen Bondkäufe: reduzieren Finanzierungskosten Bondkäufe: reduzieren die mittelfristige Fiskaldisziplin Bondkäufe: reduzieren die mittelfristige Fiskaldisziplin Bondkäufe: reduzieren die mittelfristige Fiskaldisziplin
3.240) 3.241) 3.242) 3.243) 3.244) 3.245) 3.246) 3.247) 3.248) 3.249) 3.249) 3.249) 3.249) 3.249) 3.249) 3.249) 3.250) 3.251) 3.252) 3.253) 3.255) 3.256) 3.257) 3.258) 3.259)	sq_201304_3 sq_201304_4 sq_201304_5 sq_201304_6 sq_201304_7 sq_201307_1 sq_201307_2 sq_201307_2 sq_201310_1 sq_201401_2 sq_201401_3 sq_201401_3 sq_201404_1 sq_201404_1 sq_201404_3 sq_201404_3 sq_201404_5	World Trade Agenda initiative elements: product coverage of IT agreementWorld Trade Agenda initiative elements: multilat framework for internat. investmentWorld Trade Agenda initiative elements: multilat and sectoral negotiating approachesWorld Trade Agenda initiative elements: lower barriers for trade of environmental goods/servicesWorld Trade Agenda initiative elements: lower barriers for trade of environmental goods/servicesWorld Trade Agenda initiative elements: trade rules compatibility World Trade Agenda initiative elements: modern negotiating approachestax most burdensome for administration legal tax competition WTO agreement on trade facilitation WTO agreement on negotiating approaches to liberalize multilat. world tradeeffect of less expansionary US monetary policy on your: GDP effect of less expansionary US monetary policy on your: portfolio investments by foreignerseffect of less expansionary US monetary policy on your: long-term interest ratesbond purchases: combat deflationary spirals bond purchases: reduce funding costs bond purchases: reduce funding costs bond purchases: allow time for structural reforms	Elemente World Trade Agenda Initiative: Einigung Handelserleichterung Elemente World Trade Agenda Initiative: Produktdeckung der IT Vereinbarung Elemente World Trade Agenda Initiative: Mehrseitige Rahmenbedingungen für internationale Investititonen Elemente World Trade Agenda Initiative: multilaterale und sektorelle Verhandlungs-Herangehensweisen Elemente World Trade Agenda Initiative: geringere Handelsbarrieren für Umweltgüter/-dienstleistungen Elemente der World Trade Agenda Initiative: Kompatibilität von Handelsregelungen Elemente der World Trade Agenda Initiative: moderne Verhandlungs- Herangehensweisen Steuer, die Verwaltung am meisten belastet Legaler Steuerwettbewerb WTO Einigung über Handelserleichterung WTO Einigung über Vehandlungsweisen um multilateralen Welthandel zu liberalisieren Effekt von weniger expansiver US Geldpolitik auf Ihre: BIP Effekt von weniger expansiver US Geldpolitik auf Ihre: Portfolioinvestitionen von Ausländern Effekt von weniger expansiver US Geldpolitik auf Ihre: Iangfristigen Zinsen Bondkäufe: Bekämpfen Deflationsspiralen Bondkäufe: reduzieren Finanzierungskosten Bondkäufe: reduzieren die mittelfristige Fiskaldisziplin Bondkäufe: reduzieren die mittelfristige Fiskaldisziplin
3.240) 3.241) 3.242) 3.243) 3.244) 3.245) 3.246) 3.247) 3.248) 3.249) 3.249) 3.249) 3.249) 3.249) 3.249) 3.249) 3.250) 3.251) 3.252) 3.253) 3.255) 3.256) 3.257) 3.258) 3.259)	sq_201304_3 sq_201304_4 sq_201304_5 sq_201304_6 sq_201304_7 sq_201307_1 sq_201307_2 sq_201310_1 sq_201310_2 sq_201401_2 sq_201401_3 sq_201401_3 sq_201404_1 sq_201404_1 sq_201404_1 sq_201404_5 sq_201404_5 sq_201404_6	World Trade Agenda initiative elements: product coverage of IT agreement World Trade Agenda initiative elements: multilat framework for internat. investment World Trade Agenda initiative elements: multilat and sectoral negotiating approaches World Trade Agenda initiative elements: lower barriers for trade of environmental goods/services World Trade Agenda initiative elements: trade rules compatibility World Trade Agenda initiative elements: modern negotiating approaches tax most burdensome for administration legal tax competition WTO agreement on trade facilitation WTO agreement on negotiating approaches to liberalize multilat. world trade effect of less expansionary US monetary policy on your: GDP effect of less expansionary US monetary policy on your: portfolio investments by foreigners effect of less expansionary US monetary policy on your: portfolio investments by foreigners effect of less expansionary US monetary policy on your: long-term interest rates bond purchases: combat deflationary spirals bond purchases: reduce funding costs bond purchases: reduce funding costs bond purchases: allow time for structura	Elemente World Trade Agenda Initiative: Einigung Handelserleichterung Elemente World Trade Agenda Initiative: Produktdeckung der IT Vereinbarung Elemente World Trade Agenda Initiative: Mehrseitige Rahmenbedingungen für internationale Investititonen Elemente World Trade Agenda Initiative: multilaterale und sektorelle Verhandlungs-Herangehensweisen Elemente World Trade Agenda Initiative: geringere Handelsbarrieren für Umweltgüter/-dienstleistungen Elemente World Trade Agenda Initiative: Kompatibilität von Handelsregelungen Elemente der World Trade Agenda Initiative: moderne Verhandlungs-Herangehensweisen Steuer, die Verwaltung am meisten belastet Legaler Steuerwettbewerb WTO Einigung über Handelserleichterung WTO Einigung über Vehandlungsweisen um multilateralen Welthandel zu liberalisieren Effekt von weniger expansiver US Geldpolitik auf Ihre: BIP Effekt von weniger expansiver US Geldpolitik auf Ihre: Portfolioinvestitionen von Ausländern Effekt von weniger expansiver US Geldpolitik auf Ihre: Iangfristigen Zinsen Bondkäufe: Bekämpfen Deflationsspiralen Bondkäufe: reduzieren Finanzierungskosten Bondkäufe: reduzieren die mittelfristige Fiskaldisziplin Bondkäufe: reduzieren die mittelfristige Fiskaldisziplin Bondkäufe: reduzieren die mittelfristige Fiskaldisziplin
3.240) 3.241) 3.242) 3.243) 3.244) 3.245) 3.246) 3.247) 3.248) 3.247) 3.248) 3.247) 3.248) 3.250) 3.250) 3.251) 3.252) 3.253) 3.254) 3.255) 3.256) 3.255) 3.256) 3.257) 3.258) 3.259)	sq_201304_3 sq_201304_4 sq_201304_5 sq_201304_6 sq_201304_7 sq_201307_1 sq_201307_2 sq_201310_2 sq_201310_2 sq_201401_1 sq_201401_3 sq_201401_3 sq_201404_1 sq_201404_1 sq_201404_1 sq_201404_3 sq_201404_3 sq_201404_5 sq_201404_5 sq_201404_7	World Trade Agenda initiative elements: product coverage of IT agreement World Trade Agenda initiative elements: multilat framework for internat. investment World Trade Agenda initiative elements: multilat and sectoral negotiating approaches World Trade Agenda initiative elements: lower barriers for trade of environmental goods/services World Trade Agenda initiative elements: trade rules compatibility World Trade Agenda initiative elements: modern negotiating approaches tax most burdensome for administration legal tax competition WTO agreement on trade facilitation WTO agreement on negotiating approaches to liberalize multilat. world trade effect of less expansionary US monetary policy on your: GDP effect of less expansionary US monetary policy on your: portfolio investments by foreigners effect of less expansionary US monetary policy on your: long-term interest rates bond purchases: combat deflationary spirals bond purchases: reduce funding costs bond purchases: allow time for structural reforms bond purchases: allow time for structural reforms bond purchases: lead to loss of central bank independence bond purcha	Elemente World Trade Agenda Initiative: Einigung Handelserleichterung Elemente World Trade Agenda Initiative: Produktdeckung der IT Vereinbarung Elemente World Trade Agenda Initiative: Mehrseitige Rahmenbedingungen für internationale Investititonen Elemente World Trade Agenda Initiative: multilaterale und sektorelle Verhandlungs-Herangehensweisen Elemente World Trade Agenda Initiative: geringere Handelsbarrieren für Umweltgüter/-dienstleistungen Elemente der World Trade Agenda Initiative: Kompatibilität von Handelsregelungen Elemente der World Trade Agenda Initiative: moderne Verhandlungs- Herangehensweisen Steuer, die Verwaltung am meisten belastet Legaler Steuerwettbewerb WTO Einigung über Handelserleichterung WTO Einigung über Vehandlungsweisen um multilateralen Welthandel zu liberalisieren Effekt von weniger expansiver US Geldpolitik auf Ihre: Wechselkurs pro US\$ Effekt von weniger expansiver US Geldpolitik auf Ihre: Portfolioinvestitionen von Ausländern Effekt von weniger expansiver US Geldpolitik auf Ihre: langfristigen Zinsen Bondkäufe: Bekämpfen Deflationsspiralen Bondkäufe: reduzieren Finanzierungskosten Bondkäufe: reduzieren Gemmen Bondkäufe: reduzieren Finanzierungskosten Bondkäufe: reduzieren für strukturelle Reformen Bondkäufe: führen zu Verlust von der Unabhängigkeit von Zentralbanken

3.264) 3.265)			
3.265)	sq_201407_2	effect of Russian-Ukrainian conflict: exports	Einfluss des Russland-Ukraine Konflikts: Exporte
	sq_201407_3	effect of Russian-Ukrainian conflict: imports	Einfluss des Russland-Ukraine Konflikts: Importe
,			
3.266)	sq_201407_4	effect of Russian-Ukrainian conflict: foreign direct investment	Einfluss des Russland-Ukraine Konflikts: Ausländische Direktinvestititonen
3.267)	sq_201407_5	effect of Russian-Ukrainian conflict: financial markets	Finfluss des Dussland Ukraine Kenflikter Finanzmärkte
-	·— —		Einfluss des Russland-Ukraine Konflikts: Finanzmärkte
3.268)	sq_201407_6	effect of Russian-Ukrainian conflict: energy prices	Einfluss des Russland-Ukraine Konflikts: Energiepreise
3.269)	sq_201407_7	effect of Russian-Ukrainian conflict: energy supplies	einfluss des Russland-Ukraine Konflikts: Energieversorgung
3.270)	sq_201407_8	effect of Russian-Ukrainian conflict: political stability	Einfluss des Russland-Ukraine Konflikts: Politische Stabilität
		viele france. Duccional Ultrainian conflicte francian trada valationa	Bicikan das Bussland Ukraina Kanflikts, ainfriaranda Handalshaziahungan
3.271)	sq_201407_9	risk from Russian-Ukrainian conflict: freezing trade relations	Risiken des Russland-Ukraine Konflikts: einfrierende Handelsbeziehungen
3.272)	sq_201407_10	risk from Russian-Ukrainian conflict: rising energy prices	Risiken des Russland-Ukraine Konflikts: Steigende Energiepreise
3.273)	sq_201407_11	risk from Russian-Ukrainian conflict: threat to energy supplies	Risiken des russland-Ukraine Konflikts: Bedrohung für Energieversorgung
,			
3.274)	sq_201407_12	risk from Russian-Ukrainian conflict: financial market contagion	Risiken des Russland-Ukraine Konflikts: Ansteckung des Finanzmarktes
3.275)	sq_201407_13	-	Disilian dae Duasland I Ilumine Kanfliliter Militärische Felseletion
5.275)	34_201407_13	risk from Russian-Ukrainian conflict: military escalation	Risiken des Russland-Ukraine Konflikts: Militärische Eskalation
3.276)	sq_201410_1	TTIP: influences demand for final goods exports to EU & US	TTIP: Beeinflusst Nachfrage nach Fertigwaren-Exporten in die EU und US
5.2707	54_201110_1		
3.277)	sq_201410_2	TTIP: influences demand for intermediate goods exports to EU & US	TTIP: Beeinflusst Nachfrage nach Zwischenprodukt-Exporten in die EU und US
-			
3.278)	sq_201410_3	TTIP: influences overall worldwide exports	TTIP: Beeinflusst gesamte weltweite Exporte
3.279)	sq_201501_1	bank asset quality reviews in the past 5 years	Bankenvermögen Qualitätstest in den letzten 5 Jahren
3.280)	sq_201501_2	bank stress test in the past 5 years	Banken Stresstest in den letzten 5 Jahren
		increased transparency and investor confidence due to asset quality	Erhöhte Transparenz und Investorenzuversicht durch Vermögens-
3.281)	sq_201501_3	review/stress test	Qualitätstest/Stresstests
3.282)	sq_201504_1	oil price by the end of 2015	Ölpreis Ende 2015
, 3.283)	sq_201504_2	effect of oil price decline on real GDP growth	Effekt von sinkenden Ölpreisen auf reales BIP Wachstum
5.2007			
3.284)	sq_201504_3	effect of oil price decline on real GDP growth in percentage points	Effekt von sinkenden Ölpreisen auf reales BIP Wachstum in Prozentpunkten
3.285)	sq_201504_5		Effekt von einkonden Ölgerigen auf die Inflationerate
3.285)	Sq_201304_4	effect of oil price decline on inflation rate	Effekt von sinkenden Ölpreisen auf die Inflationsrate
2 200	ca 201504 5		Effekt von sinkenden Ölpreisen auf die Inflationsrate in Prozentpunkten
3.286)	sq_201504_5	effect of oil price decline on inflation rate in percentage points	
		Greece and the Eurozone: Greece should exit (earlier assessment)	Griechenland und die Eurozone: Griechenland sollte austreten (frühere
3.287)	sq_201510_1		Einschätzung)
3.288)	sq_201510_2	Greece and the Eurozone: Greece should exit	Griechenland und die Eurozone: Griechenland sollte austreten
3.289)	sq_201510_3	Greece and the Eurozone: IMF should provide credit	Griechenland und die Eurozone: IWF sollte Kredite bereitstellen
3.290)	sq_201510_4	Greece and the Eurozone: economic reform programs	Griechenland und die Eurozone: Wirtschaftsreformprogramme
3.291)	sq_201601_1	terrorism affects the world economy	Einfluss von Terrorismus auf die Weltwirtschaft
3.292)	sq_201601_2	terrorism affects your country	Einfluss von Terrorismus auf eigenes Land
3.292)	sq_201604_1	exp. Immigration policies wrt high skill	Erwartete Immigrationspolitik bezüglich high skill
0.2027	09_ _ 01001	cxp. Initingration policies withing iskin	
	am 201004 2		
3.294)	sq_201604_2	exp. Immigration policies wrt low skill	Erwartete Immigrationspolitik bezüglich low skill
3.294) 3.295)	sq_201604_2 sq_201604_3	exp. Immigration policies wrt low skill exp. Immigration policies wrt refugees	
3.295)	sq_201604_3		Erwartete Immigrationspolitik bezüglich low skill Erwartete Immigrationspolitik bezüglich Flüchtlingen
3.295) 3.296)	sq_201604_3 sq_201604_4	exp. Immigration policies wrt refugees exp. Immigration policies wrt family members	Erwartete Immigrationspolitik bezüglich low skill Erwartete Immigrationspolitik bezüglich Flüchtlingen Erwartete Immigrationspolitik bezüglich Familientmitgliedern
3.295) 3.296) 3.297)	sq_201604_3 sq_201604_4 sq_201604_5	exp. Immigration policies wrt refugees exp. Immigration policies wrt family members suggested immigration policies wrt high skill	Erwartete Immigrationspolitik bezüglich low skill Erwartete Immigrationspolitik bezüglich Flüchtlingen Erwartete Immigrationspolitik bezüglich Familientmitgliedern Empfohlene Immigrationspolitik bzgl high skill
3.295) 3.296) 3.297) 3.298)	sq_201604_3 sq_201604_4 sq_201604_5 sq_201604_6	exp. Immigration policies wrt refugees exp. Immigration policies wrt family members suggested immigration policies wrt high skill suggested immigration policies wrt low skill	Erwartete Immigrationspolitik bezüglich Iow skill Erwartete Immigrationspolitik bezüglich Flüchtlingen Erwartete Immigrationspolitik bezüglich Familientmitgliedern Empfohlene Immigrationspolitik bzgl high skill Empfohlene Immigrationspolitik bzgl Iow skill
3.295) 3.296) 3.297) 3.298) 3.299)	sq_201604_3 sq_201604_4 sq_201604_5 sq_201604_6 sq_201604_7	exp. Immigration policies wrt refugees exp. Immigration policies wrt family members suggested immigration policies wrt high skill suggested immigration policies wrt low skill suggested immigration policies wrt refugees	 Erwartete Immigrationspolitik bezüglich low skill Erwartete Immigrationspolitik bezüglich Flüchtlingen Erwartete Immigrationspolitik bezüglich Familientmitgliedern Empfohlene Immigrationspolitik bzgl high skill Empfohlene Immigrationspolitik bzgl low skill Empfohlene Immigrationspolitik bzgl Flüchtlingen
3.295) 3.296) 3.297) 3.298) 3.299) 3.300)	sq_201604_3 sq_201604_4 sq_201604_5 sq_201604_6 sq_201604_7 sq_201604_8	exp. Immigration policies wrt refugees exp. Immigration policies wrt family members suggested immigration policies wrt high skill suggested immigration policies wrt low skill suggested immigration policies wrt refugees suggested immigration policies wrt family members	 Erwartete Immigrationspolitik bezüglich Iow skill Erwartete Immigrationspolitik bezüglich Flüchtlingen Erwartete Immigrationspolitik bezüglich Familientmitgliedern Empfohlene Immigrationspolitik bzgl high skill Empfohlene Immigrationspolitik bzgl Iow skill Empfohlene Immigrationspolitik bzgl Flüchtlingen Empfohlene Immigrationspolitik bzgl Flüchtlingen
3.295) 3.296) 3.297) 3.298) 3.299) 3.300) 3.301)	sq_201604_3 sq_201604_4 sq_201604_5 sq_201604_6 sq_201604_7 sq_201604_8 sq_201604_9	exp. Immigration policies wrt refugees exp. Immigration policies wrt family members suggested immigration policies wrt high skill suggested immigration policies wrt low skill suggested immigration policies wrt refugees suggested immigration policies wrt family members favouring UK leaving EU (Brexit)	 Erwartete Immigrationspolitik bezüglich low skill Erwartete Immigrationspolitik bezüglich Flüchtlingen Erwartete Immigrationspolitik bezüglich Familientmitgliedern Empfohlene Immigrationspolitik bzgl high skill Empfohlene Immigrationspolitik bzgl Iow skill Empfohlene Immigrationspolitik bzgl Flüchtlingen Empfohlene Immigrationspolitik bzgl Flüchtlingen Empfohlene Immigrationspolitik bzgl Flüchtlingen Empfohlene Immigrationspolitik bzgl Familienmitgliedern Für den Austritt Großbritanniens aus der EU (Brexit)
3.295) 3.296) 3.297) 3.298) 3.299) 3.300) 3.301) 3.302)	sq_201604_3 sq_201604_4 sq_201604_5 sq_201604_6 sq_201604_7 sq_201604_8 sq_201604_9 sq_201607_1	exp. Immigration policies wrt refugees exp. Immigration policies wrt family members suggested immigration policies wrt high skill suggested immigration policies wrt low skill suggested immigration policies wrt refugees suggested immigration policies wrt family members favouring UK leaving EU (Brexit) public opinion ranking: promoting economic growth	 Erwartete Immigrationspolitik bezüglich Iow skill Erwartete Immigrationspolitik bezüglich Flüchtlingen Erwartete Immigrationspolitik bezüglich Familientmitgliedern Empfohlene Immigrationspolitik bzgl high skill Empfohlene Immigrationspolitik bzgl Iow skill Empfohlene Immigrationspolitik bzgl Flüchtlingen Empfohlene Immigrationspolitik bzgl Flüchtlingen Empfohlene Immigrationspolitik bzgl Flüchtlingen Für den Austritt Großbritanniens aus der EU (Brexit) Ranking öffentliche Meinung: Wirtschaftswachstum fördern
3.295) 3.296) 3.297) 3.298) 3.299) 3.300) 3.300) 3.301) 3.302) 3.303)	sq_201604_3 sq_201604_4 sq_201604_5 sq_201604_6 sq_201604_7 sq_201604_8 sq_201604_9 sq_201607_1 sq_201607_2	exp. Immigration policies wrt refugees exp. Immigration policies wrt family members suggested immigration policies wrt high skill suggested immigration policies wrt low skill suggested immigration policies wrt refugees suggested immigration policies wrt family members favouring UK leaving EU (Brexit) public opinion ranking: promoting economic growth public opinion ranking: improving public goods	 Erwartete Immigrationspolitik bezüglich Iow skill Erwartete Immigrationspolitik bezüglich Flüchtlingen Erwartete Immigrationspolitik bezüglich Familientmitgliedern Empfohlene Immigrationspolitik bzgl high skill Empfohlene Immigrationspolitik bzgl Iow skill Empfohlene Immigrationspolitik bzgl Flüchtlingen Empfohlene Immigrationspolitik bzgl Familienmitgliedern Für den Austritt Großbritanniens aus der EU (Brexit) Ranking öffentliche Meinung: Wirtschaftswachstum fördern Ranking öffentliche Meinung: öffentliche Güter verbessern
3.295) 3.296) 3.297) 3.298) 3.299) 3.300) 3.301) 3.302)	sq_201604_3 sq_201604_4 sq_201604_5 sq_201604_6 sq_201604_7 sq_201604_8 sq_201604_9 sq_201607_1	exp. Immigration policies wrt refugees exp. Immigration policies wrt family members suggested immigration policies wrt high skill suggested immigration policies wrt low skill suggested immigration policies wrt refugees suggested immigration policies wrt family members favouring UK leaving EU (Brexit) public opinion ranking: promoting economic growth	 Erwartete Immigrationspolitik bezüglich Iow skill Erwartete Immigrationspolitik bezüglich Flüchtlingen Erwartete Immigrationspolitik bezüglich Familientmitgliedern Empfohlene Immigrationspolitik bzgl high skill Empfohlene Immigrationspolitik bzgl Iow skill Empfohlene Immigrationspolitik bzgl Flüchtlingen Empfohlene Immigrationspolitik bzgl Flüchtlingen Empfohlene Immigrationspolitik bzgl Flüchtlingen Für den Austritt Großbritanniens aus der EU (Brexit) Ranking öffentliche Meinung: Wirtschaftswachstum fördern
3.295) 3.296) 3.297) 3.298) 3.299) 3.300) 3.300) 3.301) 3.302) 3.303)	sq_201604_3 sq_201604_4 sq_201604_5 sq_201604_6 sq_201604_7 sq_201604_8 sq_201604_9 sq_201607_1 sq_201607_2	exp. Immigration policies wrt refugees exp. Immigration policies wrt family members suggested immigration policies wrt high skill suggested immigration policies wrt low skill suggested immigration policies wrt refugees suggested immigration policies wrt family members favouring UK leaving EU (Brexit) public opinion ranking: promoting economic growth public opinion ranking: improving public goods	 Erwartete Immigrationspolitik bezüglich Iow skill Erwartete Immigrationspolitik bezüglich Flüchtlingen Erwartete Immigrationspolitik bezüglich Familientmitgliedern Empfohlene Immigrationspolitik bzgl high skill Empfohlene Immigrationspolitik bzgl Iow skill Empfohlene Immigrationspolitik bzgl Flüchtlingen Empfohlene Immigrationspolitik bzgl Familienmitgliedern Für den Austritt Großbritanniens aus der EU (Brexit) Ranking öffentliche Meinung: Wirtschaftswachstum fördern Ranking öffentliche Meinung: öffentliche Güter verbessern
3.295) 3.296) 3.297) 3.298) 3.299) 3.300) 3.300) 3.301) 3.302) 3.303) 3.304)	sq_201604_3 sq_201604_4 sq_201604_5 sq_201604_6 sq_201604_7 sq_201604_8 sq_201604_9 sq_201607_1 sq_201607_2 sq_201607_3	exp. Immigration policies wrt refugees exp. Immigration policies wrt family members suggested immigration policies wrt high skill suggested immigration policies wrt low skill suggested immigration policies wrt refugees suggested immigration policies wrt family members favouring UK leaving EU (Brexit) public opinion ranking: promoting economic growth public opinion ranking: improving public goods public opinion ranking: local environmental issues	 Erwartete Immigrationspolitik bezüglich Iow skill Erwartete Immigrationspolitik bezüglich Flüchtlingen Erwartete Immigrationspolitik bezüglich Familientmitgliedern Empfohlene Immigrationspolitik bzgl high skill Empfohlene Immigrationspolitik bzgl Iow skill Empfohlene Immigrationspolitik bzgl Flüchtlingen Empfohlene Immigrationspolitik bzgl Flüchtlingen Empfohlene Immigrationspolitik bzgl Flüchtlingen Für den Austritt Großbritanniens aus der EU (Brexit) Ranking öffentliche Meinung: Wirtschaftswachstum fördern Ranking öffentliche Meinung: Lokale Umweltprobleme
3.295) 3.296) 3.297) 3.298) 3.299) 3.300) 3.301) 3.302) 3.303) 3.304) 3.305) 3.306)	sq_201604_3 sq_201604_4 sq_201604_5 sq_201604_6 sq_201604_7 sq_201604_8 sq_201604_9 sq_201607_1 sq_201607_2 sq_201607_3 sq_201607_4 sq_201607_5	exp. Immigration policies wrt refugeesexp. Immigration policies wrt family memberssuggested immigration policies wrt high skillsuggested immigration policies wrt low skillsuggested immigration policies wrt refugeessuggested immigration policies wrt refugeessuggested immigration policies wrt family membersfavouring UK leaving EU (Brexit)public opinion ranking: promoting economic growthpublic opinion ranking: improving public goodspublic opinion ranking: local environmental issuespublic opinion ranking: limiting climate changepublic opinion ranking: inequality	 Erwartete Immigrationspolitik bezüglich Iow skill Erwartete Immigrationspolitik bezüglich Flüchtlingen Erwartete Immigrationspolitik bezüglich Familientmitgliedern Empfohlene Immigrationspolitik bzgl high skill Empfohlene Immigrationspolitik bzgl Iow skill Empfohlene Immigrationspolitik bzgl Flüchtlingen Empfohlene Immigrationspolitik bzgl Familienmitgliedern Für den Austritt Großbritanniens aus der EU (Brexit) Ranking öffentliche Meinung: Wirtschaftswachstum fördern Ranking öffentliche Meinung: Lokale Umweltprobleme Ranking öffentliche Meinung: Ungleichheit
3.295) 3.296) 3.297) 3.298) 3.299) 3.300) 3.300) 3.301) 3.302) 3.303) 3.304) 3.305)	sq_201604_3 sq_201604_4 sq_201604_5 sq_201604_6 sq_201604_7 sq_201604_8 sq_201604_9 sq_201607_1 sq_201607_1 sq_201607_2 sq_201607_3 sq_201607_4 sq_201607_5 sq_201607_6	exp. Immigration policies wrt refugeesexp. Immigration policies wrt family memberssuggested immigration policies wrt high skillsuggested immigration policies wrt low skillsuggested immigration policies wrt refugeessuggested immigration policies wrt refugeessuggested immigration policies wrt family membersfavouring UK leaving EU (Brexit)public opinion ranking: promoting economic growthpublic opinion ranking: improving public goodspublic opinion ranking: local environmental issuespublic opinion ranking: limiting climate change	Erwartete Immigrationspolitik bezüglich Iow skill Erwartete Immigrationspolitik bezüglich Flüchtlingen Erwartete Immigrationspolitik bezüglich Familientmitgliedern Empfohlene Immigrationspolitik bzgl high skill Empfohlene Immigrationspolitik bzgl Iow skill Empfohlene Immigrationspolitik bzgl Flüchtlingen Empfohlene Immigrationspolitik bzgl Familienmitgliedern Für den Austritt Großbritanniens aus der EU (Brexit) Ranking öffentliche Meinung: Wirtschaftswachstum fördern Ranking öffentliche Meinung: Lokale Umweltprobleme Ranking öffentliche Meinung: Begrenzung Klimawandel Ranking öffentliche Meinung: Ungleichheit Ranking investitionsentscheidungen: Zinsen
3.295) 3.296) 3.297) 3.298) 3.299) 3.300) 3.301) 3.302) 3.303) 3.304) 3.305) 3.306) 3.307)	sq_201604_3 sq_201604_4 sq_201604_5 sq_201604_6 sq_201604_7 sq_201604_8 sq_201604_9 sq_201607_1 sq_201607_2 sq_201607_3 sq_201607_4 sq_201607_5	exp. Immigration policies wrt refugeesexp. Immigration policies wrt family memberssuggested immigration policies wrt high skillsuggested immigration policies wrt low skillsuggested immigration policies wrt refugeessuggested immigration policies wrt family membersfavouring UK leaving EU (Brexit)public opinion ranking: promoting economic growthpublic opinion ranking: improving public goodspublic opinion ranking: local environmental issuespublic opinion ranking: limiting climate changepublic opinion ranking: inequalityinvestment decision ranking: interest rates	 Erwartete Immigrationspolitik bezüglich Iow skill Erwartete Immigrationspolitik bezüglich Flüchtlingen Erwartete Immigrationspolitik bezüglich Familientmitgliedern Empfohlene Immigrationspolitik bzgl high skill Empfohlene Immigrationspolitik bzgl Iow skill Empfohlene Immigrationspolitik bzgl Flüchtlingen Empfohlene Immigrationspolitik bzgl Familienmitgliedern Für den Austritt Großbritanniens aus der EU (Brexit) Ranking öffentliche Meinung: Wirtschaftswachstum fördern Ranking öffentliche Meinung: Lokale Umweltprobleme Ranking öffentliche Meinung: Ungleichheit
3.295) 3.296) 3.297) 3.298) 3.299) 3.300) 3.300) 3.301) 3.302) 3.303) 3.304) 3.305) 3.306) 3.307)	sq_201604_3 sq_201604_4 sq_201604_5 sq_201604_6 sq_201604_7 sq_201604_9 sq_201607_1 sq_201607_2 sq_201607_3 sq_201607_4 sq_201607_5 sq_201607_6 sq_201607_7	exp. Immigration policies wrt refugeesexp. Immigration policies wrt family memberssuggested immigration policies wrt high skillsuggested immigration policies wrt low skillsuggested immigration policies wrt refugeessuggested immigration policies wrt refugeessuggested immigration policies wrt family membersfavouring UK leaving EU (Brexit)public opinion ranking: promoting economic growthpublic opinion ranking: improving public goodspublic opinion ranking: local environmental issuespublic opinion ranking: limiting climate changepublic opinion ranking: interest rates	Erwartete Immigrationspolitik bezüglich Iow skill Erwartete Immigrationspolitik bezüglich Flüchtlingen Erwartete Immigrationspolitik bezüglich Familientmitgliedern Empfohlene Immigrationspolitik bzgl high skill Empfohlene Immigrationspolitik bzgl Iow skill Empfohlene Immigrationspolitik bzgl Flüchtlingen Empfohlene Immigrationspolitik bzgl Familienmitgliedern Für den Austritt Großbritanniens aus der EU (Brexit) Ranking öffentliche Meinung: Wirtschaftswachstum fördern Ranking öffentliche Meinung: Lokale Umweltprobleme Ranking öffentliche Meinung: Begrenzung Klimawandel Ranking öffentliche Meinung: Ungleichheit Ranking investitionsentscheidungen: Zinsen Ranking Investitionsentscheidungen: Politische Stabilität und Institutionen
3.295) 3.296) 3.297) 3.298) 3.299) 3.300) 3.301) 3.302) 3.303) 3.304) 3.305) 3.306) 3.306) 3.307) 3.308) 3.309)	sq_201604_3 sq_201604_4 sq_201604_5 sq_201604_6 sq_201604_7 sq_201604_9 sq_201607_1 sq_201607_1 sq_201607_2 sq_201607_3 sq_201607_4 sq_201607_5 sq_201607_6 sq_201607_7 sq_201607_8	exp. Immigration policies wrt refugeesexp. Immigration policies wrt family memberssuggested immigration policies wrt high skillsuggested immigration policies wrt low skillsuggested immigration policies wrt refugeessuggested immigration policies wrt refugeessuggested immigration policies wrt family membersfavouring UK leaving EU (Brexit)public opinion ranking: promoting economic growthpublic opinion ranking: improving public goodspublic opinion ranking: local environmental issuespublic opinion ranking: limiting climate changepublic opinion ranking: inequalityinvestment decision ranking: political stability and institutionsinvestment decision ranking: future climate policy	 Erwartete Immigrationspolitik bezüglich Iow skill Erwartete Immigrationspolitik bezüglich Flüchtlingen Erwartete Immigrationspolitik bezüglich Familientmitgliedern Empfohlene Immigrationspolitik bzgl high skill Empfohlene Immigrationspolitik bzgl Iow skill Empfohlene Immigrationspolitik bzgl Flüchtlingen Empfohlene Immigrationspolitik bzgl Flüchtlingen Empfohlene Immigrationspolitik bzgl Familienmitgliedern Für den Austritt Großbritanniens aus der EU (Brexit) Ranking öffentliche Meinung: Wirtschaftswachstum fördern Ranking öffentliche Meinung: Lokale Umweltprobleme Ranking öffentliche Meinung: Ungleichheit Ranking investitionsentscheidungen: Zinsen Ranking Investitionsentscheidungen: zukünft. Klimapolitik
3.295) 3.296) 3.297) 3.298) 3.299) 3.300) 3.300) 3.301) 3.302) 3.303) 3.304) 3.305) 3.306) 3.306) 3.307) 3.308) 3.308) 3.309) 3.310)	sq_201604_3 sq_201604_4 sq_201604_5 sq_201604_6 sq_201604_7 sq_201604_9 sq_201607_1 sq_201607_2 sq_201607_3 sq_201607_3 sq_201607_5 sq_201607_6 sq_201607_7 sq_201607_7 sq_201607_8 sq_201607_9	exp. Immigration policies wrt refugeesexp. Immigration policies wrt family memberssuggested immigration policies wrt high skillsuggested immigration policies wrt low skillsuggested immigration policies wrt refugeessuggested immigration policies wrt family membersfavouring UK leaving EU (Brexit)public opinion ranking: promoting economic growthpublic opinion ranking: improving public goodspublic opinion ranking: local environmental issuespublic opinion ranking: limiting climate changepublic opinion ranking: inequalityinvestment decision ranking: political stability and institutionsinvestment decision ranking: future climate policyinvestment decision ranking: impacts of climate change	Erwartete Immigrationspolitik bezüglich Iow skillErwartete Immigrationspolitik bezüglich FlüchtlingenErwartete Immigrationspolitik bezüglich FamilientmitgliedernEmpfohlene Immigrationspolitik bzgl high skillEmpfohlene Immigrationspolitik bzgl low skillEmpfohlene Immigrationspolitik bzgl FlüchtlingenEmpfohlene Immigrationspolitik bzgl FlüchtlingenEmpfohlene Immigrationspolitik bzgl FamilienmitgliedernFür den Austritt Großbritanniens aus der EU (Brexit)Ranking öffentliche Meinung: Wirtschaftswachstum fördernRanking öffentliche Meinung: öffentliche Güter verbessernRanking öffentliche Meinung: Lokale UmweltproblemeRanking öffentliche Meinung: UngleichheitRanking öffentliche Meinung: UngleichheitRanking Investitionsentscheidungen: ZinsenRanking Investitionsentscheidungen: zukünft. KlimapolitikRanking Investitionsentscheidungen: zukünft. KlimapolitikRanking Investitionsentscheidungen: Einflüsse des Klimawandels
3.295) 3.296) 3.297) 3.298) 3.299) 3.300) 3.300) 3.301) 3.302) 3.303) 3.304) 3.305) 3.306) 3.306) 3.307) 3.308) 3.309) 3.310) 3.311)	sq_201604_3 sq_201604_4 sq_201604_5 sq_201604_6 sq_201604_7 sq_201604_9 sq_201607_1 sq_201607_2 sq_201607_3 sq_201607_3 sq_201607_4 sq_201607_5 sq_201607_6 sq_201607_7 sq_201607_7 sq_201607_9 sq_201607_10	exp. Immigration policies wrt refugeesexp. Immigration policies wrt family memberssuggested immigration policies wrt high skillsuggested immigration policies wrt low skillsuggested immigration policies wrt refugeessuggested immigration policies wrt family membersfavouring UK leaving EU (Brexit)public opinion ranking: promoting economic growthpublic opinion ranking: improving public goodspublic opinion ranking: local environmental issuespublic opinion ranking: limiting climate changepublic opinion ranking: interest ratesinvestment decision ranking: political stability and institutionsinvestment decision ranking: future climate policyinvestment decision ranking: impacts of climate changeinvestment decision ranking: future climate policyinvestment decision ranking: future climate policyinvestment decision ranking: future climate policyinvestment decision ranking: impacts of climate changeinvestment decision ranking: changes in global trade	Erwartete Immigrationspolitik bezüglich Iow skillErwartete Immigrationspolitik bezüglich FlüchtlingenErwartete Immigrationspolitik bezüglich FamilientmitgliedernEmpfohlene Immigrationspolitik bzgl high skillEmpfohlene Immigrationspolitik bzgl low skillEmpfohlene Immigrationspolitik bzgl FlüchtlingenEmpfohlene Immigrationspolitik bzgl FlüchtlingenEmpfohlene Immigrationspolitik bzgl FamilienmitgliedernFür den Austritt Großbritanniens aus der EU (Brexit)Ranking öffentliche Meinung: Wirtschaftswachstum fördernRanking öffentliche Meinung: Offentliche Güter verbessernRanking öffentliche Meinung: Lokale UmweltproblemeRanking öffentliche Meinung: UngleichheitRanking öffentliche Meinung: UngleichheitRanking Investitionsentscheidungen: ZinsenRanking Investitionsentscheidungen: zukünft. KlimapolitikRanking Investitionsentscheidungen: ZinsenRanking Investitionsentscheidungen: Zinflüsse des KlimawandelsRanking Investitionsentscheidungen: Einflüsse des KlimawandelsRanking Investitionsentscheidungen: Änderungen globaler Handel
3.295) 3.296) 3.297) 3.298) 3.299) 3.300) 3.300) 3.302) 3.302) 3.303) 3.304) 3.305) 3.306) 3.306) 3.307) 3.308) 3.308) 3.309) 3.310)	sq_201604_3 sq_201604_4 sq_201604_5 sq_201604_6 sq_201604_7 sq_201604_9 sq_201607_1 sq_201607_2 sq_201607_3 sq_201607_3 sq_201607_5 sq_201607_6 sq_201607_7 sq_201607_7 sq_201607_8 sq_201607_9	exp. Immigration policies wrt refugeesexp. Immigration policies wrt family memberssuggested immigration policies wrt high skillsuggested immigration policies wrt low skillsuggested immigration policies wrt refugeessuggested immigration policies wrt family membersfavouring UK leaving EU (Brexit)public opinion ranking: promoting economic growthpublic opinion ranking: improving public goodspublic opinion ranking: local environmental issuespublic opinion ranking: limiting climate changepublic opinion ranking: inequalityinvestment decision ranking: political stability and institutionsinvestment decision ranking: future climate policyinvestment decision ranking: impacts of climate change	Erwartete Immigrationspolitik bezüglich Iow skillErwartete Immigrationspolitik bezüglich FlüchtlingenErwartete Immigrationspolitik bezüglich FamilientmitgliedernEmpfohlene Immigrationspolitik bzgl high skillEmpfohlene Immigrationspolitik bzgl low skillEmpfohlene Immigrationspolitik bzgl FlüchtlingenEmpfohlene Immigrationspolitik bzgl FlüchtlingenEmpfohlene Immigrationspolitik bzgl FamilienmitgliedernFür den Austritt Großbritanniens aus der EU (Brexit)Ranking öffentliche Meinung: Wirtschaftswachstum fördernRanking öffentliche Meinung: öffentliche Güter verbessernRanking öffentliche Meinung: Lokale UmweltproblemeRanking öffentliche Meinung: UngleichheitRanking öffentliche Meinung: UngleichheitRanking Investitionsentscheidungen: ZinsenRanking Investitionsentscheidungen: zukünft. KlimapolitikRanking Investitionsentscheidungen: zukünft. KlimapolitikRanking Investitionsentscheidungen: Einflüsse des Klimawandels
3.295) 3.296) 3.297) 3.298) 3.299) 3.300) 3.301) 3.302) 3.303) 3.304) 3.305) 3.306) 3.306) 3.307) 3.308) 3.309) 3.310) 3.311)	sq_201604_3 sq_201604_4 sq_201604_5 sq_201604_6 sq_201604_7 sq_201604_9 sq_201607_1 sq_201607_2 sq_201607_3 sq_201607_3 sq_201607_4 sq_201607_5 sq_201607_6 sq_201607_7 sq_201607_7 sq_201607_9 sq_201607_10	exp. Immigration policies wrt refugeesexp. Immigration policies wrt family memberssuggested immigration policies wrt high skillsuggested immigration policies wrt low skillsuggested immigration policies wrt refugeessuggested immigration policies wrt family membersfavouring UK leaving EU (Brexit)public opinion ranking: promoting economic growthpublic opinion ranking: improving public goodspublic opinion ranking: local environmental issuespublic opinion ranking: limiting climate changepublic opinion ranking: interest ratesinvestment decision ranking: political stability and institutionsinvestment decision ranking: future climate policyinvestment decision ranking: impacts of climate changeinvestment decision ranking: future climate policyinvestment decision ranking: future climate policyinvestment decision ranking: future climate policyinvestment decision ranking: impacts of climate changeinvestment decision ranking: changes in global trade	Erwartete Immigrationspolitik bezüglich Iow skillErwartete Immigrationspolitik bezüglich FlüchtlingenErwartete Immigrationspolitik bezüglich FamilientmitgliedernEmpfohlene Immigrationspolitik bzgl high skillEmpfohlene Immigrationspolitik bzgl low skillEmpfohlene Immigrationspolitik bzgl FlüchtlingenEmpfohlene Immigrationspolitik bzgl FlüchtlingenEmpfohlene Immigrationspolitik bzgl FamilienmitgliedernFür den Austritt Großbritanniens aus der EU (Brexit)Ranking öffentliche Meinung: Wirtschaftswachstum fördernRanking öffentliche Meinung: Offentliche Güter verbessernRanking öffentliche Meinung: Lokale UmweltproblemeRanking öffentliche Meinung: UngleichheitRanking öffentliche Meinung: UngleichheitRanking Investitionsentscheidungen: ZinsenRanking Investitionsentscheidungen: zukünft. KlimapolitikRanking Investitionsentscheidungen: ZinsenRanking Investitionsentscheidungen: Zinflüsse des KlimawandelsRanking Investitionsentscheidungen: Einflüsse des KlimawandelsRanking Investitionsentscheidungen: Änderungen globaler Handel
3.295) 3.296) 3.297) 3.298) 3.299) 3.300) 3.301) 3.302) 3.303) 3.304) 3.305) 3.306) 3.306) 3.306) 3.307) 3.308) 3.309) 3.310) 3.311) 3.312)	sq_201604_3 sq_201604_4 sq_201604_5 sq_201604_6 sq_201604_7 sq_201604_9 sq_201607_1 sq_201607_2 sq_201607_3 sq_201607_4 sq_201607_5 sq_201607_6 sq_201607_7 sq_201607_7 sq_201607_9 sq_201607_10 sq_201607_11 sq_201607_12	exp. Immigration policies wrt refugeesexp. Immigration policies wrt family memberssuggested immigration policies wrt high skillsuggested immigration policies wrt low skillsuggested immigration policies wrt refugeessuggested immigration policies wrt family membersfavouring UK leaving EU (Brexit)public opinion ranking: promoting economic growthpublic opinion ranking: improving public goodspublic opinion ranking: increate changepublic opinion ranking: inequalityinvestment decision ranking: interest ratesinvestment decision ranking: future climate policyinvestment decision ranking: future climate changeinvestment decision ranking: impacts of climate changeinvestment decision ranking: future climate policyinvestment decision ranking: impacts of climate changeinvestment decision ranking: future climate policyinvestment decision ranking: impacts of climate changeinvestment decision ranking: impacts of climate changeinvestment decision ranking: changes in global tradeexpected year of emission reductions	Erwartete Immigrationspolitik bezüglich Iow skillErwartete Immigrationspolitik bezüglich FlüchtlingenErwartete Immigrationspolitik bezüglich FamilientmitgliedernEmpfohlene Immigrationspolitik bzgl high skillEmpfohlene Immigrationspolitik bzgl Iow skillEmpfohlene Immigrationspolitik bzgl FlüchtlingenEmpfohlene Immigrationspolitik bzgl FlüchtlingenEmpfohlene Immigrationspolitik bzgl FamilienmitgliedernFür den Austritt Großbritanniens aus der EU (Brexit)Ranking öffentliche Meinung: Wirtschaftswachstum fördernRanking öffentliche Meinung: Offentliche Güter verbessernRanking öffentliche Meinung: Lokale UmweltproblemeRanking öffentliche Meinung: UngleichheitRanking öffentliche Meinung: UngleichheitRanking investitionsentscheidungen: ZinsenRanking Investitionsentscheidungen: zukünft. KlimapolitikRanking Investitionsentscheidungen: Einflüsse des KlimawandelsRanking Investitionsentscheidungen: Änderungen globaler HandelErwartetes Jahr von Emissionsrückgängen
3.295) 3.296) 3.297) 3.298) 3.299) 3.300) 3.301) 3.302) 3.303) 3.304) 3.305) 3.306) 3.306) 3.307) 3.308) 3.308) 3.309) 3.310) 3.311) 3.312) 3.313)	sq_201604_3 sq_201604_4 sq_201604_5 sq_201604_6 sq_201604_7 sq_201604_9 sq_201607_1 sq_201607_2 sq_201607_3 sq_201607_4 sq_201607_5 sq_201607_6 sq_201607_7 sq_201607_7 sq_201607_9 sq_201607_10 sq_201607_11 sq_201607_12	exp. Immigration policies wrt refugeesexp. Immigration policies wrt family memberssuggested immigration policies wrt high skillsuggested immigration policies wrt low skillsuggested immigration policies wrt refugeessuggested immigration policies wrt refugeessuggested immigration policies wrt family membersfavouring UK leaving EU (Brexit)public opinion ranking: promoting economic growthpublic opinion ranking: improving public goodspublic opinion ranking: local environmental issuespublic opinion ranking: inequalityinvestment decision ranking: interest ratesinvestment decision ranking: impacts of climate changeinvestment decision ranking: impacts of climate changeinvestment decision ranking: inpacts of climate changeinvestment decision ranking: inpacts of climate changeinvestment decision ranking: inpacts of climate changeinvestment decision ranking: impacts of climate changeinvestment decision ranking: impacts of climate changeinvestment decision ranking: impacts of climate changeinvestment decision ranking: hanges in global tradeexpected year of emission reductionsaffected by Brexit this year	Erwartete Immigrationspolitik bezüglich Iow skillErwartete Immigrationspolitik bezüglich FlüchtlingenErwartete Immigrationspolitik bezüglich FamilientmitgliedernEmpfohlene Immigrationspolitik bzgl high skillEmpfohlene Immigrationspolitik bzgl Iow skillEmpfohlene Immigrationspolitik bzgl FlüchtlingenEmpfohlene Immigrationspolitik bzgl FlüchtlingenEmpfohlene Immigrationspolitik bzgl FamilienmitgliedernFür den Austritt Großbritanniens aus der EU (Brexit)Ranking öffentliche Meinung: Wirtschaftswachstum fördernRanking öffentliche Meinung: Cokale UmweltproblemeRanking öffentliche Meinung: Lokale UmweltproblemeRanking öffentliche Meinung: UngleichheitRanking investitionsentscheidungen: ZinsenRanking Investitionsentscheidungen: Zukünft. KlimapolitikRanking Investitionsentscheidungen: Einflüsse des KlimawandelsRanking Investitionsentscheidungen: Änderungen globaler HandelErwartetes Jahr von EmissionsrückgängenBeeinflusst von Brexit dieses Jahr

Nr.	Name		Label				Survey per	riod		Survey frequency
1.1)	year		year				1983			Mar, Aug
,	,		,				from 1984	to 1988 to present		Mar, Jun, Oct Jan, Apr, Jul, Oct
1983	1984	1985	1986	1987	1988	1989	1990	1991	1992	Variable description
	-		-							
1993	1994	1995	1996	1997	1998	1999	2000	2001	2002	
2003	2004	2005	2006	2007	2008	2009	2010	2011	2012	
2013	2014	2015	2016	2017	2018	2019	2020	2021	2022	

Nr.	Name		Label				Survey period			Survey frequency
1.2)	month		month				1983			Mar, Aug
										Mar, Jun, Oct Jan, Apr, Jul, Oct
1983	1984	1985	1986	1987	1988	1989	1990	1991	1992	Variable description
1903	1904	1903	1900	1907	1900	1909	1990	1991	1552	
1993	1994	1995	1996	1997	1998	1999	2000	2001	2002	
2003	2004	2005	2006	2007	2008	2009	2010	2011	2012	
2013	2014	2015	2016	2017	2018	2019	2020	2021	2022	

Nr.	Name		Label				Survey per	iod		Survey frequency
1.3)	id	ID-code, 8-digit: 1600xxxx				from 2000 to present			Jan, Apr, Jul, Oct*	
1983	1984	1985	1986	1987	1988	1989	1990	1991	1992	Variable description
										* only Jul and Oct in 2000
1993	1994	1995	1996	1997	1998	1999	2000	2001	2002	
										Using only this variable to identify individuals can
										be problematic, since it might not be a unique
										identification for individuals over time.
2003	2004	2005	2006	2007	2008	2009	2010	2011	2012	
										In order to identify individuals uniquely it is possible to
										combine 1.3) id , 1.5) country , 1.6) ig , 1.8) noq_2
										(or 1.7) noq_1 if not available).
2013	2014	2015	2016	2017	2018	2019	2020	2021	2022	Due to ist construction this combination might vary
										for an individual over time, but any combination is not
										shared by multiple individuals

Nr.	Name		Label				Survey per	iod		Survey frequency
1.4)	fbv		survey mode	5			from 2000	to present		Jan, Apr, Jul, Oct*
1983	1984	1985	1986	1987	1988	1989	1990	1991	1992	Variable description
										* only Jul and Oct in 2000
1993	1994	1995	1996	1997	1998	1999	2000	2001	2002	
2003	2004	2005	2006	2007	2008	2009	2010	2011	2012	
2013	2014	2015	2016	2017	2018	2019	2020	2021	2022	

			_							1
			_							
							_			
Nr.	Name Label						Survey per	iod		Survey frequency
1.5)	country		country code	2			1983			Mar, Aug
,	1		,					from 1984 to 1988		Mar, Jun, Oct
								to present		Jan, Apr, Jul, Oct
1983	1984	1985	1986	1987	1988	1989	1990	1991	1992	Variable description
1993	1994	1995	1996	1997	1998	1999	2000	2001	2002	-
1995	1554	1995	1990	1997	1990	1999	2000	2001	2002	
2003	2004	2005	2006	2007	2008	2009	2010	2011	2012	
2013	2014	2015	2016	2017	2018	2019	2020	2021	2022	-
2015	2014	2015	2010	2017	2010	2019	2020	2021	2022	

Nr.	Name		Label				Survey period			Survey frequency
1.6)	ig		income group)			1983 from 1984 to 1988 from 1989 to present			Mar, Aug Mar, Jun, Oct Jan, Apr, Jul, Oct
1983	1984	1985	1986	1987	1988	1989	1990	1991	1992	Variable description
1993	1994	1995	1996	1997	1998	1999	2000	2001	2002	
2003	2004	2005	2006	2007	2008	2009	2010	2011	2012	
2003	2004	2005	2000	2007	2008	2009	2010	2011	2012	
2013	2014	2015	2016	2017	2018	2019	2020	2021	2022	

Nr.	Name		Label				Survey period			Survey frequency
			_							
1.7)	noq_1				aire					Mar, Aug
			(part of the i	dentifier)						Mar, Jun, Oct
							from 1989	to 2014		Jan, Apr, Jul, Oct
1092	100/	109E	1096	1007	1000	1090	1000	1001	1002	Variable description
1905	1964	1900	1960	1907	1900	1969	1990	1991	1992	
										until 2014. replaced by 1.9) noq_2 from 2015 on.
1993	1994	1995	1996	1997	1998	1999	2000	2001	2002	
										the noq_1 is not neccessarily equal to the noq_2.
										The noq_1 is not constructed in the same
										way the noq_2 is.
2003	2004	2005	2006	2007	2008	2009	2010	2011	2012	
2012	2014	2015	2016	2017	2018	2010	2020	2021	2022	
2015	2014	2015	2010	2017	2010	2019	2020	2021	2022	
	1.7) 1983	1.7) noq_1 1983 1984 1983 1984 1993 1994 1994 2003 2004 1983	1.7) noq_1 1983 1984 1985 1983 1984 1985 1993 1994 1995 1993 1994 1995 2003 2004 2005 2003 2004 2005	1.7) noq_1 number of the independent of the ind	1.7)noq_1number of the questionna (part of the identifier)19831984198519861987198319841985198619871983198419851986198719931994199519961997199319941995199619972003200420052006200720032004200520062007	1.7)Noq_1number of the questionnaire (part of the identifier)19831984198519861987198819831984198519861987198819841985198619871988199319941995199619971998199319941995199619971998200320042005200620072008200320042005200620072008	1.7)noq_1number of the questionnaire (part of the identifier)198319841985198619871988198919831984198519861987198819891993199419951996199719981999199319941995199619971998199920032004200520062007200820092003200420052006200720082009	1.7) noq_1 number of the questionnaire (part of the identifier) 1983 1983 1984 1985 1986 1987 1988 1989 1983 1984 1985 1986 1987 1988 1989 1990 1983 1984 1985 1986 1987 1988 1989 1990 1983 1984 1985 1986 1987 1988 1989 1990 1983 1984 1985 1986 1987 1988 1989 1990 1993 1994 1995 1996 1997 1998 1999 2000 2003 2004 2005 2006 2007 2008 2009 2010 2003 2004 2005 2006 2007 2008 2009 2010	1.7) noq_1 number of the questionnaire (part of the identifier) 1983 from 1984 to 1988 1983 1984 1985 1986 1987 1988 1989 1990 1991 1983 1984 1985 1986 1987 1988 1989 1990 1991 1983 1984 1985 1986 1987 1988 1989 1990 1991 1983 1984 1985 1986 1987 1988 1989 1990 1991 1983 1984 1985 1986 1987 1988 1989 1990 1991 1993 1994 1995 1996 1997 1998 1999 2000 2001 1993 1994 1995 2006 2007 2008 2009 2010 2011 2003 2004 2005 2006 2007 2008 2009 2010 2011 1995 1996 1997 1998 1999 2010 2011 100 101 1993 2004 2005<	1.7) noq_1 number of the questionnaire (part of the identifier) 1983 from 1984 to 1988 from 1989 to 2014 1983 1984 1985 1986 1987 1988 1989 1990 1991 1992 1983 1984 1985 1986 1987 1988 1989 1990 1991 1992 1993 1994 1995 1996 1997 1998 1999 2000 2001 2002 2003 2004 2005 2006 2007 2008 2009 2010 2011 2012 2003 2004 2005 2006 2007 2008 2009 2010 2011 2012

Nr.	Name		Label				Survey period			Survey frequency
1.8)	noq_2		number of th	ne questionna	ire		since 2015			Jan, Apr, Jul, Oct
			(part of the i	dentifier)						
1983	1984	1985	1986	1987	1988	1989	1990	1991	1992	Variable description
	_									
										replaces 1.8) noq_1
1993	1994	1995	1996	1997	1998	1999	2000	2001	2002	for a specific individual or position in an institution.
										the noq_1 is not neccessarily equal to the noq_2.
										identifies the position in the institution of an
2003	2004	2005	2006	2007	2008	2009	2010	2011	2012	individual and can potentially change for any given
										1.3) id in case of a change in their workplace.

										Even though it is only used since 2015 when it replaced
2013	2014	2015	2016	2017	2018	2019	2020	2021	2022	1.8) noq_1 , in many cases it was possible to transfer
										the noq_2 to older observations.
										the 6 digit noq_2 is constructed as follows:
										digit 1: 1.10) affiliation
										digits 2-4: 1.11) institution
										digits 5-6: 1.12) runnum

Nr.	Name	Label	Survey period	Survey frequency

1.9)	affiliation		current affili	ation			since 2015			Jan, Apr, Jul, Oct
1983	1984	1985	1986	1987	1988	1989	1990	1991	1992	Variable description
										[1] association or chamber[2] central bank
1993	1994	1995	1996	1997	1998	1999	2000	2001	2002	[3] bank or other financial institution[4] company, industry (non-financial institution)
										[5] national ministry or agency[6] Embassy, Consulate, Honorary Consulate or
2003	2004	2005	2006	2007	2008	2009	2010	2011	2012	foreign (non-domestic) agency [7] international organization
										[8] university, research institute, Think Tank [9] other
2013	2014	2015	2016	2017	2018	2019	2020	2021	2022	

Nr.	Name		Label				Survey per	iod		Survey frequency
1.10)	institution		institution				since 2015			Jan, Apr, Jul, Oct
1983	1984	1985	1986	1987	1988	1989	1990	1991	1992	Variable description
1903	1901	1909	1900	1907	1900	1909	1990	1331	1992	
1993	1994	1995	1996	1997	1998	1999	2000	2001	2002	
2003	2004	2005	2006	2007	2008	2009	2010	2011	2012	
2013	2014	2015	2016	2017	2018	2019	2020	2021	2022	

Nr.	Name		Label				Survey perio	bc		Survey frequency
1.11)	runnum		running num	iber			since 2015			Jan, Apr, Jul, Oct
1002	1004	1005	1000	1007	1000	1000	1000	1001	1002	Variable description
1983	1984	1985	1986	1987	1988	1989	1990	1991	1992	Variable description
1993	1994	1995	1996	1997	1998	1999	2000	2001	2002	
2003	2004	2005	2006	2007	2008	2009	2010	2011	2012	
2013	2014	2015	2016	2017	2018	2019	2020	2021	2022	
2015	2014	2015	2010	2017	2010	2015	2020	2021	2022	
2013	2014	2015	2016	2017	2018	2019	2020	2021	2022	

Nr.	Name		Label				Survey period			Survey frequency
1.12)	cweight		country wei	ght			1983 from 1984 from 1989	to 1988 to present		Mar, Aug Mar, Jun, Oct Jan, Apr, Jul, Oct
							1101111505	to present		
1983	1984	1985	1986	1987	1988	1989	1990	1991	1992	Variable description
1993	1994	1995	1996	1997	1998	1999	2000	2001	2002	
2003	2004	2005	2006	2007	2008	2009	2010	2011	2012	

2013	2014	2015	2016	2017	2018	2019	2020	2021	2022

Nr.	Name		Label				Survey per	riod		Survey frequency
1.13)	weight		expert weig	ht			1983			Mar, Aug
							from 1984 from 1989	to 1988 to present		Mar, Jun, Oct Jan, Apr, Jul, Oct
1983	1984	1985	1986	1987	1988	1989	1990	1991	1992	Variable description
1002	1004	1005	1006	1007	1009	1000	2000	2001	2002	_
1993	1994	1995	1996	1997	1998	1999	2000	2001	2002	
2003	2004	2005	2006	2007	2008	2009	2010	2011	2012	
2013	2014	2015	2016	2017	2018	2019	2020	2021	2022	

Nr.	Name		Label				Survey per	iod		Survey frequency
1.14)	rt		record type				1983			Mar, Aug
							from 1984 from 1989			Mar, Jun, Oct Jan, Apr, Jul, Oct*
1983	1984	1985	1986	1987	1988	1989	1990	1991	1992	Variable description
										* only Jan and Apr in 2000
1993	1994	1995	1996	1997	1998	1999	2000	2001	2002	
2003	2004	2005	2006	2007	2008	2009	2010	2011	2012	
2013	2014	2015	2016	2017	2018	2019	2020	2021	2022	

2. Standard questions

Nr.	Name		Label				Survey per	riod		Survey frequency
2.1)	gson		judgement,	present econo	omic situatio	on	1983 from 1984 from 1989	to 1988 to present		Mar, Aug Mar, Jun, Oct Jan, Apr, Jul, Oct
Wording o	of the question	on								
from 03/198 The country's	3 to present s general situati - overall econ		(present juc	lgement) good		satisfactory]	bad		Variable description General situation (present judgement)
Time span	of the varia	ble 1985	1986	1987	1988	1989	1990	1991	1992	
	1001	1505			1300				1552	
1993	1994	1995	1996	1997	1998	1999	2000	2001	2002	
2003	2004	2005	2006	2007	2008	2009	2010	2011	2012	

Nr.	Name		Label				Survey per	iod		Survey frequency
							, ,			, , ,
2.2)	.2) gsop economic situation compared to last year							to 1988 to present		Mar, Aug Mar, Jun, Oct Jan, Apr, Jul, Oct
Wording	of the questi	on								
										Variable description
	83 to present y's general situat	ion regarding	(compared t	to the same tin better		about the sam	e	worse		General situation (compared to the last year)
	- overall ecor	nomy								
Time spa	- overall ecor									
Time spa 1983			1986	1987	1988	1989	1990	1991	1992	
1983	n of the varia 1984	ible 1985		1987	1988	1989				
	n of the varia	ıble	1986				1990	1991 2001	1992 2002	
1983	n of the varia 1984	ible 1985		1987	1988	1989				
1983 1993	n of the varia 1984 1994	Ible 1985 1995	1996	1987	1988	1989	2000	2001	2002	

Nr.	Name	Label	Survey period	Survey frequency
2.3)	gsof	economic situation end of next 6 months	1983	Mar, Aug
			from 1984 to 1988	Mar, Jun, Oct
			from 1989 to present	Jan, Apr, Jul, Oct
	C . I			

	Variable description
from 03/1983 to 04/1991	

The country's	general situat - overall ecor			expected deve improvement		he next 6 to 12 no change	months)	deterioration		General situation (next 6-12 months)
from 07/1991 The country's		ion regarding . nomy	(from now c							
Time span	of the varia	1985	1986	1987	1988	1989	1990	1991	1992	
1993	1994	1995	1996	1997	1998	1999	2000	2001	2002	
2003	2004	2005	2006	2007	2008	2009	2010	2011	2012	
2013	2014	2015	2016	2017	2018	2019	2020	2021	2022	

Nr.	Name	Label	Survey period	Survey frequency
2.4)	gscn	judgement, present economic situation	1983 from 1984 to 1988 from 1989 to present	Mar, Aug Mar, Jun, Oct Jan, Apr, Jul, Oct
Wording	g of the question			
from 03/19	983 to present			Variable description

	- capital expe	nditures*		good		satisfactory		bad		* the remark (buildings and equipment) was used in Sep 1985-1988
ne span	of the varia	ble								
1983	1984	1985	1986	1987	1988	1989	1990	1991	1992	
1993	1994	1995	1996	1997	1998	1999	2000	2001	2002	
2003	2004	2005	2006	2007	2008	2009	2010	2011	2012	
2013	2014	2015	2016	2017	2018	2019	2020	2021	2022	

Nr.	Name	Label	Survey period	Survey frequency
2.5)	gscp	economic situation compared to last year	1983	Mar, Aug
			from 1984 to 1988	Mar, Jun, Oct
			from 1989 to present	Jan, Apr, Jul, Oct

from 03/1983	to present									Variable description
The country's		ion rogarding	Investments (compared to the last year)							
The country's			(compared)	better		about the same	2	worse		* the remark (buildings and equipment) was used in
	- capital expe	enditures*								Sep 1985-1988
Time span	of the varia	ble								
1983	1984	1985	1986	1987	1988	1989	1990	1991	1992	
1993	1994	1995	1996	1997	1998	1999	2000	2001	2002	

2003	2004	2005	2006	2007	2008	2009	2010	2011	2012
2013	2014	2015	2016	2017	2018	2019	2020	2021	2022

Nr.	Name	Lal	bel		Survey per	riod		Survey frequency
2 ()	acof				1000			Mar Aug
2.6)	gscf	ecc	pnomic situation end of	next 6 months	1983	ta 1000		Mar, Aug
					from 1984			Mar, Jun, Oct
					1101111989	to present		Jan, Apr, Jul, Oct
Wording	of the questio	n						
		••						
								Variable description
from 03/19	83 to 04/1991							
								Investments (next 6-12 months)
The country	's general situatio	on regarding (f		opment for the next 6 to 1				
			improvement	no change	-	deterioration		* the remark (buildings and equipment) was used in
	- capital expen	ditures*						Sep 1985-1988
from 07/19	91 to present							
1011107713								
The country	's general situatio	on regarding (f	rom now on: expected sit	uation by the end of the n	ext 6 months)			
			better	about the sar	ne	worse		
	- capital expen	ditures						
Timo coo	n of the variab							
Time spa		ne -						
1983	1984	1985	1986 1987	1988 1989	1990	1991	1992	
1000	150.	2000	1000	1909	1000	1001	1001	
]
1993	1994	1995	1996 1997	1998 1999	2000	2001	2002	

2003	2004	2005	2006	2007	2008	2009	2010	2011	2012
2013	2014	2015	2016	2017	2018	2019	2020	2021	2022

Nr.	Name	Label	Survey period	Survey frequency
2.7)	gspn	judgement, present economic situation	1983 from 1984 to 1988 from 1989 to present	Mar, Aug Mar, Jun, Oct Jan, Apr, Jul, Oct

n 03/1983	to present									Variable description
country's	general situati - private cons	ion regarding . umption	(present jud	gement) good		satisfactory		bad		Private consumption (present judgement)
	of the varia		1096	1097	1022	1020	1000	1001	1002	
1983	1984	1985	1986	1987	1988	1989	1990	1991	1992	
1993	1994	1995	1996	1997	1998	1999	2000	2001	2002	
2003	2004	2005	2006	2007	2008	2009	2010	2011	2012	
2013	2014	2015	2016	2017	2018	2019	2020	2021	2022	

Nr.	Name	Label	Survey period	Survey frequency	

economic situation compared to last year

1983	Mar, Aug
from 1984 to 1988	Mar, Jun, Oct
from 1989 to present	Jan, Apr, Jul, Oct

Wording of the question

gspp

from 03/1983	8 to present									Variable description Private consumption (compared to the last year)
he country's	general situat - private cons		(compared	to the same tim better	ne last year)	about the same		worse		
ïme span	of the varia	able								
1983	1984	1985	1986	1987	1988	1989	1990	1991	1992	
1993	1994	1995	1996	1997	1998	1999	2000	2001	2002	
2003	2004	2005	2006	2007	2008	2009	2010	2011	2012	
2013	2014	2015	2016	2017	2018	2019	2020	2021	2022	

Nr.	Name	Label	Survey period	Survey frequency
2.9)	gspf	economic situation end of next 6 months	1983 from 1984 to 1988	Mar, Aug Mar, Jun, Oct
			from 1989 to present	Jan, Apr, Jul, Oct
Wording	of the question			

										Variable description
from 03/198	3 to 04/1991									Private consumption (next 6-12 months)
The country	's general situat	ion regarding .	(from now:	expected devel	opment for t	the next 6 to 12	months)			
	- private con	sumption		improvement		no change		deterioration		
from 07/199	1 to present									
The country'	's general situat	ion regarding .	(from now o							
	- private cons	sumption		better		about the same	2	worse		
Time spar	n of the varia	able								
1983	1984	1985	1986	1987	1988	1989	1990	1991	1992	
1993	1994	1995	1996	1997	1998	1999	2000	2001	2002	
2003	2004	2005	2006	2007	2008	2009	2010	2011	2012	
2003	2004	2005	2000	2007	2000	2005	2010	2011	2012	
2013	2014	2015	2016	2017	2018	2019	2020	2021	2022	

Nr.	Name	Label	Survey	period	Survey frequency	
2.10)	tvex	foreign trade volume export		984 to 1988 989 to present	Mar, Aug Mar, Jun, Oct Jan, Apr, Jul, Oct	
Wording	of the question					
					Variable description	
from 03/198	33 to 01/1990					
Expected tre	and of foreign trade volume	within the next 6 to 12 months			Export	
	end of foreign trade volume	increase	no change	decrease		

cted trer	nd of foreign tr	ade volume w	ithin the next	6 to 12 months	s (in convertil				
	- exports			increase		no change		decrease	
om 07/1991	L to present								
pected for	eign trade volu - exports	ime by the end	l of the next 6	months (in con higher	nvertible curr	rency) about the same		lower	
ime span	of the varia	ible							
ime span 1983	of the varia	1985	1986	1987	1988	1989	1990	1991	1992
			1986	1987	1988	1989	1990	1991	1992
			1986 1996	1987 	1988 1998	1989 1989 1999	1990 2000	1991 2001	1992 2002
1983	1984	1985							
1983	1984	1985							
1983 1993	1984 1994	1985 1995	1996	1997	1998	1999	2000	2001	2002

- exports

Nr.	Name	Label	Survey period	Survey frequency
_			4000	
2.11)	tvim	foreign trade volume import	1983	Mar, Aug
			from 1984 to 1988	Mar, Jun, Oct
			from 1989 to present	Jan, Apr, Jul, Oct
Wording	of the question			

										Variable description
rom 03/1983 t	to 01/1990									
	l offoroion tu		**	C to 12 months						Import
xpected trend	a of foreign tra	ade volume wi	ithin the next	6 to 12 months increase		no change		decrease		
	- imports									
rom 04/1990 t	to 01/1991									
10111 047 1990 (1004/1991									
xpected trend	d of foreign tra	ade volume wi	ithin the next	6 to 12 months	(in convertib					
	increate			increase		no change		decrease		
	- imports									
rom 07/1991 t	to present									
xpected forei	gn trade volu	me by the end	d of the next 6	months (in cor	vertible curr	encv)				
		in a sy the end		higher		about the same	2	lower		
	- imports									
Time span c	of the varia	ble								
1002	1004	1005	1096	1007	1000	1000	1000	1001	1002	
1983	1984	1985	1986	1987	1988	1989	1990	1991	1992	
1005	1000			10		1000			0000	
1993	1994	1995	1996	1997	1998	1999	2000	2001	2002	
2003	2004	2005	2006	2007	2008	2009	2010	2011	2012	
2003	2004	2005	2006	2007	2008	2009	2010	2011	2012	
2003	2004	2005	2006	2007	2008	2009	2010	2011	2012	
2003	2004	2005	2006	2007	2008	2009	2010	2011	2012	

Nr.	Name	Label	Survey period	Survey frequency
2.12)	tbal	trade balance	1983	Mar, Aug
			from 1984 to 1988	Mar, Jun, Oct
			from 1989 to present	Jan, Apr, Jul, Oct

	3 to 01/1990									
		rade balance w	vithin the next	6 to 12 month improvement		no change		deterioration		Development of the trade balance in the next 6-1. months
om 04/1990) to 04/1991									
pected dev	elopment of tr	rade balance v	vithin the next	t 6 to 12 month	ıs (in converti	ble currency)				
		irplus or decreasii urplus or increasii	ng deficit	mprovement (a	a) 	no change		deterioration (b)	
om 04/1991	to present									
nected trad	le halance wit	hin the next 6	months (in co	nvertible curre	ncv)					
					ncyj					
		init the flext o		mprovement (a		no change		deterioration (b)	
	(a) increasing su	irplus or decreasin urplus or increasin	ing deficit			no change		deterioration (b))	
	(a) increasing su	irplus or decreasi	ing deficit			no change		deterioration (b)	
	(a) increasing su	ırplus or decreasiı urplus or increasiı	ing deficit			no change		deterioration (b))	
	(a) increasing su (b) decreasing su	ırplus or decreasiı urplus or increasiı	ing deficit			no change	1990	deterioration (b	1992	
ime span	(a) increasing su (b) decreasing su of the varia	irplus or decreasir urplus or increasir able	ing deficit ng deficit	mprovement (a	a) 					
ïme span	(a) increasing su (b) decreasing su of the varia	irplus or decreasir urplus or increasir able	ing deficit ng deficit	mprovement (a	a) 					
ime span 1983 1993	(a) increasing su (b) decreasing su of the varia 1984 1994	able 1985	ing deficit ng deficit 1986 1996	1987 1997	a) 1988 1998	1989 1989 1999	1990	1991 2001	1992 2002	
ime span 1983	(a) increasing su (b) decreasing su of the varia 1984	able	ing deficit ng deficit 1986	mprovement (a	a) 1988	1989	1990	1991	1992	
⁻ ime span 1983 1993	(a) increasing su (b) decreasing su of the varia 1984 1994	able 1985	ing deficit ng deficit 1986 1996	1987 1997	a) 1988 1998	1989 1989 1999	1990	1991 2001	1992 2002	

	Name		Label				Survey per	iod		Survey frequency
2.13)	cprice		consumer pr	rices			1983 from 1984 from 1989			Mar, Aug Mar, Jun, Oct Jan, Apr, Jul, Oct
Wording	of the questi	on								
from 02/10	83 to 04/1991									Variable description
	endency of consu	imer prices wit	hin the next 6	to 12 months						Expected tendency of consumer prices within the r 6-12 months
	- accelerated									
	- constant ind - decelerated									
	 stagnation decrease 									
	n of the varia									
Time spa	n of the varia 1984	ible 1985	1986	1987	1988	1989	1990	1991	1992	
			1986	1987	1988	1989	1990	1991	1992	
			1986	1987	1988	1989	1990	1991 2001	1992 2002	
1983	1984	1985								
1983	1984	1985								
1983 1993	1984	1985	1996	1997	1998	1999	2000	2001	2002	
1983 1993	1984	1985	1996	1997	1998	1999	2000	2001	2002	
1983 1993 2003	1984 1994 1994 2004	1985 1995 2005	1996 2006	1997 2007	1998 2008	1999 2009	2000 2010	2001 2011	2002 2012	

Nr.	Name	Label	Survey period	Survey frequency
2.14)	infl	inflation rate	1990	Jul
			from 1991 to present	Jan, Apr, Jul, Oct

										Variable description
from 07/1991	L to 07/1994									
Expected infla	ation rate by t	he end of the n	ext 6 months							Expected inflation rate by the end of the next 6 months
		higher	 	about the same	e	lower	1			
							J			
from 10/1994	I to procent									
11011110/1994	to present									
Expected infla	ation rate by t	he end of the n					nth previous year	r)		
		higher		about the same		lower]			
							-			
Time span	of the varia	able								
1983	1984	1985	1986	1987	1988	1989	1990	1991	1992	
1993	1994	1995	1996	1997	1998	1999	2000	2001	2002	
2003	2004	2005	2006	2007	2008	2009	2010	2011	2012	
2013	2014	2015	2016	2017	2018	2019	2020	2021	2022	
2013	2014	2015	2010	2017	2018	2019	2020	2021	2022	

Nr.	Name	Label	Survey period	Survey frequency
2.15)	infr	inflation rate in %	1990 from 1991 to present	Jul Jan, Apr, Jul, Oct

										Variable description
from 07/1990 The rate of in	0 to 04/1991 flation will be:		%							Expected inflation rate by the end of the next 6 months in %
	1 to 07/1994 and flation by the e		t 6 months will	be:	% (p	.a.)				*20XX refers to the current year Example: If the question was asked in 2002, 20XX refers to 2002
The rate of in		age this year v	and in 10/1999 vill be:		(p.a.)					
Wording irreg The rate of in <u>and</u>		ng between age of this yea	ar will be:							
from 07/2011			will be	% (p						
Time span	of the varia	ble								
1983	1984	1985	1986	1987	1988	1989	1990	1991	1992	
1993	1994	1995	1996	1997	1998	1999	2000	2001	2002	
2003	2004	2005	2006	2007	2008	2009	2010	2011	2012	
2013	2014	2015	2016	2017	2018	2019	2020	2021	2022	

	1

Nr.	Name	Label	Survey period	Survey frequency
2.16)	irst	interest rate short-term	1983	Mar, Aug
			from 1984 to 1988	Mar, Jun, Oct
			from 1989 to present	Jan, Apr, Jul, Oct

										Variable description
from 03/1983	3 to 04/1991									
										Expected development of the short-term interest rates
Expected dev	velopment of sl	hort-term inter	est rates with	in the next 6-12	2 months					
				increase		no change		decrease		
from 07/100/	1 += 01/1000									
from 07/1992	1 10 01/1998									
Expected sho	ort-term interes	st rates by the	end of the new	t 6 months						
		strates by the		higher		about the same	5	lower		
								LJ		
from 04/1998	8 to present									
Expected inte	erest rates by t	he end of the r	next 6 months							
				higher		about the same	2	lower		
	- short-term									
	(3-month mon	ey market rates)								
										-
Time span	of the varia	able								
inite open										
1983	1984	1985	1986	1987	1988	1989	1990	1991	1992	
										1
1993	1994	1995	1996	1997	1998	1999	2000	2001	2002	

2003	3 2004	2005	2006	2007	2008	2009	2010	2011	2012
2013	3 2014	2015	2016	2017	2018	2019	2020	2021	2022

Nr.	Name		Label				Survey per	iod		Survey frequency
2.17)	irlt		interest rate	long-term			from 04/1	998 to prese	ent	Jan, Apr, Jul, Oct
Wording	<mark>of the quest</mark> i	ion								
from 04/10										Variable description
	98 to present									Expected development of the long-term interest i
Expected in	terest rates by t - long-term r		next 6 months	higher	1	about the same	2	lower		
		oonds with 10 and	l more years of m	L naturity)	I					
Time sna	n of the varia	ahle								
	n of the varia									
Time spa	n of the varia	able 1985	1986	1987	1988	1989	1990	1991	1992	
			1986	1987	1988	1989	1990	1991	1992	
			1986 1996	1987 1997	1988	1989	1990 2000	1991 2001	1992 2002	
1983	1984	1985								
1983 1993	1984	1985 1995	1996	1997	1998	1999	2000	2001	2002	
1983	1984	1985								
1983 1993	1984	1985 1995	1996	1997	1998	1999	2000	2001	2002	
1983 1993	1984	1985 1995	1996	1997	1998	1999	2000	2001	2002	

Nr.NameLabelSurvey periodSurvey frequency

2.18) (cuus	currencies US \$
---------	------	------------------

1983	Mar, Aug
from 1984 to 1988	Mar, Jun, Oct
from 1989 to present	Jan, Apr, Jul, Oct

	Variable description
from 03/1983 to 10/2000	US Dollar relation
At present, how do you judge these currencies (US-\$; DM; UK £; Yen) - in relation to this country's currency? US \$	US-Dollar relation
- overvalued - about at proper value - undervalued	
from 01/2001 to 10/2001	
At present, how do you judge these currencies - (US-\$, DM(Euro), UK£, Yen) in relation to this country's currency?	
US \$ - overvalued - about at proper value - undervalued	
from 01/2002 to 01/2003	
At present, how do you judge these currencies - (US-\$, Euro, UK£, Yen) in relation to this country's currency?	
- overvalued - about at proper value - undervalued	
from 04/2003 to present	
At present, in relation to this country's currency the following currencies (US\$, Euro, UK£, Yen) are	
- overvalued - about at proper value - undervalued	

Time span	of the varia	ble							
1983	1984	1985	1986	1987	1988	1989	1990	1991	1992
1993	1994	1995	1996	1997	1998	1999	2000	2001	2002
2003	2004	2005	2006	2007	2008	2009	2010	2011	2012
2003	2004	2003	2000	2007	2008	2005	2010	2011	2012
2013	2014	2015	2016	2017	2018	2019	2020	2021	2022

Nr.	Name	Label	Survey period	Survey frequency
2.19)	cude	currencies DM / Euro-DM (10/2000) /	1983	Mar, Aug
		DM-Euro (1/2001-10/2001) /	from 1984 to 1988	Mar, Jun, Oct
		Euro (from 1/2002)	from 1989 to present	Jan, Apr, Jul, Oct

rom 03/1983	to 10/2000									Variable description
t present, ho	w do you jud	ge these currer - overvalued - about at pro - undervalued	oper value	И; UK £; Yen) - DM	in relation to t	this country's o	currency?			DM / Euro relation
rom 01/2001 t present, ho		ge these currer	ncies - (US-\$, E	M(Euro), UK£ DM (Euro)	, Yen) in relatio	on to this coun	try's currency?)		
		- overvalued - about at pro - undervalued								
om 01/2002	to 01/2003									
t present, ho	w do you jud	ge these currer - overvalued - about at pro - undervalued	oper value	uro, UK£, Yen) Euro	in relation to	this country's o	currency?			
om 04/2003 t present, in		is country's cur - overvalued - about at pro - undervalued	oper value	owing currenci Euro	es (US\$, Euro,	UK£, Yen) are.				
ime span o	- (+									
	of the vari	able								
1983	1984	able 1985	1986	1987	1988	1989	1990	1991	1992	
1983 1993			1986 1996	1987 	1988 1998	1989 1999	1990 2000	1991	1992 2002	
	1984	1985								
1993	1984 1994	1985 1995	1996	1997	1998	1999	2000	2001	2002	

	Nr.	Name	Label	Survey period	Survey frequency
	2.20)	cuuk	currencies UK L	1983 from 1984 to 1988 from 1989 to present	Mar, Aug Mar, Jun, Oct Jan, Apr, Jul, Oct
I	Wording o	f the question			
Γ					Variable description

from 03/198	3 to 10/2000									British Pound relation
At present, h	ow do you jud	ge these curre - overvalued - about at pro - undervalue	oper value	/i; UK £; Yen) - UK £	in relation to	this country's o	currency?			
from 01/200	1 to 10/2001									
At present, h	ow do you jud	ge these curre - overvalued - about at pro - undervalue	oper value	M(Euro), UK£, UK £	Yen) in relati	on to this coun	try's currency	?		
from 01/200	2 to 01/2003									
At present, h	ow do you jud	ge these curre - overvalued - about at pro - undervalue	oper value	uro, UK£, Yen) UK £	in relation to	this country's	currency?			
from 04/200	3 to present									
At present, ir	n relation to th	is country's cu - overvalued - about at pro - undervalue	oper value	owing currencie UK £	es (US\$, Euro,	UK£, Yen) are				
	C .1									
	of the varia		1000	1007	1000	1000	1000	1001	1002	
1983	1984	1985	1986	1987	1988	1989	1990	1991	1992	
1993	1994	1995	1996	1997	1998	1999	2000	2001	2002	
2003	2004	2005	2006	2007	2008	2009	2010	2011	2012	
2013	2014	2015	2016	2017	2018	2019	2020	2021	2022	

Nr.	Name	Label	Survey period	Survey frequency
2.21)	cujp	currencies YEN	1983	Mar, Aug
			from 1984 to 1988	Mar, Jun, Oct
			from 1989 to present	Jan, Apr, Jul, Oct

	Variable description
from 03/1983 to 10/2000	
	Japanese Yen relation
At present, how do you judge these currencies (US-\$; DM; UK £; Yen) - in relation to this country's currency?	
- overvalued - about at proper value - undervalued	
from 01/2001 to 10/2001	
At present, how do you judge these currencies - (US-\$, DM(Euro), UK£, Yen) in relation to this country's currency?	
Yen	
- overvalued	
- about at proper value	
- undervalued	
from 01/2002 to 01/2003	
At present, how do you judge these currencies - (US-\$, Euro, UK£, Yen) in relation to this country's currency?	
Yen	
- overvalued	
- about at proper value	
- undervalued	
from 04/2003 to present	
At present, in relation to this country's currency the following currencies (US\$, Euro, UK£, Yen) are	

		- overvalued - about at pro - undervalued		Yen					
ime span	of the varia	able							
1983	1984	1985	1986	1987	1988	1989	1990	1991	1992
1993	1994	1995	1996	1997	1998	1999	2000	2001	2002
2003	2004	2005	2006	2007	2008	2009	2010	2011	2012
2013	2014	2015	2016	2017	2018	2019	2020	2021	2022

Nr.	Name	Label		Survey perio	d	Survey frequency
2.22)	vaus	value of US \$		1984, 1988		Mar, Jun, Oct
		_		from 1989 to	o present	Jan, Apr, Jul, Oct
Wording c	of the question					
						Variable description
irom 04/199	0* to 04/1991					
		_				Development of the US-Dollar relation
The value of	the US-\$ in relation to this increase		cted in the next 6 months to nanged decrea			* was a special question before 04/1990
	Increase					was a special question before 04/1990
om 07/199:	1 to present					
The value of	the US-S in relation to this	country's currency by the	end of the next 6 months wi	ll be		
	higher	about the				
						_
Time span	of the variable					
1983	1984 1985	1986 1987	1988 1989	9 1990	1991 1992	

1983	1984	1985	1986	1987	1988	1989	1990	1991	1992
1993	1994	1995	1996	1997	1998	1999	2000	2001	2002
2002	2004	2005	2006	2007	2009	2000	2010	2011	2012
2003	2004	2005	2006	2007	2008	2009	2010	2011	2012
2013	2014	2015	2016	2017	2018	2019	2020	2021	2022
	-							-	
			_						

Nr.	Name	Label	Survey period	Survey frequency
2.23)	dspl	domestic share prices	from 1998 to present	Jan, Apr, Jul, Oct
Wording o	f the question			

from 04/1998	to present									Variable description
The level of do	omestic share	prices by the e higher		kt 6 months will about the same		lower				Stock prices level after the next 6 months
Time span	of the varia	ble								
1983	1984	1985	1986	1987	1988	1989	1990	1991	1992	
1993	1994	1995	1996	1997	1998	1999	2000	2001	2002	
1999	1994	1995	1990	1357	1330	1333	2000	2001	2002	
2003	2004	2005	2006	2007	2008	2009	2010	2011	2012	

2013	2014	2015	2016	2017	2018	2019	2020	2021	2022

Nr.	Name	Label	Survey period	Survey frequency
2.24)	ep01	problem government policy	1983	Mar, Aug
			from 1984 to 1988 from 1989 to Jan 2002	Mar, Jun, Oct Jan, Apr, Jul, Oct
			from Apr 2002 to present	Apr, Oct

										Variable description
from 03/19	83 to 04/1991									
The most in	nportant problen	ns for the ecor	nomy in this c	country are at p	esent					Most important problems - Lack of confidence in the economic policy
	- lack of confi government's		licy							* the word "so" was omitted in 04/1998 and 07/1998; "not relevant" was omitted in 04/2002 and 10/2002
from 07/19	91 to 10/2002									** "most important" was used instead of "very important" and "also very important" was used instead of "important" in 10/2003
Please try to	o assess the impo	ortance of the				r country is facing				
	- lack of confi government's			most importan	t a	also very importa	nt i	not so important not relevant *	/	
from 04/20	03 to present									
Please try to	o assess the imp o	ortance of the	following pr	oblems the eco	nomy of you	r country is facing	g at present	t		
,.	•			very important*		important**		not so importan	t	
	- lack of confi									
	government's	economic pol	licy							
Time spa	n of the varia	ble								
1983	1984	1985	1986	1987	1988	1989	1990	1991	1992	
1000			2000				2000			
1993	1994	1995	1996	1997	1998	1999	2000	2001	2002	

2003 2004 2005 2006 2007 2008 2009 2010 2011 2012
2003 2004 2005 2006 2007 2008 2009 2010 2011 2012
2003 2004 2005 2006 2007 2008 2009 2010 2011 2012
2003 2004 2005 2006 2007 2008 2009 2010 2011 2012
2013 2014 2015 2016 2017 2018 2019 2020 2021 2022

Nr.	Name	Label	Survey period	Survey frequency
2.25)	ep02	problem insufficient demand	1983 from 1984 to 1988 from 1989 to Jan 2002 from Apr 2002 to present	Mar, Aug Mar, Jun, Oct Jan, Apr, Jul, Oct Apr, Oct

		Variable description
from 03/1983 to 04/1991		Most important problems - Insufficient demand
The most important problems for the economy in thi	is country are at present	
- insufficient demand		* the word "so" was omitted in 04/1998 and 07/1998; "not relevant" was omitted in 04/2002 and 10/2002
from 07/1991 to 10/2002		** "most important" was used instead of "very important" and "also very important" was used instead of "important" in 10/2003
Please try to assess the importance of the following	problems the economy of your country is facing at present	
- insufficient demand	most important also very important not so important / not relevant *	
from 04/2003 to present		
Please try to assess the importance of the following	problems the economy of your country is facing at present	
- insufficient demand	very important** not so important	

1983	1984	1985	1986	1987	1988	1989	1990	1991	1992
1993	1994	1995	1996	1997	1998	1999	2000	2001	2002
			_						
2003	2004	2005	2006	2007	2008	2009	2010	2011	2012
2013	2014	2015	2016	2017	2018	2019	2020	2021	2022
2015	2014	2015	2010	2017	2010	2015	2020	2021	2022

Nr.	Name	Label	Survey period	Survey frequency
2.26)	ep03	problem unemployment	1983	Mar, Aug
			from 1984 to 1988	Mar, Jun, Oct
			from 1989 to Jan 2002	Jan, Apr, Jul, Oct
			from Apr 2002 to present	Apr, Oct

$f_{rom} 02/1092 to 04/1001$	Variable description
from 03/1983 to 04/1991	Most important problems - Unemployment
The most important problems for the economy in this country are at present	
	* the word "so" was omitted in 04/1998 and 07/1998;
- unemployment	"not relevant" was omitted in 04/2002 and 10/2002
	** "most important" was used instead of "very
from 07/1991 to 10/2002	important" and "also very important" was used instead of "important" in 10/2003
Please try to assess the importance of the following problems the economy of your country is facing at present	
most important also very important not so important /	
not relevant *	
- unemployment	
from 04/2003 to present	
Please try to assess the importance of the following problems the economy of your country is facing at present	
very important** important** not so important	

ie span o	of the varia	ble								
1983	1984	1985	1986	1987	1988	1989	1990	1991	1992	
1993	1994	1995	1996	1997	1998	1999	2000	2001	2002	
2003	2004	2005	2006	2007	2008	2009	2010	2011	2012	
						_				
2013	2014	2015	2016	2017	2018	2019	2020	2021	2022	

Nr.	Name	Label	Survey period	Survey frequency
2.27)	ep04	problem inflation	1983	Mar, Aug
			from 1984 to 1988	Mar, Jun, Oct
			from 1989 to Jan 2002	Jan, Apr, Jul, Oct
			from Apr 2002 to present	Apr, Oct

	Variable description
from 03/1983 to 04/1991	
	Most important problems - Inflation
The most important problems for the economy in this country are at present	
	* the word "so" was omitted in 04/1998 and 07/1998;
- inflation	"not relevant" was omitted in 04/2002 and 10/2002
	** "most important" was used instead of "very
from 07/1991 to 10/2002	important" and "also very important" was used instead
	of "important" in 10/2003
Please try to assess the importance of the following problems the economy of your country is facing at present	

	- inflation		r	nost importan	t a	lso very importa	ant r	not so important not relevant *			
	m 04/2003 to present ase try to assess the importance of the following problems the economy of your country is facing at present										
	- inflation										
Time span											
1983	1984	1985	1986	1987	1988	1989	1990	1991	1992		
1993	1994	1995	1996	1997	1998	1999	2000	2001	2002		
2003	2004	2005	2006	2007	2008	2009	2010	2011	2012		
2003	2004	2005	2000	2007	2000	2005	2010	2011	2012		
2013	2014	2015	2016	2017	2018	2019	2020	2021	2022		

Nr.	Name	Label	Survey period	Survey frequency
2.28) ep05		problem competitiveness	1983 from 1984 to 1988 from 1989 to Jan 2002 from Apr 2002 to present	Mar, Aug Mar, Jun, Oct Jan, Apr, Jul, Oct Apr, Oct
Wording				
from 03/1	983 to 04/1991			Variable description
The most i	important problems for the	economy in this country are at present		Most important problems - Lack of international competitiveness
	- lack of international competitiveness	* the word "so" was omitted in 04/1998 and 07/1998; "not relevant" was omitted in 04/2002 and 10/2002		
from 07/1	991 to 10/2002			** "most important" was used instead of "very important" and "also very important" was used instead

from 07/1991	to 10/2002									important" and "also very important" was used instead of "important" in 10/2003
Please try to a	assess the imp	ortance of the				country is facin				
	- lack of inter competitiven		r	most importan	t al	so very importa	nt	not so important not relevant *		
from 04/2003	to present									
Please try to a	assess the imp	ortance of the				country is facin	g at presen	t		
	- lack of inter	national	V	ery important*	*	important**		not so importan	t	
	competitiven									
Time span	of the varia	able								
1983	1984	1985	1986	1987	1988	1989	1990	1991	1992	
1993	1994	1995	1996	1997	1998	1999	2000	2001	2002	
2003	2004	2005	2006	2007	2008	2009	2010	2011	2012	
2003	2004	2005	2000	2007	2008	2003	2010	2011	2012	
2013	2014	2015	2016	2017	2018	2019	2020	2021	2022	

Nr.	Name	Label	Survey period	Survey frequency
2.29)	ep06	problem trade barriers	1983	Mar, Aug
			from 1984 to 1988	Mar, Jun, Oct
			from 1989 to Jan 2002	Jan, Apr, Jul, Oct
			from Apr 2002 to present	Apr, Oct

										Variable description
from 03/198	33 to 04/1991									
		. .								Most important problems - Trade barriers to exports
The most in	portant proble	ms for the ecor	nomy in this co	ountry are at pr	resent					* the word "so" was omitted in 04/1998 and 07/1998;
	- trade barrie	ers to exports								"not relevant" was omitted in 04/1998 and 07/1998, "not relevant" was omitted in 04/2002 and 10/2002
	91 to 10/2002 Dassess the imp	portance of the	** "most important" was used instead of "very important" and "also very important" was used instead of "important" in 10/2003							
				most important		so very import		ot so importan	nt /	
	- trade barrie	ers to exports]	not relevant *	*	
from 04/200	03 to present									
Please try to	o assess the imp	oortance of the							. 1	
	- trade barrie	ers to exports	v	ery important*		important**	r]	iot so importai		
	_									
Time spar	n of the varia	able								
1983	1984	1985	1986	1987	1988	1989	1990	1991	1992	
1000		1000	1000		1000		1000			
										-
1993	1994	1995	1996	1997	1998	1999	2000	2001	2002	
2003	2004	2005	2006	2007	2008	2009	2010	2011	2012	
		2045	2016	2017	2018	2019	2020	2021	2022	-
2013	2014	2015	2016	2017	2010	2015	2020	2021	2022	
2013	2014	2015	2016	2017	2010	2013	2020	2021	2022	
2013	2014	2015	2016	2017	2010	2013	2020	2021	2022	

Name	Label	Survey period	Survey frequency
		1002	
epu/	problem skilled labour	1983	Mar, Aug
		from 1984 to 1988	Mar, Jun, Oct
		from 1989 to Jan 2002	Jan, Apr, Jul, Oct
	Name ep07		ep07 problem skilled labour 1983 from 1984 to 1988

										Variable description
from 03/198	3 to 04/1991									
The most im	portant probler	ns for the ecor	nomy in this co	untry are at n	resent					Most important problems - Lack of skilled labour
The most m	portant probler			untry une ut pi	csem					* the word "so" was omitted in 04/1998 and 07/1998;
	- lack of skille	ed labour								"not relevant" was omitted in 04/2002 and 10/2002
										** !!
from 07/199	1 to 10/2002									** "most important" was used instead of "very important" and "also very important" was used instead
	,									of "important" in 10/2003
Please try to	assess the imp	ortance of the								
			r	nost importan	t al	lso very import	ant n	ot so important not relevant *		
	- lack of skille	ed labour					1			
						L	1	·		
(/a.a.)	.									
from 04/200	3 to present									
Please try to	assess the imp	ortance of the	following pro	blems the eco	nomy of your	country is faci	ng at present			
			V	ery important*	*	important**	, ''	not so importar	nt	
	- lack of skille	ed labour					J			
Time span	of the varia	ible								
1983	1984	1985	1986	1987	1988	1989	1990	1991	1992	
1505	1001	1900	1900	1507	1900	1909	1990	1001	1002	
1002	1004	1005	1000	1007	1000	1000	2000	2001	2002	
1993	1994	1995	1996	1997	1998	1999	2000	2001	2002	
2003	2004	2005	2006	2007	2008	2009	2010	2011	2012	
2013	2014	2015	2016	2017	2018	2019	2020	2021	2022	
										l

Nr.	Name		Label				Survey pe	riod		Survey frequency
2.31)	ep08		problem pub	lic deficits				4 to 1988 9 to Jan 2002 2002 to presen	t	Mar, Jun, Oct Jan, Apr, Jul, Oct Apr, Oct
Wording	g of the questio	n								
from 02/10	984 to 04/1991									Variable description
		c for the eco	omu in this sa		cont					Most important problems - Public deficits
ine most i	mportant problem				sent					* the word "so" was omitted in 04/1998 and 07/1998 "not relevant" was omitted in 04/2002 and 10/2002
from 07/19	991 to 10/2002									** "most important" was used instead of "very important" and "also very important" was used inste
Please try	to assess the impo	rtance of the								of "important" in 10/2003
			r	nost important	а	ilso very importa	int r	not so important / not relevant *		
	- public deficits	S								
		S								
	003 to present									
		rtance of the		blems the econo ery important**	omy of you	r country is facir important**				
Please try	003 to present to assess the impo	rtance of the s			omy of you					
Please try	003 to present to assess the impo - public deficits	rtance of the s			omy of you 1988				1992	
Please try	003 to present to assess the impo - public deficits an of the variab	rtance of the s	Ve	ery important**		important**		not so important	1992	
Please try	003 to present to assess the impo - public deficits an of the variab	rtance of the s	Ve	ery important**		important**		not so important	1992	
Please try Time spa 1983	003 to present to assess the impo - public deficits an of the variab 1984	rtance of the s Dle 1985	1986	ery important** 1987	1988	important**	1990	not so important 1991		
Please try Time spa 1983	003 to present to assess the impo - public deficits an of the variab	rtance of the s Dle 1985	1986	ery important** 1987	1988	important**	1990	not so important 1991		
Please try Time spa 1983	003 to present to assess the impo - public deficits an of the variab 1984	rtance of the s ble 1985 1995	1986 1996	ery important** 1987 1997	1988	important** 1989 1989 1999	1990	not so important 1991 2001	2002	

Nr.	Name	Label		Survey per	iod	Survey frequency
2.32)	ep09	problem for	eign debts	from 1984	to 1988	Mar, Jun, Oct
					to Jan 2002	Jan, Apr, Jul, Oct
				from Apr 2	2002 to present	Apr, Oct
Wording	of the question	l				
from 02/10	84 to 04/1991					Variable description
	0,100,1001					Most important problems - Foreign debts
The most ir	nportant problems	for the economy in this c	ountry are at present			
	- foreign debts					* the word "so" was omitted in 04/1998 and 07/199 "not relevant" was omitted in 04/2002 and 10/2002
						** "most important" was used instead of "very
from 07/19	91 to 10/2002					important" and "also very important" was used inst
						of "important" in 10/2003
Please try t	o assess the import	ance of the following pro	blems the economy of your co	untry is facing at present		of "important" in 10/2003
Please try t	o assess the import			very important no	ot so important /	of "important" in 10/2003
Please try t				very important no	ot so important / not relevant *	of "important" in 10/2003
Please try t	o assess the import - foreign debts			very important no		of "important" in 10/2003
	- foreign debts			very important no		of "important" in 10/2003
				very important no		of "important" in 10/2003
from 04/20	- foreign debts 103 to present	ance of the following pro	most important also v	very important no		of "important" in 10/2003
from 04/20	- foreign debts 103 to present to assess the import	ance of the following pro	most important also v	very important no		of "important" in 10/2003
from 04/20	- foreign debts 103 to present	ance of the following pro	most important also v	very important no	not relevant *	of "important" in 10/2003
from 04/20	- foreign debts 103 to present to assess the import	ance of the following pro	most important also v	very important no	not relevant *	of "important" in 10/2003
from 04/20 Please try t	- foreign debts 103 to present to assess the import - foreign debts	ance of the following pro v	most important also v	very important no	not relevant *	of "important" in 10/2003
from 04/20 Please try t	- foreign debts 103 to present to assess the import	ance of the following pro v	most important also v	very important no	not relevant *	of "important" in 10/2003
from 04/20 Please try t	- foreign debts 103 to present to assess the import - foreign debts	ance of the following pro v	most important also v	very important no	not relevant *	992
from 04/20 Please try t Time spa	- foreign debts 003 to present to assess the import - foreign debts	ance of the following pro v	most important also v	very important no	not relevant *	
from 04/20 Please try t Time spa	- foreign debts 003 to present to assess the import - foreign debts	ance of the following pro v	most important also v	very important no	not relevant *	

2003	2004	2005	2006	2007	2008	2009	2010	2011	2012
2013	2014	2015	2016	2017	2018	2019	2020	2021	2022

Nr.	Name	Label	Survey period	Survey frequency	
2.33)	ep10	problem capital shortage	from 1990 to Jan 2002	Jan, Apr, Jul, Oct	
			from Apr 2002 to present	Apr, Oct	

										Variable description
from 04/1990	to 04/1991									
		C 11								Most important problems - Capital shortage
The most imp	ortant probler	ns for the ecor	iomy in this co	ountry are at pro	esent					* the word "so" was omitted in 04/1998 and 07/1998;
	- capital shor	tage								"not relevant" was omitted in 04/2002 and 10/2002
			l							
										** "most important" was used instead of "very
from 07/1991	to 10/2002									important" and "also very important" was used instead
		euteure of the	fallowing and	hlaws tha acam		n aan at muin fa ai a				of "important" in 10/2003
Please try to a	issess the imp	ortance of the		blems the econ nost important		r country is facin Ilso very importa		ot so important /		
			I	nost important	a		int ii	not relevant *		
	- capital shor	tage								
from 04/2003	to present									
Please try to a	issess the imp	ortance of the	following pro	blems the econ	omy of you	r country is facin	g at present			
				ery important*		important**		not so important		
	- capital shor	tage								
Time span	of the varia	hlo								
Time span		DIE								
1983	1984	1985	1986	1987	1988	1989	1990	1991	1992	
1002	1004	1005	1000	1007	1000	1000	2000	2001	2002	4
1993	1994	1995	1996	1997	1998	1999	2000	2001	2002	

l										
	2003	2004	2005	2006	2007	2008	2009	2010	2011	2012
	2013	2014	2015	2016	2017	2018	2019	2020	2021	2022
	2015	2014	2015	2010	2017	2010	2019	2020	2021	2022

Nr.	Name		Label				Survey pe	riod		Survey frequency
2.34)	ep11		problem cor	ruption			since Apr	2016		Apr, Oct
Wording	of the questi	on								
since 04/20	016									Variable description
Please try t	to assess the imp	ortance of the	following pro	blems the ecor	nomy of your	country is facir	ng at present			Most important problems - Corruption
	- corruption			very important	:	important		not so importar	t	
Timo sos	on of the verie									
	an of the varia									
Time spa	an of the varia	able 1985	1986	1987	1988	1989	1990	1991	1992	
			1986	1987	1988	1989	1990	1991	1992	
			1986	1987 1997	1988 1998	1989	1990	1991 	1992 2002	
1983	1984	1985								
1983	1984	1985								
1983 1993	1984	1985	1996	1997	1998	1999	2000	2001	2002	
1983 1993	1984	1985	1996	1997	1998	1999	2000	2001	2002	

Nr.	Name		Label				Survey per	iod		Survey frequency
2.35)	cfi1		climate forei	gn investors, a	at present		1983 from 1984 from 1989			Mar, Aug Mar, Jun, Oct Jan, Apr, Jul, Oct
Nording o	of the questi	on								
rom 03/198	33 to 04/1991									Variable description
	for foreign inve									Climate for foreign investors (in present)
				favourablle		neither / nore		unfavourable]	
Time spar	n of the varia	ble]	
Time span	n of the varia 1984	ble 1985	1986	1987	1988	1989	1990	1991	1992	
			1986]	
			1986]	
1983	1984	1985		1987	1988	1989	1990	1991	1992	
1983	1984	1985		1987	1988	1989	1990	1991	1992	
1983 1993	1984	1985 1995	1996	1987	1988	1989	1990	1991	1992 2002	

2.20) of i2 Aug	Nr.	Name	Label	Survey period	Survey frequency
2.20) of i 2 and a line to fore instanting instanting and Conservation 1082					
2.36) CIIZ Climate foreign investors, next 6 months 1983 Ivial, Aug	2.36)	cfi2	climate foreign investors, next 6 months	1983	Mar, Aug
from 1984 to 1988 Mar, Jun, Oct				from 1984 to 1988	Mar, Jun, Oct
from 1989 to 1991 Jan, Apr, Jul, Oct				from 1989 to 1991	Jan, Apr, Jul, Oct

	Variable description

from 03/1983 The climate fo		stors in the ind	lustrial sector	of this country	from now:					Climate for foreign investors (in the next 6 months)
expected deve	-		2 months	improvement		no change		decrease		
from 04/1990	to 04/1991									
The climate for expected deve			2 months	of this country improvement	from now:	no change		deterioration		
Time span	of the varia	ble								
1983	1984	1985	1986	1987	1988	1989	1990	1991	1992	
1993	1994	1995	1996	1997	1998	1999	2000	2001	2002	
2003	2004	2005	2006	2007	2008	2009	2010	2011	2012	
2013	2014	2015	2016	2017	2018	2019	2020	2021	2022	

Nr.	Name	Label	Survey period	Survey frequency
2.37)	cfi3	climate foreign investors, at present, legal	from 1991 to 2001 from 2002 to present	Jan, Apr, Jul, Oct Jan, Jul
Wording	of the question			

										Variable description
from 07/1991	1 to present									
Please try to :	assess the imp	ortance of the	following fact	ors which influ	ence the cli	mate for foreign	investors in t	his country.		Climate for foreign investors (in present, legally)
	assess the mp			absent		low	investors in t	high		
	for foreign fir	iistrative restric ms to invest in or to repatriate	this							
Time span	of the varia	1985	1986	1987	1988	1989	1990	1991	1992	
1993	1994	1995	1996	1997	1998	1999	2000	2001	2002	
2003	2004	2005	2006	2007	2008	2009	2010	2011	2012	
2013	2014	2015	2016	2017	2018	2019	2020	2021	2022	

	Name	Label	Survey period	Survey frequency
2.38)	cfi4	climate foreign investors, at present,	from 1991 to 2001	Jan, Apr, Jul, Oct
		political	from 2002 to present	Jan, Jul
Wording	of the question			
from 07/199	1 to present			Variable description
,				Climate for foreign investors (in present, politically)
Please try to	assess the importance of the	ne following factors which influence the climate for fore	ign investors in this country:	
		absent low	high	
	At present,			
	in present,			
	- political instability is			

1000	1001	4005	4000	4007	4000	4000	4000	4004	4000
1983	1984	1985	1986	1987	1988	1989	1990	1991	1992
1993	1994	1995	1996	1997	1998	1999	2000	2001	2002
1555	1331	1555	1550	1337	1990	1555	2000	2001	2002
2003	2004	2005	2006	2007	2008	2009	2010	2011	2012
2013	2014	2015	2016	2017	2018	2019	2020	2021	2022

Nr.	Name	Label	Survey period	Survey frequency
2.39)	cfi5	climate foreign investors, next 6 months, legal	from 1991 to 2001 from 2002 to present	Jan, Apr, Jul, Oct Jan, Jul

from 07/1991	L to present									Variable description Climate for foreign investors (in the next 6 months,
Please try to a	assess the imp	ortance of the	following fac	tors which influ	ence the clim	nate for foreign	investors in	this country:		legally)
	By the end of - legal/admir for foreign fir	f the next 6 m nistrative restr ms to invest ir or to repatriate	onths, ictions i this	lower		about the same		higher		
	of the varia									
1983	1984	1985	1986	1987	1988	1989	1990	1991	1992	

1993	1994	1995	1996	1997	1998	1999	2000	2001	2002
2003	2004	2005	2006	2007	2008	2009	2010	2011	2012
2013	2014	2015	2016	2017	2018	2019	2020	2021	2022

Nr.	Name		Label				Survey per	iod		Survey frequency
2.40)	cfi6		climate forei political	ign investors,	next 6 mont		from 1991 from 2002	to 2001 to present		Jan, Apr, Jul, Oct Jan, Jul
Wordin	ng of the questi	on								
	'1991 to present y to assess the imp	ortance of the	following fact	ors which influ	ence the clim	ate for foreigr	1 investors in 1	his country:		Variable description Climate for foreign investors (in the next 6 month politically)
	By the end of	f the next 6 mo tability will be	onths,	lower		about the sam		, higher]	
										-
Time s	pan of the varia	able	I							
Time sp		able 1985	1986	1987	1988	1989	1990	1991	1992	
	3 1984		1986 1996	1987 1997	1988 1998	1989 1999	1990 2000	1991 	1992 2002	
1983	3 1984 3 1994	1985								
1983	3 1984 3 1994 3 2004	1985 1995	1996	1997	1998	1999	2000	2001	2002	

Nr.	Name	Label	Survey period	Survey frequency	
2.41)	imep	important measures of economic policy	from 1992 to 2003	Jan, Jul*	

										Variable description
from 04/1990	to 07/1991									
						C		2		Important measures of economic policy
Are there any (Example: dev				o be expected	in this country	y for the next 6	to 12 months	?		* except for 07/1998, 07/2002, 07/2003
(Example: dev	aluation, impo	Dirtrestrictions	ell.)	no		yes				· except for 07/1998, 07/2002, 07/2003
						yes				
from 01/1992	to 01/2003									
Are there any	important me	asures of ecor	nomic nolicy t	o ho ovnoctod	in this country	y for the next 6	months?			
(Example: dev				o be expected			monuis:			
(,	no		yes				
Time span	of the varia	hle								
Thire span										
1983	1984	1985	1986	1987	1988	1989	1990	1991	1992	
1002	1004	1005	1000	1007	1000	1000	2000	2001	2002	
1993	1994	1995	1996	1997	1998	1999	2000	2001	2002	
2003	2004	2005	2006	2007	2008	2009	2010	2011	2012	
2012	2014	2015	2016	2017	2010	2010	2020	2021	2022	
2013	2014	2015	2016	2017	2018	2019	2020	2021	2022	

Nr.	Name	Label	Survey period	Survey frequency
2.42)	cstrcred	constraint on supply of bank credit to firms	from 2013	Jan, Jul

									Variable description
			o firms in this o	country constra	ained by bank	-specific facto	rs		
		not constrained [1]	moderately constrained [2]	strongly constrained [3]					
of the varia	ble								
1984	1985	1986	1987	1988	1989	1990	1991	1992	
1994	1995	1996	1997	1998	1999	2000	2001	2002	
2004	2005	2006	2007	2008	2009	2010	2011	2012	
2014	2015	2016	2017	2018	2019	2020	2021	2022	
,	what extent is banks' health of of the varia 1984 1994 2004	what extent is the supply o banks' health or banking reg	what extent is the supply of bank credit to banks' health or banking regulation)? Inot constrained [1] 1984 1985 1986 1994 1995 1996 2004 2005 2006	what extent is the supply of bank credit to firms in this of banks' health or banking regulation)?	what extent is the supply of bank credit to firms in this country constrained banks' health or banking regulation)? Inot moderately strongly constrained [1] [2] [3] [3] [1] [2] [3] [3] [3] [3] [3] [3] [3] [3	what extent is the supply of bank credit to firms in this country constrained by bank banks' health or banking regulation)?	what extent is the supply of bank credit to firms in this country constrained by bank-specific factor banks' health or banking regulation)? Image: constrained constrained constrained constrained [1] [2] [3] [1] [2] [3] Image: constrained constrained constrained [2] [3] Image: constrained constrained constrained [3] [3] Image: constrained constrained constrained constrained [3] [3] Image: constrained constrained constrained constrained [3] [3] Image: constrained	what extent is the supply of bank credit to firms in this country constrained by bank-specific factors banks' health or banking regulation)? Image: not constrained constrained constrained [1] strongly constrained [3] [1] [2] [3] [1] [2] [3] [1] [2] [3] [1] [2] [3] [1] [2] [3] [1] [2] [3] [1] [2] [3] [2] [3] [3] [3] [3] [3] [1] [2] [3] [1] [2] [3] [1] [2] [3] [2] [3] [3] [3] [3] [3] [4] [1] [2] [1] [2] [3] [3] [3] [3] [4] [1] [2] [3] [1] [2] [3] [3] [1] [1] [2] [3] [1] [1] [2] [3] [1] [1] [1] [3]	what extent is the supply of bank credit to firms in this country constrained by bank-specific factors banks' health or banking regulation)? Inot moderately strongly constrained constrained [1] [2] [3] [3] 194 1985 1986 1987 1988 1989 1990 1991 1992 1984 1985 1986 1987 1988 1989 1990 2000 2001 2002 1994 1995 1996 1997 1998 1999 2000 2001 2002 2004 2005 2006 2007 2008 2009 2010 2011 2012

Nr.	Name	Label	Survey period	Survey frequency
2.43)	gdpn	growth of GDP (%) (with decimal points)	from 1984 to 1988 1989 from 1990 to present*	Mar Jul Apr

n 01/1000) to present									Variable description
	wth of real Gro	ss Domestic P	roduct (GDP) i	n XXXX/this ye	ear** (in %)					Expected real GDP growth
ne span	of the varia	ble								* was asked as a special question before; except for 1998 when the question was asked as a special question on the Asian crisis
1983	1984	1985	1986	1987	1988	1989	1990	1991	1992	**XXXX is the current year; "this year" is used since 2001
1993	1994	1995	1996	1997	1998	1999	2000	2001	2002	
2003	2004	2005	2006	2007	2008	2009	2010	2011	2012	
	200.	2000	2000	200.	2000	2005	2010			
2013	2014	2015	2016	2017	2018	2019	2020	2021	2022	

Nr.	Name	Label	Survey period	Survey frequency
2.44)	gdpf	expected growth of real GDP	1983	Aug
			from 1984 to present	Oct

Wording of the question

				Variable description
from 08/1983 to 10/2001				
Expected average annual growth of real G	ross Domestic Product (GDP) over the n	ext 3 to 5 years	(own estimate)	
	High growth (it is%)	[1]		

Moderate growth (3 - 5 %)	[2]	
Low growth (1 - 2%)	[3]	
Stagnation	[4]	
Low decrease (1 - 2 %)	[5]	
High decrease (it is%)	[6]	

from 10/2002 to present

Expected average annual growth of real Gross Domestic Product (GDP) over the next 3 to 5 years (own estimate)

High growth (more than 5%)	[1]
Moderate growth (2.5 to 5 %)	[2]
Low growth (0.6 to 2.4%)	[3]
Stagnation (-0.5 to +0.5%)	[4]
Low decrease (-2.4 to -0.6%)	[5]
High decrease (more than -2.5%)	[6]
	Moderate growth (2.5 to 5 %) Low growth (0.6 to 2.4%) Stagnation (-0.5 to +0.5%) Low decrease (-2.4 to -0.6%)

Time spar	n of the	variat	ble
-----------	----------	--------	-----

1983	1984	1985	1986	1987	1988	1989	1990	1991	1992
1993	1994	1995	1996	1997	1998	1999	2000	2001	2002
2003	2004	2005	2006	2007	2008	2009	2010	2011	2012
2013	2014	2015	2016	2017	2018	2019	2020	2021	2022
2010		2010	_310			2010	_320	_0_1	

Nr	Name	Lahel	

INI.	Name	Label	Survey period	Survey nequency	
2.45)	gdpfpct	expected growth rate of real GDP (%)	1983	Aug	
2.43)	gupiper	copected growth rate of real Obi (70)		Aug	
			from 1984 to present	Oct	
				•••	

			Variable description
m 08/1983 to 10/2001			Variable contains all numbers which were filled in the
bected average annual growt	n of real Gross Domestic Product (GDP) over the next 3 to 5 yea	rs (own estimate)	blanks
	High growth (it is%)		
	Moderate growth (3 - 5 %)		
	Low growth (1 - 2%)		
	Stagnation		
	Low decrease (1 - 2 %)		
	High decrease (it is%)		
m 10/2002 to procent			
m 10/2002 to present			
	n of real Gross Domestic Product (GDP) over the next 3 to 5 yea	rs (own estimate)	
	High growth (more than 5%)	rs (own estimate) it is%	
	High growth (more than 5%)		
	High growth (more than 5%) Moderate growth (2.5 to 5 %)		
	High growth (more than 5%) Moderate growth (2.5 to 5 %) Low growth (0.6 to 2.4%)		
om 10/2002 to present pected average annual growt	High growth (more than 5%) Moderate growth (2.5 to 5 %) Low growth (0.6 to 2.4%) Stagnation (-0.5 to +0.5%)		

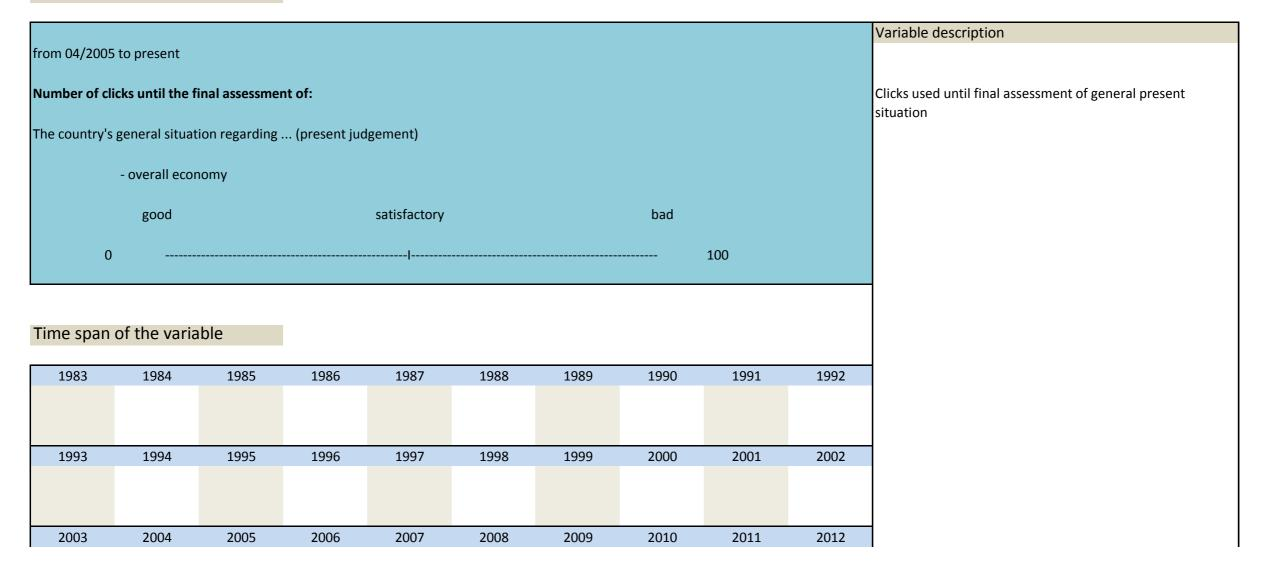
1983	1984	1985	1986	1987	1988	1989	1990	1991	1992
1993	1994	1995	1996	1997	1998	1999	2000	2001	2002
2003	2004	2005	2006	2007	2008	2009	2010	2011	2012
2000	2001	2000	2000	2007	2000	2005	2010	2011	2012
2013	2014	2015	2016	2017	2018	2019	2020	2021	2022

Nr.	Name	Label	Survey period	Survey frequency	
2.46)	gson_vas	VAS present situation	from 04/2005 to present	Jan, Apr, Jul, Oct	

										Variable description
from 04/2005	to present									
The country's	general situat	tion regarding	General present situation assessed on analogue scale							
	- overall eco	nomy								
	good			satisfactory			bad			
0								100		
Time span	of the varia	able								
1983	1984	1985	1986	1987	1988	1989	1990	1991	1992	
4000	4004	4005	1000	1007	1000	4000	2000	2004	2002	
1993	1994	1995	1996	1997	1998	1999	2000	2001	2002	

2003	2004	2005	2006	2007	2008	2009	2010	2011	2012
2013	2014	2015	2016	2017	2018	2019	2020	2021	2022

Nr.	Name	Label	Survey period	Survey frequency
2.47)	click1	clicks gson_vas	from 04/2005 to present	Jan, Apr, Jul, Oct



2013	2014	2015	2016	2017	2018	2019	2020	2021	2022

Nr.	Name	Label	Survey period	Survey frequency
2.48)	gsof_vas	VAS expectations	from 04/2005 to present	Jan, Apr, Jul, Oct
2.40)	g301_va3	VAS expectations		

									Variable description
to present									Fundational static second on an element of
general situat	ion regarding .	Expected general situation assessed on analogue scale							
- overall econ	omy								
good			satisfactory			bad			
			1				100		
of the varia	hle								
1984	1985	1986	1987	1988	1989	1990	1991	1992	
1994	1995	1996	1997	1998	1999	2000	2001	2002	
2004	2005	2006	2007	2008	2009	2010	2011	2012	
2014	2015	2016	2017	2018	2019	2020	2021	2022	
	- overall econ good of the varia 1984 1994	general situation regarding . - overall economy good 	general situation regarding (from now o - overall economy good 	general situation regarding (from now on: expected si - overall economy good satisfactory 	general situation regarding (from now on: expected situation by the - overall economy good satisfactory 	general situation regarding (from now on: expected situation by the end of the nex - overall economy good satisfactory 	general situation regarding (from now on: expected situation by the end of the next 6 months) - overall economy good satisfactory bad 	general situation regarding (from now on: expected situation by the end of the next 6 months) - overall economy good satisfactory bad 100 of the variable 1984 1985 1986 1987 1988 1989 1990 1991 1994 1995 1996 1997 1998 1999 2000 2001 1994 1995 1996 1997 1998 1999 2000 2001 2004 2005 2006 2007 2008 2009 2010 2011	general situation regarding (from now on: expected situation by the end of the next 6 months) - overall economy good satisfactory bad

Nr.	Name	Label	Survey period

2.49)	click2	clicks gsof_vas
-------	--------	-----------------

from 04/2005 to present

Jan, Apr, Jul, Oct

from 04/2005	to present									Variable description
Number of cliven			Clicks used until final assessment of expected general situation							
	- overall econ	nomy								
	good			satisfactory			bad			
0								100		
Time span	of the varia	ble								
1983	1984	1985	1986	1987	1988	1989	1990	1991	1992	
1993	1994	1995	1996	1997	1998	1999	2000	2001	2002	
2003	2004	2005	2006	2007	2008	2009	2010	2011	2012	
2013	2014	2015	2016	2017	2018	2019	2020	2021	2022	

Nr.	Name	Label	Survey period	Survey frequency
2.50)	gson_vasb	VAS present situation (test)	Okt 07	once

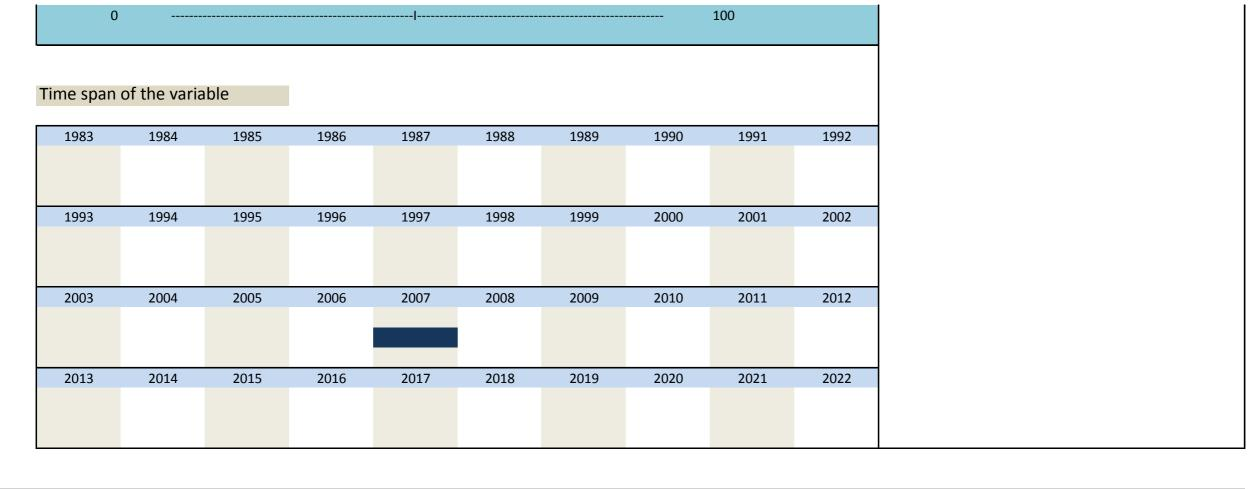
										Variable description
n 04/2005	to present									
country's	general situati	on regarding .	(present jud	gement)						General present situation assessed on analogue scale
country s	general situati	on regarding .	(present juu	gement						
	- overall econ	omy								
	good			satisfactory			bad			To test the reliability of the slider data the question was posed twice in October 2007. Therefore this is a
	good			Satisfactory			bau			test for 2.45) gson_vas
0								100		
										-
ne span (of the varia	ble								
										-
1983	1984	1985	1986	1987	1988	1989	1990	1991	1992	
1993	1994	1995	1996	1997	1998	1999	2000	2001	2002	
1993	1994	1995	1996	1997	1998	1999	2000	2001	2002	
1993 2003	1994 2004	1995 2005	1996 2006	1997 2007	1998 2008	1999 2009	2000 2010	2001	2002 2012	
2003	2004	2005	2006	2007	2008	2009	2010	2011	2012	

Nr.	Name	Label	Survey period	Survey frequency
2.51)	click1b	clicks gson_vasb (test)	Okt 07	once
Wordin	g of the question			
				Variable description
from 04/2	2005 to present			
Number o	of clicks until the final as	ssessment of:	Clicks used until final assessment of general present	
The count	try's general situation re	garding (present judgement)		situation

- overall economy good 0			satisfactory			bad	100		To test the reliability of the slider data the question was posed twice in October 2007. Therefore this is a test for 2.46) click1	
ne span	of the varia	ble								
1983	1984	1985	1986	1987	1988	1989	1990	1991	1992	
1993	1994	1995	1996	1997	1998	1999	2000	2001	2002	
2003	2004	2005	2006	2007	2008	2009	2010	2011	2012	
2013	2014	2015	2016	2017	2018	2019	2020	2021	2022	

Nr.	Name	Label	Survey period	Survey frequency
2.52)	gsof_vasb	VAS expectations (test)	Okt 07	once

			Variable description
from 04/2005 to present			
The country's general situation regarding	(from now on: expected situation by the	Expected general situation assessed on analogue scale	
- overall economy			
			To test the reliability of the slider data the question
good	satisfactory	bad	was posed twice in October 2007. Therefore this is a
			test for 2.47) gsof_vas



Nr. Name Label Survey period Su	urvey frequency
2.53) click2b clicks gsof_vasb (test) Okt 07 on	nce

from 04/2005	to present		Variable description							
Number of cli	icks until the f	inal assessmer	Clicks used until final assessment of expected general situation							
The country's general situation regarding (from now on: expected situation by the end of the next 6 months)										
	- overall economy									
	good			satisfactory		bad				To test the reliability of the slider data the question was posed twice in October 2007. Therefore this is a
0						100				test for 2.48) click2
Time span of the variable										
1983	1983 1984 1985		1986	1987	1988	1989	1990	1991	1992	

1993	1994	1995	1996	1997	1998	1999	2000	2001	2002
2003	2004	2005	2006	2007	2008	2009	2010	2011	2012
2005	2001	2005	2000	2007	2000	2005	2010	2011	2012
2013	2014	2015	2016	2017	2018	2019	2020	2021	2022

2.54) infm expected inflation medium term

from 10/2014 to present

10/2014										Variable description
10/2011		rage annual gro e ars (own estim	Expected GDP growth rate in the next 3-5 years							
	will be		% (p.a.)							
	-									
Time span	n of the varia	able								
1983	1984	1985	1986	1987	1988	1989	1990	1991	1992	
1993	1994	1995	1996	1997	1998	1999	2000	2001	2002	
2003	2004	2005	2006	2007	2008	2009	2010	2011	2012	
2013	2014	2015	2016	2017	2018	2019	2020	2021	2022	1

		1	1

3. Special questions

Nr.	Name	Label	Survey period	Survey frequency
3.1)	rq_1	default treatment question 1	since 2013	irregularly

Wording of the question

e 04/2013	}									Variable description
		efault (or debt i public creditor ors?								
		Internation	nal Monetary	Fund, IMF	yes [1]	no [2]				
	of the varia									
1983	1984	1985	1986	1987	1988	1989	1990	1991	1992	
1993	1994	1995	1996	1997	1998	1999	2000	2001	2002	
2003	2004	2005	2006	2007	2008	2009	2010	2011	2012	
2013	2014	2015	2016	2017	2018	2019	2020	2021	2022	

Nr.	Name	Label	Survey period	Survey frequency
3.2)	rq_2	default treatment question 2	since 2013	irregularly

Wording of the question

nce 04/2013										Variable description
		efault (or debt public creditor prs ?								
		Permane	ent rescue faci	lity, ESM	yes [1]	no [2]				
me span (of the varia	able								
1983	1984	1985	1986	1987	1988	1989	1990	1991	1992	
1993	1994	1995	1996	1997	1998	1999	2000	2001	2002	
2003	2004	2005	2006	2007	2008	2009	2010	2011	2012	
2013	2014	2015	2016	2017	2018	2019	2020	2021	2022	

	Name		Label				Survey per	iod		Survey frequency
	2				_		. 2012			
3.3)	rq_3		default treat	ment questic	on 3		since 2013			irregularly
Wording	g of the quest	ion								
vorung	s of the quest	1011								
since 04/20	013									Variable description
,				с I		-				
		lefault (or debt g public creditor								
	sector credit	ors?								
					yes	no				
		Tempora	ary rescue facil	lity, EFSF	[1]	[2]				
							J			
]			
Time cos	an of the veri]			
Time spa	an of the varia	able]			
Time spa	an of the varia	able 1985	1986	1987	1988	1989	1990	1991	1992	
			1986	1987	1988	1989	1990	1991	1992	
1983	1984	1985								
			1986	1987	1988	1989	2000	1991	1992 2002	
1983	1984	1985								
1983	1984	1985								
1983 1993	1984	1985	1996	1997	1998	1999	2000	2001	2002	
1983 1993 2003	1984 1994 1994 2004	1985 1995 2005	1996 2006	1997 2007	1998 2008	1999 2009	2000	2001 2011	2002 2012	
1983 1993	1984	1985	1996	1997	1998	1999	2000	2001	2002	

Nr.	Name	Label	Survey period	Survey frequency
3.4)	rq_4	default treatment question 4	since 2013	irregularly

										Variable description
since 04/202	13									
							onetary union,			
			rs to get prefe	rred treatmen	t (i.e. have ser	nior status), e	each compared	to private		
	sector credit	ors?								
						1	_			
					yes	no				
						[0]				
		European C	Jnion (EFSM a	nd bilateral)	[1]	[2]				
							-			
										-
Time spar	n of the varia	able								
and open										
1983	1984	1985	1986	1987	1988	1989	1990	1991	1992	1
										1
1993	1994	1995	1996	1997	1998	1999	2000	2001	2002	
1993	1994	1995	1996	1997	1998	1999	2000	2001	2002	
1993	1994	1995	1996	1997	1998	1999	2000	2001	2002	
1993 2003	1994	1995 2005	1996 2006	1997 2007	1998 2008	1999 2009	2000	2001 2011	2002	
2003	2004	2005	2006	2007	2008	2009	2010	2011	2012	
2003	2004	2005	2006	2007	2008	2009	2010	2011	2012	
2003	2004	2005	2006	2007	2008	2009	2010	2011	2012	
2003	2004	2005	2006	2007	2008	2009	2010	2011	2012	
2003	2004	2005	2006	2007	2008	2009	2010	2011	2012	

rq_5 since 2013 irregularly 3.5) default treatment question 5 Wording of the question Variable description

•	lebt restructuring) of a membe ditors to get preferred treatme	•	•	
Europea	n System of Central Banks (incl. ECB)	yes	no	
A) Collat	eralized Refinancing Operation	s[1]	[2]	

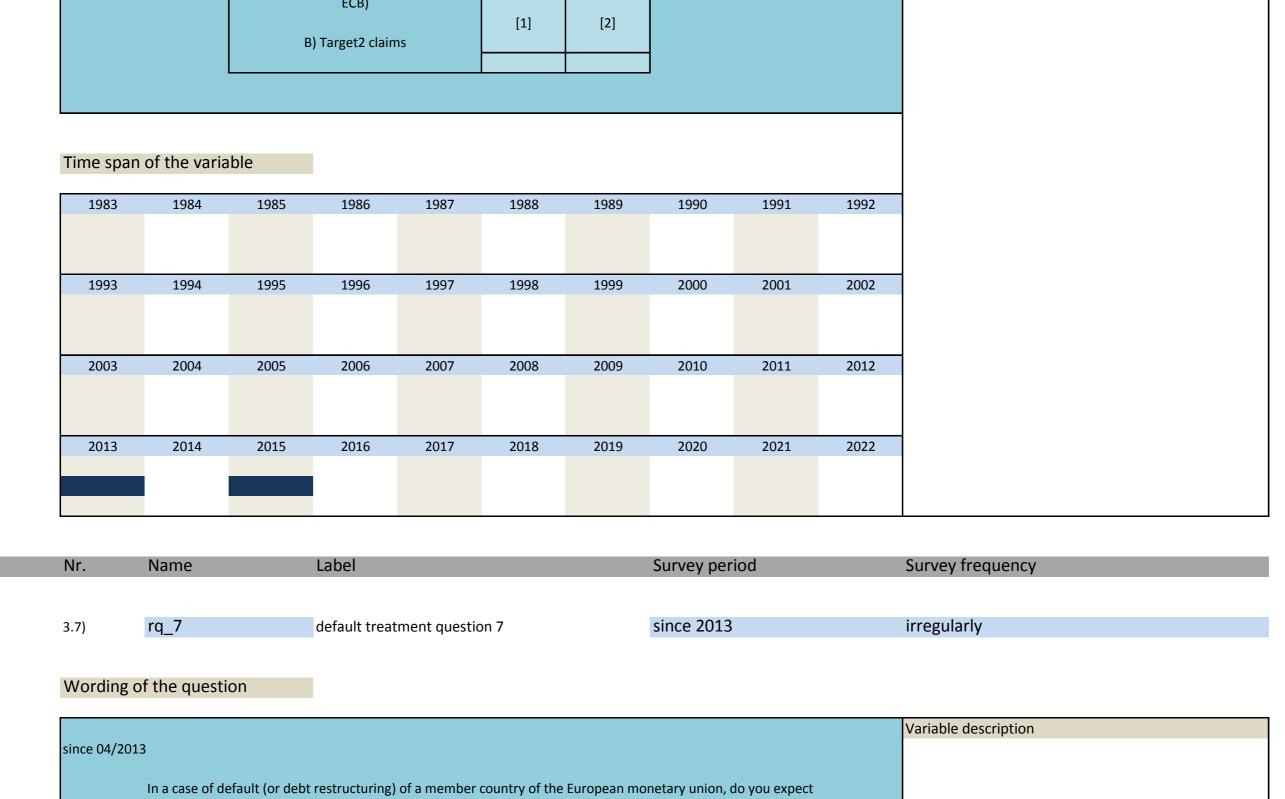
Time span of the variable

1983	1984	1985	1986	1987	1988	1989	1990	1991	1992
1985	1504	1985	1980	1987	1900	1909	1990	1991	1992
1993	1994	1995	1996	1997	1998	1999	2000	2001	2002
2003	2004	2005	2006	2007	2008	2009	2010	2011	2012
2013	2014	2015	2016	2017	2018	2019	2020	2021	2022
2013	2014	2015	2010	2017	2010	2015	2020	2021	2022

Nr.	Name	Label	Survey period	Survey frequency	
3.6)	rq_6	default treatment question 6	since 2013	irregularly	

Wording of the question

			Variable description
since 04/2013			
In a case of default (or debt restructur the following public creditors to get p sector creditors?		•	
	entral Banks (incl.		



the following public creditors to get **preferred treatment** (i.e. have senior status), **each compared to private** sector creditors?

European System of Central Banks (incl. ECB)	yes	no
	[1]	[2]

		C) Old bond	l purchase pro	gram, SMP					
me span	of the varia	able							
1983	1984	1985	1986	1987	1988	1989	1990	1991	1992
1993	1994	1995	1996	1997	1998	1999	2000	2001	2002
1999	1001	1000	1000	1007	1000	1999	2000	2001	2002
2003	2004	2005	2006	2007	2008	2009	2010	2011	2012
2013	2014	2015	2016	2017	2018	2019	2020	2021	2022

Nr.	Name	Label	Survey period	Survey frequency
3.8)	rq_8	default treatment question 8	since 2013	irregularly

since 04/201	13									Variable description
	In a case of c	lefault (or debt	restructuring)	of a member c	ountry of the	Furonean mo	netary union of	to you expect		
	the following	g public credito	ors to get prefe							
	sector credit	ors?								
		European Sy	stem of Centra	l Banks (incl.			1			
			ECB)		yes	no				
		D) New bon	d purchase pro	gram I, OMT	[1]	[2]				
			· ·]			
Time spar	n of the varia	able								
1983	1984	1985	1986	1987	1988	1989	1990	1991	1992	
1993	1994	1995	1996	1997	1998	1999	2000	2001	2002	
1993	1994	1992	1990	1997	1998	1999	2000	2001	2002	
2003	2004	2005	2006	2007	2008	2009	2010	2011	2012	-
2013	2014	2015	2016	2017	2018	2019	2020	2021	2022	
Nr.	Name		Label				Survey per	iod		Survey frequency
3.9)	rq_9		default treat	ment questio	n 9		since 2015			irregularly
Wording	of the quest	ion								
										Variable description
since 07/201	15			()	ountry of the	European mo	netary union.	do you expect		
since 07/201		lefault (or debt	restructuring)	of a member c	ountry of the			,		
since 07/201	In a case of d the following	g public credito	restructuring) ors to get prefe				ach compared	to private		
since 07/201	In a case of d	g public credito					ach compared	to private		
since 07/201	In a case of d the following	g public credito ors?	ors to get prefe	rred treatment	t (i.e. have ser	nior status), e a	ach compared	to private		
since 07/201	In a case of d the following	g public credito ors?	ors to get prefe i	rred treatment	t (i.e. have ser	nior status), e a	ach compared	to private		
since 07/201	In a case of d the following	g public credito ors? European Sy	ors to get prefe	rred treatment	t (i.e. have ser	nior status), e a	ach compared	to private		
since 07/201	In a case of d the following	g public credito ors? European Sy	ors to get prefe orstem of Centra ECB)	rred treatment	t (i.e. have ser	nior status), e a	ach compared	to private		
since 07/201	In a case of d the following	g public credito ors? European Sy	ors to get prefe orstem of Centra ECB)	rred treatment	t (i.e. have ser	nior status), e a	ach compared	to private		
since 07/201	In a case of d the following	g public credito ors? European Sy	ors to get prefe orstem of Centra ECB)	rred treatment	t (i.e. have ser	nior status), e a	ach compared	to private		
	In a case of d the following	g public credito ors? European Sy E) New bor	ors to get prefe orstem of Centra ECB)	rred treatment	t (i.e. have ser	nior status), e a	ach compared	to private		

1993	1994	1995	1996	1997	1998	1999	2000	2001	2002
2003	2004	2005	2006	2007	2008	2009	2010	2011	2012
2013	2014	2015	2016	2017	2018	2019	2020	2021	2022

Nr.	Name	Label	Survey period	Survey frequency
3.10)	sq_198503_1	gdp growth 10 years	1985	Mar
-				

/1985										Variable description	
	Compared to	the last 10 yea	ars, average gr	owth (real GDF	?) during the c	oming 10 year	s is likely to be	!			
			higher [1]	about the same [2]	lower [3]						
ne span	of the varia	able									
ne span 1983	of the varia	able 1985	1986	1987	1988	1989	1990	1991	1992		
			1986	1987	1988	1989	1990	1991	1992		
			1986 1996	1987 1997	1988 1998	1989 1999	1990 2000	1991 2001	1992 2002		
1983	1984	1985									

2013	2014	2015	2016	2017	2018	2019	2020	2021	2022

Nr.	Name	Label	Survey period	Survey frequency
3.11)	sq_198503_2	gdp growth 10 years influence: public capital	1985	Mar
		expenditures		

3/1985									ľ	Variable description
	Compared to	the last 10 yea	rs, average gr	owth (real GD	P) during the c	coming 10 year	s is likely to b	5		
	[]				. ,			-		
	This develop	ment could be i	influenced to a	a higher/lowe	r/same degree	than in the pa	ist by the follo	wing factors		
					degree	of expected in	fluence			
		public	capital expen	ditures	higher	lower	same			
			oup to other.		[1]	[2]	[3]			
me spa	n of the varia	able								
1983	1984	1985	1986	1987	1988	1989	1990	1991	1992	
1000										
1993	1994	1995	1996	1997	1998	1999	2000	2001	2002	

2013	2014	2015	2016	2017	2018	2019	2020	2021	2022

Nr.	Name	Label	Survey period	Survey frequency
3.12)	sq_198503_3	gdp growth 10 years influence: private capital	1985	Mar
		expenditures		

1985										Variable description	
	Compared to	the last 10 yea	irs, average gr	owth (real GD	P) during the c	oming 10 year	s is likely to be	2			
	[]										
	This developr	ment could be i	influenced to a	a higher/lower	/same degree	than in the pa	st by the follo	wing factors			
					degree	of expected in	fluence				
					higher	lower	same				
		private	capital expen	ditures	[1]	[2]	[3]				
e span	of the varia	able									
<mark>e span</mark> 1983	of the varia	able 1985	1986	1987	1988	1989	1990	1991	1992		
			1986	1987	1988	1989	1990	1991	1992		
			1986	1987	1988	1989	1990	1991 2001	1992		
1983	1984	1985									
1983 1993	1984 1994	1985	1996	1997	1998	1999	2000	2001	2002		
1983	1984	1985									
1983 1993	1984 1994	1985	1996	1997	1998	1999	2000	2001	2002		

Nr.	Name	Label	Survey period	Survey frequency
3.13)	sq_198503_4		1985	Mar
		gdp growth 10 years influence: private consumption		
Wording	of the question			
				Variable description
03/1985				

Compared to the last 10 years, average growth	(real GDP) during the coming 10 years is likely to be

[...]

This development could be influenced to a higher/lower/same degree than in the past by the following factors

	degree	of expected in	nfluence
private consumption	higher	lower	same
private consumption	[1]	[2]	[3]

Time span of the variable

1983	1984	1985	1986	1987	1988	1989	1990	1991	1992
1993	1994	1995	1996	1997	1998	1999	2000	2001	2002
2003	2004	2005	2006	2007	2008	2009	2010	2011	2012

2013	2014	2015	2016	2017	2018	2019	2020	2021	2022

Nr.	Name	Label	Survey period	Survey frequency
3.14)	sq_198503_5	gdp growth 10 years influence: exports	1985	Mar

03/1985										
	Compared to	the last 10 yea	ars, average gr	owth (real GD	P) during the c	coming 10 year	rs is likely to be	2		
	[]	,				0 7 / 00				
	This developr	ment could be	influenced to	a higher/lowe	r/same degree	than in the pa	ast by the follo	wing factors		
					degree	of expected in	nfluence			
					higher	lower	same			
			exports		[1]	[2]	[3]			
	C • 1 • •									
lime spa	n of the varia	able								
1983	1984	1985	1986	1987	1988	1989	1990	1991	1992	
1993	1994	1995	1996	1997	1998	1999	2000	2001	2002	
2002	2004	2005	2000	2007	2000	2000	2010	2011	2012	
2003	2004	2005	2006	2007	2008	2009	2010	2011	2012	
2013	2014	2015	2016	2017	2018	2019	2020	2021	2022	
										I
Nr.	Name		Label				Survey per	iod		Survey frequency
Nr.	Name	-	Label	-	-		Survey per	iod		Survey frequency
Nr. 3.15)	Name sq_198503	3_6	Label				Survey per 1985	iod		Survey frequency Mar
				0 years influer	nce: supply of s	skilled labour		iod		
3.15)				.0 years influer	nce: supply of s	skilled labour		iod		
3.15) Wording	sq_198503			0 years influer	nce: supply of s	skilled labour		iod		
3.15)	sq_198503			0 years influer	nce: supply of s	skilled labour		iod		Mar
3.15) Wording	sq_198503 of the questi		gdp growth 1				1985			Mar
3.15) Wording	sq_198503 of the questi	ion	gdp growth 1				1985			Mar
3.15) Wording	sq_198503 of the questi Compared to []	ion	gdp growth 1	rowth (real GD	P) during the c	coming 10 year	1985 rs is likely to be	2		Mar
3.15) Wording	sq_198503 of the questi Compared to []	ion the last 10 yea	gdp growth 1	rowth (real GD	P) during the c r/same degree	coming 10 year	1985 rs is likely to be	2		Mar
3.15) Wording	sq_198503 of the questi Compared to []	ion the last 10 yea	gdp growth 1	rowth (real GD	P) during the c r/same degree	coming 10 year than in the pa of expected in	1985 rs is likely to be ast by the follo	2		Mar
3.15) Wording	sq_198503 of the questi Compared to []	ion the last 10 yea ment could be	gdp growth 1	rowth (real GD a higher/lowe	P) during the c r/same degree degree higher	coming 10 year than in the pa of expected in lower	1985 rs is likely to be ast by the follo nfluence same	2		Mar
3.15) Wording	sq_198503 of the questi Compared to []	ion the last 10 yea ment could be	gdp growth 1	rowth (real GD a higher/lowe	P) during the c r/same degree	coming 10 year than in the pa of expected in	1985 rs is likely to be ast by the follo	2		Mar
3.15) Wording	sq_198503 of the questi Compared to []	ion the last 10 yea ment could be	gdp growth 1	rowth (real GD a higher/lowe	P) during the c r/same degree degree higher	coming 10 year than in the pa of expected in lower	1985 rs is likely to be ast by the follo nfluence same	2		Mar
3.15) Wording	sq_198503 of the questi Compared to []	ion the last 10 yea ment could be	gdp growth 1	rowth (real GD a higher/lowe	P) during the c r/same degree degree higher	coming 10 year than in the pa of expected in lower	1985 rs is likely to be ast by the follo nfluence same	2		Mar
3.15) Wording 03/1985	sq_198503 of the questi Compared to []	ion the last 10 yea ment could be supp	gdp growth 1	rowth (real GD a higher/lowe	P) during the c r/same degree degree higher	coming 10 year than in the pa of expected in lower	1985 rs is likely to be ast by the follo nfluence same	2		Mar
3.15) Wording 03/1985 Time spa	sq_198503 of the questi Compared to [] This develops	ion the last 10 yea ment could be supp	gdp growth 1	rowth (real GD a higher/lower	P) during the c r/same degree higher [1]	coming 10 year e than in the pa of expected in lower [2]	1985 rs is likely to be ast by the follo nfluence [3]	e wing factors	1992	Mar
3.15) Wording 03/1985	sq_198503 of the questi Compared to [] This develops	ion the last 10 yea ment could be supp	gdp growth 1	rowth (real GD a higher/lowe	P) during the c r/same degree degree higher	coming 10 year than in the pa of expected in lower	1985 rs is likely to be ast by the follo nfluence same	2	1992	Mar
3.15) Wording 03/1985 Time spa	sq_198503 of the questi Compared to [] This develops	ion the last 10 yea ment could be supp	gdp growth 1	rowth (real GD a higher/lower abour 1987	P) during the c r/same degree higher [1]	coming 10 year e than in the pa of expected in lower [2]	1985 ast by the follo afluence [3] [1990	e wing factors		Mar
3.15) Wording 03/1985 Time spa	sq_198503 of the questi Compared to [] This develops	ion the last 10 yea ment could be supp	gdp growth 1	rowth (real GD a higher/lower	P) during the c r/same degree higher [1]	coming 10 year e than in the pa of expected in lower [2]	1985 rs is likely to be ast by the follo nfluence [3]	e wing factors	1992	Mar
3.15) Wording 03/1985 03/1985	sq_198503 of the questi [] This develops n of the varia 1984	ion the last 10 yea ment could be supp able 1985	gdp growth 1 ars, average gr influenced to oly of skilled la 1986	rowth (real GD a higher/lower abour 1987	P) during the c r/same degree higher [1] 1988	coming 10 year e than in the pa of expected in lower [2] 1989	1985 ast by the follo afluence [3] [1990	e wing factors		Mar
3.15) Wording 03/1985 03/1985	sq_198503 of the questi [] This develops n of the varia 1984 1994	ion the last 10 yea ment could be supp able 1985 1995	gdp growth 1 ars, average gr influenced to oly of skilled la 1986 1996	rowth (real GD a higher/lower abour 1987 1997	P) during the or r/same degree higher [1] 1988 1998	coming 10 year e than in the particular of expected in [2] 1989 1989	1985 ast by the follo afluence [3] 1990 2000	e ving factors	2002	Mar
3.15) Wording 03/1985 03/1985	sq_198503 of the questi [] This develops n of the varia 1984	ion the last 10 yea ment could be supp able 1985	gdp growth 1 ars, average gr influenced to oly of skilled la 1986	rowth (real GD a higher/lower abour 1987	P) during the c r/same degree higher [1] 1988	coming 10 year e than in the pa of expected in lower [2] 1989	1985 ast by the follo afluence [3] [1990	e wing factors		Mar
3.15) Wording 03/1985 1983 1993 1993	sq_198503 of the questi Compared to [] This develop n of the varia 1984 1994 2004	ion the last 10 yea ment could be supp able 1985 1985 2005	gdp growth 1 ars, average gr influenced to bly of skilled la 1986 1996 2006	rowth (real GD a higher/lower abour 1987 1997 1997 2007	P) during the of other of the other ot	coming 10 year than in the particular of expected in [2] 1989 1989 1999 2009	1985 Is likely to be ast by the follo fluence [3] 1990 1990 2000	e wing factors 1991 2001 2011	2002	Mar
3.15) Wording 03/1985 03/1985	sq_198503 of the questi [] This develops n of the varia 1984 1994	ion the last 10 yea ment could be supp able 1985 1995	gdp growth 1 ars, average gr influenced to oly of skilled la 1986 1996	rowth (real GD a higher/lower abour 1987 1997	P) during the or r/same degree higher [1] 1988 1998	coming 10 year e than in the particular of expected in [2] 1989 1989	1985 ast by the follo afluence [3] 1990 2000	e ving factors	2002	Mar

		•					_
	Nr.	Name	Label	Su	irvey period	Survey frequency	
	3.16)	sq_198503_7		19	985	Mar	
			gdp growth 10 years influence: costs of produc	uction			

3/1985										Variable description	
	Compared to	the last 10 yea	rs, average gro	owth (real GDI	P) during the c	coming 10 year	rs is likely to b	е			
	[]										
	This developm	nent could be i	influenced to a	higher/lower	/same degree	than in the pa	ast by the follo	wing factors			
					degree	of expected ir	nfluence]			
					higher	lower	same				
		COS	sts of producti	on	[1]	[2]	[3]				
me span 1983	of the varia	ble 1985									
		1505	1986	1987	1988	1989	1990	1991	1992		
		1903	1986	1987	1988	1989	1990	1991	1992		
1993	1994	1995	1986 1996	1987 1997	1988 1998	1989 1999	1990 2000	2001	1992 2002		
1993 2003	1994 2004										
		1995	1996	1997	1998	1999	2000	2001	2002		

Nr.	Name	
	Nume	

Label

1985

3.17) sq_198503_8

Mar

gdp growth 10 years influence: technical progress

3/1985									
,	Compared to	the last 10 yea	rs average gr	owth (real GD	P) during the c	oming 10 year	rs is likely to be	2	
		the last 10 yea	is, average gr		r y during the c	onning 10 year		-	
	[]								
	This develop	ent could be influenced to a higher/lowe			_			wing factors	
						of expected in	nfluence		
		to	technical progress			lower	same		
			chinical progre	:55	[1]	[2]	[3]		
	n of the varia		1000	1007	1000	1000	1000	1001	1002
me spar 1983	n of the varia	able 1985	1986	1987	1988	1989	1990	1991	1992
			1986	1987	1988	1989	1990	1991 2001	1992 2002
1983 1993	1984	1985 1995	1996	1997	1998	1999	2000	2001	2002
1983	1984	1985							
1983 1993	1984 1994 2004	1985 1995 2005	1996	1997 2007	1998 2008	1999	2000	2001	2002
1983 1993	1984	1985 1995	1996	1997	1998	1999	2000	2001	2002

Nr.	Name	Label	Survey period	Survey frequency
3.18)	sq_198503_9	gdp growth 10 years influence: natural resources	1985	Mar

985										Variable description	
	Compared to	the last 10 yea	irs, average gro	owth (real GD	P) during the c	coming 10 year	rs is likely to be	e			
	[]										
	This develop	ment could be i	influenced to a	a higher/lowe	r/same degree	than in the pa	ast by the follo	wing factors			
						of expected ir	nfluence]			
			natural resources			lower	same				
		na				[2]	[3]				
]			
	of the varia	able 1985	1986	1987	1988	1989	1990	1991	1992		
			1986	1987	1988	1989	1990	1991	1992		
983			1986 1996	1987	1988	1989	1990 2000	1991 2001	1992 2002		
983	1984	1985									
983 993	1984	1985									
983 993	1984	1985	1996	1997	1998	1999	2000	2001	2002		
e span 1983 1993 2003 2013	1984	1985	1996	1997	1998	1999	2000	2001	2002		
1983 1993 2003	1984 1994 2004	1985 1995 2005	1996 2006	1997 2007	1998 2008	1999 2009	2000	2001	2002 2012		

Nr.	Name	Label	Survey period	Survey frequency	
3.19)	sq_198503_10	gdp growth 10 years influence: environmental problems	1985	Mar	

3/1985										Variable descriptio	n	
	Compared to	the last 10 yea	ars, average gro	owth (real GD	P) during the c	coming 10 year	rs is likely to be	2				
	[]											
	This develop	ment could be	influenced to a	a higher/lowe	r/same degree	than in the pa	ast by the follo	wing factors				
						of expected in	ofluence					
		envir	environmental problems			lower	same					
						[2]	[3]					
me span	of the varia	able				ł	•	1				
	of the varia		1986	1987	1988	1989	1990	1991	1992	-		
me span 1983	of the varia	able 1985	1986	1987	1988	1989	1990	1991	1992			
			1986	1987	1988	1989	1990	1991	1992 2002			
1983	1984	1985										
1983	1984	1985										
1983 1993	1984	1985	1996	1997	1998	1999	2000	2001	2002			
1983 1993	1984	1985	1996	1997	1998	1999	2000	2001	2002			

_	Nia	N la vas a	املما	Currieriad	Company fragmentation of	
	Nr.	iname	Label	Survey period	Survey frequency	

3.20) sq_198503_11 gdp growth 10

gdp growth 10 years influence: political stability

1985

Mar

8/1985										Variable description	
	Compared to	the last 10 yea	rs, average gr	owth (real GDI	P) during the c	oming 10 year	rs is likely to b	e			
	[]										
	This developr	nent could be i	influenced to a	higher/lower	/same degree	than in the pa	ast by the follo	wing factors			
						of expected ir	nfluence]			
						lower	same				
		р	olitical stabilit	ý	[1]	[2]	[3]				
1983		ble									
	1984	1985	1986	1987	1988	1989	1990	1991	1992		
	1984	1985	1986	1987	1988	1989	1990	1991	1992		
1993	1984	1985 1995	1986 1996	1987 1997	1988 1998	1989	1990 2000	1991 2001	1992 2002		
1993											
1993 2003											
	1994	1995	1996	1997	1998	1999	2000	2001	2002		
	1994	1995	1996	1997	1998	1999	2000	2001	2002		

Nr.	Name	Label	Survey period	Survey frequency
3.21)	sq_199004_1	competitiveness due to eastern liberalization	1990	Apr

١	N	ord	ling	of t	he q	luesti	ion
---	---	-----	------	------	------	--------	-----

′1990										Variable description
	Which impact	t of the econon	nic liberalizatio	on of Eastern	European coun	itries do you e	pect for the e	conomy of this	s country?	
	The regional	competitivene	ss of this coun	try will on ave	erage					
		increase [1]			remain uncha	inged [2]				
		decrease [3]			no answer po	ssible [.]				
ne span	of the varia	ble								
			1000	4007	4000	1000	1000	1001	4000	
1983	1984	1985	1986	1987	1988	1989	1990	1991	1992	
1993	1994	1995	1000							
			1996	1997	1998	1999	2000	2001	2002	
			1996	1997	1998	1999	2000	2001	2002	
2003	2004									
2003	2004	2005	2006	1997 2007	1998 2008	1999 2009	2000 2010	2001	2002	
2003	2004									
2003 2013	2004 2014									
		2005	2006	2007	2008	2009	2010	2011	2012	

Nr.	Name	Label	Survey period	Survey frequency
3.22)	sq_199004_2	increased competitiveness: foreign investments	1990	Apr
Wording	of the question			
		_		
04/1990				Variable description
04/1550				Further Information:

	The regional o [] If increase , du	c ompetitive r ue to	omic liberalizati ness of this cour n investment [1	Actually respondents had four different options if they had chosen "increase" in the first place: + more foreign investment + more liberalizitaion at home + growing foreign demand for this country's products + other factors However, the data only contains three different options, so it was assumed that only the first three alternative answer had been recorded, thus excluding the option "other factors"						
Time spa	n of the varia	1985	1986	1987	1988	1989	1990	1991	1992	
1993	1994	1995	1996	1997	1998	1999	2000	2001	2002	
2003	2004	2005	2006	2007	2008	2009	2010	2011	2012	
2013	2014	2015	2016	2017	2018	2019	2020	2021	2022	
Nr.	Name		Label				Survey per	iod		Survey frequency
3.23)	sq_199004	_3	increased cor	npetitiveness:	liberalization	at home	1990			Apr
Wording	of the questi	on								
04/1990	Which impact	of the econo	omic liberalizati	on of Eastern I	European cour	ntries do you	expect for the e	conomy of thi	s country?	Variable description Further Information: Actually respondents had four different options if they had chosen "increase" in the first place: + more foreign investment

 The regional competitiveness of this country will on average
 + more foreign investment

 [...]
 + more liberalizitaion at home

 [...]
 + other factors

 If increase, due to
 However, the data only contains three different options, so it was assumed that only the first three alternative answers had been recorded, thus excluding the option "other"

		more liberaliz	zitaion at hom	e [1]]				had been recorded, thus excluding the option "other factors"
ne span	of the varia	able 1985	1986	1987	1988	1989	1990	1991	1992	
1993	1994	1995	1996	1997	1998	1999	2000	2001	2002	
2003	2004	2005	2006	2007	2008	2009	2010	2011	2012	
2013	2014	2015	2016	2017	2018	2019	2020	2021	2022	

Nr.	Name	Label	Survey period	Survey frequency	
3.24)	sq_199004_4	increased competitiveness: foreign demand	1990	Apr	

		Variable description
04/1990		
		Further Information:
	Which impact of the economic liberalization of Eastern European countries do you expect for the economy of this country?	Actually respondents had four different options if they had
		chosen "increase" in the first place:
		+ more foreign investment
	The regional competitiveness of this country will on average	+ more liberalizitaion at home
		+ growing foreign demand for this country's products
	[]	+ other factors
		However, the data only contains three different options, so
	If increase, due to	it was assumed that only the first three alternative answers
		had been recorded, thus excluding the option "other

		growing foreig country's proc		this]			
me span	of the varia	ible							
1983	1984	1985	1986	1987	1988	1989	1990	1991	1992
1993	1994	1995	1996	1997	1998	1999	2000	2001	2002
2003	2004	2005	2006	2007	2008	2009	2010	2011	2012
2013	2014	2015	2016	2017	2018	2019	2020	2021	2022

Nr.	Name	Label	Survey period	Survey frequency	
3.25)	sq_199004_5	decreased competitiveness, competition from: East	1990	Apr	
		Germany			
Wording	of the question				
04/1990				Variable description	
. ,					
	Which impact of the eco	onomic liberalization of Eastern European countries do you	expect for the economy of this co	ountry?	
	The regional competitiv	veness of this country will on average			
	The regional competitiv	veness of this country will on average			

[]	
If decrease, because of higher competition coming mainly from :	
East Germany [1]	
Time span of the variable	

1000	1004	100-	1000							
1983	1984	1985	1986	1987	1988	1989	1990	1991	1992	
1993	1994	1995	1996	1997	1998	1999	2000	2001	2002	
2003	2004	2005	2006	2007	2008	2009	2010	2011	2012	
2013	2014	2015	2016	2017	2018	2019	2020	2021	2022	
Nr.	Name		Label				Survey per	riod		Survey frequency
3 26)	sa 199004	1 6					1990			Apr
3.26)	sq_199004	1_6	decreased co	mpetitiveness	, competition f	from: Hungary	1990			Apr
			decreased co	mpetitiveness,	, competition f	from: Hungary				Apr
	sq_199004 of the questi		decreased co	mpetitiveness,	, competition f	from: Hungary				Apr
			decreased co	mpetitiveness,	, competition f	from: Hungary				
			decreased co	mpetitiveness,	, competition f	from: Hungary				Apr Variable description
Wording	of the questi	ion					,	aconomy of thi	s country?	
Wording	of the questi	ion		mpetitiveness, on of Eastern F			,	economy of thi	s country?	
Wording	of the questi	ion t of the econor	mic liberalizati	on of Eastern I	European cour		,	economy of thi	s country?	
Wording	of the questi	ion t of the econor	mic liberalizati		European cour		,	economy of thi	s country?	
Wording	of the questi	ion t of the econor	mic liberalizati	on of Eastern I	European cour		,	economy of thi	s country?	
Wording	of the questi Which impact The regional []	ion t of the econor competitivene	mic liberalizati ess of this cour	on of Eastern F htry will on ave	European cour erage		,	economy of thi	s country?	
Wording	of the questi Which impact The regional []	ion t of the econor competitivene	mic liberalizati ess of this cour	on of Eastern I	European cour erage		,	economy of thi	s country?	
Wording	of the questi Which impact The regional ([] If decrease, b	ion t of the econor competitivene	mic liberalizati ess of this cour	on of Eastern F htry will on ave	European cour erage		,	economy of thi	s country?	
Wording	of the questi Which impact The regional ([] If decrease, b	ion t of the econor competitivene because of high	mic liberalizati ess of this cour	on of Eastern F htry will on ave	European cour erage		,	economy of thi	s country?	
Wording	of the questi Which impact The regional ([] If decrease, b	ion t of the econor competitivene because of high	mic liberalizati ess of this cour	on of Eastern F htry will on ave	European cour erage		,	economy of thi	s country?	
Wording 04/1990	of the questi Which impact The regional ([] If decrease, b	iON t of the econor competitivene because of high Hungary [1]	mic liberalizati ess of this cour	on of Eastern F htry will on ave	European cour erage		,	economy of thi	s country?	

1983	1984	1985	1986	1987	1988	1989	1990	1991	1992
1993	1994	1995	1996	1997	1998	1999	2000	2001	2002
2003	2004	2005	2006	2007	2008	2009	2010	2011	2012
2013	2014	2015	2016	2017	2018	2019	2020	2021	2022
2013	2014	2015	2010	2017	2018	2019	2020	2021	2022

Nr.	Name	Label	Survey period	Survey frequency
3.27)	sq_199004_7		1990	Apr
		decreased competitiveness, competition from: Poland		

										Variable description
04/1990										
	Which impac	t of the econon								
	The regional	competitivene	ss of this coun	try will on ave	rage					
	[]									
	If decrease, b	ecause of high	er competitior	n coming main	ly from :					
		Poland [1]								
Time span	of the varia	able								
1983	1984	1985	1986	1987	1988	1989	1990	1991	1992	
1993	1994	1995	1996	1997	1998	1999	2000	2001	2002	

	2003	2004	2005	2006	2007	2008	2009	2010	2011	2012
ľ	2013	2014	2015	2016	2017	2018	2019	2020	2021	2022
l										

Nr.	Name	Label	Survey period	Survey frequency
3.28)	sq_199004_8	decreased competitiveness, competition from:	1990	Apr
		Romania		

04/1990									Vari	able description	
	Which impact	of the econor	s country?								
	The regional c										
	[]										
	If decrease , b	ecause of high	er competition	n coming main	ly from :						
		Romania [1]									
lime span	n of the varia										
1983	1984	1985	1986	1987	1988	1989	1990	1991	1992		
1983	1984	1985	1986	1987	1988	1989	1990	1991	1992		
1983 1993	1984 1994	1985	1986 1996	1987 1997	1988 1998	1989 1999	1990 2000	1991 2001	1992 2002		

2003	2004	2005	2006	2007	2008	2009	2010	2011	2012
2013	2014	2015	2016	2017	2018	2019	2020	2021	2022

Nr.	Name	Label	Survey period	Survey frequency
3.29)	sq_199004_9		1990	Apr

decreased competitiveness, competition from: Bulgaria

Wording of the question

										Variable description	
4/1990											
	Which impact	of the econon	nic liberalizatio	on of Eastern E	European coun	itries do you e	xpect for the e	conomy of this	s country?		
	The regional of	competitivene									
	[]										
	If decrease , b	ecause of high	er competitior	n coming main	ly from :						
		Bulgaria [1]									
mosnan	of the varia	blo	1								
me span	of the varia	ble									
me span 1983	of the varia	1985	1986	1987	1988	1989	1990	1991	1992		
			1986	1987	1988	1989	1990	1991	1992		
			1986 1996	1987 1997	1988	1989	1990	1991	1992 2002		
1983	1984	1985									
1983 1993	1984 1994	1985 1995	1996	1997	1998	1999	2000	2001	2002		
1983	1984	1985									
1983 1993	1984 1994	1985 1995	1996	1997	1998	1999	2000	2001	2002		
1983 1993	1984 1994	1985 1995	1996	1997	1998	1999	2000	2001	2002		

Nr.	Name	Label	Survey period	Survey frequency
3.30)	sq_199004_10		1990	Apr
		decreased competitiveness, competition from: CSSR		

										Variable description
04/1990										
	Which impact	of the econor	nic liberalizatio	on of Eastern I	European cour	itries do you e	xpect for the ec	conomy of thi	s country?	
	The regional	competitivene								
	[]									
	If decrease , b	ecause of high	er competitior	n coming mair	nly from :					
		CSSR [1]]					
Time spar	n of the varia	ble								
1983	1984	1985	1986	1987	1988	1989	1990	1991	1992	
1993	1994	1995	1996	1997	1998	1999	2000	2001	2002	
2003	2004	2005	2006	2007	2008	2009	2010	2011	2012	
2003	2004	2005	2000	2007	2000	2005	2010	2011	2012	
2013	2014	2015	2016	2017	2018	2019	2020	2021	2022	

Nr.	Name		Label				Survey peri	od		Survey frequency
							4000			-
3.31)	sq_199004		decreased cor	mpetitiveness,	competition f	from: USSR	1990			Apr
Wordin	g of the questi	on								
										Variable description
04/1990										
	Which impact	of the econor	nic liberalizatio	on of Eastern E	uropean coun	ntries do you e	expect for the ec	conomy of thi	s country?	
	The regional of	competitivene	ss of this coun	try will on ave	rage					
	[]									
	If decrease, b	ecause of high	er competitio	n coming main	ly from :					
	If decrease , b		er competitio	n coming main	ly from :					
		ecause of high USSR [1]	er competition	n coming main	ly from :					
			er competition	n coming main	ly from :					
Time spa		USSR [1]	er competition	n coming main	ly from :					
Time spa 1983		USSR [1]	er competition	n coming main	ly from : 1988	1989	1990	1991	1992	
	an of the varia	USSR [1] ble				1989	1990	1991	1992	
	an of the varia	USSR [1] ble				1989	1990	1991 2001	1992	
1983	an of the varia 1984	USSR [1] ble 1985	1986	1987	1988					
1983	an of the varia 1984	USSR [1] ble 1985	1986	1987	1988					
1983 1993	an of the varia 1984 1994	USSR [1] ble 1985 1995	1986	1987	1988	1999	2000	2001	2002	

Nr.	Name	Label	Survey period	Survey frequency	

1990

Apr

Wording of the question

04/1990										Variable description
	Which impact	t of the econom								
		capital (credit in Eastern Euro								
		increase [1]			remain uncha	inged [2]				
		decrease [3]			not relevant [.]				
Time span	of the varia	able								
1983	1984	1985	1986	1987	1988	1989	1990	1991	1992	
1993	1994	1995	1996	1997	1998	1999	2000	2001	2002	
1995	1334	1995	1990	1557	1990	1333	2000	2001	2002	
2003	2004	2005	2006	2007	2008	2009	2010	2011	2012	
2013	2014	2015	2016	2017	2018	2019	2020	2021	2022	

Nr. Name Label Survey period Survey frequency						
	N	lr.	Name	Label	Survey period	Survey frequency

3.33) sq_199004_13 economy due to eastern liberalization

1990

Apr

										Variable description
04/1990										
	Which impact	of the econor	nic liberalizatio	on of Eastern E	European coun	tries do you e	expect for the e	conomy of thi	s country?	
	The impact of country will o	f the economic n balance be								
		positive [1]		l	neutral/no im	pact [2]				
		negative [3]			no answer po	ssible [.]				
Time span	of the varia	ble								
1983	1984	1985	1986	1987	1988	1989	1990	1991	1992	
1993	1994	1995	1996	1997	1998	1999	2000	2001	2002	
2003	2004	2005	2006	2007	2008	2009	2010	2011	2012	
2013	2014	2015	2016	2017	2018	2019	2020	2021	2022	

Nr.	Name	Label	Survey period	Survey frequency
3.34)	sq_199004_14	foreign investment due to eastern liberalization: mainly	1990	Apr
		Eastern Germany		
Wording	of the question			
0	•			

oreign invest	tment will be r Eastern Germ	mainly attracte	on of Eastern E ed by	European coun	itries do you e	xpect for the e	conomy of this	s country?
	Eastern Germ		ed by					
		any [1]						
the varia	ble							
1984	1985	1986	1987	1988	1989	1990	1991	1992
1994	1995	1996	1997	1998	1999	2000	2001	2002
2004	2005	2006	2007	2008	2009	2010	2011	2012
2014	2015	2016	2017	2018	2019	2020	2021	2022
	1994 2004	1994 1995 2004 2005	1994 1995 1996 2004 2005 2006	1994 1995 1996 1997 2004 2005 2006 2007	1994 1995 1996 1997 1998 2004 2005 2006 2007 2008	1994 1995 1996 1997 1998 1999 2004 2005 2006 2007 2008 2009	1994 1995 1996 1997 1998 1999 2000 2004 2005 2006 2007 2008 2009 2010	1994 1995 1996 1997 1998 1999 2000 2001 2004 2005 2006 2007 2008 2009 2010 2011

Nr.	Name	Label	Survey period	Survey frequency
3.35)	sq_199004_15	foreign investment due to eastern liberalization: mainly	1990	Apr
		Hungary		
Wording	g of the question			
0.4/4.000				Variable description
04/1990				
	M/high imagest of the accord	annia liberalization of Fostory Furgeres countries do your	where the second and of this second and	
	which impact of the ecor	nomic liberalization of Eastern European countries do you e	xpect for the economy of this country?	

	Foreign inves	tment will be r	mainly attracte	ed by					
		Hungary [1]							
Time span	of the varia	ble							
1983	1984	1985	1986	1987	1988	1989	1990	1991	1992
1993	1994	1995	1996	1997	1998	1999	2000	2001	2002
2003	2004	2005	2006	2007	2008	2009	2010	2011	2012
2013	2014	2015	2016	2017	2018	2019	2020	2021	2022

Nr.	Name	Label	Survey period	Survey frequency
3.36)	sq_199004_16	foreign investment due to eastern liberalization: mainly	1990	Apr
		Poland		
Wording o	f the question			
				Variable description

04/1990										
	Which impact	t of the econor	nic liberalizati	on of Eastern E	European cou	ntries do you e	xpect for the e	conomy of thi	s country?	
	Foreign inves	tment will be	mainly attract	ad by						
	roreign inves	sinen win be	manny attracti	euby						
		Poland [1]]					
Time spa	n of the varia	able								
1983	1984	1985	1986	1987	1988	1989	1990	1991	1992	

1993	1994	1995	1996	1997	1998	1999	2000	2001	2002
2003	2004	2005	2006	2007	2008	2009	2010	2011	2012
2013	2014	2015	2016	2017	2018	2019	2020	2021	2022

Nr.	Name	Label	Survey period	Survey frequency
3.37)	sq_199004_17	foreign investment due to eastern liberalization: mainly	1990	Apr
		Romania		

										Variable description
04/1990										
	Which impac	t of the econon	nic liberalizatio	on of Eastern E	uropean cour	ntries do you e	xpect for the e	conomy of this	s country?	
	Foreign inves	t ment will be r	mainly attracte	ed by						
		Romania [1]								
Time span	of the varia	able								
1983	1984	1985	1986	1987	1988	1989	1990	1991	1992	
1993	1994	1995	1996	1997	1998	1999	2000	2001	2002	

2003	2004	2005	2006	2007	2008	2009	2010	2011	2012
2013	2014	2015	2016	2017	2018	2019	2020	2021	2022

Nr.	Name	Label	Survey period	Survey frequency
3.38)	sq_199004_18	foreign investment due to eastern liberalization: mainly	1990	Apr
		Bulgaria		
Wording o	f the question			
		-		
				Variable description
04/1990				
	Which impact of the econor	mic liberalization of Eastern European countries do you e	xpect for the economy of this country?	

Foreign investment will be mainly attracted by

Bulgaria [1]

		Bulgaria [1]			J				
Time span	of the varia	ble							
1983	1984	1985	1986	1987	1988	1989	1990	1991	1992
1505	1901	1909	1900	1907	1900	1909		1331	1332
1993	1994	1995	1996	1997	1998	1999	2000	2001	2002
2003	2004	2005	2006	2007	2008	2009	2010	2011	2012
2013	2014	2015	2016	2017	2018	2019	2020	2021	2022

lr.	Name		Label				Survey peri	iod		Survey frequency
.39)	sq_199004	_19	foreign invest CSSR	ment due to ea	astern liberaliz	ation: mainly	1990			Apr
Vording	of the question	on								
)4/1990										Variable description
	Which impact	of the econo	mic liberalizatio	on of Eastern E	uropean count	tries do you ex	pect for the ec	conomy of this	country?	
	Foreign invest	ment will be	mainly attracte	ed by						
		CSSR [1]								
			I]						
										-
	n of the varial	ble								
ime spa			1986	1987	1988	1989	1990	1991	1992	
1983	n of the varial 1984	ble 1985								
	n of the varial	ble	1986	1987 1997	1988 1998	1989 1999	1990 2000	1991	1992	
1983 1993	n of the varial 1984 1994	ble 1985 1995	1996	1997	1998	1999	2000	2001	2002	
1983	n of the varial 1984	ble 1985								
1983 1993	n of the varial 1984 1994	ble 1985 1995	1996	1997	1998	1999	2000	2001	2002	

NLm	N la vas a	Lahal	Currentiad	Company fragmentation of	
Nr.	Name	Label	Survey period	Survey frequency	
		2010 01	earrey period		

3.40) sq_199004_20 foreign investment due to eastern liberalization: mainly 1990 Apr USSR

Wording of the question

										Variable description
04/1990										
	Which impact	of the econor								
	Foreign inves	tment will be i								
		USSR [1]								
Time span	of the varia	ble								
1983	1984	1985	1986	1987	1988	1989	1990	1991	1992	
1993	1994	1995	1996	1997	1998	1999	2000	2001	2002	
2003	2004	2005	2006	2007	2008	2009	2010	2011	2012	
2013	2014	2015	2016	2017	2018	2019	2020	2021	2022	

Nr.	Name	Label	Survey period	Survey frequency
3.41)	sq_199004_21	foreign investment due to eastern liberalization: no	1990	Apr
		answer possible		
Wording	of the question			

										Variable description
04/1990										
	Which impact	t of the econo	mic liberalizati	ion of Eastern E	European cour	ntries do you	expect for the e	conomy of this	s country?	
	Foreign inves	tment will be	mainly attract	ed by						
					1					
		no answer po	ossible [1]		l					
										-
Time spa	n of the varia	able								
1983			1096	1007	1988	1989	1990	1991	1992	-
1983	1984	1985	1986	1987	1988	1989	1990	1991	1992	
1993	1994	1995	1996	1997	1998	1999	2000	2001	2002	
2003	2004	2005	2006	2007	2008	2009	2010	2011	2012	
2013	2014	2015	2016	2017	2018	2019	2020	2021	2022	
NLa			Lahal				Currie and	iad		Cum ou fraguescu
Nr.	Name		Label				Survey per	100		Survey frequency
3.42)	sq_199010)_1	oil price belo	w 20 US\$			1990			Oct
			_							
Wording	of the questi	ion								
										Variable description
10/1990										
	For the next 1	12 months we	expect an ave	rage oil price (p	per barrel) of					

Time span	of the varia	ble							
1983	1984	1985	1986	1987	1988	1989	1990	1991	1992
	200.								
1993	1994	1995	1996	1997	1998	1999	2000	2001	2002
2003	2004	2005	2006	2007	2008	2009	2010	2011	2012
2013	2014	2015	2016	2017	2018	2019	2020	2021	2022

Nr.	Name	Label	Survey period	Survey frequency	
3.43)	sq_199010_2	oil price between 20 and 25 US\$	1990	Oct	

	s we expect an aver n 20 and 25 US \$ [1]		oer barrel) of]				
	n 20 and 25 US \$ [1]]				
he variable								
he variable	_							
	5 1986	1987	1988	1989	1990	1991	1992	
1994 199	5 1996	1997	1998	1999	2000	2001	2002	
2004 200	5 2006	2007	2008	2009	2010	2011	2012	
2014 201	5 2016	2017	2018	2019	2020	2021	2022	
1	1984 198 1994 199 2004 200	1984 1985 1986 1994 1995 1996 2004 2005 2006	1984 1985 1986 1987 1994 1995 1996 1997 2004 2005 2006 2007	1984 1985 1986 1987 1988 1994 1995 1996 1997 1998 2004 2005 2006 2007 2008	1984 1985 1986 1987 1988 1989 1994 1995 1996 1997 1998 1999 2004 2005 2006 2007 2008 2009	$\begin{array}{c c c c c c c c c c c c c c c c c c c $	1984 1985 1986 1987 1988 1989 1990 1991 1994 1995 1996 1997 1998 1999 2000 2001 2004 2005 2006 2007 2008 2009 2010 2011	1984 1985 1986 1987 1988 1989 1990 1991 1992 1994 1995 1996 1997 1998 1999 2000 2001 2002 2004 2005 2006 2007 2008 2009 2010 2011 2012

Nr.	Name	Label	Survey period	Survey frequency
2 11)	ca 100010 3	ail price between 26 and 20 US\$	1990	Oct
3.44)	sq_199010_3	oil price between 26 and 30 US\$	1990	Oct

										Variable description
10/1990										
	For the next 1	2 months we e								
		between 26 a	nd 30 US \$ [1]			l				
Time span	of the varia	ble								
1983	1984	1985	1986	1987	1988	1989	1990	1991	1992	
1993	1994	1995	1996	1997	1998	1999	2000	2001	2002	
2003	2004	2005	2006	2007	2008	2009	2010	2011	2012	
2013	2014	2015	2016	2017	2018	2019	2020	2021	2022	

Nr.	Name	Label	Survey period	Survey frequency
			· ·	

3.45) sq_199010_4 oil price above 30 US\$

1990

Oct

Wording of the question

/1990										Variable description
	For the next 1	.2 months we e	expect an aver	age oil price (p	per barrel) of					
		above 30 US \$	5 [1]]				
ne snan	of the varia	ihle								
1983	1984	1985	1986	1987	1988	1989	1990	1991	1992	
1993	1994	1995	1996	1997	1998	1999	2000	2001	2002	
2003	2004	2005	2006	2007	2008	2009	2010	2011	2012	
2013	2014	2015	2016	2017	2018	2019	2020	2021	2022	
2013	2014	2015	2010	2017	2018	2019	2020	2021	2022	

Nr.	Name	Label	Survey period	Survey frequency
3.46)	sq_199010_5	impact of gulf crisis on economic growth	1990	Oct

Wording of the question

					Variable description
10/1990					
	What will be the additional -direct and ind	of the gulf crisis on your forecas	ts for the e	conomy of	
	your country within the next 12 months ?				
	a) Economic growth (real CND)	strong			
	a) Economic growth (real GNP)	strong improvement	[1]		

	., _001001002	5					[1]		
					moderate in	nprovement	[2]		
					neutral/ imp	no pact	[3]		
					moderate d	eterioration	[4]		
						ong oration	[5]		
ime s	pan of the varia	able							
198	3 1984	1985	1986	1987	1988	1989	1990	1991	1992
199	3 1994	1995	1996	1997	1998	1999	2000	2001	2002
200	3 2004	2005	2006	2007	2008	2009	2010	2011	2012
201	3 2014	2015	2016	2017	2018	2019	2020	2021	2022
201	2014	2015	2010	2017	2018	2019	2020	2021	2022

Nr.	Name	Label	Survey period	Survey frequency
3.47)	sq 199010 6	impact of gulf crisis on private investment	1990	Oct
0117	-1			

Wording of the question

	Variable description
10/1990	
What will be the additional -direct and indirect -impact of the gulf crisis on your forecasts for the economy of	
your country within the next 12 months ?	

	b) Private inv	estment			strong in	nprovement	[1]			
					moderate ir	nprovement	[2]			
					neutral/ imp	no bact	[3]			
					moderate d	eterioration	[4]			
					stro deterio	ong pration	[5]			
le spall	of the varia	able								
1983	1984	1985	1986	1987	1988	1989	1990	1991	1992	
1993	1994	1995	1996	1997	1998	1999	2000	2001	2002	

	Name		Label				Survey per	iod		Survey frequency
3.48)	sq_199010		impact of gul	f crisis on emp	loyment oppo	rtunities	1990			Oct
Wording o	of the questi	on								
10/1990					of the gulf cris	is on your for	ecasts for the e	conomy of		Variable description
	your country				strong in	narovomont		1		
	c) Employmer	it opportunitio	es			nprovement	[1]			
					moderate ir	nprovement	[2]			
					neutral/ im	no pact	[3]			
						eterioration	[4]			
						ong oration	[5]			
	n of the varia									
Time span 1983	n of the varia 1984	ble 1985	1986	1987	1988	1989	1990	1991	1992	
			1986	1987	1988	1989	1990	1991	1992	
			1986	1987	1988	1989	1990	1991	1992 2002	
1983	1984	1985								
1983	1984	1985								
1983 1993	1984 1994	1985 1995	1996	1997	1998	1999	2000	2001	2002	
1983 1993 2003	1984 1994 2004	1985 1995 2005	1996 2006	1997 2007	1998 2008	1999 2009	2000	2001	2002 2012	
1983 1993	1984 1994	1985 1995	1996	1997	1998	1999	2000	2001	2002	

Nr.	Name	Label	Survey period	Survey frequency
3.49)	sq_199010_8	impact of gulf crisis on private sector profits	1990	Oct

			Variable description
10/1990			
	What will be the additional -direct and indi your country within the next 12 months ?	rect -impact of the gulf crisis on your forecasts for the economy of	
	d) Profits on average of the private sector	strong improvement [1]	

					moderate ir	nprovement	[2]		
					neutral/ im	no pact	[3]		
					moderate d	leterioration	[4]		
						ong oration	[5]		
ne span	of the varia	able							
			1000	1007	1000	1000	1000	1001	1002
1983	1984	1985	1986	1987	1988	1989	1990	1991	1992
1993	1994	1995	1996	1997	1998	1999	2000	2001	2002
2003	2004	2005	2006	2007	2008	2009	2010	2011	2012
2013	2014	2015	2016	2017	2018	2019	2020	2021	2022

Nr.	Name	Label	Survey period	Survey frequency
3.50)	sq_199010_9	impact of gulf crisis on inflation rate	1990	Oct

40/4000		Variable description
10/1990 What will be the additional -direct and your country within the next 12 month	ndirect -impact of the gulf crisis on your forecasts for the economy of ?	*"Lowering of inflation rate resp. interest rates should be regarded as improvement"
e) inflation rate* (consumer prices)	strong improvement [1]	
	moderate improvement [2]	
	neutral/ no [3] impact	
	moderate deterioration [4]	

							נדי		
						ong oration	[5]		
ime span	of the varia	ble							
1983	1984	1985	1986	1987	1988	1989	1990	1991	1992
1993	1994	1995	1996	1997	1998	1999	2000	2001	2002
2003	2004	2005	2006	2007	2008	2009	2010	2011	2012
2012	2014	2015	2016	2017	2010	2010	2020	2021	2022
2013	2014	2015	2016	2017	2018	2019	2020	2021	2022

Nr.	Name	Label	Survey period	Survey frequency
3.51)	sq_199010_10	impact of gulf crisis on interest rates	1990	Oct

10/1990		Variable description
	and indirect -impact of the gulf crisis on your forecasts for the e onths ?	*"Lowering of inflation rate resp. interest rates should be regarded as improvement"
f) interest rates* (long term)	strong improvement [1]	
	moderate improvement [2]	
	neutral/ no	

					imp	pact	ູງ		
					moderate d	eterioration	[4]		
					strong deterioration		[5]		
ime span	of the varia	ble							
1983	1984	1985	1986	1987	1988	1989	1990	1991	1992
1993	1994	1995	1996	1997	1998	1999	2000	2001	2002
2003	2004	2005	2006	2007	2008	2009	2010	2011	2012
2013	2014	2015	2016	2017	2018	2019	2020	2021	2022

Nr.	Name	Label	Survey period	Survey frequency
3.52)	sq_199010_11	impact of gulf crisis on public finance	1990	Oct

		Variable description
10/1990		
What will be the additional -direct a your country within the next 12 mo	l indirect -impact of the gulf crisis on your forecasts for the economy of ns ?	
g) public finance	strong improvement [1]	
	moderate improvement [2]	
	neutral/ no [3] impact	
	moderate deterioration [4]	
	strong [5] deterioration	

2003 2004 2005 2006 2007 2008 2009 2010 2011 2012		1984	1985	1986	1987	1988	1989	1990	1991	1992
2003 2004 2005 2006 2007 2008 2009 2010 2011 2012										
	1993	1994	1995	1996	1997	1998	1999	2000	2001	2002
2013 2014 2015 2016 2017 2018 2019 2020 2021 2022	2003	2004	2005	2006	2007	2008	2009	2010	2011	2012
2013 2014 2015 2016 2017 2018 2019 2020 2021 2022										
2013 2014 2015 2016 2017 2018 2019 2020 2021 2022										
	2013	2014	2015	2016	2017	2018	2019	2020	2021	2022

Nr.	Name	Label	Survey period	Survey frequency
3.53)	sq_199010_12	impact of gulf crisis on trade balance	1990	Oct

10/1990 What will be the additional -direct and ind your country within the next 12 months ?	rect -impact of the gulf crisis on your forecasts for the eq	Variable description
h) Trade balance	strong improvement [1]	
	moderate improvement [2]	
	neutral/ no impact [3]	
	moderate deterioration [4]	

						ong oration	[5]		
	<u></u>								
1983	of the varia	1985	1986	1987	1988	1989	1990	1991	1992
1965	1304	1903	1900	1907	1900	1909	1990	1991	1992
1993	1994	1995	1996	1997	1998	1999	2000	2001	2002
1995	1334	1995	1990	1337	1990	1355	2000	2001	2002
2003	2004	2005	2006	2007	2008	2009	2010	2011	2012
2000	2001	2000	2000	2007	2000	2003	2010	2011	2012
2013	2014	2015	2016	2017	2018	2019	2020	2021	2022

3.54) Sq_199101_1 5 year assessment: high growth of world trade by fairly 1991 Jan Wording of the question 01/1991 Wariable description of your economy within the next 5 wars? Image: agree fully growth of world trade and the trade position of your economy within the next 5 High growth of world trade by agree fully 121 disagree fully 131 disagree fully Image: agree fully 121 121 121 121 121 121 Time span of the variable 1983 1984 1985 1988 1989 1991 1992 1993 1994 1995 1997 1998 1999 2000 2001 2002 1993 1994 1995 1996 1997 2008 2009 2011 2012 2003 2004 2005 2006 2007 2008 2019 2011 2012 2013 2014 2015 2016 2017 2018 2019 2020 2021 2021<		Name		Label				Survey per	iod		Survey frequency
U/1991 How do you assess the evolution of world trade and the trade position of your economy within the next 5 Variable description High growth of world trade by fully [1] agree fully [2] neutral/, don't know [4] disagree fully [5] Time span of the variable 1983 1984 1985 1986 1987 1988 1989 1991 1992 1993 1994 1995 1996 1997 1998 1999 2000 2001 2002 2003 2004 2005 2007 2008 2009 2010 2011 2012	3.54)	sq_199101	_1			wth of world	trade by fairly	1991			Jan
01/1991 How do you assess the evolution of world trade and the trade position of your economy within the next 5 years? High growth of world trade by fairly open markets agree fully neutral/don't know disagree fully 193 1984 1985 1986 1987 1988 1989 1991 1992 1993 1994 1995 1996 1997 1998 1999 2000 2001 2002 2003 2004 2005 2006 2007 2008 2009 2010 2011 2012	Wording o	of the questi									
years? High growth of world trade by fairly open markets agree fully [1] [2] neutral/don't know [4] disagree fully [5] 1983 1984 1985 1986 1987 1988 1990 1991 1992 1983 1984 1985 1986 1987 1988 1990 1991 1992 1993 1994 1995 1996 1997 1998 1999 2000 2001 2002 2003 2004 2005 2006 2007 2008 2009 2010 2011 2012	01/1991										Variable description
High growth of world trade by fairly open markets agree fully [1] (a) (a)			ssess the evol	ution of world	l trade and the	e trade positio	n of your econd	omy within th	e next 5		
1983 1984 1985 1986 1987 1988 1989 1990 1991 1992 1993 1994 1995 1996 1997 1998 1999 2000 2001 2002 2003 2004 2005 2006 2007 2008 2009 2010 2011 2012					fully	[2]	don't know	[4]	fully		
1983 1984 1985 1986 1987 1988 1989 1990 1991 1992 1993 1994 1995 1996 1997 1998 1999 2000 2001 2002 2003 2004 2005 2006 2007 2008 2009 2010 2011 2012											
1993 1994 1995 1996 1997 1998 1999 2000 2001 2002 2003 2004 2005 2006 2007 2008 2009 2010 2011 2012											
2003 2004 2005 2006 2007 2008 2009 2010 2011 2012				1986	1987	1088	1989	1990	1001	1997	
				1986	1987	1988	1989	1990	1991	1992	
2013 2014 2015 2016 2017 2018 2019 2020 2021 2022	1983	1984	1985								
	1983 1993	1984 1994	1985 1995	1996	1997	1998	1999	2000	2001	2002	

Nr.	Name	Label	Survey period	Survey frequency
3.55)	sq_199101_2		1991	Jan
		5 year assessment: increasing protectionism of USA		

01/1991										Variable description
)1/1991	How do you a years?	issess the evol i	ution of world	trade and the	e trade positio	n of your econd	omy within th	e next 5		
	Increasing protectionism of - the USA			agree fully [1]	[2]	neutral/ don't know [3]	[4]	disagree fully [5]		
Time span	of the varia	able								
1983	1984	1985	1986	1987	1988	1989	1990	1991	1992	

	1993	1994	1995	1996	1997	1998	1999	2000	2001	2002
	2003	2004	2005	2006	2007	2008	2009	2010	2011	2012
_										
	2013	2014	2015	2016	2017	2018	2019	2020	2021	2022

Nr.	Name	Label	Survey period	Survey frequency
3.56)	sq_199101_3	5 year assessment: increasing protectionism of	1991	Jan
		European community		

1991										Variable descrip	tion	
	How do you a years?	assess the evol	ution of world	trade and the	trade positio	n of your econo	omy within th	e next 5				
		sing protectior		agree fully [1]	[2]	neutral/ don't know [3]	[4]	disagree fully [5]				
e span 1983	of the varia	able 1985	1986	1987	1988	1989	1990	1991	1992			
			1986	1987	1988	1989	1990	1991	1992			
			1986 1996	1987 1997	1988 1998	1989 1999	1990 2000	1991 2001	1992 2002			
1983	1984	1985										

Nr.	Name	Label	Survey period	Survey frequency
3.57)	sq_199101_4		1991	Jan
		5 year assessment: increasing protectionism of Japan		

/1991										Variable description	
	How do you a years?	ssess the evol i	ution of world	trade and the	e trade positio	on of your econo	my within th	e next 5			
	Increas - Japan	sing protection	iism of	agree fully [1]	[2]	neutral/ don't know [3]	[4]	disagree fully [5]			
l											
	of the varia		1986	1987	1988	1989	1990	1991	1992		
ne span 1983	of the varia 1984	ble 1985	1986	1987	1988	1989	1990	1991	1992		
			1986 1996	1987 1997	1988 1998	1989	1990 2000	1991 2001	1992 2002		
1983	1984	1985									

Nr.	Name	Label	Survey period	Survey frequency
3.58)	sq_199101_5	5 year assessment: increasing protectionism of this	1991	Jan
		region		

	years?					n of your econo		e next J			
	Increa - this reg	sing protection gion	ism of	agree fully [1]	[2]	neutral/ don't know [3]	[4]	disagree fully [5]			
						II					
	C . I .										
ne span 1983	of the varia	1985	1986	1987	1988	1989	1990	1991	1992		
			1986	1987	1988	1989	1990	1991	1992		
1983			1986 1996	1987 1997	1988 1998	1989 1999	1990 2000	1991 	1992 2002		
	1984	1985									

Nr.	Name	Label	Survey period	Survey frequency
3.59)	sq_199101_6	5 year assessment: negative impact due to	1991	Jan
5.557	54_100101_0	protectionism	1551	

	How do you a years?	ssess the evol	ution of world	trade and the	e trade positio	on of your econo	omy within th	e next 5			
	will be negat measures of bilateral tr	rformance of t ively affected l your trading p ade agreemen or reciprocity	by protective partners like ts, manage	agree fully [1]	[2]	neutral/ don't know [3]	[4]	disagree fully [5]			
	of the varia										
	of the varia	ble 1985	1986	1987	1988	1989	1990	1991	1992		
1983			1986 1996	1987 1997	1988 1998	1989 1999	1990 2000	1991 	1992 2002		
1983 1993 2003	1984	1985									

N	Nr.	Name	Label	Survey period	Survey frequency
3.	3.60)	sq_199101_7	5 year assessment: more intensive integration of trade	1991	Jan
			and investment		
V	Nording of	the question			

)1/1991									
	How do you a years?	assess the evol	ution of world	trade and the	e trade positio	n of your econo	omy within th	e next 5	
	investme economy be	ive integration ent within the r longs to (e.g. w ecific region, No etc.)	region the vithin the EC.	agree fully [1]	[2]	neutral/ don't know [3]	[4]	disagree fully [5]	
	n of the varia	able							
1000	1004	1005	1090	1007	1000	1000	1000	1001	1000
1983	1984	1985	1986	1987	1988	1989	1990	1991	1992
1983 1993	1984	1985 1995	1986 1996	1987 1997	1988 1998	1989 1999	1990 2000	1991 2001	1992 2002

Survey period

Survey frequency

3.61)		year assessment: better orld trade	integration of t	his region into	1991		Jan	
Wording	of the question							
01/1991							 Variable description	
	How do you assess the evoluti	ion of world trade and t	ha trada positia	n of your ocone				
	years?			n or your econe	niy within th	e next 5		
	years? Better integration of the reg economy belongs to into wo	agree gion this fully	[2]	neutral/ don't know [3]	[4]	disagree fully [5]		

Time span	of the varia	ble							
1983	1984	1985	1986	1987	1988	1989	1990	1991	1992
1993	1994	1995	1996	1997	1998	1999	2000	2001	2002
2003	2004	2005	2006	2007	2008	2009	2010	2011	2012
2013	2014	2015	2016	2017	2018	2019	2020	2021	2022

Nr.	Name	Label	Survey period	Survey frequency
3.62)	sq_199101_9	5 year assessment: emergence of tri-polar world	1991	Jan

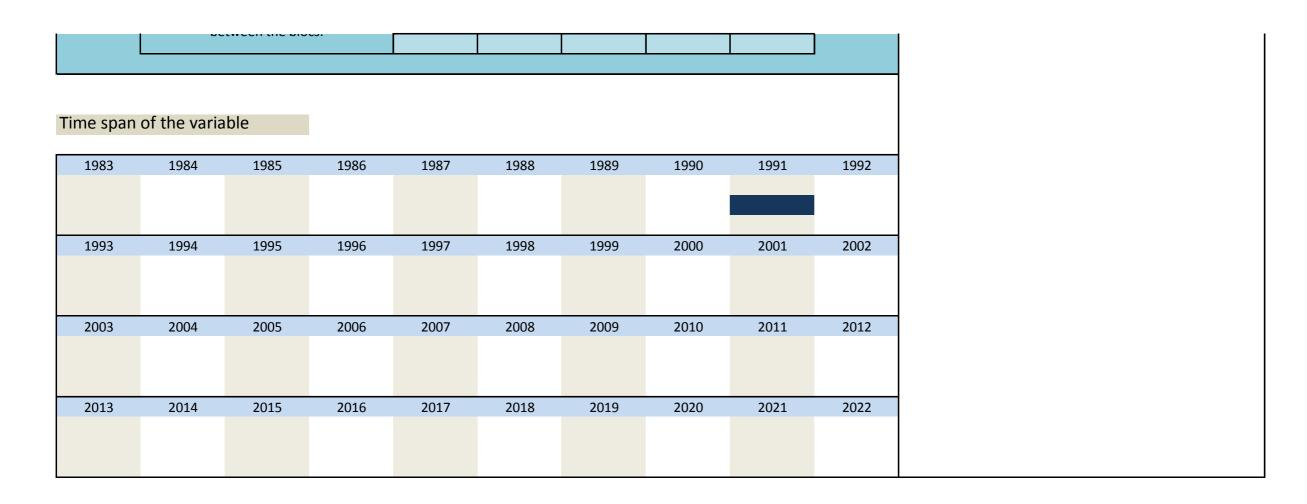
Wording of the question

Nr.

Name

Label

01/1991								Variable description
	How do you assess the evolution of world	trade and the	trade positio	n of your econ	omy within th i	e next 5		
	years?	trade and the						
	An omergence of a tri polar world with			neutral/			1	
	An emergence of a tri-polar world with Europe, North America and Asia/Japan	agree fully		don't know		disagree fully		
	characterized by increasing trade within each bloc but growing protectionism	[1]	[2]	[3]	[4]	[5]		
	between the blocs							



Nr.	Name	Label	Survey period	Survey frequency
3.63)	sq_199204_1	European currency facilitates capital movements	1992	Apr

D4/1992 How do you assess possible effects of the introduction of a common European Currency? a) It will facilitate capital movements Agree strongly [1] Agree partially [2] do not agree don't know [4] a) It will facilitate capital movements I1] I2] I3] I4] Time span of the variable 1983 1984 1985 1986 1987 1988 1989 1990 1991 1992	
a) It will facilitate capital movements Agree strongly Agree partially do not agree don't know [1] [2] [3] [4] Image: span of the variable Image: span of the variable Image: span of the variable	
a) It will facilitate capital movements Agree strongly [1] Agree partially [2] do not agree [3] [4] i i i i i i me span of the variable i i i i	
a) It will facilitate capital movements [1] [2] [3] [4] me span of the variable	
a) It will facilitate capital movements [1] [2] [3] [4] [4] [5] [6] [6] [6] [6] [6] [6] [6] [6] [6] [6	
me span of the variable	
1983 1984 1985 1986 1987 1988 1989 1990 1991 1992	
1983 1984 1985 1986 1987 1988 1989 1990 1991 1992	
1993 1994 1995 1996 1997 1998 1999 2000 2001 2002	

	1995	1994	1995	1990	1997	1990	1999	2000	2001	2002
	2003	2004	2005	2006	2007	2008	2009	2010	2011	2012
	2013	2014	2015	2016	2017	2018	2019	2020	2021	2022
	2015	2011	2013	2010	2017	2010	2015	2020	2021	2022
L										

Nr.	Name	Label	Survey period	Survey frequency
3.64)	sq_199204_2		1992	Apr
		European currency reduces relative importance of US\$		

/1992										Variable description	
	How do you as	ssess possible e	effects of the i	ntroduction o	f a common E	uropean Curre	ncy?				
		ce the relative i f the US-Dollar		Agree strongly [1]	Agree partially [2]	do not agree [3]	don't know [4]				
		hla									
1983	of the varia	1985	1986	1987	1988	1989	1990	1991	1992		
			1986 1996	1987 1997	1988	1989	1990 2000	1991	1992 2002		
1983	1984	1985									

2013	2014	2015	2016	2017	2018	2019	2020	2021	2022

Nr.	Name	Label	Survey period	Survey frequency
3.65)	sq_199204_3	European currency facilitates international trade	1992	Apr

l/1992										Variable description
	How do you a	ssess possible	effects of the	introduction o	f a common E	uropean Curre	ncy?			
	c) It will fac	ilitate internat	tional trade	Agree strongly [1]	Agree partially [2]	do not agree [3]	don't know [4]			
me span	of the varia	ble								
1983	1984	1985	1986	1987	1988	1989	1990	1991	1992	
1993	1994	1995	1996	1997	1998	1999	2000	2001	2002	
2003	2004	2005	2006	2007	2008	2009	2010	2011	2012	
2013	2014	2015	2016	2017	2018	2019	2020	2021	2022	

Nr.	Name	Label

sq_199204_4

3.66)

European currency facilitates tourism and personal movement

1992

Apr

04/1992										Variable description
	How do you a	assess possible effects of the introduction of a common European Currency?								
	d) It will faci	litate tourism a movements	and personal	Agree strongly [1]	Agree partially [2]	do not agree [3]	don't know [4]			
me spar	n of the varia	able								
1983	1984	1985	1986	1987	1988	1989	1990	1991	1992	
1993	1994	1995	1996	1997	1998	1999	2000	2001	2002	
2003	2004	2005	2006	2007	2008	2009	2010	2011	2012	
2013	2014	2015	2016	2017	2018	2019	2020	2021	2022	

Nr.	Name	Label	Survey period	Survey frequency
3.67)	sq_199204_5	European currency has other effects	1992	Apr

	How do you a	ssess possible	effects of the	introduction o	f a common E	uropean Curre	ncy?			
		mportant effec		Agree strongly [1]	Agree partially [2]	do not agree [3]	don't know [4]			
	of the varia									
1983	1984	1985	1986	1987	1988	1989	1990	1991	1992	
1993	1994	1995	1996	1997	1998	1999	2000	2001	2002	
2003	2004	2005	2006	2007	2008	2009	2010	2011	2012	
2003	2004	2005	2006	2007	2008	2009	2010	2011 2021	2012	

Nr.	Name	Label	Survey period	Survey frequency
3.68)	sq_199204_6	EMU will stimulate trade	1992	Apr

Wording of the question

04/1992			
	Which effects will EMU have on world trade?		
		Agree	do not agree
	a) It will stimulate trade	[1]	[2]

me span	of the varia	ble								
1983	1984	1985	1986	1987	1988	1989	1990	1991	1992	
1905	1904	1909	1500	1507	1900	1909	1550	1551	1552	
1002	1004	1005	1000	1007	1000	1000	2000	2001	2002	
1993	1994	1995	1996	1997	1998	1999	2000	2001	2002	
2003	2004	2005	2006	2007	2008	2009	2010	2011	2012	
2013	2014	2015	2016	2017	2018	2019	2020	2021	2022	

Nr.	Name	Label	Survey period	Survey frequency	
3.69)	sq_199204_7	EMU will lead to more protectionism	1992	Apr	

			Variable description
04/1992			
	Which effects will EMU have on world trade?		
	b) It will lead to more protectionism between regional trading blocs	do not agree [2]	

Time span	of the varia	ble							
1983	1984	1985	1986	1987	1988	1989	1990	1991	1992
1985	1504	1985	1900	1507	1900	1909	1990	1551	1332
1993	1994	1995	1996	1997	1998	1999	2000	2001	2002
1555	1334	1555	1550	1557	1556	1555	2000	2001	2002
2003	2004	2005	2006	2007	2008	2009	2010	2011	2012
2003	2004	2005	2000	2007	2008	2005	2010	2011	2012
2012	2014	2015	2016	2017	2019	2010	2020	2021	2022
2013	2014	2015	2016	2017	2018	2019	2020	2021	2022

Nr.	Name	Label	Survey period	Survey frequency
3.70)	sq_199204_8	EMU will stimulate world trade	1992	Apr

04/1992										Variable description
	Which effects	s will EMU have	e on world tra	de?						
	c) lt wi	ll, on balance, s	stimulate worl	ld trade	Agree [1]	do not agree [2]				
	n of the varia									
1983	1984	1985	1986	1987	1988	1989	1990	1991	1992	
1993	1994	1995	1996	1997	1998	1999	2000	2001	2002	

2	2013	2014	2015	2016	2017	2018	2019	2020	2021	2022

Nr.	Name	Label	Survey period	Survey frequency
3.71)	sq_199204_9	EMU will not impact foreign trade volumes	1992	Apr

4/1992										Variable description	
	Which effects	s will EMU have	e on world tra	de?							
	d) It will no	ot have any sigr	nificant impac	t on foreign	Agree	do not agree					
		trade vo		e en rei eign	[1]	[2]					
	of the waria										
ime span	of the varia	able									
1983	1984	1985	1986	1987	1988	1989	1990	1991	1992		
			1986	1987	1988	1989	1990	1991	1992		
			1986 1996	1987 1997	1988 1998	1989 1999	1990 2000	1991 2001	1992 		
1983	1984	1985									
1983	1984	1985									
1983 1993	1984 1994	1985 1995	1996	1997	1998	1999	2000	2001	2002		

Nr.	Name	Label	Survey period	Survey frequency
3.72)	sq_199204_10	impact Maastricht convention 10 years	1992	Apr

1992										Variable description
	Please try to the next 10	assess the over years:	all impact the	e Maastricht co	nvention will I	nave on the eco	onomy of your	country over		
		very positive	positive	neutral/ don't know	negative	very negative				
		[1]	[2]	[3]	[4]	[5]				
ne span	n of the var	iable								
1983	1984	1985	1986	1987	1988	1989	1990	1991	1992	
1993	1994	1995	1996	1997	1998	1999	2000	2001	2002	
2003	2004	2005	2006	2007	2008	2009	2010	2011	2012	

Nr.	Name	Label	Survey period	Survey frequency
	sq_199204_11	obstacles to EMU: inflation rates	1992	Apr

/1992										Variable description
	Please try to a	assess the imp	ortance of the	following <u>obs</u>	tacles your cou	<u>untry</u> will face	on its way to jo	oin EMU:		
		a) too high ir	nflation rates		very important [1]	also important [2]	not relevant [3]			
ne span	of the varia	able								
1983	1984	1985	1986	1987	1988	1989	1990	1991	1992	
1993	1994	1995	1996	1997	1998	1999	2000	2001	2002	
2003	2004	2005	2006	2007	2008	2009	2010	2011	2012	

Nr.	Name	Label	Survey period	Survey frequency
3.74)	sq_199204_12	obstacles to EMU: budget deficit	1992	Apr

/1992										Variable descrip	tion	
	Please try to a	assess the impo	ortance of the	following <u>obs</u>	tacles your cou	untry will face	on its way to jo	oin EMU:				
		b) too high b	udget deficit		very important [1]	also important [2]	not relevant [3]					
ne span	of the varia	ahle										
1983	1984	1985	1986	1987	1988	1989	1990	1991	1992			
			1986 1996	1987 1997	1988 1998	1989 1999	1990 2000	1991 2001	1992 2002			
1983	1984	1985										
1983 1993	1984 1994	1985 1995	1996	1997	1998	1999	2000	2001	2002			

Nr.	Name	Label	Survey period	Survey frequency
3.75)	sq_199204_13	obstacles to EMU: high unemployment	1992	Apr

Wording of the question

/1992											
	Please try to a	assess the imp	ortance of the	following <u>obs</u>	tacles your cou	<u>ıntry</u> will face	on its way to jo	in EMU:			
		c) too high ur	nemployment		very important	also important	not relevant				
		, 0	. ,		[1]	[2]	[3]				
	of the varia		1090	1007	1000	1000	1000	1001	1002		
me span 1983	of the varia	able 1985	1986	1987	1988	1989	1990	1991	1992		
			1986	1987	1988	1989	1990	1991	1992		
			1986	1987 1997	1988 1998	1989 1999	1990 2000	1991 2001	1992 2002		
1983	1984	1985									
1983	1984	1985									
1983 1993	1984 1994	1985 1995	1996	1997	1998	1999	2000	2001	2002		
1983 1993	1984 1994	1985 1995	1996	1997	1998	1999	2000	2001	2002		

Nr.	Name	Label	Survey period	Survey frequency
3.76)	sq_199204_14	obstacles to EMU: income level	1992	Apr

)4/1992						Variable description
	Please try to assess the importance of the following <u>obs</u>	tacles your cou	<u>untry</u> will face	on its way to j	bin EMU:	
	d) too low income level	very important	also important	not relevant		

		u) too low li			[1]	[2]	[3]		
ne span	of the varia	ble							
1983	1984	1985	1986	1987	1988	1989	1990	1991	1992
1900	1901	1500	1900	1507	1900	1909	1990	1001	1002
1993	1994	1995	1996	1997	1998	1999	2000	2001	2002
2003	2004	2005	2006	2007	2008	2009	2010	2011	2012
2013	2014	2015	2016	2017	2018	2019	2020	2021	2022

Nr.	Name	Label	Survey period	Survey frequency
3.76.b)	sq_199204_14b	obstacles to EMU: inflation rates	1992	Apr

/1992	Please try to a	assess the impo	ortance of the		Variable description !!! Question was asked in April 1992 as well, but could be identified among the data.					
		e) too high ir	Iflation rates		very important [1]	also important [2]	not relevant [3]			
me span 1983	of the varia 1984	ble 1985	1986	1987	1988	1989	1990	1991	1992	
1993	1994	1995	1996	1997	1998	1999	2000	2001	2002	
2003	2004	2005	2006	2007	2008	2009	2010	2011	2012	
2013	2014	2015	2016	2017	2018	2019	2020	2021	2022	

Nr.	Name	Label	Survey period	Survey frequency
3.77)	sq_199204_15	EMU impact: inflation	1992	Apr

04/1992	Please try to a	assess which m	nedium-term <u>ir</u>	<u>mpacts</u> the tra	nsition to EML	J will have on:				Variable description !!! Question was asked in April 1992 as well, but could not be identified among the data.
		a) inflation in	your country		increase [1]	no change [2]	decrease [3]			
Time span	of the varia	ible								
1983	1984	1985	1986	1987	1988	1989	1990	1991	1992	

199	93	1994	1995	1996	1997	1998	1999	2000	2001	2002
200)3	2004	2005	2006	2007	2008	2009	2010	2011	2012
201	13	2014	2015	2016	2017	2018	2019	2020	2021	2022

Nr.	Name	Label	Survey period	Survey frequency	
3.78)	sq_199204_16	EMU impact: trade with EC members	1992	Apr	

04/1992	Please try to	assess which m	iedium-term <u>i</u>	mpacts the tra	insition to EMI	J will have on:				Variable description !!! Question was asked in April 1992 as well, but could not be identified among the data.
	b) Trade c	of your country	with other EC	C-members	increase [1]	no change [2]	decrease [3]			
ſime span	of the varia	able								
1983	1984	1985	1986	1987	1988	1989	1990	1991	1992	
1993	1994	1995	1996	1997	1998	1999	2000	2001	2002	
2003	2004	2005	2006	2007	2008	2009	2010	2011	2012	

Nr.	Name	Label	Survey period	Survey frequency
3.79)	sq_199204_17	EMU impact: trade with non-EC countries	1992	Apr

04/1992										Variable description
	Please try to	assess which m	nedium-term <u>i</u>	mpacts the tra	nsition to EMI	J will have on:				!!! Question was asked in April 1992 as well, but could no be identified among the data.
	c) Trade of yo	our country wit cour	h Itries	non-EC-	increase [1]	no change [2]	decrease [3]			
	C .1		1							
	n of the varia		4000	4007	1000	4000	4000	4004	1000	
1983	1984	1985	1986	1987	1988	1989	1990	1991	1992	
1993	1994	1995	1996	1997	1998	1999	2000	2001	2002	
2003	2004	2005	2006	2007	2008	2009	2010	2011	2012	
2013	2014	2015	2016	2017	2018	2019	2020	2021	2022	

Nr.	Name	Label	Survey period	Survey frequency
3.80)	sq_199204_18	EMU impact: foreign ivestment	1992	Apr

04/1992	Please try to	assess which m	iedium-term <u>ii</u>	<u>mpacts</u> the tra	nsition to EML	J will have on:				Variable description !!! Question was asked in April 1992 as well, but could not be identified among the data.
	d) Fo	oreign investm	ent in your co	untry	increase [1]	no change [2]	decrease [3]			
Time span	of the varia	able 1985	1986	1987	1988	1989	1990	1991	1992	
1993	1994	1995	1996	1997	1998	1999	2000	2001	2002	
2003	2004	2005	2006	2007	2008	2009	2010	2011	2012	
2013	2014	2015	2016	2017	2018	2019	2020	2021	2022	

Nr.	Name	Label	Survey period	Survey frequency
3.81)	sq_199204_19	EMU impact: economic growth	1992	Apr
,		1 0		•

Wording of the question

	hich medium-term <u>i</u>	<u>mpacts</u> the tra	nsition to EML	J will have on:				It Question was asked in April 1992 as well, but could not be identified among the data.
e) Economic								be identified among the data.
	growth of your cou	ntry	increase [1]	no change [2]	decrease [3]			
he variable								
1984 198	1986	1987	1988	1989	1990	1991	1992	
1994 199	1996	1997	1998	1999	2000	2001	2002	
2004 200	2006	2007	2008	2009	2010	2011	2012	
2014 201	.5 2016	2017	2018	2019	2020	2021	2022	
1	1984 198 1994 199 2004 200	1984 1985 1986 1994 1995 1996 2004 2005 2006	1984 1985 1986 1987 1994 1995 1996 1997 2004 2005 2006 2007	1984 1985 1986 1987 1988 1994 1995 1996 1997 1998 2004 2005 2006 2007 2008	1984 1985 1986 1987 1988 1989 1994 1995 1996 1997 1998 1999 2004 2005 2006 2007 2008 2009	1984 1985 1986 1987 1988 1989 1990 1994 1995 1996 1997 1998 1999 2000 2004 2005 2006 2007 2008 2009 2010	1984 1985 1986 1987 1988 1989 1990 1991 1994 1995 1996 1997 1998 1999 2000 2001 2004 2005 2006 2007 2008 2009 2010 2011	1984 1985 1986 1987 1988 1989 1990 1991 1992 1994 1995 1996 1997 1998 1999 2000 2001 2002 2004 2005 2006 2007 2008 2009 2010 2011 2012

Nr.	Name	Label	Survey period	Survey frequency
			1000	
3.82)	sq_199804_1	Asian crisis impact: domestic price competition	1998	Apr
Wording c	of the question			
	-			
				Variable description
04/1998				
	How do you assess the imp	ortance of the following impacts that the economy of yo	ur country might be	
	now do you assess the http	in tance of the following impacts that the ceolionity of ye		

	Intensified	price competi mar		n the home	very important [1]	important [2]	not so important [3]			
e span	of the varia	ble								
1983	1984	1985	1986	1987	1988	1989	1990	1991	1992	
1993	1994	1995	1996	1997	1998	1999	2000	2001	2002	
2003	2004	2005	2006	2007	2008	2009	2010	2011	2012	
2013	2014	2015	2016	2017	2018	2019	2020	2021	2022	

Nr.	Name	Label	Survey period	Survey frequency
		_		
3.83)	sq_199804_2		1998	Apr

Asian crisis impact: export market price competititon

Wording of the question

04/1998					Variable description
	How do you assess the importance of the following im	pacts that the e	conomy of yoı	ur country mig	night be
	confronted with due to the Asian crisis?				
		very important	important	not so important	
	Intensified price competition - in export markets	[1]	[2]	[3]	

2002
2002
2012
2022

	Nr.	Name	Label	Survey period	Survey frequency
		ar 100004 0		1000	A
	3.84)	sq_199804_3	Asian crisis impact: reduced domestic profit margins	1998	Apr
	Wording o	of the question			
ſ					Variable description
	04/1998				

How do you assess the importance of the following impacts that the economy of **your country** might be confronted with due to the **Asian crisis?**

	Reduced profit margins - i market	in the home	very important [1]	important [2]	not so important [3]
--	--------------------------------------	-------------	--------------------------	------------------	----------------------------

Time span	of the varia	ble							
1983	1984	1985	1986	1987	1988	1989	1990	1991	1992
1909	1001	1000	2300	1907	1,00	1909	1990	1001	1332
1993	1994	1995	1996	1997	1998	1999	2000	2001	2002
2003	2004	2005	2006	2007	2008	2009	2010	2011	2012
2013	2014	2015	2016	2017	2018	2019	2020	2021	2022

Nr.	Name	Label	Survey period	Survey frequency
3.85)	sq_199804_4	Asian crisis impact: reduced profit margins in export	1998	Apr
		markets		

04/1998										Variable description	
	How do you assess the importance of the following impacts that the economy of your country might be confronted with due to the Asian crisis?										
	Reduced	profit margins mar		in export	very important [1]	important [2]	not so important [3]				
ime span	of the varia	ble									
1983	1984	1985	1986	1987	1988	1989	1990	1991	1992		
1993	1994	1995	1996	1997	1998	1999	2000	2001	2002		

2003	2004	2005	2006	2007	2008	2009	2010	2011	2012
2013	2014	2015	2016	2017	2018	2019	2020	2021	2022

Nr.	Name	Label	Survey period	Survey frequency
3.86)	sq_199804_5	Asian crisis impact: dampened economic growth	1998	Apr

04/1998										Variable description
		Dampened eco	onomic growth	'n	important		important			
					[1]	[2]	[3]			
1983			1096	1007	1099	1090	1000	1001	1992	
1983	1984	1985	1980	1987	1988	1989	1990	1991	1992	
1993	1994	1995	1996	1997	1998	1999	2000	2001	2002	
2003	2004	2005	2006	2007	2008	2009	2010	2011	2012	

2	2013	2014	2015	2016	2017	2018	2019	2020	2021	2022

1	Nr.	Name	Label	Survey period	Survey frequency
3	3.87)	sq_199804_6	expected gdp growth without asian crisis	1998	Apr

									Variable description
/hat growth i	in GDP would	you have expe	ected in 1998 v	without the As	ian crisis?				
				%					
f the varial	hle								
1984	1985	1986	1987	1988	1989	1990	1991	1992	
1994	1995	1996	1997	1998	1999	2000	2001	2002	
2004	2005	2006	2007	2008	2009	2010	2011	2012	
2014	2015	2016	2017	2018	2019	2020	2021	2022	
	the varia 1984 1994	the variable 1984 1985 1994 1995 1994 1995 2004 2005	the variable 1984 1985 1986 1994 1995 1996 1994 1995 1996 2004 2005 2006	the variable	************************************	the variable 1984 1985 1986 1987 1988 1989 1994 1995 1996 1997 1998 1999 1994 1995 1996 1997 1998 1999 2004 2005 2006 2007 2008 2009		1984 1985 1986 1987 1988 1989 1990 1991 1994 1995 1996 1997 1998 1999 2000 2001 2004 2005 2006 2007 2008 2009 2010 2011	* * * * * * 1984 1985 1986 1987 1988 1989 1990 1991 1992 1994 1995 1996 1997 1998 1999 2000 2001 2002 2004 2005 2006 2007 2008 2009 2010 2011 2012

Nr.	Name	Label	Survey period	Survey frequency
3.88)	sq_199807_1	chances euro is important reserve currency for central	1998	Jul
		banks		

/1998										Variable description
	How do you assess the chances that the euro will be									
	an import	ant reserve cu	ı rrency for cen	tral banks	very good [1]	rather good [2]	uncertain [3]	poor [4]		
me span 1983	n of the varia	1985	1986	1987	1988	1989	1990	1991	1992	
1993	1994	1995	1996	1997	1998	1999	2000	2001	2002	
2003	2004	2005	2006	2007	2008	2009	2010	2011	2012	
		2015	2016	2017	2018	2019	2020	2021	2022	
2013	2014		/////	/////	2010	2019	2020	2021	2022	

Nr.	Name	Label	Survey period	Survey frequency
3.89)	sq_199807_2	chances euro is important transaction medium for	1998	Jul
		private investors		
Wording	of the question			
				Variable description

/1998										
	How do you assess the chances that the euro will be									
	an impo i		ion medium fo stors	or private	very good [1]	rather good [2]	uncertain [3]	poor [4]		
ime span	of the varia	ble								
			4005	4007	4000	4000	1000	4004	4000	
1983	1984	1985	1986	1987	1988	1989	1990	1991	1992	
1993	1994	1995	1996	1997	1998	1999	2000	2001	2002	
2003	2004	2005	2006	2007	2008	2009	2010	2011	2012	
2013	2014	2015	2016	2017	2018	2019	2020	2021	2022	

Nr.	Name	Label	Survey period	Survey frequency	
3.90)	sq_199807_3	expected euro/US\$ exchange rate 12 months	1998	Jul	

07/1998					Variable description
	How do you think the euro/	US\$ exchange rate will chan	ge?		
	over the next 12 months after introduction	euro will become stronger [1]	euro/US\$ rate will remain unchanged [2]	euro will weaken vis-a-vis the US\$ [3]	

me span	of the varia	able							
1983	1984	1985	1986	1987	1988	1989	1990	1991	1992
1993	1994	1995	1996	1997	1998	1999	2000	2001	2002
2003	2004	2005	2006	2007	2008	2009	2010	2011	2012
2013	2014	2015	2016	2017	2018	2019	2020	2021	2022

3.91 so 199807.4 expected euro/US\$ exchange rate 3 years 1998 Jul	Nr.	Name	Label	Survey period	Survey frequency
3 91) sq 199807 4 expected euro/USS exchange rate 3 years 1998 Jul					
	3.91)	sq_199807_4	expected euro/US\$ exchange rate 3 years	1998	Jul

7/1998					Variable description
ŀ	How do you think the euro/	US\$ exchange rate will chan	ge?		
	in the following 3 years	euro will become stronger [1]	euro/US\$ rate will remain unchanged [2]	euro will weaken vis-a-vis the US\$ [3]	
L					

Time span	of the varia	ble							
1983	1984	1985	1986	1987	1988	1989	1990	1991	1992
1985	1304	1985	1980	1567	1900	1969	1550	1551	1552
1993	1994	1995	1996	1997	1998	1999	2000	2001	2002
2003	2004	2005	2006	2007	2008	2009	2010	2011	2012
2013	2014	2015	2016	2017	2018	2019	2020	2021	2022

Nr.	Name	Label	Survey period	Survey frequency
3.92)	sq_199807_5		1998	Jul
		country's foreign trade in euros by the end of 1999		

07/1998										Variable description
	What proport	ion of your cou	untry's foreign	trade (export	s and imports) will be invoic	ed in euros?			
		by the en	d of 1999		less than 10% [1]	between 10 and 24% [2]	between 25 and 50% [3]	more than 50% [4]		
ime span	of the varia	ible								
1983	1984	1985	1986	1987	1988	1989	1990	1991	1992	
1993	1994	1995	1996	1997	1998	1999	2000	2001	2002	

2003	2004	2005	2006	2007	2008	2009	2010	2011	2012
2013	2014	2015	2016	2017	2018	2019	2020	2021	2022

Nr.	Name	Label	Survey period	Survey frequency	
3.93)	sq_199807_6	country's foreign trade in euros in 3-5 years	1998	Jul	

/1998										Variable d	lescriptic	n	
	What proport	ion of your cou	untry's foreign	trade (expor	ts and imports) will be invoic	ed in euros?						
		in about 3	to 5 years		less than 10% [1]	between 10 and 24% [2]	between 25 and 50% [3]	more than 50% [4]					
ne span	of the varia	ble											
1983	1984	1985	1986	1987	1988	1989	1990	1991	1992				
1983 1993	1984	1985	1986 1996	1987 1997	1988	1989 1999	1990 2000	1991 2001	1992 2002				

2013	2014	2015	2016	2017	2018	2019	2020	2021	2022

Nr.	Name	Label	Survey period	Survey frequency
3.94)	sq_200204_1	importance of uniform accountancy principles	2002	Apr

										Variable description
	In today's glo	balized econo	my, how impor	rtant would wo	orldwide accer	otance of a un	iform set of a	countancy		
			tter and more							
			very	important	unim-					
			important		portant					
			[1]	[2]	[3]					
						I				
Time spar	n of the varia	able								
1983	1984	1985	1986	1987	1988	1989	1990	1991	1992	
1905	1504	1905	1500	1907	1900	1909	1550	1551	1552	
1993	1994	1995	1996	1997	1998	1999	2000	2001	2002	
2003	2004	2005	2006	2007	2008	2009	2010	2011	2012	
2005	2001	2000		,		2005	2010			
2013	2014	2015	2016	2017	2018	2019	2020	2021	2022	
Nr	Namo		Label				SURVAVIDA	riod		Survey frequency
Nr.	Name		Label				Survey per	riod		Survey frequency
Nr. 3.95)	Name sq_200204	1_2	Label	standards and	implementatio	on need to be		riod	_	Survey frequency Apr
		1_2			implementatio	on need to be		riod		
3.95)			accountancy s		implementatio	on need to be		riod		
3.95)	sq_200204		accountancy s		implementatio	on need to be		riod		
3.95)	sq_200204		accountancy s		implementatio	on need to be		riod		Apr
3.95) Wording	sq_200204 of the questi	ion	accountancy s	S			2002			Apr
3.95) Wording	sq_200204 of the questi	iON following stat	accountancy s more rigorous	s losely correspo	onds to your vi		2002			Apr
3.95) Wording	sq_200204 of the questi	ion following stat tancy standard	accountancy s more rigorous	s losely correspo	onds to your vi		2002			Apr
3.95) Wording	sq_200204 of the questi	ion following stat tancy standard	accountancy s more rigorous ements most c	s losely correspo	onds to your vi		2002			Apr
3.95) Wording 0 04/2002	sq_200204 of the questi Which of the Both account	ion following stat tancy standard need to be r	accountancy s more rigorous ements most c	s losely correspo	onds to your vi		2002			Apr
3.95) Wording of 04/2002 Time spar	sq_200204 of the questi Which of the Both account	ion following stat tancy standard need to be r able	accountancy s more rigorous ements most c ds and their imp more rigorous	s losely correspo plementation	onds to your vi	iews (please ti]	2002	e box):		Apr
3.95) Wording 0 04/2002	sq_200204 of the questi Which of the Both account	ion following stat tancy standard need to be r	accountancy s more rigorous ements most c	s losely correspo	onds to your vi		2002		1992	Apr
3.95) Wording of 04/2002 Time spar	sq_200204 of the questi Which of the Both account	ion following stat tancy standard need to be r able	accountancy s more rigorous ements most c ds and their imp more rigorous	s losely correspo plementation	onds to your vi	iews (please ti]	2002	e box):		Apr
3.95) Wording of 04/2002 Time spar	sq_200204 of the questi Which of the Both account	ion following stat tancy standard need to be r able	accountancy s more rigorous ements most c ds and their imp more rigorous	s losely correspo plementation	onds to your vi	iews (please ti]	2002	e box):		Apr
3.95) Wording (04/2002 Time span	sq_200204 of the questi Which of the Both account n of the varia 1984	ion following stat tancy standard need to be r able 1985	accountancy s more rigorous ements most c ds and their imp more rigorous 1986	s losely correspo plementation 1987	onds to your vi	iews (please ti	2002 ick appropriate	e box): 1991	1992	Apr
3.95) Wording of 04/2002 Time span	sq_200204 of the questi Which of the Both account n of the varia 1984 1994	ion following stat tancy standard need to be r able 1985 1995	accountancy s more rigorous ements most c ds and their imp more rigorous 1986	s losely correspo plementation 1987 1997	onds to your vi	iews (please ti] 1989 1999	2002 ick appropriate 1990 2000	e box): 1991 2001	1992	Apr
3.95) Wording (04/2002 Time span	sq_200204 of the questi Which of the Both account n of the varia 1984	ion following stat tancy standard need to be r able 1985	accountancy s more rigorous ements most c ds and their imp more rigorous 1986	s losely correspo plementation 1987	onds to your vi	iews (please ti	2002 ick appropriate	e box): 1991	1992	Apr
3.95) Wording of 04/2002 Time span	sq_200204 of the questi Which of the Both account n of the varia 1984 1994	ion following stat tancy standard need to be r able 1985 1995	accountancy s more rigorous ements most c ds and their imp more rigorous 1986	s losely correspo plementation 1987 1997	onds to your vi	iews (please ti] 1989 1999	2002 ick appropriate 1990 2000	e box): 1991 2001	1992	Apr
3.95) Wording of 04/2002 Time span	sq_200204 of the questi Which of the Both account n of the varia 1984 1994	ion following stat tancy standard need to be r able 1985 1995	accountancy s more rigorous ements most c ds and their imp more rigorous 1986	s losely correspo plementation 1987 1997	onds to your vi	iews (please ti] 1989 1999	2002 ick appropriate 1990 2000	e box): 1991 2001	1992	Apr

Nr.	Name	Label	Survey period	Survey frequency
3.96)	sq_200204_3	accountancy standard implementation needs improvement	2002	Apr

										Variable description
04/2002										
	Which of the	following state	ements most c	losely correspo	onds to your v	iews (please ti	ck appropriate	box):		
		dards themselv ementation ne]				
Time span	of the varia	ble								
1983	1984	1985	1986	1987	1988	1989	1990	1991	1992	
1993	1994	1995	1996	1997	1998	1999	2000	2001	2002	
2003	2004	2005	2006	2007	2008	2009	2010	2011	2012	
2013	2014	2015	2016	2017	2018	2019	2020	2021	2022	

Nr.	Name	Label	Survey period	Survey frequency
3.97)	sq_200204_4	not necessary changing accountancy standards nor	2002	Apr

Wording of the question

implementation

	Variable description
04/2002	
Which of the following statements most closely corresponds to your views (please tick appropriate box):	
Neither the standards nor their implementation need to be changed	
Time span of the variable	

.98) sq_200204_5 improved financial reporting by stronger regulation Nording of the question Variable description Variable description	1983										
203 204 205 2006 2007 2008 2009 2010 2011 2012 2013 2014 2015 2016 2017 2018 2019 2020 2021 2022 vr. Name Label Survey period Survey frequency .38) sq_200204_5 Improved financial reporting by stronger regulation 2002 Apr Vording of the question Variable description Variable description 1983 1984 1985 1987 1988 1989 1990 1991 1992		1984	1985	1986	1987	1988	1989	1990	1991	1992	
203 204 205 2006 2007 2008 2009 2010 2011 2012 2013 2014 2015 2016 2017 2018 2019 2020 2021 2022 vr. Name Label Survey period Survey frequency .38) sq_200204_5 Improved financial reporting by stronger regulation 2002 Apr Vording of the question Variable description Variable description 1983 1984 1985 1987 1988 1989 1990 1991 1992											
2013 2014 2015 2016 2017 2018 2019 2020 2021 2022 ar. Name Label Survey period Survey frequency 98) §q_200204_5 mproved financial reporting by stronger regulation 2002 Apr Vording of the question Variable description M/2002 Please choose which of the following would contribute most effectively to improved financial reporting: stronger regulation Stronger regulation Variable description 1983 1984 1985 1986 1987 1988 1989 1990 1991 1992	1993	1994	1995	1996	1997	1998	1999	2000	2001	2002	-
2013 2014 2015 2016 2017 2018 2019 2020 2021 2020 4r. Name Label Survey period Survey frequency -98) sq_200204_5 improved financial reporting by stronger regulation 2002 Apr -98) sq_200204_5 2002 Apr -98) sq_200204_5 2002 Apr -98) sq_200204_5 2002 Apr -98) sq_200204_5 2002 Apr -99 Please choose which of the following would contribute most effectively to improved financial reporting: Stronger regulation Variable description 1983 1984 1985 1986 1987 1988 1989 1990 1991 1992										_	
2013 2014 2015 2016 2017 2018 2019 2020 2021 2020 4r. Name Label Survey period Survey frequency -98) sq_200204_5 improved financial reporting by stronger regulation 2002 Apr -98) sq_200204_5 2002 Apr -98) sq_200204_5 2002 Apr -98) sq_200204_5 2002 Apr -98) sq_200204_5 2002 Apr -99 Please choose which of the following would contribute most effectively to improved financial reporting: Stronger regulation Variable description 1983 1984 1985 1986 1987 1988 1989 1990 1991 1992											
Nr. Name Label Survey period Survey frequency .98) sq_200204_5 2002 Apr .98) sq_200204_5 improved financial reporting by stronger regulation 2002 Apr	2003	2004	2005	2006	2007	2008	2009	2010	2011	2012	
Nr. Name Label Survey period Survey frequency .98) sq_200204_5 2002 Apr .98) sq_200204_5 improved financial reporting by stronger regulation 2002 Apr											
.98) \$q_200204_5 improved financial reporting by stronger regulation Vording of the question 04/2002 Please choose which of the following would contribute most effectively to improved financial reporting: Stronger regulation Time span of the variable 1983 1984 1985 1986 1980 1981 1985 1986 1986 1987 1988 1985 1986 1987 1988 1985 1986 1987 1988 1985 1985 1985 1986 1987 1988 1988 1988 1988 1988 1988 1989 1988 1988 1988 1988 1988 1988 1988 1988 1988	2013	2014	2015	2016	2017	2018	2019	2020	2021	2022	
.98) \$q_200204_5 improved financial reporting by stronger regulation Vording of the question 04/2002 Please choose which of the following would contribute most effectively to improved financial reporting: Stronger regulation Time span of the variable 1983 1984 1985 1986 1980 1981 1985 1986 1986 1987 1988 1985 1986 1987 1988 1985 1986 1987 1988 1985 1985 1985 1986 1987 1988 1988 1988 1988 1988 1988 1989 1988 1988 1988 1988 1988 1988 1988 1988 1988											
.98) \$q_200204_5 improved financial reporting by stronger regulation Vording of the question 04/2002 Please choose which of the following would contribute most effectively to improved financial reporting: Stronger regulation Time span of the variable 1983 1984 1985 1986 1980 1981 1985 1986 1986 1987 1988 1985 1986 1987 1988 1985 1986 1987 1988 1985 1985 1985 1986 1987 1988 1988 1988 1988 1988 1988 1989 1988 1988 1988 1988 1988 1988 1988 1988 1988											
.98) \$q_200204_5 improved financial reporting by stronger regulation Vording of the question 04/2002 Please choose which of the following would contribute most effectively to improved financial reporting: Stronger regulation Time span of the variable 1983 1984 1985 1986 1980 1981 1985 1986 1986 1987 1988 1985 1986 1987 1988 1985 1986 1987 1988 1985 1985 1985 1986 1987 1988 1988 1988 1988 1988 1988 1989 1988 1988 1988 1988 1988 1988 1988 1988 1988											
Wording of the question 04/2002 Please choose which of the following would contribute most effectively to improved financial reporting: Stronger regulation 11983 1984 1985 1984 1985 1984 1985 1984 1985 <td>Nr.</td> <td>Name</td> <td></td> <td>Label</td> <td></td> <td></td> <td></td> <td>Survey per</td> <td>iod</td> <td></td> <td>Survey frequency</td>	Nr.	Name		Label				Survey per	iod		Survey frequency
Wording of the question 04/2002 Please choose which of the following would contribute most effectively to improved financial reporting: Stronger regulation Time span of the variable 1983 1984 1985 1986 1983											
Vording of the question Variable description V4/2002 Please choose which of the following would contribute most effectively to improved financial reporting: Stronger regulation	.98)	sq_200204	1_5					2002			Apr
M/2002 Please choose which of the following would contribute most effectively to improved financial reporting: Variable description Stronger regulation											1
Please choose which of the following would contribute most effectively to improved financial reporting: Stronger regulation Time span of the variable 1983 1984 1985 1986 1987 1988 1989 1990 1991 1992				improved fina	ancial reportin	g by stronger i	regulation				
Please choose which of the following would contribute most effectively to improved financial reporting: Stronger regulation Time span of the variable 1983 1984 1985 1986 1981 1983 1984 1985 1986 1988 1989 1990 1991 1992				improved fina	ancial reportin	g by stronger r	regulation				
Stronger regulation	Nording c			improved fina	ancial reportin	g by stronger i	regulation				-
Time span of the variable	Nording c			improved fina	ancial reportin	g by stronger r	regulation				-
Time span of the variable	Nording c	of the questi	ion						orting:		-
1983 1984 1985 1986 1987 1989 1990 1991 1992 Image: Constraint of the second	Nording c	of the questi	ion e which of the	following wou					orting:		-
1983 1984 1985 1986 1987 1989 1990 1991 1992 Image: Constraint of the second	Nording c	of the questi	ion e which of the	following wou					orting:		-
	Wording 0	of the questi	ion e which of the Stronger	following wou					orting:		-
1993 1994 1995 1996 1997 1998 1999 2000 2001 2002	Wording c	of the questi	ion e which of the Stronger	following wou					orting:		-
1993 1994 1995 1996 1997 1998 1999 2000 2001 2002 1	Nording o 04/2002 Fime span	of the questi Please choose	ion e which of the Stronger 1 able	following wou regulation	ıld contribute r	nost effective	ly to improvec]	financial repo		1992	-
1993 1994 1995 1996 1997 1998 1999 2000 2001 2002 Image: Contract of the second se	Nording o 04/2002 Fime span	of the questi Please choose	ion e which of the Stronger 1 able	following wou regulation	ıld contribute r	nost effective	ly to improvec]	financial repo		1992	-
	Vording o 04/2002 Fime span 1983	of the questi Please choose n of the varia 1984	ion e which of the Stronger able 1985	following wou regulation 1986	Ild contribute r 1987	nost effective	ly to improvec	financial repo	1991		-
	Nording o 04/2002 Fime span	of the questi Please choose n of the varia 1984	ion e which of the Stronger able 1985	following wou regulation 1986	Ild contribute r 1987	nost effective	ly to improvec	financial repo	1991		-

2003	2004	2005	2006	2007	2008	2009	2010	2011	2012
2013	2014	2015	2016	2017	2018	2019	2020	2021	2022

Nr.	Name		Label				Survey per	iod		Survey frequency
3.99)	sq_200204		improved fina governance	ancial reporting	; by stronger cc	orporate	2002			Apr
Wording	g of the questi	ion								
04/2002										Variable description
		tronger corpor	following woul ate governance disclosure	Id contribute m	nost effectively	/ to improved	financial repo	orting:		
Time spa	an of the varia	able								
Time spa 1983	an of the varia	able 1985	1986	1987	1988	1989	1990	1991	1992	
			1986	1987	1988	1989	1990	1991	1992	
			1986	1987 1997	1988	1989 1999	1990	1991	1992 2002	
1983	1984	1985								
1983	1984	1985								
1983 1993	1984	1985 1995	1996	1997	1998	1999	2000	2001	2002	
1983 1993	1984	1985 1995	1996	1997	1998	1999	2000	2001	2002	

Nr.	Name	Label	Survey period	Survey frequency
3.100)	sq_200301_1	threat of global deflation	2003	Jan

2003										Variable description	
	How do you a	ssess:									
	- the threat o	f global defla	tion								
			strong possibility	possible	an outside chance	unlikely					
			[1]	[2]	[3]	[4]					
							J				
0 (000	of the verie	blo									
	of the varia	1985	1986	1987	1988	1989	1990	1991	1992		
1983			1986 1996	1987 1997	1988 1998	1989 1999	1990 2000	1991 2001	1992 2002		
1983 1993	1984	1985									
ne span 1983 1993 2003 2013	1984 1994	1985 1995	1996	1997	1998	1999	2000	2001	2002		

Nr.	Name	Label	Survey period	Survey frequency
			2000	
3.101)	sq_200301_2	threat of local deflation	2003	Jan

1/2003										Variable description	
H	How do you a	ssess:									
	- the threat o	f local deflatic	on, in your cou	ntry or region							
			already a problem	strong possibility	an outside chance	unlikely					
			[1]	[2]	[3]	[4]					
ne snan c											
	of the varia	1985	1986	1987	1988	1989	1990	1991	1992		
1983			1986	1987	1988	1989	1990	1991	1992		
			1986 1996	1987 1997	1988 1998	1989 1999	1990 2000	1991 2001	1992 2002		
1983	1984	1985									
1983 1993	1984 1994	1985 1995	1996	1997	1998	1999	2000	2001	2002		

Nr.	Name	Label	Survey period	Survey frequency	
3.102)	sq_200304_1	impact of anti terrorist measures on business	2003	Apr	
\A/o valio a	of the avertice				
wording	g of the question				
				Variable description	
04/2003					
	Several governments a	re introducing new rules to forestall terrorist threats in			
	territory. Among them	is the new regulation requiring advance manifest inform			

authorities 24 hours before a cargo is loaded on a ship bound for the US - the so called 24-hour rule.

How severe will the **impact on business of this country** be of measures now being implemented abd in the pipeline?

No impact	Slight	Severe	Very Severe
[1]	[2]	[3]	[4]

Time span of the variable

1983	1984	1985	1986	1987	1988	1989	1990	1991	1992
1985	1904	1985	1900	1987	1988	1905	1350	1991	1332
1993	1994	1995	1996	1997	1998	1999	2000	2001	2002
2003	2004	2005	2006	2007	2008	2009	2010	2011	2012
2013	2014	2015	2016	2017	2018	2019	2020	2021	2022

Nr.	Name	Label	Survey period	Survey frequency
3.103)	sq_200304_2		2003	Apr
		satisfaction with cooperation with business for security		
Wording o	f the question			
				Variable description
04/2003				

Several governments are introducing new rules to **forestall terrorist threats** involving goods entering their territory. Among them is the new regulation requiring advance manifest information to be delivered to US authorities 24 hours before a cargo is loaded on a ship bound for the US - the so called 24-hour rule.

Are you satisfied that **governments are cooperating sufficiently closely** with business to increase the security of transborder shipments of goods?

Fully Satisfied	Satisfied	Dissatisfied	Most dissatisfied
[1]	[2]	[3]	[4]

Time span of the variable

1983	1984	1985	1986	1987	1988	1989	1990	1991	1992
1993	1994	1995	1996	1997	1998	1999	2000	2001	2002
2003	2004	2005	2006	2007	2008	2009	2010	2011	2012
2013	2014	2015	2016	2017	2018	2019	2020	2021	2022

Nr.	Name	Label				Survey period	Survey frequency
3.104)	sq_200304_3	satisfaction wit	h emphasis on in	nternationa	al security	2003	Apr
		measures coord	dination				
Wording	of the question						
							Veriable description
04/2003							Variable description
	Several governments are in territory. Among them is th						
	authorities 24 hours before	-					
	How catiofied are you that		placing sufficien	t omnhosis	on internetie	nal coordination of	
	How satisfied are you that a security measures so that c						
		·				1	
		Fully	Satisfied Di	issatisfied	Most		
		Satisfied			dissatisfied		
		[1]	[2]	[3]	[4]		

Time span of the variable

1993 1994 1995 1996 1997 1998 1999 2000 2001 2002 2003 2004 2005 2006 2007 2008 2009 2010 2011 2012 2013 2014 2015 2016 2017 2018 2019 2020 2021 2022	1983	1984	1985	1986	1987	1988	1989	1990	1991	1992
2003 2004 2005 2006 2007 2008 2009 2010 2011 2012										
2003 2004 2005 2006 2007 2008 2009 2010 2011 2012										
	1993	1994	1995	1996	1997	1998	1999	2000	2001	2002
2013 2014 2015 2016 2017 2018 2019 2020 2021 2022	2003	2004	2005	2006	2007	2008	2009	2010	2011	2012
2013 2014 2015 2016 2017 2018 2019 2020 2021 2022										
2013 2014 2015 2016 2017 2018 2019 2020 2021 2022 1 1 1 1 1 1 1 1 2012 2021 2022										
	2013	2014	2015	2016	2017	2018	2019	2020	2021	2022

Nr.	Name	Label	Survey period	Survey frequency
		_		
3.105)	sq_200307_1	impact of SARS on economic growth	2003	lut

ſ		Variable description
	07/2003	
	What has been the impact of SARS on economic growth in your country?	

			none	slight	severe	very severe			
			[1]	[2]	[3]	[4]			
Time span	of the varia	ble							
1983	1984	1985	1986	1987	1988	1989	1990	1991	1992
1993	1994	1995	1996	1997	1998	1999	2000	2001	2002
2003	2004	2005	2006	2007	2008	2009	2010	2011	2012
2013	2014	2015	2016	2017	2018	2019	2020	2021	2022

Nr.	Name	Label	Survey period	Survey frequency
3.106)	sq_200307_2	business travel cut due to SARS	2003	Jul

07/2003										Variable description
	Have you cut	down un buci	ness travel as a	result of SAP	\$2					
	have you cut	down an busi	ness traver as a	i court of SAN	5.					
			no change	very little	significantly	very				
			[1]	[2]	[3]	[4]				
			[+]	[-]	[0]					
Time spar	n of the varia	able								
1983	1984	1985	1986	1987	1988	1989	1990	1991	1992	
1993	1994	1995	1996	1997	1998	1999	2000	2001	2002	
1995	1334	1999	1330	1.57	1330	1333	2000	2001	2002	
2003	2004	2005	2006	2007	2008	2009	2010	2011	2012	
2013	2014	2015	2016	2017	2018	2019	2020	2021	2022	
Nr.	Name		Label				Survey per	iad		Survey frequency
INI.	Name		Label				Survey per	lou		Survey frequency
3.107)	sq_200307	7_3	expected neg	ative impact o	of SARS on busi	ness	2003			Jul
			relationships	·						
Wording	of the questi	ion	I							
	of the quest	ion								Variable description
Wording 07/2003	of the quest	ion								Variable description
	Do you think	that SARS epic	demic will have ffected by SARS		ipact on busine	ess relationshi	os or foreign d	irect		Variable description
	Do you think	that SARS epic	demic will have ffected by SARS		npact on busine			irect		Variable description
	Do you think	that SARS epic	ffected by SARS	? slight/	long-time	depends on further		irect		Variable description
	Do you think	that SARS epic		?		depends on		irect		Variable description
	Do you think	that SARS epic	ffected by SARS	? slight/	long-time	depends on further develop-		irect		Variable description
	Do you think	that SARS epic	ffected by SARS	? slight/ temporary	long-time impact	depends on further develop- ment		irect		Variable description
	Do you think	that SARS epic	ffected by SARS	? slight/ temporary	long-time impact	depends on further develop- ment		irect		Variable description
07/2003	Do you think	that SARS epic to countries af	ffected by SARS	? slight/ temporary	long-time impact	depends on further develop- ment		irect		Variable description

1993	1994	1995	1996	1997	1998	1999	2000	2001	2002
2003	2004	2005	2006	2007	2008	2009	2010	2011	2012
2013	2014	2015	2016	2017	2018	2019	2020	2021	2022

Nr.	Name	Label	Survey period	Survey frequency
3.108)	sq_200310_1	effect of spam on legitimate online marketing	2003	Oct

0/2003										Variable description	1	
I	How severely	is Spam affect	ting prospects	to legitimate c	online marketi	ng over the Int	ernet?					
			not at all	slightly	severely	very severely						
			[1]	[2]	[3]	[4]						
ime span o	of the verie											
	of the varia	ble										
1983	1984	1985	1986	1987	1988	1989	1990	1991	1992			
			1986	1987	1988	1989	1990	1991	1992			
			1986	1987	1988 1998	1989	1990 2000	1991 2001	1992 2002			
1983	1984	1985										

20	13	2014	2015	2016	2017	2018	2019	2020	2021	2022

Nr.	Name	Label	Survey period	Survey frequency
3.109)	sq_200310_2	spam: legitimate online marketing constrained	2003	Oct

As governments seek to legislate against harmful spam, is legitimate online marketing likely to be constrained? <u>very likely</u> <u>11 12 </u>)/2003										Variable description
1 1 1 1 1 1 1 1 1 1 1 1 1 1 1 1 1 1 1 1 1 1 1 1 1 1 1 1 1 1 1 1 1 1 1 1 1 1 1 1 1 1 1 1 1 1 1 1 1 1		As governme	nts seek to leg	islate against h	armful spam,	is legitimate c	online marketin	g likely to be	constrained?		
Image:											
Image: Section of the variable Image: Section of the variable Image: Section of the variable 1983 1984 1985 1986 1987 1988 1989 1991 1992 1993 1994 1995 1996 1997 1998 1999 2000 2001 2002 2003 2004 2005 2006 2007 2008 2009 2010 2011 2012											
1983 1984 1985 1986 1987 1988 1989 1990 1991 1992 1993 1994 1995 1996 1997 1998 1999 2000 2001 2002 2003 2004 2005 2006 2007 2008 2009 2010 2012					[2]	[3]	[4]				
1983 1984 1985 1986 1987 1988 1989 1990 1991 1992 1993 1994 1995 1996 1997 1998 1999 2000 2001 2002 2003 2004 2005 2006 2007 2008 2009 2010 2012											
1983 1984 1985 1986 1987 1988 1989 1990 1991 1992 1993 1994 1995 1996 1997 1998 1999 2000 2001 2002 2003 2004 2005 2006 2007 2008 2009 2010 2012		£ 41	b 1 c								
1993 1994 1995 1996 1997 1998 1999 2000 2001 2002 2003 2004 2005 2006 2007 2008 2009 2010 2012											
2003 2004 2005 2006 2007 2008 2009 2010 2011 2012	1983	1984	1985	1986	1987	1988	1989	1990	1991	1992	
2003 2004 2005 2006 2007 2008 2009 2010 2011 2012 1 1 1 1 1 1 1 1 1											
	1993	1994	1995	1996	1997	1998	1999	2000	2001	2002	
2013 2014 2015 2016 2017 2018 2019 2020 2021 2022							2000	2010	2011	2012	
2013 2014 2015 2016 2017 2018 2019 2020 2021 2022	2003	2004	2005	2006	2007	2008	2009	2010	2011	2012	
	2003	2004	2005	2006	2007	2008	2009	2010	2011	2012	

Nr.	Name	Label	Survey period	Survey frequency
3.110)	sq_200310_3	spam: hampering your business	2003	Oct

10/2003	Touchot auto			un husings-2						Variable description	
	To what exter	it is spam nam	not at all [1]	slightly [2]	somewhat [3]	severely [4]					
ime span 1983	of the varia 1984	ible 1985	1986	1987	1988	1989	1990	1991	1992		
1993	1994	1995	1996	1997	1998	1999	2000	2001	2002		
2003	2004	2005	2006	2007	2008	2009	2010	2011	2012		
2013	2014	2015	2016	2017	2018	2019	2020	2021	2022		

Nr.	Name	Label	Survey period	Survey frequency
3.111)	sq_200401_1	fear of terrorism affects business prospects	2004	Jan

01/2004										Variable description
	Fears of terro	rist attacks ha	ave affected but	siness prospec	cts for 2004 in	my country:				
			not at all [1]	slightly [2]	severely [3]	very severely [4]				
Time span	of the varia	ble								
1983	1984	1985	1986	1987	1988	1989	1990	1991	1992	
1993	1994	1995	1996	1997	1998	1999	2000	2001	2002	
2003	2004	2005	2006	2007	2008	2009	2010	2011	2012	
	2014	2015	2016	2017	2018	2019	2020	2021	2022	

Nr.	Name	Label	Survey period	Survey frequency
3.112)	sq_200401_2		2004	Jan
		cost increases from anti-terrorism security measures		
Wording o	of the question			
				Variable description
01/2004				

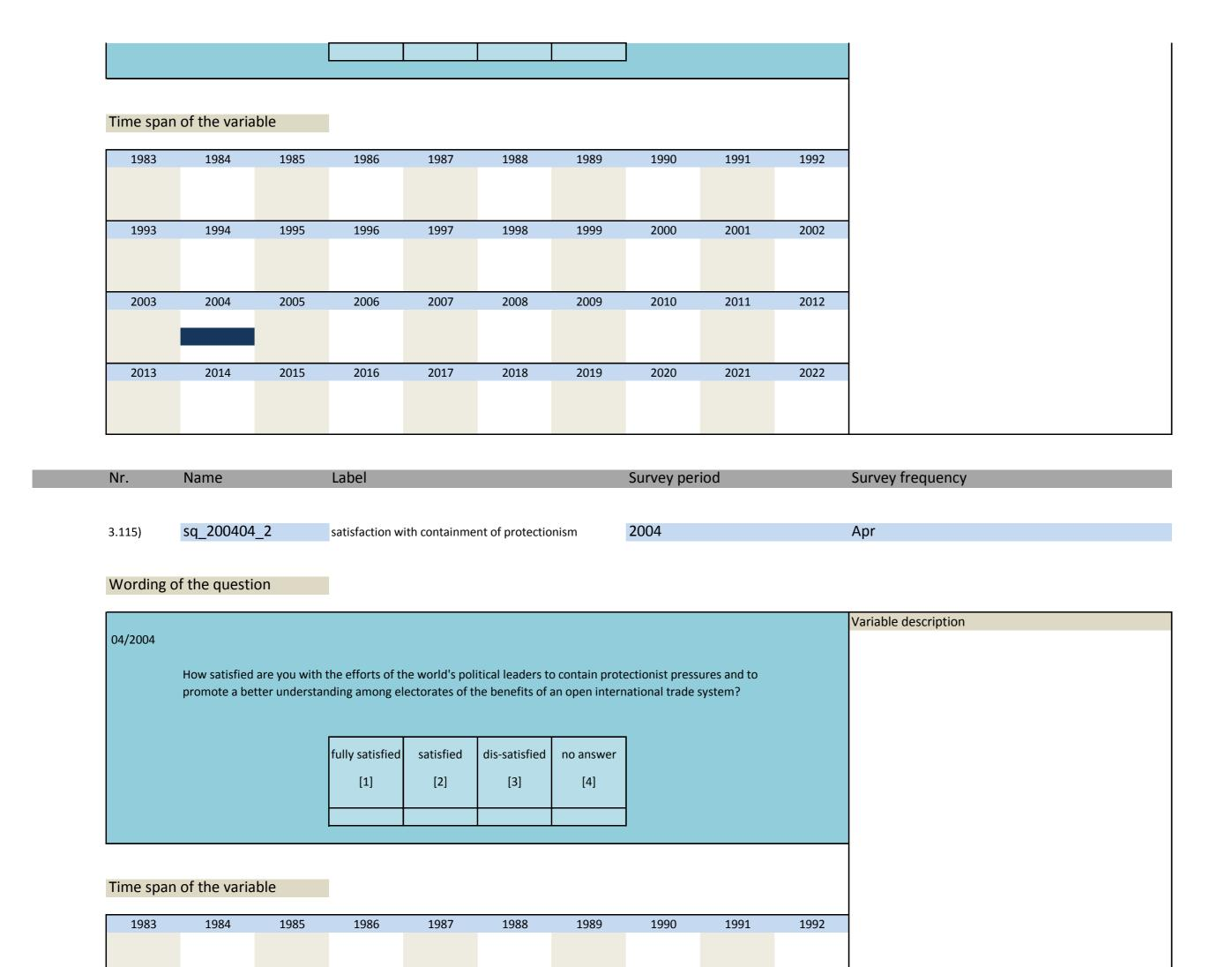
			negligible [1]	moderate [2]	heavy [3]	very heavy [4]			
ne span	of the varia	ble							
1983	1984	1985	1986	1987	1988	1989	1990	1991	1992
1993	1994	1995	1996	1997	1998	1999	2000	2001	2002
2003	2004	2005	2006	2007	2008	2009	2010	2011	2012
2013	2014	2015	2016	2017	2018	2019	2020	2021	2022

Nr.	Name	Label	Survey period	Survey frequency
3.113)	sq_200401_3	economic prospects 1-2 years	2004	Jan

1/2004										Variable description	
	How would ye	ou characteriz	e the economic	prospects in	your country fo	or the next 1 to	o 2 years:				
			T				1				
			current ecor	omic upturn v	will continue	[1]					
			current ecor	nomic upturn soon	will level off	[2]					
			currently low	economic per improve	formance will	[3]					
			economic pe	erformance re level	mains at low	[4]					
			economic pe	rformance wil	ll deteriorate	[5]					
			no assessm	nent possible a	at moment	[6]					
										1	
	of the varia		1005	1007	1000	1000	1000	1001	4002		
me span 1983	of the varia	ible 1985	1986	1987	1988	1989	1990	1991	1992		
			1986 1996	1987 1997	1988 1998	1989 1999	1990 2000	1991 2001	1992 2002		
1983 1993	1984 1994	1985 1995	1996	1997	1998	1999	2000	2001	2002		
1983	1984	1985									
1983 1993	1984 1994	1985 1995	1996	1997	1998	1999	2000	2001	2002		

Nr.	Name	Label	Survey period	Survey frequency
3.114)	sq_200404_1	importance that Doha round gets back on track	2004	Apr

04/2004				
How important is it to your	business/the e	conomy of you	ur country tha	t the Doha Rou
	very	important	not	no answer
	important	·	important	no answer
	[1]	[2]	[3]	[4]



1993	1994	1995	1996	1997	1998	1999	2000	2001	2002
2003	2004	2005	2006	2007	2008	2009	2010	2011	2012
2013	2014	2015	2016	2017	2018	2019	2020	2021	2022

Nr.	Name	Label	Survey period	Survey frequency	
3.116)	sq_200407_1	impact of globalization on economy (country)	2004	Jul	

07/2004									
	To what exter	nt has the eco i	nomy of your	contry been af	fected by glob	balization?			
			very signifi- cantly [1]	signifi-cantly [2]	slightly [3]	no impact [4]			
Time span	of the varia	ble							
1983	1984	1985	1986	1987	1988	1989	1990	1991	1992
1993	1994	1995	1996	1997	1998	1999	2000	2001	2002

2003	2004	2005	2006	2007	2008	2009	2010	2011	2012
2013	2014	2015	2016	2017	2018	2019	2020	2021	2022

Nr.	Name	Label	Survey period	Survey frequency
3.117)	sq_200407_2		2004	Jul
		impact of globalization on economic welfare (country)		

7/2004										Variable description	
	How would yo	ou describe the	e impact of glo	balization on t	the economic v	welfare of you	r country?				
			very positively [1]	positively [2]	both positively and negatively [3]	negatively [4]					
	of the varia		1096	1007	1000	1020	1000	1001	1002		
me span 1983	of the varia	ible 1985	1986	1987	1988	1989	1990	1991	1992		
			1986	1987 1997	1988	1989 1999	1990 2000	1991 2001	1992 2002		
1983	1984	1985									

Nr.	Name	Label	Survey period	Survey frequency
3.118)	sq_200407_3		2004	Jul
		impact of globalization on economic welfare (world)		

/2004										Variable description
	How would yo	ou judge the ir	mpact of globa	lization on wo	rld economic v	welfare?				
			very positively [1]	positively [2]	both positively and negatively [3]	negatively [4]				
	of the varia									
1983	1984	1985	1986	1987	1988	1989	1990	1991	1992	
1993	1994	1995	1996	1997	1998	1999	2000	2001	2002	
2003	2004	2005	2006	2007	2008	2009	2010	2011	2012	
2013	2014	2015	2016	2017	2018	2019	2020	2021	2022	

Nr. Name	Label	Survey period	Survey frequency	
3.119) sq_200410	0_1 official unemployment rate	2004	Oct	

/2004										Variable description
	Your country's of the total nu				(percentage o	of labour force	actively seekir	ng work, out		
				5)	0/					
					<u>%</u>					
	- f + b	hla								
	of the varia									
1983	1984	1985	1986	1987	1988	1989	1990	1991	1992	
1993	1994	1995	1996	1997	1998	1999	2000	2001	2002	
2003	2004	2005	2006	2007	2008	2009	2010	2011	2012	
2013	2014	2015	2016	2017	2018	2019	2020	2021	2022	

Nr.	Name	Label	Survey period	Survey frequency
3.120)	sq_200410_2	persons seeking work compared to official	2004	Oct
		unemployment rate		
Wording	of the question			
				Variable description
10/2004				

			higher [1]	about the same [2]	lower [3]				
	of the varia		1000	1007	1000	1090	1000	1001	1002
1983	1984	1985	1986	1987	1988	1989	1990	1991	1992
1993	1994	1995	1996	1997	1998	1999	2000	2001	2002
2003	2004	2005	2006	2007	2008	2009	2010	2011	2012
2013	2014	2015	2016	2017	2018	2019	2020	2021	2022

Nr.	Name	Label	Survey period	Survey frequency
		_		
3.121)	sq_200410_3	approx. effective unemployment rate	2004	Oct

ſ		Variable description
	10/2004	
	The effective number of persons seeking work compared to the official rate is	
	[]	

	approximate	effective rate is	S		<u>%</u>				
ime span	of the varia	ible							
1983	1984	1985	1986	1987	1988	1989	1990	1991	1992
			1000						
1993	1994	1995	1996	1997	1998	1999	2000	2001	2002
2002	2004	2005	2006	2007	2008	2000	2010	2011	2012
2003	2004	2005	2006	2007	2008	2009	2010	2011	2012
2013	2014	2015	2016	2017	2018	2019	2020	2021	2022

Nr.	Name	Label	Survey period	Survey frequency
3.122)	sq_200410_4	employment next year vs. this year	2004	Oct

/2004										Variable description
	Given the eco 2004 will be	nomic growth	expectation in	ו your country,	the number o	of employed pe	ersons in 2005	compared to		
			higher [1]	about the same [2]	lower [3]					
	_									
ne span 1983	of the varia 1984	1985	1986	1987	1988	1989	1990	1991	1992	
1993	1994	1995	1996	1997	1998	1999	2000	2001	2002	
2003	2004	2005	2006	2007	2008	2009	2010	2011	2012	
2013	2014	2015	2016	2017	2018	2019	2020	2021	2022	

Nr.	Name	Label	Survey period	Survey frequency
3.123)	sq_200501_1	ip theft problem for business (general)	2005	Jan

01/2005										Variable description
	Counterfeit p business toda	roducts and the ay.	e theft of intel	lectual proper	ty are among	the most press	sing problemsf	acing		
	bu	isiness in gene	ral	strongly agree [1]	agree [2]	disagree [3]	strongly disagree [4]			
Time span	of the varia	able								
1983	1984	1985	1986	1987	1988	1989	1990	1991	1992	

1993	1994	1995	1996	1997	1998	1999	2000	2001	2002
2003	2004	2005	2006	2007	2008	2009	2010	2011	2012
2013	2014	2015	2016	2017	2018	2019	2020	2021	2022

Nr.	Name	Label	Survey period	Survey frequency
3.124)	sq_200501_2	ip theft problem for business (country)	2005	Jan

/2005										Variable description	DN	
	Counterfeit p business toda		e theft of inte	llectual proper	ty are among	the most press	ing problemsf	acing				
				strongly agree	agree	disagree	strongly disagree					
	busi	ness in my cou	intry	[1]	[2]	[3]	[4]					
ne span 1983	of the varia	able 1985	1986	1987	1988	1989	1990	1991	1992			
			1986	1987	1988	1989	1990	1991	1992			
			1986 1996	1987	1988	1989 1999	1990 2000	1991 2001	1992 2002			
1983	1984	1985										

Nr.	Name	Label	Survey peri	iod	 Survey frequency
3.125)	sq_200501_3		2005		Jan

ip theft protection by government necessary (general)

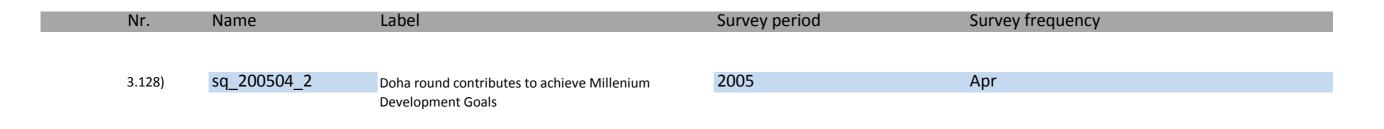
/2005										Variable description	
		should undert prosecute inte			current legisla	ation intended	to protect inte	llectual			
		in general		strongly agree [1]	agree [2]	disagree [3]	strongly disagree [4]				
										-	
	of the varia										
ne span 1983	of the varia	ible 1985	1986	1987	1988	1989	1990	1991	1992		
			1986 1996	1987 1997	1988 1998	1989 1999	1990 2000	1991 2001	1992 2002		
1983	1984	1985									
1983 1993	1984 1994	1985 1995	1996	1997	1998	1999	2000	2001	2002		

Nr.	Name	Label			Survey peri	od	Survey frequence	су	
3.126	i) sq_2005	01_4			2005		Jan		
			t protection by government neces	ssary (country)					

	Governments	should undert	ake more eff	orts to enforce	current legisla	ation intended	to protect inte	ellectual			
		prosecute inte									
				strongly agree	agree	disagree	strongly disagree				
		in my country		[1]	[2]	[3]	[4]				
	of the varia		1096	1097	1099	1090	1000	1001	1002		
ne span 1983	of the varia	ible 1985	1986	1987	1988	1989	1990	1991	1992		
			1986	1987	1988	1989	1990 2000	1991 2001	1992 2002		
1983	1984	1985									
1983	1984	1985									
1983 1993	1984 1994	1985 1995	1996	1997	1998	1999	2000	2001	2002		

Nr.	Name	Label	Survey period	Survey frequency	
3.127)	sq_200504_1	necessity G8 ensuring Doha round conclusion	2005	Apr	

/2005										Variable description
	in Geneva ma	ike enough pro	ogress between	n now and the	ministerial co	e it a priority to nference in Ho f the Doha rou	ng Kong in De	-		
			strongly agree [1]	agree [2]	disagree [3]	strongly disagree [4]				
ne span	of the varia	ible								
	of the varia	able 1985	1986	1987	1988	1989	1990	1991	1992	
1983			1986 1996	1987 1997	1988 1998	1989 1999	1990 2000	1991 2001	1992 2002	
ne span 1983 1993 2003	1984	1985								



04/2005										Variable description
	significant co		th meaningful ne achievemer lleviation.							
			strongly agree [1]	agree [2]	disagree [3]	strongly disagree [4]				
ime span	of the varia	ible								
1983	1984	1985	1986	1987	1988	1989	1990	1991	1992	
1993	1994	1995	1996	1997	1998	1999	2000	2001	2002	
2003	2004	2005	2006	2007	2008	2009	2010	2011	2012	
2013	2014	2015	2016	2017	2018	2019	2020	2021	2022	
2013	2014	2015	2010	2017	2010	2013	2020	2021	2022	

 Nr.
 Name
 Label
 Survey period
 Survey frequency

 3.129)
 sq_200504_3
 private sector important for climate change solutions
 2005
 Apr

Wording of the question

04/2005					
	Climate change will be an i environmentally-friendly te climate change.		-		
		strongly agree	agree	disagree	strongly disagree
		[1]	[2]	[3]	[4]

Time span of the variable

1983	1984	1985	1986	1987	1988	1989	1990	1991	1992
1993	1994	1995	1996	1997	1998	1999	2000	2001	2002
2003	2004	2005	2006	2007	2008	2009	2010	2011	2012
2005	2004	2005	2000	2007	2000	2005	2010	2011	2012
2012	2014	2015	2016	2017	204.0	2010	2020	2024	2022
2013	2014	2015	2016	2017	2018	2019	2020	2021	2022

Nr.	Name	Label	Survey period	Survey frequency
3.130)	sq_200507_1	importance of internet for private use	2005	Jul

							Variable description
0	7/2005						
		How important is the Internet for private a	nd professiona	al use in your	country at pre	sent?	
			Very	Important	Not		

		Private		[1]	[2]	[3]			
				[-]	[-]	[0]			
							J		
me span	of the varia	ıble							
1983	1984	1985	1986	1987	1988	1989	1990	1991	1992
1993	1994	1995	1996	1997	1998	1999	2000	2001	2002
2003	2004	2005	2006	2007	2008	2009	2010	2011	2012
2013	2014	2015	2016	2017	2018	2019	2020	2021	2022

Nr.	Name	Label	Survey period	Survey frequency	
3.131)	sq_200507_2	importance of internet for business	2005	Jul	

2005										Variable description
	How importa	nt is the Intern	et for private	and professior	al use in your	country at pres	sent?			
		Business		Very important [1]	Important [2]	Not Important [3]				
ne span	of the varia	able								
1983	1984	1985	1986	1987	1988	1989	1990	1991	1992	
1993	1994	1995	1996	1997	1998	1999	2000	2001	2002	
2003	2004	2005	2006	2007	2008	2009	2010	2011	2012	
2013	2014	2015	2016	2017	2018	2019	2020	2021	2022	1

Nr.	Name	Label	Survey period	Survey frequency
3.132)	sq_200507_3	degree of digital divide	2005	Jul

										Variable description
	The term <i>digital d</i> have access to the Please try to asses	e Internet, a	ind the inform	nation, educat	ional or busine					
			Very high [1]	High [2]	Low [3]	Absent [4]				
Time span o	of the variable									
1983	1984	1985	1986	1987	1988	1989	1990	1991	1992	

1993	1994	1995	1996	1997	1998	1999	2000	2001	2002
2003	2004	2005	2006	2007	2008	2009	2010	2011	2012
2013	2014	2015	2016	2017	2018	2019	2020	2021	2022

Nr.	Name	Label	Survey period	Survey frequency
3.133)	sq_200507_4	internet best as of now with stakeholders	2005	Jul

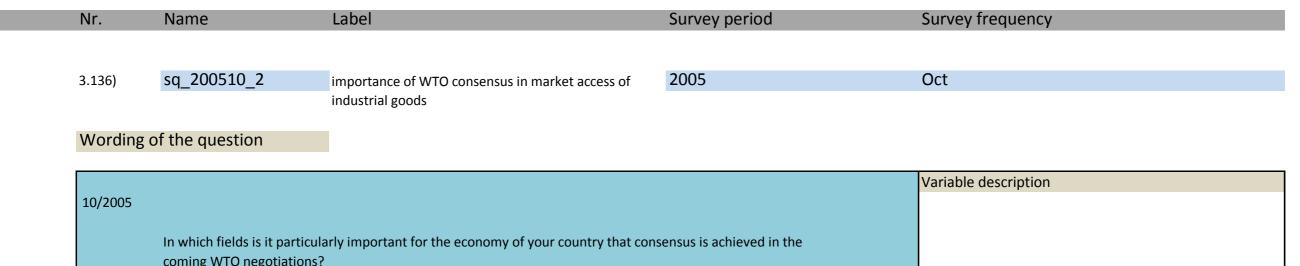
Wording of the question

										Variable description
07/2005										
	Do you think t (civil society, l				ntly does, wi	th a coalition of	stakeholders	involved		
			Yes [1]		No [2]					
Time span	of the varia	ble								
1983	1984	1985	1986	1987	1988	1989	1990	1991	1992	
1993	1994	1995	1996	1997	1998	1999	2000	2001	2002	
2003	2004	2005	2006	2007	2008	2009	2010	2011	2012	
2013	2014	2015	2016	2017	2018	2019	2020	2021	2022	1

Nr.	Name		Label				Survey per	iod		Survey frequency
3.134)	sq_200507		internet best governments	with shift in resp	onsibility to	0	2005			Jul
Wording	of the questi	on								
07/2005										Variable description
				responsibility for hers) to governm		nternet is run, f	rom the coalit	on of		
	an of the varia									
Time spa 1983	an of the varia 1984	ible 1985	1986	1987	1988	1989	1990	1991	1992	
			1986	1987 1997	1988	1989	1990	1991	1992 2002	
1983	1984	1985								
1983	1984	1985								
1983 1993	1984	1985 1995	1996	1997	1998	1999	2000	2001	2002	

Nr.	•	Name	Label	Survey period	Survey frequency
3.13	35)	sq_200510_1	importance of WTO consensus in agriculture	2005	Oct

2005											
	In which field coming WTO		rly important	for the econon	ny of your cou	ntry that conse	ensus is achiev	ed in the			
		Agriculture		very important [1]	important [2]	less important [3]					
ne span 1983	of the varia	ble 1985	1986	1987	1988	1989	1990	1991	1992		
			1986	1987	1988	1989	1990	1991	1992		
1983			1986 1996	1987 1997	1988 1998	1989 1999	1990 2000	1991 2001	1992 2002		
	1984	1985									
1983 1993	1984 1994	1985 1995	1996	1997	1998	1999	2000	2001	2002		



variable 84 1985	1986	1987	1988	1989	1990	1991	1992
94 1995	1996	1997	1998	1999	2000	2001	2002
04 2005	2006	2007	2008	2009	2010	2011	2012
14 2015	2016	2017	2018	2019	2020	2021	2022

Nr.	Name	Label	Survey period	Survey frequency
3.137)	sq_200510_3	importance of WTO consensus in service sector	2005	Oct

						Variable description
10/2005						
	In which fields is it particularly important f coming WTO negotiations?	or the econor	ny of your cou	ntry that conse	nsus is achieved in the	
		VODV		loss		

		Service Sector		important	important	important			
		Service Sector		[1]	[2]	[3]			
me span	of the varia	able							
1983	1984	1985	1986	1987	1988	1989	1990	1991	1992
1993	1994	1995	1996	1997	1998	1999	2000	2001	2002
2003	2004	2005	2006	2007	2008	2009	2010	2011	2012
2013	2014	2015	2016	2017	2018	2019	2020	2021	2022

Nr.	Name	Label	Survey period	Survey frequency
3.138)	sq_200510_4		2005	Oct
		importance of WTO consensus in trade facilitation		
Wording of the question				

10/2005				
	In which fields is it particularly important coming WTO negotiations?	for the econor	ny of your cou	ntry that cons
	Trade facilitation	very important [1]	important [2]	less important [3]

1983	1984	1985	1986	1987	1988	1989	1990	1991	1992
1993	1994	1995	1996	1997	1998	1999	2000	2001	2002
2003	2004	2005	2006	2007	2008	2009	2010	2011	2012
2013	2014	2015	2016	2017	2018	2019	2020	2021	2022

Nr.	Name	Label				Survey pe	riod		Survey frequency
3.139)	sq_200510_5	importance treatments	of WTO consen	sus in special c	country	2005			Oct
Wording	g of the question								
10/2005	In which fields is it parti coming WTO negotiatio		t for the econor	ny of your cou	ntry that cons	ensus is achie	ved in the	Y	Variable description
	Special country f		very important [1]	important [2]	less important [3]				
Time spa	an of the variable								

1993	1994	1995	1996	1997	1998	1999	2000	2001	2002
2003	2004	2005	2006	2007	2008	2009	2010	2011	2012
2013	2014	2015	2016	2017	2018	2019	2020	2021	2022
2015	2014	2015	2010	2017	2018	2019	2020	2021	2022

Nr.	Name	Label	Survey period	Survey frequency
3.140)	sq_200601_1		2006	Jan
		impact of rising oil prices on company operations		

										Variable description
01/2006										
	Have rising oi	l prices had a s								
			Yes [1]		No [2]]			
Time span	of the varia	ible								
1983	1984	1985	1986	1987	1988	1989	1990	1991	1992	
1993	1994	1995	1996	1997	1998	1999	2000	2001	2002]
2003	2004	2005	2006	2007	2008	2009	2010	2011	2012	
2013	2014	2015	2016	2017	2018	2019	2020	2021	2022	

Nr.	Name		Label				Survey per	iod		Survey frequency
3.141)	sq_200601	2		ing to improve	e energy effic	iency due to	2006			Jan
			rising oil price	25						
Wording	g of the questi	on								
										Variable description
01/2006										
	Have compan	ies in vour co	untry taken any	stens to impr	ove their cont	tribution to en	ergy efficiency	as a result?		
		iles in your co	untry taken any				ergy enterency			
			Yes [1]]	No [2]		1			
			Yesili		No [2]					
			100 [1]				-			
			100 [1]				-			
Time spa	an of the varia	able	[2]				-			
	an of the varia									
Time spa 1983	an of the varia	able 1985	1986	1987	1988	1989	1990	1991	1992	
				1987		1989	1990	1991	1992	
1983	1984	1985	1986		1988					
				1987 1997		1989	1990	1991	1992 2002	
1983	1984	1985	1986		1988					
1983 1993	1984	1985 1995	1986	1997	1988	1999	2000	2001	2002	
1983	1984	1985	1986		1988					
1983 1993	1984	1985 1995	1986	1997	1988	1999	2000	2001	2002	
1983 1993	1984	1985 1995	1986	1997	1988	1999	2000	2001	2002	

Nr. Na	ame l	Label	Survey period	Survey frequency
3.142) SQ_	_200604_1	volume of counterfeit products	2006	Apr

4/2006										Variable description
	Is the volume	of counterfeit								
			increasing [1]	un-changed [2]	de-creasing [3]					
me span	of the varia	able								
1983	1984	1985	1986	1987	1988	1989	1990	1991	1992	
1993	1994	1995	1996	1997	1998	1999	2000	2001	2002	
2003	2004	2005	2006	2007	2008	2009	2010	2011	2012	
2013	2014	2015	2016	2017	2018	2019	2020	2021	2022	

Nr.	Name	Label	Survey period	Survey frequency
3.143)	sq_200604_2	understanding of counterfeiting risks	2006	Apr

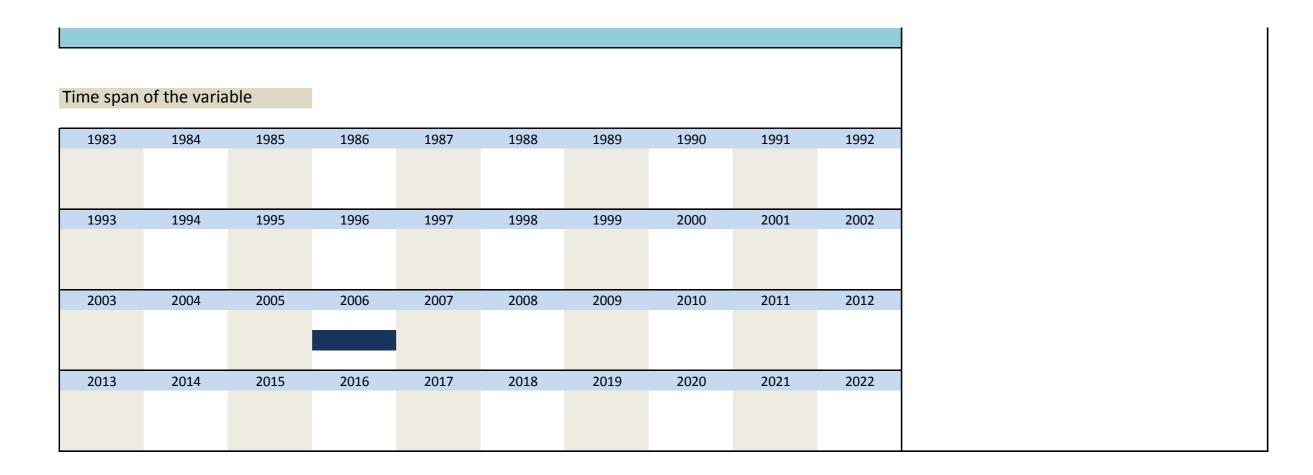
Wording of the question	on
-------------------------	----

	Variable description
04/2006	
Do the majority of consumers in your country understand that counterfeiting and piracy have proven health and	
safety risks and link to organized crime?	
Vec [1] No [2]	

ne span	of the varia	ble								
1983	1984	1985	1986	1987	1988	1989	1990	1991	1992	
1993	1994	1995	1996	1997	1998	1999	2000	2001	2002	
2003	2004	2005	2006	2007	2008	2009	2010	2011	2012	
2013	2014	2015	2016	2017	2018	2019	2020	2021	2022	

Nr.	Name	Label	Survey period	Survey frequency
3.144	sq_200604_3	foreign investment in not ip protecting countries	2006	Apr

04/2006				
	Are your country's compa transfer, production, and			-
	protection?			,
		less likely	un-changed	more likely
		[1]	[2]	[3]



Nr.	Name	Label	Survey period	Survey frequency
3.145)	sq_200607_1		2006	Jul

concern about intergovernemntal internet involvement

/2006										Variable description
	How concerne technical man			rts of intergov	ernmental or	ganizations to	involve them	selves in the		
			very con- cerned [1]	con-cerned [2]	not con- cerned [3]					
me span 1983	of the varia 1984	ble 1985	1986	1987	1988	1989	1990	1991	1992	
1993	1994	1995	1996	1997	1998	1999	2000	2001	2002	
2003	2004	2005	2006	2007	2008	2009	2010	2011	2012	
2013	2014	2015	2016	2017	2018	2019	2020	2021	2022	

Nr.	Name		Label				Survey per	iod		Survey frequency
3.146)	sq_200607		importance o	f business shap	oing internet g		2006			Jul
Wording	of the question	on								
07/2006										Variable description
	How importan governance?	it is it to you t	hat business p	lay an active r	ole in shaping	future develo	oments in the l	nternet		
			extremely important [1]	important [2]	not important [3]					
Time sna	an of the varia	hle								
			1005		1000	1000	1000		1000	
1983	1984	1985	1986	1987	1988	1989	1990	1991	1992	

2003	2004	2005	2006	2007	2008	2009	2010	2011	2012
2013	2014	2015	2016	2017	2018	2019	2020	2021	2022

	Nr.	Name	Label	Survey period	Survey frequency
3	3.147)	sq_200610_1	WTO negotiation suspension concerns	2006	Oct

)/2006										Variable description	
				ations will have suspension of t				system.			
			extremely con-cerned [1]	con-cerned [2]	not con- cerned [3]						
	of the varia		1986	1987	1988	1989	1990	1991	1992		
me span 1983	of the varia	ible 1985	1986	1987	1988	1989	1990	1991	1992		
			1986	1987 1997	1988 1998	1989 1999	1990 2000	1991 2001	1992 2002		
1983	1984	1985									

Nr.	Name		Label				Survey per	iod	Survey frequency	
3.148)	sq_200610	_2	WTO negotia opportunitie	ation suspensio s	on concerns: ex	2006		Oct		
Wording	g of the question	on								
10/2006									Variable description	
	The suspensio How concerne									
	[]									
	If concerned, p	please rate t								
				most important	important	not so important]			
	Loss of	export oppo	rtunities	[1]	[2]	[3]	-			
				-			4			
Time spa	an of the varia	ble								
1983	1984	1985	1986	1987	1988	1989	1990	1991	1992	
1993	1994	1995	1996	1997	1998	1999	2000	2001	2002	
				2007	2008					
2003	2004	2005	2006			2009	2010	2011	2012	

2013	2014	2015	2016	2017	2018	2019	2020	2021	2022

Nr.	Name	Label	Survey period	Survey frequency
3.149)	sq_200610_3		2006	Oct
		WTO negotiation suspension concerns: protectionism		

10/2006														
		he suspension of the WTO trade negotiations will have consequences for the multilateral trading system. Iow concerned are you about the recent suspension of the WTO Doha Round negotiations?												
	[]													
	If concerned, please rate the following potential sources of concern in terms of importance to your country.													
		most important important not so important												
	Rise	e in protection	nism	[1]	[2]	[3]								
Time span	n of the varia	able												
Time span 1983	n of the varia 1984	able 1985	1986	1987	1988	1989	1990	1991	1992					
			1986	1987	1988	1989	1990	1991	1992					
			1986	1987 1997	1988	1989 1999	1990	1991 2001	1992 2002					
1983	1984	1985												
1983	1984	1985												
1983 1993	1984 1994	1985 1995	1996	1997	1998	1999	2000	2001	2002					

Nr.	Name		Label				Survey per	iod	S	urvey frequency
3.150)	sq_200610_	_4	WTO negotia	ation suspensio	n suspension concerns: trade disputes				0	oct
Wording	of the questio	'n	Ū	·		·				
10/2006									Va	ariable description
	The suspensior How concerned							system.		
	[] If concerned, p	lease rate th	e following po	otential sources	s of concern in	terms of impo	ortance to your	country.		
	Increas	e in trade di	sputes	most important [1]	important [2]	not so important [3]				
]			
Time spa	in of the variat	ble								
1983	1984	1985	1986	1987	1988	1989	1990	1991	1992	
1993	1994	1995	1996	1997	1998	1999	2000	2001	2002	

2013	2014	2015	2016	2017	2018	2019	2020	2021	2022

Nr.	Name	Label	Survey period	Survey frequency
3.151)	sq_200610_5	WTO negotiation suspension concerns: bilateral	2006	Oct
		agreements		

10/2006										Variable description
.,	The) trode	otions		oc for the real	tilatoral (m. l)	a custom		
				ations will hav suspension of				g system.		
	[]									
	If concerned.	please rate th	e following po	otential source	s of concern in	terms of impo	ortance to you	r country.		
							1			
				most important	important	not so important				
	More	bilateral agree	ements	[1]	[2]	[3]				
					<u> </u>	<u> </u>	1			
Time spar	n of the varia	able	I							
1983	1984	1985	1986	1987	1988	1989	1990	1991	1992	-
1993	1994	1995	1996	1997	1998	1999	2000	2001	2002	
2003	2004	2005	2006	2007	2008	2009	2010	2011	2012	
		2045	2016	2017	2018	2019	2020	2021	2022	
2013	2014	2015	2010							
	2014 Name	2015	Label				Survey per	riod		Survey frequency
Nr.	Name							riod		
			Label	e based on evid	dence: econom	nic growth	Survey per 2007	riod		Survey frequency Jan
Nr. 3.152)	Name sq_200701	L_1	Label		dence: econom	nic growth		riod		
Nr. 3.152)	Name	L_1	Label		dence: econom	nic growth		riod		Jan
Nr. 3.152) Wording (Name sq_200701	L_1	Label		dence: econom	nic growth		riod		
Nr. 3.152)	Name sq_200701 of the quest	L_1	Label public debate	e based on evid			2007			Jan
Nr. 3.152) Wording (Name sq_200701 of the quest	L_1	Label public debate				2007			Jan
Nr. 3.152) Wording (Name sq_200701 of the quest Do you think evidence?	L_1 iON	Label public debate	e based on evid ur country is, i	n general, base	ed on well est	2007			Jan
Nr. 3.152) Wording (Name sq_200701 of the quest Do you think evidence?	L_1	Label public debate	e based on evid ur country is, i yes	n general, base undecided	ed on well est	2007			Jan
Nr. 3.152) Wording o	Name sq_200701 of the quest Do you think evidence? Pu	L_1 ion that the publi	Label public debate	e based on evid ur country is, i	n general, base	ed on well est	2007			Jan
Nr. 3.152) Wording o	Name sq_200701 of the quest Do you think evidence? Pu	L_1 ion that the publi blic debate iss	Label public debate	e based on evid ur country is, i yes	n general, base undecided	ed on well est	2007			Jan
Nr. 3.152) Wording o	Name sq_200701 of the quest Do you think evidence? Pu	L_1 ion that the publi blic debate iss	Label public debate	e based on evid ur country is, i yes	n general, base undecided	ed on well est	2007			Jan
Nr. 3.152) Wording (01/2007	Name sq_200701 of the quest Do you think evidence? Pu Econor	L_1 ion that the publi blic debate iss mic growth (Gl	Label public debate	e based on evid ur country is, i yes	n general, base undecided	ed on well est	2007			Jan
Nr. 3.152) Wording of 01/2007 Time spar	Name sq_200701 of the quest Do you think evidence? Pu Econor n of the varia	L_1 ion that the publi blic debate iss mic growth (Gl	Label public debate c debate in you ues: DP, etc.)	e based on evid ur country is, i yes [1]	n general, base undecided [2]	ed on well est no [3]	2007 ablished statis	stical		Jan
Nr. 3.152) Wording (01/2007	Name sq_200701 of the quest Do you think evidence? Pu Econor	L_1 ion that the publi blic debate iss mic growth (Gl	Label public debate	e based on evid ur country is, i yes	n general, base undecided	ed on well est	2007		1992	Jan
Nr. 3.152) Wording of 01/2007 Time spar	Name sq_200701 of the quest Do you think evidence? Pu Econor n of the varia	L_1 ion that the publi blic debate iss mic growth (Gl	Label public debate c debate in you ues: DP, etc.)	e based on evid ur country is, i yes [1]	n general, base undecided [2]	ed on well est no [3]	2007 ablished statis	stical	1992	Jan
Nr. 3.152) Wording of 01/2007 Time spar	Name sq_200701 of the quest Do you think evidence? Pu Econor n of the varia	L_1 ion that the publi blic debate iss mic growth (Gl	Label public debate c debate in you ues: DP, etc.)	e based on evid ur country is, i yes [1]	n general, base undecided [2]	ed on well est no [3]	2007 ablished statis	stical	1992	Jan
Nr. 3.152) Wording (01/2007 Time spar 1983	Name sq_200701 of the quest Do you think evidence? Pu Econor n of the varia 1984	L_1 ion that the publi blic debate iss mic growth (Gl able 1985	Label public debate c debate in yo ues: DP, etc.) 1986	e based on evid ur country is, i [1] 1987	n general, base undecided [2] 1988	ed on well est no [3] 1989	2007 ablished statis	stical		Jan
Nr. 3.152) Wording (01/2007 Time spar 1983	Name sq_200701 of the quest Do you think evidence? Pu Econor n of the varia 1984	L_1 ion that the publi blic debate iss mic growth (Gl able 1985 1995	Label public debate c debate in yo ues: DP, etc.) 1986	e based on evid ur country is, i [1] 1987 1997	n general, base undecided [2] 1988	ed on well est no [3] 1989	2007 ablished statis	stical		Jan
Nr. 3.152) Wording (01/2007 Time spar 1983	Name sq_200701 of the quest Do you think evidence? Pu Econor n of the varia 1984	L_1 ion that the publi blic debate iss mic growth (Gl able 1985	Label public debate c debate in yo ues: DP, etc.) 1986	e based on evid ur country is, i [1] 1987	n general, base undecided [2] 1988	ed on well est no [3] 1989	2007 ablished statis	stical		Jan
Nr. 3.152) Wording (01/2007 Time spar 1983 1993	Name sq_200701 of the quest Do you think evidence? Pu Econor n of the varia 1984 1994	L_1 ion that the publi blic debate iss mic growth (Gl able 1985 1995	Label public debate c debate in yo ues: DP, etc.) 1986 1996	e based on evid ur country is, i [1] 1987 1997	n general, base undecided [2] 1988 1998	ed on well est: no [3] 1989 1999	2007 ablished statis 1990 2000	stical	2002	Jan
Nr. 3.152) Wording (01/2007 Time spar 1983 1993	Name sq_200701 of the quest Do you think evidence? Pu Econor n of the varia 1984 1994	L_1 ion that the publi blic debate iss mic growth (Gl able 1985 1995	Label public debate c debate in yo ues: DP, etc.) 1986 1996	e based on evid ur country is, i [1] 1987 1997	n general, base undecided [2] 1988 1998	ed on well est: no [3] 1989 1999	2007 ablished statis 1990 2000	stical	2002	Jan

Nr.	Name	Label	Survey period	Survey frequency
3.153)	sq_200701_2		2007	Jan
		public debate based on evidence: financial conditions		

	evidence?									
	Pul	blic debate issu	ues:	yes	undecided	no				
	Financial o	conditions (infl	ation, etc.)	[1]	[2]	[3]				
1983	of the varia			4007						
	1304	1985	1986	1987	1988	1989	1990	1991	1992	
	1984	1985 1995	1986 1996	1987	1988	1989 1999	1990 2000	2001	1992 2002	
1993 2003										

Nr.	Name	Label	Survey period	Survey frequency
3.154)	sq_200701_3	public debate based on evidence: public finance	2007	Jan

01/2007										Variable description
	Do you think evidence?	that the publi	i c debate in you	ur country is, in g	eneral, base	d on well est	ablished statis	tical		
	Pu	blic debate iss	sues:	yes	undecided	no]			
	Public fin	ance (public d	leficit, etc.)	[1]	[2]	[3]	-			
					l		4			
	n of the varia									
1983	1984	1985	1986	1987	1988	1989	1990	1991	1992	
1993	1994	1995	1996	1997	1998	1999	2000	2001	2002	
2003	2004	2005	2006	2007	2008	2009	2010	2011	2012	
2013	2014	2015	2016	2017	2018	2019	2020	2021	2022	
Nr.	Name		Label				Survey per	iod		Survey frequency
.155)	sq_200701	_4	public debate	based on evider	nce: knowled	ge economy	2007			Jan
	_	on								
Nording	of the quest	UII								

Do you think that the public debate in you evidence?	ır country is, ir	n general, base	ed on well esta	blished stati
Public debate issues:	yes	undecided	no	
	yes	unacciaca	110	
Knowledge economy (R&D, etc.)	[1]	[2]	[3]	

Time span of the variable	Time s	pan	of	the	varia	ble
---------------------------	--------	-----	----	-----	-------	-----

1983	1984	1985	1986	1987	1988	1989	1990	1991	1992
1993	1994	1995	1996	1997	1998	1999	2000	2001	2002
2003	2004	2005	2006	2007	2008	2009	2010	2011	2012
 2013	2014	2015	2016	2017	2018	2019	2020	2021	2022
2013	2014	2015	2010	2017	2010	2019	2020	2021	2022

		Nr.	Name	Label	Survey period	Survey frequency	
--	--	-----	------	-------	---------------	------------------	--

3.156) sq_200701_5 2007 Jan public debate based on evidence: environment/energy

Wording of the question

01/2007				
	Do you think that the public debate in you	ır country is, iı	n general, base	d on well esta
	evidence?			
	Public debate issues:			
		yes	undecided	no
	Environment / energy (pollution)	[1]	[2]	[3]
			I	

1983	1984	1985	1986	1987	1988	1989	1990	1991	1992
1993	1994	1995	1996	1997	1998	1999	2000	2001	2002
2003	2004	2005	2006	2007	2008	2009	2010	2011	2012
2013	2014	2015	2016	2017	2018	2019	2020	2021	2022

Nr.	Name	Label	Survey period	Survey frequency
3.157)	sq_200701_6	public debate based on evidence: labour market	2007	Jan

2007						Variable description
	Do you think that the public debate in you evidence?	ır country is, iı	n general, base	ed on well esta	blished statistical	
	Public debate issues: Labour market (employment, etc.)	yes [1]	undecided [2]	no [3]		
e span	of the variable					

1983	1984	1985	1986	1987	1988	1989	1990	1991	1992
1993	1994	1995	1996	1997	1998	1999	2000	2001	2002
2003	2004	2005	2006	2007	2008	2009	2010	2011	2012
2013	2014	2015	2016	2017	2018	2019	2020	2021	2022

Nr.	Name	Label	Survey period	Survey frequency
3.158)	sq_200701_7		2007	Jan
		public debate based on evidence: social conditions		

01/2007										Variable description
·	De ver thick	*	a dahata in va				a blick and at at is	*:		
	evidence?	that the publi	c debate in yo	ur country is, i	n general, base	a on well est	ablished statis	tical		
	Pul	blic debate iss	ues:				1			
			ucs.	yes	undecided	no				
	Social co	onditions (pove	erty, etc.)	[1]	[2]	[3]				
]			
Fimo char	a of the verie	blo								
inne spar	n of the varia	anie								
1983	1984	1985	1986	1987	1988	1989	1990	1991	1992	
1993	1994	1995	1996	1997	1998	1999	2000	2001	2002	-
2000	1997	1995	1990	1007	1990	2000	2000	2001	2002	
2003	2004	2005	2006	2007	2008	2009	2010	2011	2012	
2013	2014	2015	2016	2017	2018	2019	2020	2021	2022	
\lr	Name		Label				Survey per	ind		Survey frequency
Nr.	Name		Label				Survey per	iod		Survey frequency
		L 8	Label					iod		
	Name sq_200701	L_8		e based on evi	dence: security	and safety	Survey per	iod		Survey frequency Jan
3.159)				e based on evi	dence: security	and safety		iod		
3.159)	sq_200701			e based on evi	dence: security	and safety		iod		Jan
3.159) Wording (sq_200701			e based on evi	dence: security	and safety		iod		
8.159) Wording (sq_200701	ion	public debate				2007			Jan
8.159) Wording (sq_200701	ion	public debate		dence: security n general, base		2007			Jan
8.159) Wording (sq_200701 of the questi Do you think evidence?	ion	public debate	ur country is, i	n general, base	d on well est	2007			Jan
3.159) Wording (sq_200701 of the questi Do you think evidence?	iON that the publi o	public debate	ur country is, i yes	n general, base undecided	e d on well est no	2007			Jan
3.159) Wording (sq_200701 of the questi Do you think evidence?	iON that the publi o	public debate	ur country is, i	n general, base	d on well est	2007			Jan
3.159) Wording (sq_200701 of the questi Do you think evidence?	ion that the publi o blic debate iss	public debate	ur country is, i yes	n general, base undecided	e d on well est no	2007			Jan
3.159) Wording (sq_200701 of the questi Do you think evidence?	ion that the publi o blic debate iss	public debate	ur country is, i yes	n general, base undecided	e d on well est no	2007			Jan
3.159) Wording (01/2007	sq_200701 of the questing Do you think evidence?	ion that the publi o blic debate iss and safety (cr	public debate	ur country is, i yes	n general, base undecided	e d on well est no	2007			Jan
3.159) Wording (01/2007	sq_200701 of the questi Do you think evidence?	ion that the publi o blic debate iss and safety (cr	public debate	ur country is, i yes	n general, base undecided	e d on well est no	2007			Jan
8.159) Wording (01/2007	sq_200701 of the questing Do you think evidence?	ion that the publi o blic debate iss and safety (cr	public debate	ur country is, i yes [1]	n general, base undecided	e d on well est no	2007		1992	Jan
3.159) Wording (01/2007 Time spar	sq_200701 of the questing Do you think evidence?	ion that the publi o blic debate iss and safety (cr	public debate	ur country is, i yes [1]	n general, base undecided [2]	no [3]	2007 ablished statis	tical	1992	Jan
3.159) Wording (01/2007 Time spar 1983	sq_200701	ion that the public blic debate iss and safety (cr able 1985	public debate	ur country is, i yes [1] 1987	n general, base undecided [2] 1988	ed on well est no [3] 1989	2007 ablished statis 1990	tical		Jan
3.159) Wording (01/2007 Time spar	sq_200701 of the questing Do you think evidence?	ion that the publi o blic debate iss and safety (cr	public debate	ur country is, i yes [1]	n general, base undecided [2]	no [3]	2007 ablished statis	tical	1992	Jan
8.159) Wording (01/2007 Time spar 1983	sq_200701	ion that the public blic debate iss and safety (cr able 1985	public debate	ur country is, i yes [1] 1987	n general, base undecided [2] 1988	ed on well est no [3] 1989	2007 ablished statis 1990	tical		Jan
8.159) Wording (01/2007 Fime spar 1983	sq_200701	ion that the public blic debate iss and safety (cr able 1985	public debate	ur country is, i yes [1] 1987	n general, base undecided [2] 1988	ed on well est no [3] 1989	2007 ablished statis 1990	tical		Jan
01/2007 Time spar 1983 1993	sq_200701	ion that the public blic debate issi and safety (cr able 1985 1995	public debate	ur country is, i yes [1] 1987 1997	n general, base undecided [2] 1988 1998	ed on well est no [3] 1989 1999	2007 ablished statis	tical	2002	Jan

20)13	2014	2015	2016	2017	2018	2019	2020	2021	2022

Nr.	Name	Label	Survey period	Survey frequency
3.160)	sq_200701_9	quality of information source: report	2007	Jan

/2007										Variable description
				cial report or w ır country''s pro		ased on statisti	cal indicators	provides the		
		Report		very good [1]	good [2]	rather poor [3]	not available [4]			
me span 1983	of the varia	ble 1985	1986	1987	1988	1989	1990	1991	1992	
1993	1994	1995	1996	1997	1998	1999	2000	2001	2002	
2003	2004	2005	2006	2007	2008	2009	2010	2011	2012	
2013	2014	2015	2016	2017	2018	2019	2020	2021	2022	

	Nr.	Name	
--	-----	------	--

Label

quality of information source: website

2007

Jan

Wording of the question

L/2007										Variable descrip	tion	
				cial report or w r country''s pro		ised on statisti	cal indicators	provides the				
				very good	good	rather poor	not available					
	Website			[1]	[2]	[3]	[4]					
1983	of the varia	bic										
	1984	1985	1986	1987	1988	1989	1990	1991	1992			
	1984	1985	1986	1987	1988	1989	1990	1991	1992			
1993	1984	1985 1995	1986 1996	1987	1988 1998	1989	1990 2000	1991 2001	1992 2002			
1993												
1993 2003												
	1994	1995	1996	1997	1998	1999	2000	2001	2002			
	1994	1995	1996	1997	1998	1999	2000	2001	2002			

Nr.	Name	Label	Survey period	Survey frequency	
	Nume	Laber	Survey period	Survey nequency	

3.162) sq_200704_1 investment protectionism concerns

2007

Apr

Wording of the question

/2007										Variable description
		to impede the	e flow of cross-	le of investmer border investn						
			extremely con-cerned [1]	con-cerned [2]	not con- cerned [3]					
me span 1983	of the varia	able 1985	1986	1987	1988	1989	1990	1991	1992	
1993	1994	1995	1996	1997	1998	1999	2000	2001	2002	
2003	2004	2005	2006	2007	2008	2009	2010	2011	2012	
2013	2014	2015	2016	2017	2018	2019	2020	2021	2022	

Nr.	Name	Label	Survey period	Survey frequency
3.163)	sq_200704_2	investment protectionism concerns: investment	2007	Apr
		climate		
Wording o	of the question			
		-		
				Variable description

How concerned are you about the new tide of investment protectionism, i.e., deliberate actions by governments to impede the flow of cross-border investment under the pretext of protecting "strategic sectors" or "preserving national security"?

[...]

04/2007

If concerned, please rate the following potential sources of concern in terms of importance to business in your country?

	Damages investment climate	most important [1]	 [2]	 [3]	 [4]	least important [5]
--	----------------------------	--------------------------	---------	---------	---------	---------------------------

1000						4000	4000		4000
1983	1984	1985	1986	1987	1988	1989	1990	1991	1992
1993	1994	1995	1996	1997	1998	1999	2000	2001	2002
2003	2004	2005	2006	2007	2008	2009	2010	2011	2012
2013	2014	2015	2016	2017	2018	2019	2020	2021	2022
	_0	_0_0	_0_0			_0_0			

Nr.	Name	Label	Survey period	Survey frequency
3.164)	sq_200704_3	investment protectionism concerns: costs	2007	Apr

4/2007										Variable description
/2007	governments or "preserving []	to impede the g national secu	flow of cross irity"?	de of investmer -border investn otential sources	nent under th	e pretext of pr	otecting "strat	egic sectors"		
		Increases costs	5	most important [1]	 [2]	 [3]	 [4]	least important [5]		
me span	of the varia	able								
1983	1984	1985	1986	1987	1988	1989	1990	1991	1992	
1993	1994	1995	1996	1997	1998	1999	2000	2001	2002	
2003	2004	2005	2006	2007	2008	2009	2010	2011	2012	
	2011	2015	2016	2017	2018	2019	2020	2021	2022	
2013	2014	2015	2010							

Nr.	Name	Label	Survey period	Survey frequency
3.165)	sq_200704_4		2007	Apr
		investment protectionism concerns: competitiveness		
Wording	of the question			

										/ariable description	n
107	governments or "preserving		flow of cross-	le of investmen border investm							
	[] If concerned, country?	please rate the	e following po	tential sources	of concern in	terms of impo	rtance to busi	ness in your			
	Decrea	ases competiti	veness	most important [1]	 [2]	 [3]	 [4]	least important [5]			
				••		-		• • • • • • • • • • • • • • • • • • • •			
ne spar	n of the varia	ible									
ne spar 1983	n of the varia	able 1985	1986	1987	1988	1989	1990	1991	1992		
			1986	1987 1997	1988 1998	1989	1990	1991 2001	1992		
1983	1984	1985									

N I	N 1				
Nr.	Name	Label	Survey period	Survey frequency	
INI.	Name	Laber	JUIVEY DELIGU		
			7 1	/ / / /	

3.166) sq_200704_5

investment protectionism concerns: forcing into alt. markets Apr

Wording of the question

1/2007										Variable description	
2007	governments	ed are you abo to impede the g national secu	flow of cross-								
	[]										
	If concerned, country?	please rate the	e following po	tential sources	of concern in	terms of impo	rtance to busi	ness in your			
				most important				least important			
	Forces com	panies to find markets	alternative	[1]	[2]	[3]	[4]	[5]			
ne span	of the varia	ble									
1983	1984	1985	1986	1987	1988	1989	1990	1991	1992		
1993	1994	1995	1996	1997	1998	1999	2000	2001	2002		
2003	2004	2005	2006	2007	2008	2009	2010	2011	2012		
2013	2014	2015	2016	2017	2018	2019	2020	2021	2022		
	_										

2007

Nr.	Name	Label	Survey period	Survey frequency
3.167)	sq_200707_1	necessary to have comprehensive picture of	2007	Jul
		counterfeiting		

/2007										Variable description
	society are of	such magnitu	g on economic de that it is ess unterfeiting an	ential to have						
			strongly agree [1]	agree [2]	disagree [3]	strongly disagree [4]				
ne span	of the varia	ble								
1983	1984	1985	1986	1987	1988	1989	1990	1991	1992	
1993	1994	1995	1996	1997	1998	1999	2000	2001	2002	
2003	2004	2005	2006	2007	2008	2009	2010	2011	2012	
2013	2014	2015	2016	2017	2018	2019	2020	2021	2022	

Nr.	Name	Label	Survey period	Survey frequency
3.168)	sq_200707_2	actions against counterfeiting required	2007	Jul

2007										Variable description
	No matter wh that it require									
			strongly agree [1]	agree [2]	disagree [3]	strongly disagree [4]				
ne span 1983	of the varia	ble 1985	1986	1987	1988	1989	1990	1991	1992	
1993	1994	1995	1996	1997	1998	1999	2000	2001	2002	
2003	2004	2005	2006	2007	2008	2009	2010	2011	2012	
2013	2014	2015	2016	2017	2018	2019	2020	2021	2022	

Nr.	Name	Label	Survey period	Survey frequency
		_		
3.169)	sq_200707_3	more resources and enforcement required against	2007	Jul
		counterfeiting		

Wording of the question

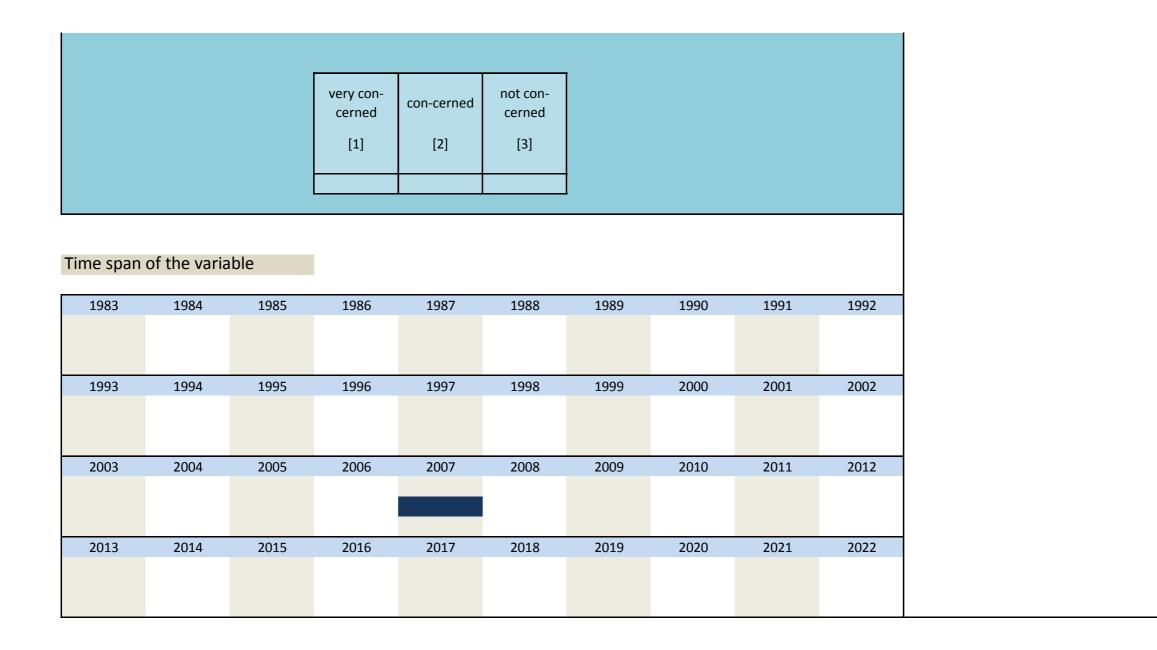
/2007						Variable description
The problem of counterfeitir resources to provide stronge				-	-	
criminal activity.						
	strongly agree	agree	disagree	strongly disagree		
	[1]	[2]	[3]	[4]		

Time span of the variable

1983	1984	1985	1986	1987	1988	1989	1990	1991	1992
1000		2000							
1993	1994	1995	1996	1997	1998	1999	2000	2001	2002
2003	2004	2005	2006	2007	2008	2009	2010	2011	2012
2013	2014	2015	2016	2017	2018	2019	2020	2021	2022

Nr.	Name	Label	Survey period	Survey frequency
3.170)	sq_200710_1	sovereign wealth funds concerns	2007	Oct

		Variable description
10/2007		
	Lately, large investment funds owned or controlled by certain governments have aroused concern - mainly on	
	the grounds of security or political interference in business decisions - by taking over or buying important stakes	
	in foreign private companies. How concerned are you that the activities of the so-called sovereign wealth funds	
	will become an increasingly-used pretext to introduce protectionist restrictions on foreign inward investment?	

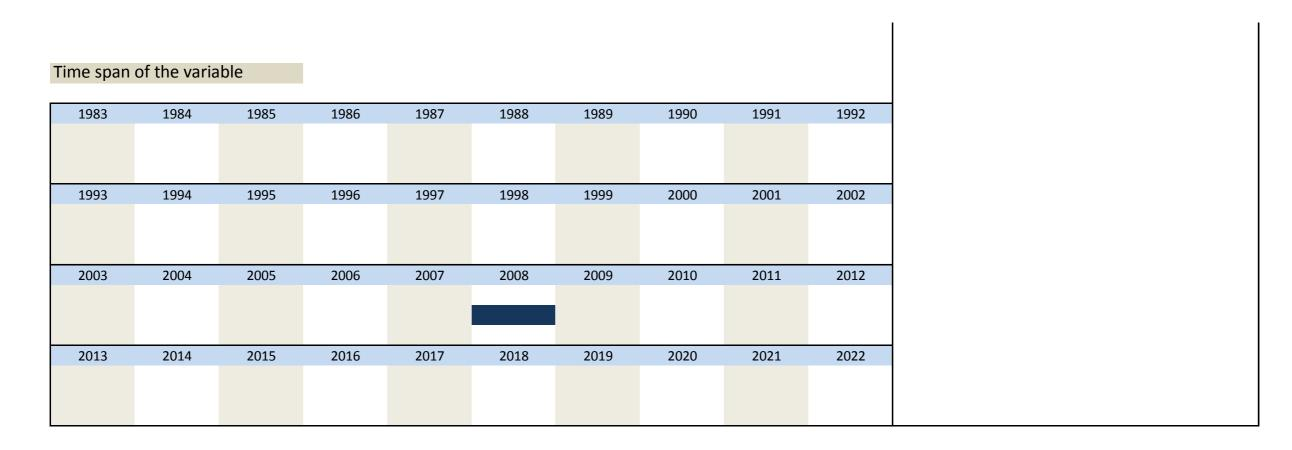


N	Nr.	Name	Label	Survey period	Survey frequency
3.	.171)	sq_200801_1	sub-prime credit crisis effects in first half of 2008	2008	Jan

01/2008							Varia	able description	
	The US sub-prime credit crisis is spreading your country be negatively affected in the								
						1			
		very much	much	not so much	practically not				
	First half of 2008	[1]	[2]	[3]	[4]				

1983	1984	1985	1986	1987	1988	1989	1990	1991	1992
1993	1994	1995	1996	1997	1998	1999	2000	2001	2002
2003	2004	2005	2006	2007	2008	2009	2010	2011	2012
2013	2014	2015	2016	2017	2018	2019	2020	2021	2022

Nr.	Name	Label			Survey per	iod	Survey frequency
		_					
3.172)	sq_200801_2				2008		Jan
		sub-prime credit crisis effects in second half of 2008					
Wording	of the question						
							Variable description
01/2008							
	The US sub-prime credit cr	isis is spreading to other par					
		affected in the first and in t					
			1			l i i i i i i i i i i i i i i i i i i i	
		very much	much	not so much	practically		
			much		not		
	Second half of 2	.008 [1]	[2]	[3]	[4]		



Nr.	Name	Label	Survey period	Survey frequency
3.173)	sq_200801_3	internet shutdown impact	2008	Jan

04 /2000										Variable description
01/2008										
	If the Internet country's ecor		uut down for a	day worldwid	e, what do yo	u predict would	d be the impa	ct on your		
			asting effects - ostly damage				[1]			
		major	impact, but bu	isiness would	continue to fu	inction	[2]			
			minor impa	act - with perio	odic delays		[3]			
		minim	nal - businesse	s would cope	with little disr	uption	[4]			
Time span	of the varia	ble								
1983	1984	1985	1986	1987	1988	1989	1990	1991	1992	

1993	1994	1995	1996	1997	1998	1999	2000	2001	2002
2003	2004	2005	2006	2007	2008	2009	2010	2011	2012
						I			
2013	2014	2015	2016	2017	2018	2019	2020	2021	2022

Nr.	Name	Label	Survey period	Survey frequency
3.174)	sq_200801_4		2008	Jan
		stakeholders developing internet functioning policies		

										Variable description
01/2008										
		es that affect th government, civ	-			d with the inpu	ıt of all stakeh	olders, such		
		yes, deep	er, ongoing m	ultistakeholde	r consultatior	n required	[1]			
		yes, but only	periodic consu	ultation is nece	essary with all	stakeholders	[2]			
			no consult	ation should b	e optional		[3]			
		no, policy de		garding the Int		[4]				
Fime spar	n of the vari	able								
1983	1984	1985	1986	1987	1988	1989	1990	1991	1992	

1993	1994	1995	1996	1997	1998	1999	2000	2001	2002
2003	2004	2005	2006	2007	2008	2009	2010	2011	2012
2013	2014	2015	2016	2017	2018	2019	2020	2021	2022

Nr.	Name	Label	Survey period	Survey frequency
3.175)	sq_200804_1	impact of successful Doha round negotiations	2008	Apr

/2008										Variable description
	If the Doha ro economy?	ound of trade	negotiations is	successfully	concluded in 20	008, what impa	ct will it have	on the global		
			Very positive and noticable impact [1]	Positive impact	Rather small impact [3]	No impact on the global economy [4]				
				[2]	[3]	[4]				
ne span	of the varia	able								
ne span 1983	of the varia	able 1985	1986	1987	1988	1989	1990	1991	1992	
			1986 1996	1987	1988 1998	1989 1999	1990	1991 2001	1992 2002	

2013	2014	2015	2016	2017	2018	2019	2020	2021	2022

3.176) sq_200804_2 no conclusion due to lack of political will 2008 Apr	

2008										Variable description	
		The leaders of	the G8 nations			has not been co mies should ta					
			Strongly agree	Agree	Mildly disagree	Disagree					
			[1]	[2]	[3]	[4]					
										1	
										-	
ne span	of the varia	ble									
	of the varia	ble 1985	1986	1987	1988	1989	1990	1991	1992		
			1986	1987	1988	1989	1990	1991	1992		
ne span 1983 1993			1986	1987	1988	1989	1990	1991	1992 2002		
1983	1984	1985									

2013	2014	2015	2016	2017	2018	2019	2020	2021	2022

Nr.	Name	Label	Survey period	Survey frequency
3.177)	sq_200807_1	negative effect of oil prices	2008	Jul

07/2008										Variable description
	Oil prices ove	er \$130 will neg	atively affect t	he company e	earnings in thi	s country in the	e next six mon	ths.		
			strongly agree [1]	agree [2]	disagree [3]	strongly disagree [4]				
ime span	of the varia	able								
1983	1984	1985	1986	1987	1988	1989	1990	1991	1992	
1993	1994	1995	1996	1997	1998	1999	2000	2001	2002	
2003	2004	2005	2006	2007	2008	2009	2010	2011	2012	
2013	2014	2015	2016	2017	2018	2019	2020	2021	2022	

Nr.	Name	Label	Survey period

Survey frequency

3.178) sq_200807_2

other technologies due to oil prices

2008

Jul

07/2008										Variable description
	Rising oil price	es encourage o	companies in t	nis country to	invest in clean	er and more e	fficient techn	ologies.		
			strongly agree	agree	disagree	strongly disagree				
			[1]	[2]	[3]	[4]				
Time span	of the varia	ble								
1983	1984	1985	1986	1987	1988	1989	1990	1991	1992	
1993	1994	1995	1996	1997	1998	1999	2000	2001	2002	
2003	2004	2005	2006	2007	2008	2009	2010	2011	2012	
2013	2014	2015	2016	2017	2018	2019	2020	2021	2022	

Nr.	Name	Label	Survey period	Survey frequency
3.179)	sq_200807_3	fossil fuel prices challenge enrgy needs	2008	Jul

prices for other foss with oil, will seriou variable				s country to ma strongly disagree [4]	eet ist energy		
	agree [1]	[2]	[3]	disagree [4]			
	1986	1987	1988	1020			
	1986	1987	1988	1020			
			1900	1989	1990	1991	1992
94 1995	1996	1997	1998	1999	2000	2001	2002
04 2005	2006	2007	2008	2009	2010	2011	2012
14 2015	2016	2017	2018	2019	2020	2021	2022
))4 2005	04 2005 2006	04 2005 2006 2007	04 2005 2006 2007 2008	04 2005 2006 2007 2008 2009	04 2005 2006 2007 2008 2009 2010	04 2005 2006 2007 2008 2009 2010 2011

Nr.	Name	Label	Survey period	Survey frequency
3.180)	sq_200807_4	account imbalances due to oil prices	2008	Jul
Wording	g of the question			
				Variable description
07/2008				

Oil prices over \$130 will lead to unsustainably high current **account imbalances** in this country in the next six

months.					
	strongly agree	agree	disagree	strongly disagree	
	[1]	[2]	[3]	[4]	

Time span of the variable

1983	1984	1985	1986	1987	1988	1989	1990	1991	1992
1993	1994	1995	1996	1997	1998	1999	2000	2001	2002
2003	2004	2005	2006	2007	2008	2009	2010	2011	2012
2013	2014	2015	2016	2017	2018	2019	2020	2021	2022

Nr.	Name	Label	Survey period	Survey frequency
3.181)	sq_200807_5	disequilibrium due to oil prices	2008	Jul

		Variable description
07/2008		
	Oil prices over \$130 will create disequilibrium and enforce recessionary tendencies in the global economy in 2008.	

strongly agreeagreedisagreestrongly disagree[1][2][3][4]
--

Time span of the variable

1983	1984	1985	1986	1987	1988	1989	1990	1991	1992
1993	1994	1995	1996	1997	1998	1999	2000	2001	2002
1355	1994	1999	1990	1997	1990	1999	2000	2001	2002
2003	2004	2005	2006	2007	2008	2009	2010	2011	2012
						I			
2013	2014	2015	2016	2017	2018	2019	2020	2021	2022
2015	2014	2015	2010	2017	2010	2015	2020	2021	2022

Nr.	Name	Label	Survey period	Survey frequency
3.182)	sq_200810_1	Doha round difficulties affect climate change	2008	Oct
		agreements		

Wording of the question

			ational cooper Ital agreement			gotiations can h	nave negative	impact on			
			strongly agree [1]	agree [2]	mildly disagree [3]	disagree [4]					
	of the varia	able 1985	1986	1987	1988	1989	1990	1991	1992		
1983			1986 1996	1987 1997	1988	1989 1999	1990 2000	1991	1992 2002		
ne span 1983 1993 2003	1984	1985									

Nr.	Name	Label	Survey period	Survey frequency
3.183)	sq_200810_2	unilateral trade sanctions affect trade more than environment	2008	Oct

10/2008						Variable description	
Introducing unilateral trade national climate change pol environmental practices.							
chantental practices.	strongly agree	agree	mildly disagree	disagree			
	[1]	[2]	[3]	[4]			
ime span of the variable							

1983	1984	1985	1986	1987	1988	1989	1990	1991	1992
1993	1994	1995	1996	1997	1998	1999	2000	2001	2002
2003	2004	2005	2006	2007	2008	2009	2010	2011	2012
2013	2014	2015	2016	2017	2018	2019	2020	2021	2022

Nr.	Name	Label	Survey period	Survey frequency
3.184)	sq_200901_1	Doha round potentially mitigating financial crisis	2009	Jan
		impacts		

01/2009										Variable description
	significant ste	p to help resto		in global marl	kets and interr					
			Strongly agree [1]	Agree [2]	Mildly disagree [3]	disagree [4]				
ime span	of the varia	ble								
1983	1984	1985	1986	1987	1988	1989	1990	1991	1992	
1993	1994	1995	1996	1997	1998	1999	2000	2001	2002	

2003	2004	2005	2006	2007	2008	2009	2010	2011	2012
2013	2014	2015	2016	2017	2018	2019	2020	2021	2022

Ν	Nr.	Name	Label	Survey period	Survey frequency
3.	.185)	sq_200901_2	gov. should refrain from protectionist measures	2009	Jan

01/2009	In the meanti	me, governme	nts should refi	ain from prot	ectionist meas	ures that wou	ld cause furthe	er damage to		Variable description
	an already ve	ry weak global	economy. Strongly agree [1]	Agree [2]	Mildly disagree [3]	disagree [4]				
Time span	of the varia	ble								
1983	1984	1985	1986	1987	1988	1989	1990	1991	1992	
1993	1994	1995	1996	1997	1998	1999	2000	2001	2002	

2003	2004	2005	2006	2007	2008	2009	2010	2011	2012
2013	2014	2015	2016	2017	2018	2019	2020	2021	2022

Nr		Name	Label	Survey period	Survey frequency
3.1	.86)	sq_200901_3	gov. should expand gaurantees to exporters	2009	Jan

A practical measure that governments should take immediately to get trade flowing again is to expand the scope and scale of guarantees to exporters by official export credit insurance agencies. Image the scope and scale of guarantees to exporters by official export credit insurance agencies. Image: Store and scale of guarantees to exporters by official export credit insurance agencies. Image: Store and scale of guarantees to exporters by official export credit insurance agencies. Image: Store and scale of guarantees to exporters by official export credit insurance agencies. Image: Store and scale of guarantees to exporters by official export credit insurance agencies. Image: Store and scale of guarantees to exporter by official export credit insurance agencies. Image: Store agencies. 1983 1984 1985 1987 1988 1999 1991 1992 1993 1994 1995 1996 1997 1998 1999 2000 2001 2002 Image: Store agencies. 2003 2004 2005 2007 2008 2009 2010 2011 2012 2013 2014 2015 2016 2017 2018 2019 2020 2021 2022 </th <th>01/2009</th> <th></th> <th></th> <th></th> <th></th> <th></th> <th></th> <th></th> <th></th> <th></th> <th>Variable description</th>	01/2009										Variable description
agree Agree disagree disagree disagree [1] [2] [3] [4] ime span of the variable ime ime 1983 1984 1985 1986 1987 1988 1989 1990 1991 1992 1993 1994 1995 1996 1997 1998 1999 2000 2001 2002 2003 2004 2005 2006 2007 2008 2009 2010 2011 2012									and the		
Inc. Inc. Inc. Inc. 1983 1984 1985 1986 1987 1988 1989 1990 1991 1992 1993 1994 1995 1996 1997 1998 1999 2000 2001 2002 2003 2004 2005 2007 2008 2009 2010 2011 2012					Agree		disagree				
1983 1984 1985 1986 1987 1988 1989 1990 1991 1992 1993 1994 1995 1996 1997 1998 1999 2000 2001 2002 2003 2004 2005 2006 2007 2008 2009 2010 2012				[1]	[2]	[3]	[4]				
1983 1984 1985 1986 1987 1988 1989 1990 1991 1992 1993 1994 1995 1996 1997 1998 1999 2000 2001 2002 2003 2004 2005 2006 2007 2008 2009 2010 2012											
1993 1994 1995 1996 1997 1998 1999 2000 2001 2002 2003 2004 2005 2006 2007 2008 2009 2010 2012 2003 2004 2005 2006 2007 2008 2009 2010 2012											
2003 2004 2005 2006 2007 2008 2009 2010 2011 2012 Image: Comparison of the second	1983	1984	1985	1986	1987	1988	1989	1990	1991	1992	
	1993	1994	1995	1996	1997	1998	1999	2000	2001	2002	
2013 2014 2015 2016 2017 2018 2019 2020 2021 2022	2003	2004	2005	2006	2007	2008	2009	2010	2011	2012	
2013 2014 2015 2016 2017 2018 2019 2020 2021 2022 1											
	2013	2014	2015	2016	2017	2018	2019	2020	2021	2022	

Nr.	Name	Label	Survey period	Survey frequency
3.187)	sq_200904_1	losses due to piracy and counterfeiting	2009	Apr
5.1077	34_200304_1	losses due to piracy and counterreiting	2005	Арі

/2009										Variable description
	What is the re	lative importa	ance for compa	inies of losses	due to counte	rfeiting and pi	racy in your co	ountry?		
			very important [1]	important [2]	less important [3]	not important [4]				
	of the varia		1986	1007	1988	1020	1990	1001	1992	
1983	1984	1985	1980	1987	1988	1989	1990	1991	1992	
1993	1994	1995	1996	1997	1998	1999	2000	2001	2002	
2003	2004	2005	2006	2007	2008	2009	2010	2011	2012	
2013	2014	2015	2016	2017	2018	2019	2020	2021	2022	

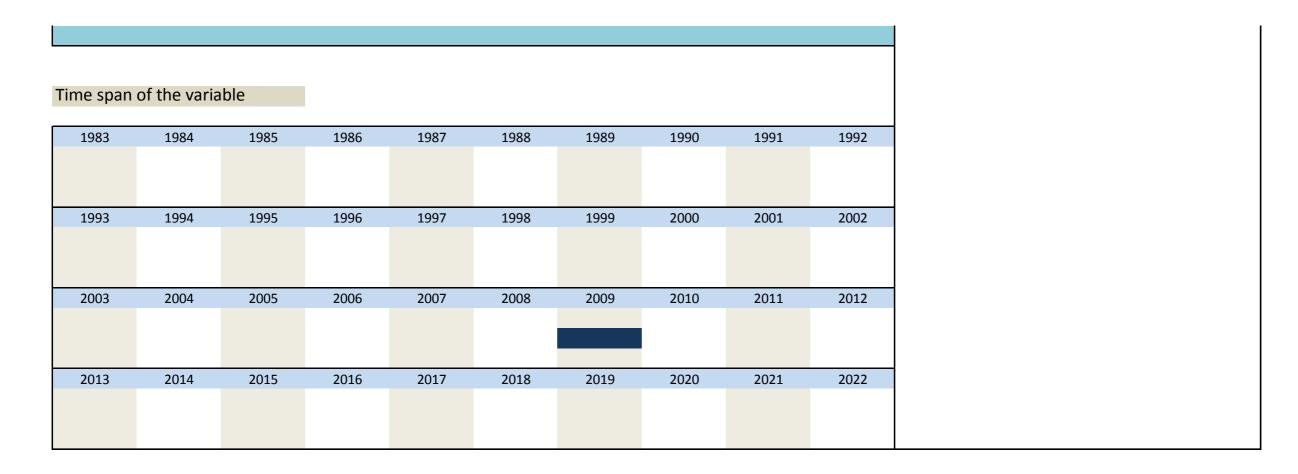
sq_200904	_2	investment a	aginst nirgov g						
			ganist piracy a	nd counterfeit	ing	2009			Apr
of the question	on								
									Variable description
Should compa	inies invest n	nore in upgradii	ng corporate p	rograms to lin	nit counterfeit	ing and piracy?)		
		Vec [1]		No [2]		1			
		103 [1]				1			
in of the varia	ble								
1984	1985	1986	1987	1988	1989	1990	1991	1992	
1001	1005	1000	4007	4000	1000	2000	2004	2002	
1994	1995	1996	1997	1998	1999	2000	2001	2002	
2004	2005	2006	2007	2008	2009	2010	2011	2012	
2011	2015	2016	2017	2010	2010	2022	2024	2022	
2014	2015	2016	2017	2018	2019	2020	2021	2022	
	Should compa in of the varia 1984 1994	an of the variable 1984 1985 1994 1995	Should companies invest more in upgradia Yes [1] In of the variable 1984 1985 1986 1994 1995 1996	Should companies invest more in upgrading corporate p Yes [1] In of the variable 1984 1985 1986 1987 1994 1995 1996 1997	Should companies invest more in upgrading corporate programs to lin Yes [1] No [2] In of the variable No [2] 1984 1985 1986 1987 1988 1994 1995 1996 1997 1998	Should companies invest more in upgrading corporate programs to limit counterfeit Yes [1] No [2] In of the variable 1984 1985 1986 1987 1988 1989 1994 1995 1996 1997 1998 1999	Should companies invest more in upgrading corporate programs to limit counterfeiting and piracy Yes [1] No [2] In of the variable 1984 1985 1986 1987 1988 1989 1990 1994 1995 1996 1997 1998 1999 2000	Should companies invest more in upgrading corporate programs to limit counterfeiting and piracy? Yes [1] No [2] Imof the variable 1984 1985 1986 1987 1988 1989 1990 1991 1994 1995 1996 1997 1998 1999 2000 2001	Should companies invest more in upgrading corporate programs to limit counterfeiting and piracy? Yes [1] No [2] In of the variable 1984 1985 1986 1987 1988 1989 1990 1991 1992 1994 1995 1996 1997 1998 1999 2000 2001 2002

		Variable description
04/2009		
	Consumer demand for fake products is part of the problem. Should corporations upgrade consumer awareness efforts on the value of intellectual property and the merit of protecting it?	

			Yes [1]		No [2]					
me span	of the varia	ble								
1983	1984	1985	1986	1987	1988	1989	1990	1991	1992	
1993	1994	1995	1996	1997	1998	1999	2000	2001	2002	
2003	2004	2005	2006	2007	2008	2009	2010	2011	2012	
2013	2014	2015	2016	2017	2018	2019	2020	2021	2022	

Nr.	Name	Label	Survey period	Survey frequency
3.190)	sq_200907_1	policy measures against crisis	2009	Jul

					Variable description
07/2009					
	and structure of	of policy meas	ures to fight fi	nancial and economic crisis in your	
country?					
	Fully	More or less	Not		
	sufficient	sufficient	sufficient		
	[1]	[2]	[3]		



Nr.	Name	Label	Survey period	Survey frequency
3.191)	sq_200907_2	impact of recession on anti corruption measures	2009	Jul

2009										Variable description	
	What do you corruption m	predict will be neasures?	the impact of	the global rec	ession on busi	inesses' efforts	to comply wit	h anti -			
			It will make b	usinesses rela	x these efforts	5	[1]				
		lt	will make bus	inesses reinfo	rce these effo						
		It will have a	a minimal imp cori	act on busines ruption measu		ce with anti-	[3]				
ne span	of the varia	able									
1983	1984	1985	1986	1987	1988	1989	1990	1991	1992		
	1984	1985 1995	1986 1996	1987 1997	1988 1998	1989 1999	1990 2000	1991 2001	1992 2002		
1993											
1993	1994	1995	1996	1997	1998	1999	2000	2001	2002		
1983 1993 2003 2013	1994	1995	1996	1997	1998	1999	2000	2001	2002		

Nr.	Name	Label	Survey period	Survey frequency
3.192)	sq_200910_1	low carbon economy opportunities	2009	Oct

10/2009	Do you agree	that transitio r	n to a low carb	on economy (can bring abou	t major opport	unities (besid	es costs	
	reduction) for	businesses in	your country?	agree	mildly	disagree			
			agree [1]	[2]	disagree [3]	[4]			
Time span	of the varia	ble							
1983	1984	1985	1986	1987	1988	1989	1990	1991	1992
1993	1994	1995	1996	1997	1998	1999	2000	2001	2002

20	003	2004	2005	2006	2007	2008	2009	2010	2011	2012
20	013	2014	2015	2016	2017	2018	2019	2020	2021	2022

Nr.	Name	Label	Survey period	Survey frequency
3.193)	sq_200910_2		2009	Oct
		guidelines support the fight against climate change		

/2009										Variable descri	ption	
		that clear and logies designe				sses in your cou ?	untry to innov	ate and to				
			strongly agree [1]	agree [2]	mildly disagree [3]	disagree [4]						
	of the work											
<mark>ne span</mark> 1983	of the varia	1985	1986	1987	1988	1989	1990	1991	1992			
			1986	1987	1988	1989	1990	1991	1992			
			1986 1996	1987 1997	1988	1989 1999	1990 2000	1991 2001	1992 2002			
1983	1984	1985										
1983	1984	1985										
1983 1993	1984	1985 1995	1996	1997	1998	1999	2000	2001	2002			

Nr.	Name	Label	Survey period	Survey frequency
3.194)	sq_201001_1	G20 leads to better coordination	2010	Jan

2010											
	lead to better	r coordination	ion to make th of the world ed at provoked a	conomy and h	elp prevent fu						
			strongly agree	agree	mildly disagree	disagree					
			[1]	[2]	[3]	[4]					
	of the varia		1986	1987	1988	1989	1990	1991	1992		
	of the varia	able 1985	1986	1987	1988	1989	1990	1991	1992		
ne span 1983 1993			1986 1996	1987	1988 1998	1989	1990 2000	1991 2001	1992 2002		
1983	1984	1985									
1983	1984	1985									
1983 1993	1984 1994	1985 1995	1996	1997	1998	1999	2000	2001	2002		

Nr.	Name		Label				Survey per	iod		Survey frequency
3.195)	sq_201004						2010			Apr
			Impact of stin	nulus package o	debt on econo	omic recovery				
Wording	of the quest	ion								
04/2010										Variable description
5472010										
						n the economic the recovery th				
	impact do yo		ue will have or	the economic						
			-	T		· · · · · · · · · · · · · · · · · · ·				
			great	moderate	low	no impact				
			[1]	[2]	[3]	[4]				
			[1]	[2]	[3]	[4]				
			[1]	[2]	[3]	[4]				
Гime spa	in of the varia	able	[1]	[2]	[3]	[4]				
							1990	1991	1992	
Time spa	in of the varia	able 1985	[1]	[2]	[3]	[4]	1990	1991	1992	
1983							1990		1992	
							1990	1991	1992	
1983	1984	1985	1986	1987	1988	1989				
1983	1984	1985	1986	1987	1988	1989				
1983 1993	1984	1985 1995	1986	1987	1988	1989	2000	2001	2002	
1983 1993	1984	1985 1995	1986	1987	1988	1989	2000	2001	2002	

 Nr.
 Name
 Label
 Survey period
 Survey frequency

 3.196)
 sq_201007_1
 cross-border trade vital for economic recovery
 2010
 Jul

/2010										Variable description
	Do you agree recovery?	that increased	d cross-border	trade and inv	estment flows	are vital to su	stain the globa	al economic		
			strongly agree	agree	mildly disagree	disagree				
			[1]	[2]	[3]	[4]				
me span	of the varia	ible								
1983	1984	1985	1986	1987	1988	1989	1990	1991	1992	
1993	1994	1995	1996	1997	1998	1999	2000	2001	2002	
2003	2004	2005	2006	2007	2008	2009	2010	2011	2012	
	2014	2015	2016	2017	2018	2019	2020	2021	2022	

Nr.	Name	Label	Survey period	Survey frequency
3.197)	sq_201007_2	increasing cross-border trade/investment: eliminating protectionism	2010	Jul

/2010										Variable description
		ing to your opi your country?		elp increase cu	rrent levels of	f cross-border t	rade and inve	stment most		
	eliminatior	n of protection	ist practices	most important [1]	important [2]	less important [3]				
	of the varia		1000	1007	1000	1000	4000	1001	1000	
1983	1984	1985	1986	1987	1988	1989	1990	1991	1992	
1993	1994	1995	1996	1997	1998	1999	2000	2001	2002	
2002	2004	2005	2006	2007	2008	2009	2010	2011	2012	
2003										

Nr.	Name	Label	Survey period	Survey frequency
			2010	

sq_201007_3 2010 3.198) Jul increasing cross-border trade/investment: trade terms

Wording of the question	
-------------------------	--

						Variable description
07/2010						
	What, according to your opinion, would he effectively in your country?	elp increase cu	irrent levels of	cross-border t	trade and investment most	
		most	important	less		

	clearer	trade terms ar	nd rules	important	important [2]	important [3]			
	<u> </u>]		
1983	of the varia	1985	1986	1987	1988	1989	1990	1991	1992
1993	1994	1995	1996	1997	1998	1999	2000	2001	2002
2003	2004	2005	2006	2007	2008	2009	2010	2011	2012
2013	2014	2015	2016	2017	2018	2019	2020	2021	2022

Nr.	Name	Label	Survey period	Survey frequency	
3.199)	sq_201007_4	increasing cross-border trade/investment: trade	2010	Jul	
		finance			
Wording	g of the question				
				Variable description	
07/2010	· ·			Variable description	
07/2010				Variable description	
07/2010	· · · · · · · · · · · · · · · · · · ·	r opinion, would help increase current levels of cross-bor	der trade and investment most	Variable description	
07/2010	What, according to you effectively in your coun	•	der trade and investment most	Variable description	

important important important reater availability of trade fina

most

less

	gicalci av			[1]	[2]	[3]			
ne span	of the varia	ble							
1983	1984	1985	1986	1987	1988	1989	1990	1991	1992
1993	1994	1995	1996	1997	1998	1999	2000	2001	2002
2003	2004	2005	2006	2007	2008	2009	2010	2011	2012
2013	2014	2015	2016	2017	2018	2019	2020	2021	2022

	Name		Label				Survey per	iod		Survey frequency
3.200)	sq_201007	7_5	increasing cro demand	oss-border trac	le/investment:	: consumer	2010			Jul
Wording	g of the questi	ion								
										Variable description
07/2010		ling to your op your country?		ielp increase cu	irrent levels of	cross-border	trade and inve	stment most		
	increas	sed consumer o	demand	most important	important	less important				
				[1]	[2]	[3]				
]			
Time spa	an of the varia	able]			
Time spa	an of the varia	able 1985	1986	1987	1988	1989	1990	1991	1992	
			1986	1987	1988	1989	1990	1991	1992	
			1986	1987 1997	1988	1989 1999	1990	1991	1992	
1983	1984	1985								
1983	1984	1985								
1983 1993	1984	1985 1995	1996	1997	1998	1999	2000	2001	2002	
1983 1993	1984	1985 1995	1996	1997	1998	1999	2000	2001	2002	
1983 1993 2003	1984 1994 2004	1985 1995 2005	1996 2006	1997 2007	1998 2008	1999 2009	2000	2001	2002 2012	

Nr.	Name	Label	Survey period	Survey frequency
3.201)	sq_201007_6	increasing cross-border trade/investment: currency	2010	Jul
		valuations		

- /2 - /										Variable description
2010		ing to your opir your country?	nion, would h	elp increase cu	rrent levels of	cross-border t	rade and inve	stment most		
	more bala	nced currency v	valuations	most important [1]	important [2]	less important [3]				
ne spar	n of the varia	able								
1983	1984	1985	1986	1987	1988	1989	1990	1991	1992	

1993	1994	1995	1996	1997	1998	1999	2000	2001	2002
2003	2004	2005	2006	2007	2008	2009	2010	2011	2012
2013	2014	2015	2016	2017	2018	2019	2020	2021	2022

Nr.	Name	Label	Survey period	Survey frequency	
3.20) sq_201010_1	common rules/standards facilitate int. trade	2010	Oct	

10/2010										Variable description
				global use of o	common rules a	nd standard	s, such as ICC's I	Incoterms		
	rules (for exa									
			strongly		diagona					
			agree	agree	disagree					
			[1]	[2]	[3]					
										-
Time spar	n of the varia	able								
1983	1984	1985	1986	1987	1988	1989	1990	1991	1992	-
1993	1994	1995	1996	1997	1998	1999	2000	2001	2002	
2003	2004	2005	2006	2007	2008	2009	2010	2011	2012	-
2013	2014	2015	2016	2017	2018	2019	2020	2021	2022	
										<u> </u>
Nr.	Name		Label				6			
			LUDUI				Survey per	iod		Survey frequency
			Laber				Survey per	iod		Survey frequency
3.203)	sq_201010)_2	_	g Incoterms ru	ıles into legislat	ion	Survey per 2010	iod		Survey frequency Oct
3.203)	sq_201010)_2	_	g Incoterms ru	ıles into legislat	ion		iod		
	sq_201010 of the questi		_	g Incoterms ru	ıles into legislat	ion		iod		
Wording			_	g Incoterms ru	ıles into legislat	ion		iod		
Wording			_	g Incoterms ru	ıles into legislat	ion		iod		Oct
	of the questi	on	implementing		Iles into legislat		2010			Oct
Wording	of the questi	on	implementing				2010			Oct
Wording	of the questi	on	implementing rnment of your strongly	r country shou	uld adopt the In		2010			Oct
Wording	of the questi	on	implementing rnment of your strongly agree	r country shou agree	uld adopt the In		2010			Oct
Wording	of the questi	on	implementing rnment of your strongly	r country shou	uld adopt the In		2010			Oct
Wording	of the questi	on	implementing rnment of your strongly agree	r country shou agree	uld adopt the In		2010			Oct
Wording	of the questi	on	implementing rnment of your strongly agree	r country shou agree	uld adopt the In		2010			Oct
Wording of 10/2010	of the questi	ON that the gove	implementing	r country shou agree	uld adopt the In		2010			Oct
Wording of 10/2010	of the questi Do you agree	on that the gove	implementing	country shou agree [2]	uld adopt the Ind disagree [3]	coterms rule	2010	legislation?		Oct
Wording of 10/2010	of the questi	ON that the gove	implementing	r country shou agree	uld adopt the In		2010		1992	Oct
Wording of 10/2010	of the questi Do you agree	on that the gove	implementing	country shou agree [2]	uld adopt the Ind disagree [3]	coterms rule	2010	legislation?	1992	Oct
Wording of 10/2010	of the questi Do you agree	on that the gove	implementing	country shou agree [2]	uld adopt the Ind disagree [3]	coterms rule	2010	legislation?	1992	Oct
Wording of 10/2010 Time spar 1983	Do you agree Do you agree	on that the gove able 1985	implementing rnment of your strongly agree [1] 1986	country shou	uld adopt the Ind disagree [3] 1988	coterms rule	2010 s into national 1990	legislation?		Oct
Wording of 10/2010 Time spar 1983 1993	Do you agree Do you agree n of the varia 1984	on that the gove able 1985 1995	implementing rnment of your [1] 1986 1996	country shou agree [2] 1987 1997	uld adopt the In disagree [3] 1988 1998	coterms rule	2010 s into national 1990 2000	legislation? 1991 2001	2002	Oct
Wording of 10/2010 Time spar 1983	Do you agree Do you agree	on that the gove able 1985	implementing rnment of your strongly agree [1] 1986	country shou	uld adopt the Ind disagree [3] 1988	coterms rule	2010 s into national 1990	legislation?		Oct
Wording of 10/2010 Time spar 1983 1993	Do you agree Do you agree n of the varia 1984	on that the gove able 1985 1995	implementing rnment of your [1] 1986 1996	country shou agree [2] 1987 1997	uld adopt the In disagree [3] 1988 1998	coterms rule	2010 s into national 1990 2000	legislation? 1991 2001	2002	Oct
Wording of 10/2010 Time spar 1983 1993	Do you agree Do you agree n of the varia 1984	on that the gove able 1985 1995	implementing rnment of your [1] 1986 1996	country shou agree [2] 1987 1997	uld adopt the In disagree [3] 1988 1998	coterms rule	2010 s into national 1990 2000	legislation? 1991 2001	2002	Oct

Nr.	Name	-	Label	-	-	-	Survey per	iod	-	Survey frequency
3.204)	sq_201101	L_1	currency wars	signal of prot	actionism hair	ng a threat	2011			Jan
Wording	of the questi	ion								
01/2011										Variable description
		that the so-ca ness internatic	illed currency w onally?	vars are a clea	r signal that pi	rotectionism is	s looming as a	major threat		
		strongly agree	rather agree	rather disagree	strongly disagree	don't know, no answer possible				
		[1]	[2]	[3]	[4]	[5]				
			[2]	[3]	[4]	[5]				-
Time spa	n of the varia		[2]	[3]	[4]	[5]				
Time spa	n of the varia		1986	[3]	[4]	[5]	1990	1991	1992	
		able					1990	1991	1992	
1983	1984	able 1985	1986	1987	1988	1989				
1983 1993	1984	able 1985 1995	1986	1987	1988	1989	2000	2001	2002	

 Nr.
 Name
 Label
 Survey period
 Survey frequency

 3.205)
 sq_201104_1
 G20 should play leadership role to: reduce global econ.
 2011
 Apr

imbalances

	Should busine	ess be urging th	ne G20 forum	to play a stror	nger leadership	role					
		obal economic nt account surp etc.)?		strongly agree [1]	rather agree [2]	rather disagree [3]	strongly disagree [4]				
										1	
e span 1983	of the varia	ble 1985	1986	1987	1988	1989	1990	1991	1992		
			1986 1996	1987 1997	1988 1998	1989 1999	1990 2000	1991 2001	1992 2002		
1983	1984	1985									

Nr.	Name	Label	Survey period	Survey frequency
3.206)	sq_201104_2	G20 should play leadership role to: promote regulatory	2011	Apr
		convergence		

/2011										Variable desc		
	Should busin	ess be urging t	he G20 forum t	o play a stror	nger leadership	role						
		egulatory con v arket, environi		strongly agree [1]	rather agree [2]	rather disagree [3]	strongly disagree [4]					
ne span	of the varia	able										
1983	1984	1985	1986	1987	1988	1989	1990	1991	1992			
	1984 1994	1985 1995	1986 1996	1987 1997	1988 1998	1989 1999	1990 2000	1991 2001	1992 2002			
1983 1993 2003												
1993	1994	1995	1996	1997	1998	1999	2000	2001	2002			

Nr. Name	e Label	Survey period	Survey frequency	
3.207) sq_20	01104_3 G20 and private sectors economic growth	ighting corruption for 2011	Apr	

Wording of the question

04/2011						Variable description
Can the G20's engageme contribute to greater ec		sector to stre	engthen corpo	rate efforts in	combating corruption help	
	strongly agree	ather agree	rather disagree	strongly disagree		
	[1]	[2]	[3]	[4]		
ime span of the variable						

Time span	of the varia	ble							
1983	1984	1985	1986	1987	1988	1989	1990	1991	1992
1993	1994	1995	1996	1997	1998	1999	2000	2001	2002
2003	2004	2005	2006	2007	2008	2009	2010	2011	2012
2013	2014	2015	2016	2017	2018	2019	2020	2021	2022

Nr.	Name	Label	Survey period	Survey frequency
3.208)	sq_201107_1	G20 priorities: fighting protectionism	2011	Jul

07/2011				
	Among the policy issues listed below, what	t priority shou	lld the G20 giv	e to each this y
	, anong the policy issues listed below, wha			
		most	important	less
	Fighting protectionism and concluding	important	important	important

	the Doha F	Round trade ne	gotiations	[1]	[2]	[3]			
ma chan	of the varia	blo							
ne span		וטופ							
1983	1984	1985	1986	1987	1988	1989	1990	1991	1992
1993	1994	1995	1996	1997	1998	1999	2000	2001	2002
2003	2004	2005	2006	2007	2008	2009	2010	2011	2012
2013	2014	2015	2016	2017	2018	2019	2020	2021	2022

Nr.	Name	Label	Survey period	Survey frequency	
3.209)	sq_201107_2	G20 priorities: internat. monetary system reform	2011	Jul	

2011										Variable descr	ription	
	Among the po	olicy issues list	ed below, wha	t priority shou	ld the G20 giv	e to each this y	ear:					
	Reforming t	he internation system	al monetary	most important [1]	important [2]	less important [3]						
ne span 1983	n of the varia	1985	1986	1987	1988	1989	1990	1991	1992			
1993	1994	1995	1996	1997	1998	1999	2000	2001	2002			
2003	2004	2005	2006	2007	2008	2009	2010	2011	2012			
2003	2004	2005	2006	2007	2008	2009 2019	2010	2011	2012			

3.210) sq_201107_3 G20 priorities: improving fiancial regulation 2011 Jul	

07/2011									
	Among the po	olicy issues list	ed below, wha	at priority shou	Ild the G20 giv	e to each this	year:		
	Improvi	ng financial re	gulation	most important [1]	important [2]	less important [3]			
Time span	of the varia	ible							
1983	1984	1985	1986	1987	1988	1989	1990	1991	1992
1993	1994	1995	1996	1997	1998	1999	2000	2001	2002

2003	2004	2005	2006	2007	2008	2009	2010	2011	2012
2013	2014	2015	2016	2017	2018	2019	2020	2021	2022

Nr.	Name	Label	Survey period	Survey frequency
3.211)	sq_201107_4	G20 priorities: green growth	2011	Jul

2011										Variable description	
	Among the po	olicy issues list	ed below, wha	at priority shou	Ild the G20 giv	e to each this y	vear:				
	Prom	ioting green gr	owth	most important [1]	important [2]	less important [3]					
					1						
	af the superior	hla									
ne span 1983	of the varia	1985	1986	1987	1988	1989	1990	1991	1992		
1983	1984	1985									
			1986 1996	1987 1997	1988 1998	1989 1999	1990 2000	1991 2001	1992 2002		
1983	1984	1985									

Nr.	Name	Label	Survey period	Survey frequency
3.212)	sq_201107_5	G20 priorities: combat climate change	2011	Jul

7/2011										Variable description
	Among the po	blicy issues list	ed below, wha	t priority shou	ld the G20 giv	e to each this y	ear:			
		d with the UN bat climate ch		most important [1]	important [2]	less important [3]				
ime spar	n of the varia	ble	1							
1983	1984	1985	1986	1987	1988	1989	1990	1991	1992	
1983	1984	1982	1980	1987	1988	1989	1990	1991	1992	
1993	1994	1995	1996	1997	1998	1999	2000	2001	2002	
2003	2004	2005	2006	2007	2008	2009	2010	2011	2012	
2003	2004	2005	2006	2007	2008	2009	2010	2011	2012	
2003	2004	2005 2015	2006	2007	2008	2009 2019	2010	2011	2012	

	Name		Label				Survey per	riod		Survey frequency
3.213)	sq_201107	/_6	G20 priorities	: internat. coo	peration agair	ist corruption	2011			Jul
Wording	of the questi	on								
07/2011										Variable description
	Among the po	olicy issues list	ed below, wha	t priority shou	Ild the G20 giv	e to each this	year:			
	Strengthenin	g internationa	I cooperation	most important	important	less important				
		corruption in l transactions	business	[1]	[2] [3]	[3]				
Time spa										
-	n of the varia	able								
1983	n of the varia	1985	1986	1987	1988	1989	1990	1991	1992	
			1986	1987	1988	1989	1990	1991	1992	
			1986	1987	1988 1998	1989	1990 2000	1991 2001	1992 2002	
1983	1984	1985								
1983	1984	1985								
1983 1993	1984	1985 1995	1996	1997	1998	1999	2000	2001	2002	
1983 1993	1984	1985 1995	1996	1997	1998	1999	2000	2001	2002	
1983 1993 2003	1984 1994 1994 2004	1985 1995 2005	1996 2006	1997 2007	1998 2008	1999 2009	2000	2001	2002 2012	

Nr.	Name	Label	Survey period	Survey frequency
3.214)	sq_201107_7	G20 priorities: price volatility	2011	Jul

		Variable description
07	7/2011	

Among the policy issues listed below, what priority should the G20 give to ea	ach this year:
---	----------------

important	important	important
[1]	[2]	[3]

1002	1004	1005	1000	1007	1000	1000	1000	1001	1002
1983	1984	1985	1986	1987	1988	1989	1990	1991	1992
1993	1994	1995	1996	1997	1998	1999	2000	2001	2002
2002	2004	2005	2000	2007	2000	2000	2010	2011	2012
2003	2004	2005	2006	2007	2008	2009	2010	2011	2012
2013	2014	2015	2016	2017	2018	2019	2020	2021	2022

Nr.	Name	Label	Survey period	Survey frequency
3.215)	sq_201107_8	G20 priorities: coordination against external payment	2011	Jul
		imbalances		
Wording c	of the question			
				Variable description
07/2011				
	A			
	Among the policy issues list	ted below, what priority should the G20 give to each this		

oving coordination to reduce large nbalances in countries' external payments [1] [2] [3]
--

Time span of the variable

1983	1984	1985	1986	1987	1988	1989	1990	1991	1992
1905	1904	1905	1900	1907	1900	1909	1990	1991	1992
1993	1994	1995	1996	1997	1998	1999	2000	2001	2002
2003	2004	2005	2006	2007	2008	2009	2010	2011	2012
2003	2004	2005	2000	2007	2000	2005	2010	2011	2012
2013	2014	2015	2016	2017	2018	2019	2020	2021	2022

Nr.	Name	Label	Survey period	Survey frequency
3.216)	sq_201107_9	G20 priorities: unemployment	2011	Jul

Wording of the question

Among the policy issues listed below, wh	nat priority sho	uld the G20 giv	e to each this
Fighting unemployment by creating productive jobs	most important [1]	important [2]	less important [3]

1983	1984	1985	1986	1987	1988	1989	1990	1991	1992
1993	1994	1995	1996	1997	1998	1999	2000	2001	2002
2003	2004	2005	2006	2007	2008	2009	2010	2011	2012
2013	2014	2015	2016	2017	2018	2019	2020	2021	2022

Nr.	Name	Label	Survey period	Survey frequency
3.217)	sq_201107_10	G20 priorities: direct investment across frontiers	2011	Jul

									N	/ariable description
.1										
	Among the no	licy issues liste	ed below wha	it priority shou	lld the G20 giv	e to each this y	ear:			
							curr			
				most	important	less				
	-	ng the framew		important	important	important				
	encouraging	g direct investr frontiers	ment across	[1]	[2]	[3]				
		nonuers								
ne span	of the varia	ble								
1983	1984	1985	1986	1987	1988	1989	1990	1991	1992	
1905	1304	1905	1900	1307	1500	1905	1000	1551	1552	

1993	1994	1995	1996	1997	1998	1999	2000	2001	2002
2003	2004	2005	2006	2007	2008	2009	2010	2011	2012
2013	2014	2015	2016	2017	2018	2019	2020	2021	2022

Nr.	Name	Label	Survey period	Survey frequency
3.218)	sq_201107_11	G20 priorities: other	2011	Jul

	Among the po	olicy issues list	ted below, wh	at priority shou	uld the G20 giv	ve to each this	year:			
	Oth	ners, please sp	ecify	most important [1]	important [2]	less important [3]				
Time spar	n of the varia	1985	1986	1987	1988	1989	1990	1991	1992	
1900	1001	1988	1500	1907	1000	1000	1000	1001	1.52	
1993	1994	1995	1996	1997	1998	1999	2000	2001	2002	
2003	2004	2005	2006	2007	2008	2009	2010	2011	2012	
2013	2014	2015	2016	2017	2018	2019	2020	2021	2022	
	Name		Label				Survey per	riod		Survey frequency
Nr.	Name							104		Survey nequency
	sq_201110)_1	_	f ICANN progra	imme approve	ement	2011			Oct
Nr. 3.219) Wording			_	f ICANN progra	imme approve	ement				Oct
3.219) Wording	sq_201110 of the questi In June 2011, allow compar corresponds to instead of have	ion the Internet O nies, organizat to words or ph ving their brar yn brand name	awareness of Corporation for ions and com mases, includin d or name be e - effectively s	f ICANN progra or Assigned Nan munities to app ng an organizat fore the ".com' staking out thei	nes and Numb bly to operate tion's name or ", could apply	ers (ICANN) ap an Internet do brand. This me for a domain n	2011 pproved a prop main name er eans that com ame extensio	gramme to ading that panies, n that ends		
3.219)	sq_201110 of the question In June 2011, allow compar corresponds to instead of have with their ow choice of pose	ion the Internet C nies, organizat to words or ph ving their brar m brand name sible domain r	awareness of Corporation for tions and com- mases, includin ad or name be e - effectively s names.	or Assigned Nan munities to app ng an organizat	nes and Numb bly to operate tion's name or ", could apply r own piece of	eers (ICANN) ap an Internet do brand. This me for a domain n f the Internet a	2011 oproved a prog main name er eans that com ame extensio nd allowing fo	gramme to ading that panies, n that ends or a greater		Oct
3.219) Wording	sq_201110 of the question In June 2011, allow compar corresponds to instead of have with their ow choice of pose	ion the Internet C nies, organizat to words or ph ving their brar m brand name sible domain r	awareness of Corporation for tions and com- mases, includin ad or name be e - effectively s names.	or Assigned Nan munities to app ng an organizat fore the ".com' staking out thei	nes and Numb bly to operate tion's name or ", could apply r own piece of	eers (ICANN) ap an Internet do brand. This me for a domain n f the Internet a	2011 oproved a prog main name er eans that com ame extensio nd allowing fo	gramme to ading that panies, n that ends or a greater		Oct
3.219) Wording (10/2011	sq_201110 of the question In June 2011, allow compar corresponds to instead of have with their ow choice of pose	ion the Internet C nies, organizat to words or ph ving their brar on brand name sible domain r	awareness of Corporation fo cions and com- mases, includin d or name be e - effectively s names.	or Assigned Nan munities to app ng an organizat fore the ".com' staking out thei	nes and Numb oly to operate cion's name or ", could apply f r own piece of this programm	eers (ICANN) ap an Internet do brand. This me for a domain n f the Internet a	2011 oproved a prog main name er eans that com ame extensio nd allowing fo	gramme to ading that panies, n that ends or a greater		Oct
3.219) Wording (10/2011	sq_201110 of the questi In June 2011, allow compar corresponds t instead of hav with their ow choice of poss a)Were you p	ion the Internet C nies, organizat to words or ph ving their brar on brand name sible domain r	awareness of Corporation fo cions and com- mases, includin d or name be e - effectively s names.	or Assigned Nan munities to app ng an organizat fore the ".com' staking out thei	nes and Numb oly to operate cion's name or ", could apply f r own piece of this programm	eers (ICANN) ap an Internet do brand. This me for a domain n f the Internet a	2011 oproved a prog main name er eans that com ame extensio nd allowing fo	gramme to ading that panies, n that ends or a greater	1992	Oct
3.219) Wording 10/2011 Time spar	sq_201110 of the questi In June 2011, allow compar corresponds ti instead of hav with their ow choice of post a)Were you p n of the varia	ion the Internet O nies, organizat to words or ph ving their brar on brand name sible domain r previously awa	awareness of Corporation for ions and com- mases, includin d or name be e effectively s- names. are that ICANN yes [1]	or Assigned Nan munities to app ng an organizat fore the ".com' staking out thei	nes and Numb oly to operate tion's name or ", could apply r own piece of this programm] no [2]	ers (ICANN) ap an Internet do brand. This me for a domain n f the Internet a me for new dor	2011 oproved a prog main name er eans that com ame extensio nd allowing fo	gramme to ading that panies, n that ends or a greater tensions?	1992	Oct

201	13	2014	2015	2016	2017	2018	2019	2020	2021	2022

Nr.	Name	Label	Survey period	Survey frequency
3.220)	sq_201110_2	sufficiently informed about ICANN programme	2011	Oct
		approvement		

2011									,	/ariable description	
	allow compar corresponds t instead of hav with their ow	the Internet Conies, organizati to words or pho ving their brand n brand name sible domain n	ons and comn rases, includin d or name bef - effectively st	nunities to app og an organizat ore the ".com'	bly to operate a ion's name or ', could apply f	an Internet do brand. This me for a domain n	main name en eans that com ame extensior	ding that panies, n that ends			
	b) If you are a	ware of this ne	ew programm	e, do you feel ⁻	that you have	enough inform	nation about it	?			
			yes [1]		no [2]]				
ne span (1983	of the varia	able 1985	1986	1987	1988	1989	1990	1991	1992		
1993	1994	1995	1996	1997	1998	1999	2000	2001	2002		
2003	2004	2005	2006	2007	2008	2009	2010	2011	2012		
		2003	2000	2007							

Nr.	Name	Label	Survey period	Survey frequency
3.221)	sq_201110_3	business opportunities due to ICANN programme	2011	Oct

Wording of the question

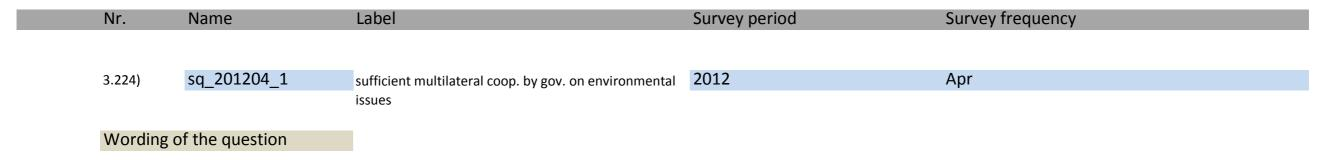
0/2011										Variable descrip	tion	
	allow compar corresponds t instead of hav with their ow	the Internet Co nies, organizatio to words or phr ving their brand n brand name sible domain na	ons and comm rases, includin d or name bef - effectively st	nunities to app g an organizat ore the ".com"	ly to operate a ion's name or l ', could apply f	in Internet dor brand. This me or a domain na	main name en eans that comp ame extension	ding that panies, that ends				
		ieve that this no o enterprises?	ew programm	e for domain r	name extensio	ns offers a sigr	nificant busine	55				
	yes [1]			no [2]		proba	ibly [3]					
	of the verie											
1983	of the varia 1984	1985	1986	1987	1988	1989	1990	1991	1992			
			1986 1996	1987 1997	1988 1998	1989 1999	1990 2000	1991 2001	1992 2002			
1983	1984	1985										

Nr.	Name	Label	Survey period	Survey frequency
3.222)	sq_201201_1	damage due to collapsing Eurozone: short term	2012	Jan


2012										Variable description
	How damagin member cour				global busines es?	s if the Eurozo	ne collapsed a	nd all		
	in the s	hort-term (1-3	s vears)	very	mode-rately					
				[1]	[2]	[3]				
ne span	of the varia	ble								
1983	1984	1985	1986	1987	1988	1989	1990	1991	1992	
1993	1994	1995	1996	1997	1998	1999	2000	2001	2002	
1333	1354	1995	1990	1327	1330	1333	2000	2001	2002	
2003	2004	2005	2006	2007	2008	2009	2010	2011	2012	
2013	2014	2015	2016	2017	2018	2019	2020	2021	2022	

Nr.	Name	Label	Survey period	Survey frequency
3.223)	sq_201201_2	damage due to collapsing Eurozone: mid- and long-	2012	Jan
		term		

			for the world e d to purely natio		global business	if the Eurozo	ne collapsed a	ind all			
				very	mode-rately	slightly					
	in the mid- a	ind long-term years)	(more than 3	[1]	[2]	[3]					
			_								
Time span			1096	1097	1099	1080	1000	1001	1002		
ime span 1983	1984	1985	1986	1987	1988	1989	1990	1991	1992		
			1986	1987 1997	1988	1989 1999	1990 2000	1991 2001	1992 2002		
1983	1984	1985									



4/2012									
	growth and su governments,	ustainable deve , business and (elopment in al civil society pr	l countries to epare to gathe	better addres er again in Ric	l upon the world s environmenta (Rio+20) to ass lo you agree wit	l degradation ess progress r	. As nade towards	
	cooperat	een sufficient ion by governr ironmental iss	ments on	agree [1]	agree partially [2]	do not agree at all [3]			
	of the varia								
1983	1984	1985	1986	1987	1988	1989	1990	1991	1992
1993	1994	1995	1996	1997	1998	1999	2000	2001	2002
2003	2004	2005	2006	2007	2008	2009	2010	2011	2012
2013	2014	2015	2016	2017	2018	2019	2020	2021	2022



growth and sustainable development in all countries to better address environmental degradation. As
governments, business and civil society prepare to gather again in Rio (Rio+20) to assess progress made towards
sustainable development over the past two decades, to what extent do you agree with the following
statements?

Business has succeeded in integrating environmental impacts into ist business practices	agree [1]	agree partially [2]	do not agree at all [3]
---	--------------	---------------------------	-------------------------------

Time span	of the variable	

1983	1984	1985	1986	1987	1988	1989	1990	1991	1992
1993	1994	1995	1996	1997	1998	1999	2000	2001	2002
2003	2004	2005	2006	2007	2008	2009	2010	2011	2012
2003	2004	2005	2000	2007	2008	2009	2010	2011	2012
2013	2014	2015	2016	2017	2018	2019	2020	2021	2022

Nr.	Name	Label	Survey period	Survey frequency
3.226)	sq_201204_3		2012	Apr
		Rio+20 outcomes: multilat. environmental governance		
Wording o	f the question			
				Variable description
04/2012				

Twenty years ago, a path-breaking UN summit in Rio de Janeiro called upon the world to foster economic growth and sustainable development in all countries to better address environmental degradation. As governments, business and civil society prepare to gather again in Rio (Rio+20) to assess progress made towards sustainable development over the past two decades, to what extent do you agree with the following statements?

The main outcomes from Rio+20 to promote sustainable development and alleviate poverty should be:

enhanced multilateral environmental governance	agree [1]	agree partially [2]	do not agree at all [3]

Time span of the variable

<i>,</i>	1002	1004	1005	1096	1007	1000	1090	1000	1001	1002
-	1983	1984	1985	1986	1987	1988	1989	1990	1991	1992
-	1993	1994	1995	1996	1997	1998	1999	2000	2001	2002
	2003	2004	2005	2006	2007	2008	2009	2010	2011	2012
	2013	2014	2015	2016	2017	2018	2019	2020	2021	2022

Nr.	Name	Label	Survey period	Survey frequency
3.227)	sq_201204_4		2012	Apr
		Rio+20 outcomes: private sector in decision-making		
Wording	of the question			
				Variable description
04/2012				

Twenty years ago, a path-breaking UN summit in Rio de Janeiro called upon the world to foster economic

growth and sustainable development in all countries to better address environmental degradation. As governments, business and civil society prepare to gather again in Rio (Rio+20) to assess progress made towards sustainable development over the past two decades, to what extent do you agree with the following statements?

The main outcomes from Rio+20 to promote sustainable development and alleviate poverty should be:

a greater role for the private sector in the decision-making process	agree [1]	agree partially [2]	do not agree at all [3]

1983	1984	1985	1986	1987	1988	1989	1990	1991	1992
1993	1994	1995	1996	1997	1998	1999	2000	2001	2002
2003	2004	2005	2006	2007	2008	2009	2010	2011	2012
2013	2014	2015	2016	2017	2018	2019	2020	2021	2022

Nr.	Name	Label	Survey period	Survey frequency
3.228)	sq_201204_5	Rio+20 outcomes: understanding of conditions for	2012	Apr
		green economy		
Wording of the question				

/2012										Variable deso	cription	
	growth and su governments	ustainable dev , business and	elopment in all civil society pre	l countries to epare to gath	better addres: er again in Rio	upon the world s environmental (Rio+20) to asse o you agree wit	l degradation ess progress r	. As nade towards				
	The main out	comes from R	io+20 to promo	ote sustainabl	e developmer	nt and alleviate p	poverty shoul	d be:				
	a better understanding of the conditions needed to foster a transition towards a			agree	agree partially	do not agree at all						
		green econom		[1]	[2]	[3]						
me spar	n of the varia	able										
me spar 1983	n of the varia	able 1985	1986	1987	1988	1989	1990	1991	1992			
			1986	1987	1988	1989	1990	1991	1992			
			1986 1996	1987	1988	1989 1999	1990	1991	1992 2002			
1983	1984	1985										
1983	1984	1985										
1983 1993	1984	1985	1996	1997	1998	1999	2000	2001	2002			
1983 1993	1984	1985	1996	1997	1998	1999	2000	2001	2002			

Nr	r.	Name	Label	Survey period	Survey frequency
3.2	229)	sq_201207_1	multilat. agreement for framework of enforceable	2012	Jul
			global rules	2012	501
W	/ording of	f the question			
					Variable description

07/2012

Against a background of growing protectionism in many parts of the world, ICC has recently issued its **2012** *Guidelines for International Investment* to encourage a more secure environment for cross-border investment.

Do you think that the business community should be urging governments to work towards a **multilateral agreement** to provide a **framework of enforceable global rules** for international investment?

strongly agree	rather agree	rather disgree	strongly disagree	
[1]	[2]	[3]	[4]	

1983	1984	1985	1986	1987	1988	1989	1990	1991	1992
1993	1994	1995	1996	1997	1998	1999	2000	2001	2002
2003	2004	2005	2006	2007	2008	2009	2010	2011	2012
2013	2014	2015	2016	2017	2018	2019	2020	2021	2022
2013	2014	2013	2010	2017	2010	2015	2020	2021	2022

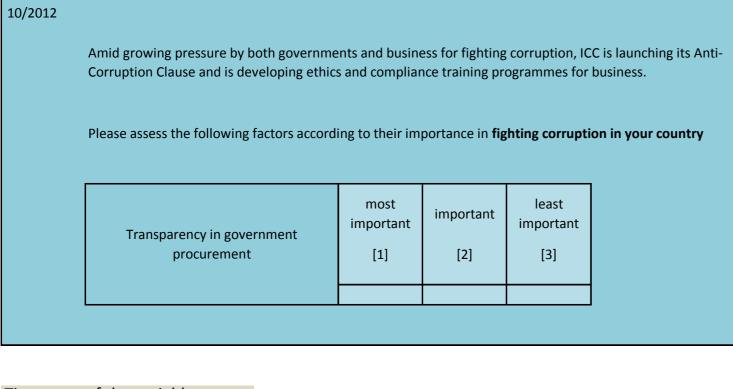
Nr. Name Label Survey	eriod Survey frequency
2012	
3.230) sq_201210_1 emphasis on ethics improving economy 2012	Oct

/2012										Variable description	
				ents and busine s and complian				its Anti-			
	Would greate productivity a			on ethics and co estment?	ompliance tra	ining for busin	ess help impro	ove economic			
			strongly agree	rather agree	rather disgree	strongly disagree					
			[1]	[2]	[3]	[4]					
ne span	of the varia										
1983			1986	1987	1988	1989	1990	1991	1992		
1983	1984	ble 1985	1986	1987	1988	1989	1990	1991	1992		
1983 1993			1986 1996	1987 1997	1988 1998	1989 1999	1990 2000	1991 2001	1992 2002		
	1984	1985									
1993	1984 1994	1985 1995	1996	1997	1998	1999	2000	2001	2002		

Nr.	Name	Label	Survey period	Survey frequency
3.231)	sq_201210_2	anti-corruption factors: transparency	2012	Oct

Wording of the question

	Variable description



1983	1984	1985	1986	1987	1988	1989	1990	1991	1992
1993	1994	1995	1996	1997	1998	1999	2000	2001	2002
2003	2004	2005	2006	2007	2008	2009	2010	2011	2012
2013	2014	2015	2016	2017	2018	2019	2020	2021	2022
	_0		_0_0	_0			_0_0		

Nr.	Name	Label	Survey period	Survey frequency
3.232)	sq_201210_3	anti-corruption factors: sectoral initiatives	2012	Oct

10/2012

2012										Variable description
	Corruption Cl	ause and is de	veloping ethic	ents and busing and complian ding to their im	nce training pr	ogrammes for	business.			
	Promot	ing sectoral in	itiatives	most important [1]	important [2]	least important [3]				
ne span	of the varia	ıble								
1983	1984	1985	1986	1987	1988	1989	1990	1991	1992	
1993	1994	1995	1996	1997	1998	1999	2000	2001	2002	
2003	2004	2005	2006	2007	2008	2009	2010	2011	2012	

Nr		Name	Label	Survey period	Survey frequency
3.23	.33)	sq_201210_4	anti-corruption factors: private sector in review	2012	Oct
			mechanisms		
W	ording of	f the question			
					Variable description

			g pressure by b ause and is dev	-			•	-	its Anti-
		Please assess	the following f	actors accord	ing to their im	portance in fig	shting corrupt	ion in your cou	intry
		mechanisr against Corr	private sector n for the UN Co uption and the ibery Conventio	onvention OECD Anti-	most important [1]	important [2]	least important [3]		
Т	ïme spar	n of the varia	ble]	
Г	1983	1984	1985	1986	1987	1988	1989	1990	1991

1983	1984	1985	1986	1987	1988	1989	1990	1991	1992
1993	1994	1995	1996	1997	1998	1999	2000	2001	2002
2003	2004	2005	2006	2007	2008	2009	2010	2011	2012
2013	2014	2015	2016	2017	2018	2019	2020	2021	2022

Nr.	Name	Label	Survey period	Survey frequency
3.234)	sq_201210_5	anti-corruption factors: public-private partnerships on	2012	Oct
		capacity-building and training		
Wording	of the question			

2012										Variable description	
		g pressure by b ause and is dev									
	Please assess	the following	factors accord								
	Enhancing pu	blic-private pa	irtnerships on	most important	important	least important					
	capacity	y-building and	training	[1]	[2]	[3]					
ne span	of the varia	ıble									
ne span 1983	of the varia	1985	1986	1987	1988	1989	1990	1991	1992		
			1986	1987	1988	1989	1990	1991	1992		
			1986 1996	1987 1997	1988 1998	1989	1990 2000	1991 2001	1992 2002		
1983	1984	1985									
1983	1984	1985									
1983 1993	1984 1994	1985	1996	1997	1998	1999	2000	2001	2002		
1983 1993	1984 1994	1985	1996	1997	1998	1999	2000	2001	2002		

Nr.	Name	Label	Survey period	Survey frequency
3.235)	sq_201210_6		2012	Oct
		anti-corruption factors: business codes of conduct		
Wording o	f the question			

		Variable description
10/2012		
	Amid growing process by both governments and business for fighting corruption JCC is launching its Anti-	

Amid growing pressure by both governments and business for fighting corruption, ICC is launching its Anti-Corruption Clause and is developing ethics and compliance training programmes for business.

Please assess the following factors according to their importance in **fighting corruption in your country**

Encouraging the adoption of business codes of conduct with a specific focus on SMEs	most important [1]	important [2]	least important [3]
---	--------------------------	------------------	---------------------------

Time span of the variable

1002	1004	1005	1000	1007	1000	1000	1000	1001	1002
1983	1984	1985	1986	1987	1988	1989	1990	1991	1992
1993	1994	1995	1996	1997	1998	1999	2000	2001	2002
2003	2004	2005	2006	2007	2008	2009	2010	2011	2012
2003	2004	2005	2000	2007	2008	2009	2010	2011	2012
2013	2014	2015	2016	2017	2018	2019	2020	2021	2022

Nr.	Name	Label	Survey period	Survey frequency
3.236)	sq_201301_1	SME bank credits affected by financial crisis	2013	Jan

2013										Variable description
	Access to ban by the worldw			um-sized enter n 2008.	prises (SMEs)	in this country	y was negative	ely affected		
			strongly agree [1]	rather agree [2]	rather disgree [3]	strongly disagree [4]				
ne span 1983	of the varia	ble								
	1304	1985	1986	1987	1988	1989	1990	1991	1992	
	1304	1985	1986	1987	1988	1989	1990	1991	1992	
1993	1994	1985 1995	1986 1996	1987	1988 1998	1989 1999	1990 2000	2001	1992 2002	
1993 2003										

Nr.	Name	Label	Survey period	Survey frequency
3.237)	sq_201301_2	SME essential for economy	2013	Jan

/2013										Variable description
	A substantial	and healthy S	ME sector is e	ssential for a so	und national	economy in th	is country.			
			strongly agree [1]	rather agree [2]	rather disgree [3]	strongly disagree [4]				
me span 1983	of the varia	able 1985	1986	1987	1988	1989	1990	1991	1992	
1993	1994	1995	1996	1997	1998	1999	2000	2001	2002	
2003	2004	2005	2006	2007	2008	2009	2010	2011	2012	
	2014	2015	2016	2017	2018	2019	2020	2021	2022	

Nr.	Name	Label	Survey period	Survey frequency
3.238)	sq_201304_1	assessment of World Trade Agenda initiative	2013	Apr

		Variable description
04/2013		
	ICC has launched the World Trade Agenda initiative to promote international trade and investment as adebt- free stimulus to increase global economic growth and job creation. More specifically, its aims are a) to harvest the progress already made and other "do-able" elements in the stalled Doha Round of multilateral trade negotiations, and b) to advance trade and investment policy 'beyond Doha'.	

	Но	ow do you judg	ge this initiativ	e?	very important [1]	mode-rately important [2]	un- important [3]		
ne span o	of the varia	able							
1983	1984	1985	1986	1987	1988	1989	1990	1991	1992
1993	1994	1995	1996	1997	1998	1999	2000	2001	2002
2003	2004	2005	2006	2007	2008	2009	2010	2011	2012
2013	2014	2015	2016	2017	2018	2019	2020	2021	2022

Nr	r.	Name	Label	Survey period	Survey frequency
3.2	239)	sq_201304_2	World Trade Agenda initiative elements: trade	2013	Apr
			facilitation agreement		

	free stimulus a) to harvest t trade negotia	to increase glo he progress a tions, and	obal economic	growth and jo nd other "do-a	b creation. Mo ble" elements	ational trade a ore specifically, s in the stalled I	its aims are				
	.,		,	,				1			
			g principal elem prding to their i		very important	mode-rately important	un- important				
			ent on trade fa ms procedures		[1]	[2]	[3]				
	of the varia										
1983	1984	1985	1986	1987	1988						
					1900	1989	1990	1991	1992		
1993	1994	1995	1996								
1993	1994	1995	1996	1997	1988	1989	1990 2000	2001	1992 2002		
1993 2003	1994 2004	1995 2005	1996 2006								
				1997	1998	1999	2000	2001	2002		

Nr.	Name	Label	Survey period	Survey frequency
3.240)	sq_201304_3	World Trade Agenda initiative elements: product coverage of IT agreement	2013	Apr

	Variable description	
04/2013		
fre a) tra	C has launched the World Trade Agenda initiative to promote international trade and investment as adebt- ee stimulus to increase global economic growth and job creation. More specifically, its aims are to harvest the progress already made and other "do-able" elements in the stalled Doha Round of multilateral ade negotiations, and to advance trade and investment policy 'beyond Doha'.	
tra	ade negotiations, and	

Please assess the following principal elements of ICC's World Trade Agenda according to their importance Further reduce barriers to trade in information technology products and services by expanding product coverage of the WTO's Information Technology	very important [1]	mode-rately important [2]	un- important [3]
Agreement			

Time span of the variable

1983	1984	1985	1986	1987	1988	1989	1990	1991	1992
1993	1994	1995	1996	1997	1998	1999	2000	2001	2002
2003	2004	2005	2006	2007	2008	2009	2010	2011	2012
2013	2014	2015	2016	2017	2018	2019	2020	2021	2022

Nr.	Name	Label	Survey period	Survey frequency
3.241)	sq_201304_4	World Trade Agenda initiative elements: multilat	2013	Apr
		framework for internat. investment		

Wording of the question

				Variable	description	
ICC has launched the World Trade Agenda initiative to pro free stimulus to increase global economic growth and job a) to harvest the progress already made and other "do-abl trade negotiations, and b) to advance trade and investment policy 'beyond Doha'.	creation. Mor le" elements i	re specifically,	, its aims are			
Please assess the following principal elements of ICC's World Trade Agenda according to their importance	very important	mode-rately important	un- important			

Time span of the variable

1993 1994 1995 1996 1997 1998 1999 2000 2001 2002 2003 2004 2005 2006 2007 2008 2009 2010 2011 2012 2013 2014 2015 2016 2017 2018 2019 2020 2021 2022	1983	1984	1985	1986	1987	1988	1989	1990	1991	1992
2003 2004 2005 2006 2007 2008 2009 2010 2011 2012										
2003 2004 2005 2006 2007 2008 2009 2010 2011 2012										
	1993	1994	1995	1996	1997	1998	1999	2000	2001	2002
2013 2014 2015 2016 2017 2018 2019 2020 2021 2022 Image: Contract of the second se	2003	2004	2005	2006	2007	2008	2009	2010	2011	2012
2013 2014 2015 2016 2017 2018 2019 2020 2021 2022 2010 2011 2011 2011 2011 2011 2011 2011										
2013 2014 2015 2016 2017 2018 2019 2020 2021 2022										
	2013	2014	2015	2016	2017	2018	2019	2020	2021	2022

Nr.	Name	Label	Survey period	Survey frequency
3.242)	sq_201304_5	World Trade Agenda initiative elements: multilat and sectoral negotiating approaches	2013	Apr
Wording c	of the question			
04/2013				Variable description

ICC has launched the World Trade Agenda initiative to promote international trade and investment as adebt	t-
free stimulus to increase global economic growth and job creation. More specifically, its aims are	
a) to harvest the progress already made and other "do-able" elements in the stalled Doha Round of multilate	eral
trade negotiations, and	
b) to advance trade and investment policy 'beyond Doha'.	

	-	principal elem rding to their i	very important	mode-rately important	un- important	
		through mult ting approache	[1]	[2]	[3]	

2016 2017 2018 2019 2020 2021 2022

3.243)	sq_201304_6	World Trade Agenda initiative elements: lower barriers 2013	Apr	
		for trade of environmental goods/services		

Wording of the question

			Variable description	1
ICC has launched the World Trade Agenda initiative to pr free stimulus to increase global economic growth and job a) to harvest the progress already made and other "do-al trade negotiations, and b) to advance trade and investment policy 'beyond Doha	b creation. More specifically ble" elements in the stalled	, its aims are		
-,,,,,,,,,,,,,-				
Please assess the following principal elements of ICC's World Trade Agenda according to their importance	very mode-rately important important	un- important		

Time span of the variable

1983	1984	1985	1986	1987	1988	1989	1990	1991	1992
1993	1994	1995	1996	1997	1998	1999	2000	2001	2002
2003	2004	2005	2006	2007	2008	2009	2010	2011	2012
2012	2014	2045	204.6	2017	204.0	2010	2020	2024	2022
2013	2014	2015	2016	2017	2018	2019	2020	2021	2022

Nr.	Name	Label	Survey period	Survey frequency
3.244)	sq_201304_7	World Trade Agenda initiative elements: trade rules	2013	Apr
	of the question	compatibility		
wording				

		Variable description
04/2013		
	ICC has launched the World Trade Agenda initiative to promote international trade and investment as adebt-	
	free stimulus to increase global economic growth and job creation. More specifically, its aims are	
	a) to harvest the progress already made and other "do-able" elements in the stalled Doha Round of multilateral	
	trade negotiations, and	

World Trade Agenda according to their importancevery importantmode-rately importantun- importantFoster compatibility and complementarity between WTO rules and the rules of regional and preferential[1][2][3]	b) to advance trade and investment policy 'beyond Doha	a'.		
WTO rules and the rules of regional and preferential [1] [2] [3]	Please assess the following principal elements of ICC's World Trade Agenda according to their importance	very	· · · ·	
		[1]	[2]	[3]

Time span of the variable

1983	1984	1985	1986	1987	1988	1989	1990	1991	1992
1993	1994	1995	1996	1997	1998	1999	2000	2001	2002
2003	2004	2005	2006	2007	2008	2009	2010	2011	2012
2013	2014	2015	2016	2017	2018	2019	2020	2021	2022

Nr.	Name	Label		Survey per	iod	Survey frequency
3.245)	sq_201304_8	World Trade Agenda initiation negotiating approaches	ve elements: mode	ern 2013		Apr
Wording	of the question					
04/2013	free stimulus to increase	rld Trade Agenda initiative to p global economic growth and jo s already made and other "do-a	b creation. More sp ble" elements in th	pecifically, its aims are		Variable description
	b) to advance trade and in	nvestment policy 'beyond Doha	.			
	Please assess the followi	nvestment policy 'beyond Doha ng principal elements of ICC's ccording to their importance	very mod	de-rately un- portant important		

Time span of the variable

1000	1004	1005	1000	1007	1000	1000	1000	1001	1002
1983	1984	1985	1986	1987	1988	1989	1990	1991	1992
1993	1994	1995	1996	1997	1998	1999	2000	2001	2002
2003	2004	2005	2006	2007	2008	2009	2010	2011	2012
2013	2014	2015	2016	2017	2018	2019	2020	2021	2022

Nr.	Name	Label	Survey period	Survey frequency
3.246)	sq_201307_1	tax most burdensome for administration	2013	Jul

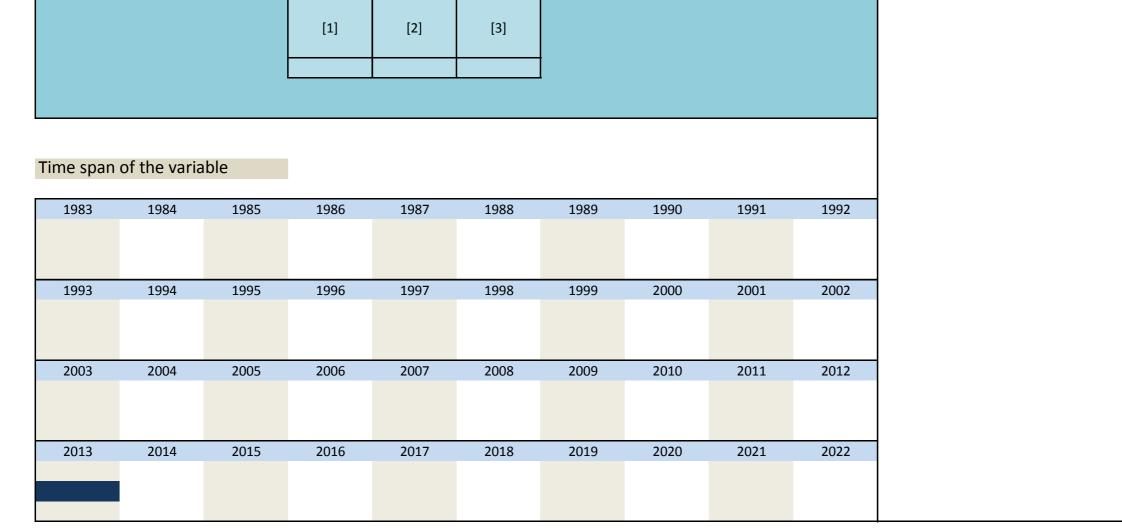
		Variable description
07/2013		
	Which tax do you find most burdensome in administrative terms (bureaucracy) for business in your country?	

	Corporate income taxVAT/ sales taxesEnergy taxesBranch- specific taxesEmployers' social security contribu- tions[1][2][3][4][5]
--	--

Time span	of the varia	ıble							
1983	1984	1985	1986	1987	1988	1989	1990	1991	1992
1993	1994	1995	1996	1997	1998	1999	2000	2001	2002
2003	2004	2005	2006	2007	2008	2009	2010	2011	2012
2013	2014	2015	2016	2017	2018	2019	2020	2021	2022

Nr.	Name	Label	Survey period	Survey frequency
		_		
3.247)	sq_201307_2	legal tax competition	2013	Jul

07/2013					Variable description
Does business in your c	ountry consider th	at legal tax cor	npetition betw	veen countries is	
	beneficial	potentially harmful if not limited by inter- national agreement	harmful		



Nr.	Name	Label	Survey period	Survey frequency
3.248)	sq_201310_1	WTO agreement on trade facilitation	2013	Oct

10/2013						Variable description
	The 9th Ministerial Conference of the World Trade Orga December.	nization (WTO) is taking plac	e in Indonesia	this coming	g
	Do you agree that governments should conclude an	strongly agree	rather agree	rather disagree	strongly disagree	

	agreement		dures?	iry custonis	[1]	[2]	[3]	[4]	
Fime span	of the varia	ble							
1983	1984	1985	1986	1987	1988	1989	1990	1991	1992
1993	1994	1995	1996	1997	1998	1999	2000	2001	2002
2003	2004	2005	2006	2007	2008	2009	2010	2011	2012
2013	2014	2015	2016	2017	2018	2019	2020	2021	2022

Nr.	Name	Label	Survey period	Survey frequency
3.249)	sq_201310_2	WTO agreement on negotiating approaches to	2013	Oct
		liberalize multilat. world trade		

13					Va	ariable description	n	
The 9th Ministerial Conference of the World Trade Orga December.	inization (WTC)) is taking place	e in Indonesia	this coming				
December.								
Looking beyond the Doha Round, do you agree that governments should agree to employ alternative,	strongly agree	rather agree	rather disagree	strongly disagree				
pragmatic negotiating approaches to liberalize world trade within a multilateral framework , including plurilateral and sectoral approaches where useful?	[1]	[2]	[3]	[4]				

me span o	of the varia	ble							
1983	1984	1985	1986	1987	1988	1989	1990	1991	1992
1993	1994	1995	1996	1997	1998	1999	2000	2001	2002
2003	2004	2005	2006	2007	2008	2009	2010	2011	2012
2013	2014	2015	2016	2017	2018	2019	2020	2021	2022

Nr.	Name	Label	Survey period	Survey frequency	
3.250)	sq_201401_1	effect of less expansionary US monetary policy on your	: 2014	Jan	
		GDP			
\A/andina					
wording	g of the question				
wording	g of the question			Variable description	
01/2014	g of the question			Variable description	
		ancionany monotany policy in the US ("tangging") affect the fo	llowing components in this	Variable description	
		ansionary monetary policy in the US ("tapering") affect the fo	llowing components in this	Variable description	

GDP	Strong increase [1]	Moderate increase [2]	No change [3]	Moderate decrease [4]	Strong decrease [5]	

Time span of the variable

1983	1984	1985	1986	1987	1988	1989	1990	1991	1992
1993	1994	1995	1996	1997	1998	1999	2000	2001	2002
2003	2004	2005	2006	2007	2008	2009	2010	2011	2012
2013	2014	2015	2016	2017	2018	2019	2020	2021	2022

Nr.	Name	Label	Survey period	Survey frequency
3.251)	sq_201401_2	effect of less expansionary US monetary policy on your:	2014	Jan
		exchange rate per US\$		

2014										Variable description
	How would a l country?.	less expansion	ary monetary	policy in the L	JS ("tapering")	affect the foll	owing compon	ents in this		
		Exchange rate per US dollar (x:US \$)		Strong increase [1]	Moderate increase [2]	No change [3]	Moderate decrease [4]	Strong decrease [5]		
esnan	of the varia	hle								
c span	1984									
1983	1984	1985	1986	1987	1988	1989	1990	1991	1992	
1983	1984	1985	1986	1987	1988	1989	1990	1991	1992	

2003	2004	2005	2006	2007	2008	2009	2010	2011	2012
2013	2014	2015	2016	2017	2018	2019	2020	2021	2022

	sq_201401_3	effect of less portfolio inve	expansionary l	JS monetary p					
Wording o	of the question				olicy on your:	2014		J	an
								V	/ariable description
	How would a less ex country?.	pansionary monetary	policy in the L	JS ("tapering")	affect the foll	owing compon	ents in this		
		investments eigners	Strong increase [1]	Moderate increase [2]	No change [3]	Moderate decrease [4]	Strong decrease [5]		
Time span	of the variable								
1983	1984 19	985 1986	1987	1988	1989	1990	1991	1992	
1993	1994 19	995 1996	1997	1998	1999	2000	2001	2002	

20	03 2004	20	005	2006	2007	2008	2009	2010	2011	2012
20	13 2014	20	015	2016	2017	2018	2019	2020	2021	2022

Nr.	Name	Label	Survey period	Survey frequency
3.253)	sq_201401_4	effect of less expansionary US monetary policy on your:	2014	Jan
		long-term interest rates		

	How would a country?.	less expansion	ary monetary	policy in the L	JS ("tapering")	affect the foll	owing compon	ents in this			
		Long-term interest rates		Strong increase [1]	Moderate increase [2]	No change [3]	Moderate decrease [4]	Strong decrease [5]			
	of the varia										
	of the varia	1985	1986	1987	1988	1989	1990	1991	1992		
983			1986 1996	1987	1988 1998	1989 1999	1990 2000	1991 2001	1992 2002		
e span .983 .993	1984	1985									

Nr.	Name	Label	Survey period	Survey frequency
2.254	an 201404 1		2014	A 67
3.254)	sq_201404_1	bond purchases: combat deflationary spirals	2014	Apr

or central banks aro ncial crisis. Please ex eneral, large-scale g id purchases are like be an effective p deflationary spin	overnment by to bolicy tool to comb	ing statement		of government rather agree [2]	rather	sponse to the strongly disagree [4]			
d purchases are like be an effective p	ly to policy tool to comb	bat	agree		disagree	disagree			
		pat	[1]	[2]	[3]	[4]			
			1						
he variable	1096	1097	1000	1090	1000	1001	1002		
1304 1382	1990	1391	1300	1302	1990	1991	1337		
1994 1995	1996	1997	1998	1999	2000	2001	2002		
2004 2005	2006	2007	2008	2009	2010	2011	2012		
2014 2015	2016	2017	2018	2019	2020	2021	2022		
1	.984 1985 .994 1995 .2004 2005	.984 1985 1986 .994 1995 1996 .2004 2005 2006	.984 1985 1986 1987 .994 1995 1996 1997 .994 2005 2006 2007	.984 1985 1986 1987 1988 .994 1995 1996 1997 1998 .004 2005 2006 2007 2008	.984 1985 1986 1987 1988 1989 .994 1995 1996 1997 1998 1999 .004 2005 2006 2007 2008 2009	984 1985 1986 1987 1988 1989 1990 994 1995 1996 1997 1998 1999 2000 994 2005 2006 2007 2008 2009 2010	.984 1985 1986 1987 1988 1989 1990 1991 .994 1995 1996 1997 1998 1999 2000 2001 .994 2005 2006 2007 2008 2009 2010 2011	.984 1985 1986 1987 1988 1989 1990 1991 1992 .994 1995 1996 1997 1998 1999 2000 2001 2002 .994 2005 2006 2007 2008 2009 2010 2011 2012	1984 1985 1986 1987 1988 1989 1990 1991 1992 1994 1995 1996 1997 1998 1999 2000 2001 2002 1994 2005 2006 2007 2008 2009 2010 2011 2012

Nr.	Name	Label	Survey period	Survey frequency
3.255)	sa 201/0/ 2	hand nurchases: load to high mid term inflation	2014	Apr
3.255)	sq_201404_2	bond purchases: lead to high mid-term inflation	2014	Api

/2014										Variable descr	ription	
		l banks around s. Please evalu				of government	bonds as a res	sponse to the				
		rge-scale gove ses are likely to			strongly agree	rather agree	rather disagree	strongly disagree				
		to high inflation to excess centra			[1]	[2]	[3]	[4]				
ne span	n of the varia	ahle										
1983	1984	1985	1986	1987	1988	1989	1990	1991	1992			
1983 1993			1986 1996	1987 1997	1988 1998	1989 1999	1990 2000	1991 2001	1992 2002			
	1984	1985										
1993	1984	1985	1996	1997	1998	1999	2000	2001	2002			

Nr.	Name	Label	Survey period	Survey frequency
3.256)	sq_201404_3	bond purchases: reduce funding costs	2014	Apr

/2014										Variable descripti	
		banks around 5. Please evalu				of government	bonds as a res	sponse to the			
	In general, la bond purchas				strongly agree	rather agree	rather disagree	strongly disagree			
	reduc	e public and p	rivate sector f	unding	[1]	[2]	[3]	[4]			
	n of the varia										
me spar 1983	n of the varia	1985	1986	1987	1988	1989	1990	1991	1992		
			1986 1996	1987 1997	1988 1998	1989 1999	1990 2000	1991 2001	1992 2002		
1983	1984	1985									

Nr.	Name	Label	Survey period	Survey frequency
1	201101		2014	
3.257)	sq_201404_4		2014	Apr
		bond purchases: reduce mid-term fiscal discipline		
Wording o	of the question			

		banks around 5. Please evalua				of government	bonds as a res	sponse to the			
		rge-scale gover ses are likely to			strongly agree	rather agree	rather disagree	strongly disagree			
	reduc	e fiscal discipli	ne in the med	ium-term	[1]	[2]	[3]	[4]			
e span	of the varia	ble									
	of the varia	ble 1985	1986	1987	1988	1989	1990	1991	1992		
1983			1986 1996	1987 1997	1988 1998	1989 1999	1990 2000	1991 2001	1992 2002		
1983 1993 2003	1984	1985									

Label Nr. Name Survey period Survey frequency sq_201404_5 2014 Apr 3.258) bond purchases: allow time for structural reforms Wording of the question Variable description 04/2014 Major central banks around the world adopted large-scale purchases of government bonds as a response to the financial crisis. Please evaluate the following statements: In general, large-scale government

rather agree

rather

disagree

strongly

disagree

	allow reforr	more time to ns	introduce stru	ctural	[1]	[2]	[3]	[4]	
ime coop	of the yearin	bla							
1983	of the varia 1984	1985	1986	1987	1988	1989	1990	1991	1992
1993	1994	1995	1996	1997	1998	1999	2000	2001	2002
2003	2004	2005	2006	2007	2008	2009	2010	2011	2012
2013	2014	2015	2016	2017	2018	2019	2020	2021	2022

strongly

agree

bond purchases are likely to...

Nr.	Name	Label	Survey period	Survey frequency
3.259)	sq_201404_6	bond purchases: lead to loss of central bank	2014	Apr
		independence		
Wording	of the question			

04/201	14	Variable description					
	Major central banks around the world adopted large-sca financial crisis. Please evaluate the following statements						
	In general, large-scale government bond purchases are likely to	strongly agree	rather agree	rather disagree	strongly disagree		

lead to a loss of central bank independence from fiscal policy	[1]	[2]	[3]	[4]	

Time span of the variable

1983	1984	1985	1986	1987	1988	1989	1990	1991	1992
1993	1994	1995	1996	1997	1998	1999	2000	2001	2002
2003	2004	2005	2006	2007	2008	2009	2010	2011	2012
2013	2014	2015	2016	2017	2018	2019	2020	2021	2022

Nr.	Name	Label	Survey period	Survey frequency
3.260)	sq_201404_7		2014	Apr
		bond purchases: trigger mid-term asset price bubbles		

Major central banks around the world adopted large-sc	ale purchases	of government	bonds as a res	ponse to the	
financial crisis. Please evaluate the following statement	s:				
In general, large-scale government bond purchases are likely to	strongly agree	rather agree	rather disagree	strongly disagree	
trigger asset price bubbles in the medterm	[1]	[2]	[3]	[4]	
	<u> </u>	<u> </u>			

4002	4004	4005	4000	4007	4000	4000	4000	4004	4000
1983	1984	1985	1986	1987	1988	1989	1990	1991	1992
1993	1994	1995	1996	1997	1998	1999	2000	2001	2002
1000	1001	1000	1000	1007	1000	1000	2000	2001	2002
2003	2004	2005	2006	2007	2008	2009	2010	2011	2012
2013	2014	2015	2016	2017	2018	2019	2020	2021	2022

Nr.	Name	Label	Survey period	Survey frequency
3.261)	sq_201404_8	bond purchases: prevent short-term irrational	2014	Apr
		overshooting		
Wording	of the question			

Major central banks around the world adopted large-s financial crisis. Please evaluate the following statemer		of government	bonds as a res	sponse to the		
In general, large-scale government bond purchases are likely to	strongly agree	rather agree	rather disagree	strongly disagree		
prevent short-term irrational overshooting in the financial market	[1]	[2]	[3]	[4]		

1983	1984	1985	1986	1987	1988	1989	1990	1991	1992
1993	1994	1995	1996	1997	1998	1999	2000	2001	2002
2003	2004	2005	2006	2007	2008	2009	2010	2011	2012
2013	2014	2015	2016	2017	2018	2019	2020	2021	2022

Nr.	Name	Label	Survey period	Survey frequency
3.262)	sq_201404_9	bond purchases: trigger capital flows into emerging	2014	Apr
		markets		

/2014									N	ariable descripti	on	
	Major central financial crisis					of government	bonds as a res	ponse to the				
	In general, lar bond purchas trigge	es are likely to		erging	strongly agree	rather agree	rather disagree	strongly disagree				
	marke	ets, which may	probably reve ograms termina	erse	[1]	[2]	[3]	[4]				
ne span	n of the varia	ble										
1983	1984	1985	1986	1987	1988	1989	1990	1991	1992			
1993	1994	1995	1996	1997	1998	1999	2000	2001	2002			
2003	2004	2005	2006	2007	2008	2009	2010	2011	2012			
2003	2004	2005	2006 2016	2007	2008	2009	2010 2020	2011 2021	2012 2022			

Nr.	Name	Label	Survey period	Survey frequency
3.263)	sq_201407_1	effect of Russian-Ukrainian conflict	2014	Jul

/2014										Variable description	
	To what exter	nt is your cour	ntry negatively	affected by th	e Rusian-Ukra	iinian conflict?					
			not at all [1]	weakly [2]	moderately [3]	strongly [4]					
ne span	of the varia	able	I								
1002											
1983	1984	1985	1986	1987	1988	1989	1990	1991	1992		
1983	1984	1985	1986	1987	1988	1989	1990	1991	1992		
1983	1984 1994	1985 1995	1986 1996	1987 1997	1988 1998	1989 1999	1990 2000	1991 2001	1992 2002		
1993	1994	1995	1996	1997	1998	1999	2000	2001	2002		

Nr.	Name	Label	Survey period	Survey frequency
3.264)	sq_201407_2	effect of Russian-Ukrainian conflict: exports	2014	Jul

07/2014										Variable description	
	To what exter	nt is your coun	try negatively	affected by th	ne Rusian-Ukra	inian conflict?					
			not at all	weakly	moderately	strongly					
	If affected, th	rough which c	hannels mostl	y:							
		Exports [1]]						
ime span o	of the varia	ble									
1983	1984	1985	1986	1987	1988	1989	1990	1991	1992		
1993	1994	1995	1996	1997	1998	1999	2000	2001	2002		
2003	2004	2005	2006	2007	2008	2009	2010	2011	2012		
2013	2014	2015	2016	2017	2018	2019	2020	2021	2022		

Nr.	Name	Label

Survey frequency

effect of Russian-Ukrainian conflict: imports

2014

Survey period

Jul

2014										Variable descriptio	n	
	To what exter	nt is your cour	itry negatively	affected by th	ne Rusian-Ukra	inian conflict?						
			not at all	weakly	moderately	strongly						
	If affected, th	rough which c	channels mostl y	y:	_							
		Imports [1]	l]							
	of the varia	1985	1986	1987	1988	1989	1990	1991	1992			
1983		1985	1986	1987		1989		2001	1992 2002			
e span 1983 1993	1984				1988 1998		1990 2000					
1983	1984	1985										

Nr. Name Label Survey period Survey frequency

3.266) sq_201407_4 effect of Russian-Ukrainian conflict: foreign direct investment

Wording of the question

										Variable description
07/2014										
	To what exter	nt is your coun	ntry negatively	affected by t	he Rusian-Ukra	inian conflict?				
					1					
			not at all	weakly	moderately	strongly				
	If affected, th	rough which c	hannels mostl	y:						
		Foreign direct	t investment [1	1		1				
		i oreign uneu		1		I				
me spar	n of the varia	ble								
1002	1004	1005	1000	1007	1000	1000	1000	1991	1992	
1983	1984	1985	1986	1987	1988	1989	1990	1991		
								1001	1992	
								1001	1992	
1993	1994	1995	1996	1997	1998	1999	2000			
1993	1994	1995	1996	1997	1998	1999	2000	2001	2002	
1993	1994	1995	1996	1997	1998	1999	2000			
1993 2003	2004	1995 2005	2006	1997 2007	1998	1999 2009	2000 2010			
								2001	2002	
								2001	2002	
								2001	2002	
2003	2004	2005	2006	2007	2008	2009	2010	2001	2002 2012	

Nr.	Name	Label	Survey period	Survey frequency
3.267)	sq_201407_5		2014	Jul
		effect of Russian-Ukrainian conflict: financial markets		
Wording o	of the question			

	To what exter	nt is your cou	ntry negatively	affected by t	ne Rusian-Ukrai	nian conflict	2			
							¬			
			not at all	weakly	moderately	strongly				
							~			
	If affected, th	rough which	channels mostl	y:						
		Financial ma	rkets [1]							
Time spar	n of the varia	ble								
			1000	4007	4000	4000	1000	4004	4000	_
1983	1984	1985	1986	1987	1988	1989	1990	1991	1992	
1993	1994	1995	1996	1997	1998	1999	2000	2001	2002	
2003	2004	2005	2006	2007	2008	2009	2010	2011	2012	
2003	2004	2005	2006	2007	2008	2009	2010	2011	2012	
2003	2004	2005	2006	2007	2008	2009 2019	2010	2011 2021	2012 2022	
2013	2014		2016				2020	2021		
								2021		Survey frequency
2013 Nr.	2014 Name	2015	2016				2020 Survey per	2021		
2013	2014	2015	2016 Label	2017		2019	2020	2021		Survey frequency

Variable description

07/2014	To what extent is your coun	try negatively	affected by th	ie Rusian-Ukra	inian conflict?
		not at all	weakly	moderately	strongly
	If affected, through which c		y:		
	Energy prices	[1]			

Time span o	f the variable
-------------	----------------

1983	1984	1985	1986	1987	1988	1989	1990	1991	1992
1993	1994	1995	1996	1997	1998	1999	2000	2001	2002
2003	2004	2005	2006	2007	2008	2009	2010	2011	2012
2013	2014	2015	2016	2017	2018	2019	2020	2021	2022
l l l l l l l l l l l l l l l l l l l									

Nr.	Name	Label				Survey period	Survey frequency	
3.269)	sq_201407_7					2014	Jul	
·		effect of Russia	an-Ukrainian (conflict: energy	y supplies			
Wording	of the question							
							Variable description	
07/2014								
	To what extent is your cour	ntry negatively a	affected by th	e Rusian-Ukrai	nian conflict?	2		
						1		
		not at all	weakly	moderately	strongly			

		Energy suppli	es [1]							
me span	of the varia	idle								
1983	1984	1985	1986	1987	1988	1989	1990	1991	1992	
1993	1994	1995	1996	1997	1998	1999	2000	2001	2002	
2003	2004	2005	2006	2007	2008	2009	2010	2011	2012	
2005	2004	2005	2000	2007	2008	2009	2010	2011	2012	
2013	2014	2015	2016	2017	2018	2019	2020	2021	2022	
7014	2014	2015	2010	2017	2010	2019	2020	2021	2022	1

Nr.	Name	Label		Survey period	Survey frequency
3.270)	sq_201407_8			2014	Jul
		effect of Russian-Ukrainian	conflict: political stability		
Wording	of the question				
					Variable description
07/2014					
	To what extent is your cour	htry negatively affected by the	e Rusian-Ukrainian conflict	.)	
	To what extent is your cour	in y negatively anceted by th			

	If affected, th	rough which c	hannels mostl	y:					
		Political stabil	lity [1]]			
Time span	of the varia	ble							
1983	1984	1985	1986	1987	1988	1989	1990	1991	1992
1993	1994	1995	1996	1997	1998	1999	2000	2001	2002
2003	2004	2005	2006	2007	2008	2009	2010	2011	2012
2013	2014	2015	2016	2017	2018	2019	2020	2021	2022

Nr.	Name	Label	Survey period	Survey frequency
3.271)	sq_201407_9	risk from Russian-Ukrainian conflict: freezing trade	2014	Jul
		relations		

Wording	of the question

	In your opinion, which potential risk for th to what extent?	e world econo	my could resu	lt from the Ru	ssian-Ukrainia	n conflict and		
Γ		no risk [1]	low risk [2]	moderate	high risk [4]			
L	Freezing trade relations			risk [3]				

1983	1984	1985	1986	1987	1988	1989	1990	1991	1992	
1993	1994	1995	1996	1997	1998	1999	2000	2001	2002	
2003	2004	2005	2006	2007	2008	2009	2010	2011	2012	
2003	2001	2005	2000	2007	2000	2003	2010	2011	2012	
2013	2014	2015	2016	2017	2018	2019	2020	2021	2022	
2015		1015	2010	2017	2010	2013	2020	2022		
Nr.	Name		Label				Survey peri	od		Survey frequency
3.272)	sq_201407	7_10	risk from Rus	sian-Ukrainian	conflict: risin	g energy	2014			Jul
3.272)	sq_201407	7_10	risk from Rus prices	sian-Ukrainian	conflict: risin	g energy	2014			Jul
	sq_201407 of the questi			sian-Ukrainian	conflict: risin	g energy	2014			Jul
Wording				sian-Ukrainian	o conflict: risin	g energy	2014			Jul Variable description
Wording				sian-Ukrainian	o conflict: risin	g energy	2014			
Wording	<mark>of the questi</mark> In your opinic	ion on, which pote	prices				2014 ussian-Ukrainiar	n conflict and		
Wording	of the questi	ion on, which pote	prices					n conflict and		
3.272) Wording 07/2014	of the questi	ion on, which pote nt?	prices ential risk for tl			ult from the Ri		n conflict and		
Wording	of the questi	ion on, which pote	prices ential risk for t	he world econc	omy could res	ult from the R	ussian-Ukrainiar	n conflict and		
Wording	of the questi	ion on, which pote nt?	prices ential risk for t	he world econc	omy could res	ult from the Ri	ussian-Ukrainiar	n conflict and		
Wording	of the questi	ion on, which pote ht? sing energy pr	prices ential risk for t	he world econc	omy could res	ult from the Ri	ussian-Ukrainiar	n conflict and		
Wording	of the questi	ion on, which pote ht? sing energy pr	prices ential risk for t	he world econc	omy could res	ult from the Ri	ussian-Ukrainiar	n conflict and		

	1993	1994	1995	1996	1997	1998	1999	2000	2001	2002
_	2003	2004	2005	2006	2007	2008	2009	2010	2011	2012
	2013	2014	2015	2016	2017	2018	2019	2020	2021	2022

Nr.	Name	Label		Survey perio	d	Survey frequency
		_		2014		
3.273)	sq_201407_11		nian conflict: threat to energy	2014		Jul
		supplies				
Wording	of the question					
vvorung	sol the question					
						Variable description
07/2014						Variable description
07/2014						Variable description
07/2014		otential risk for the world e	conomy could result from the	Russian-Ukrainian c	conflict and	Variable description
07/2014	In your opinion, which p to what extent?	otential risk for the world e	conomy could result from the	Russian-Ukrainian c	conflict and	Variable description
07/2014		otential risk for the world e	conomy could result from the	Russian-Ukrainian c	conflict and	Variable description
07/2014			moderat		conflict and	Variable description
07/2014		no risk	moderat		conflict and	Variable description
07/2014	to what extent?	no risk	1) low risk [2] moderat		conflict and	Variable description

Time span	of the varia	ble							
1983	1984	1985	1986	1987	1988	1989	1990	1991	1992
1993	1994	1995	1996	1997	1998	1999	2000	2001	2002
2002	2004	2005	2000	2007	2000	2000	2040	2014	2012
2003	2004	2005	2006	2007	2008	2009	2010	2011	2012
2013	2014	2015	2016	2017	2018	2019	2020	2021	2022

	Name		Label				Survey perio	bd		Survey frequency	
8.274)	sq_201407	_12	risk from Rus contagion	sian_Ukrainiai	n conflict: finan	cial market	2014			Jul	
Nording	of the question	on									
07/2014										Variable description	
	In your opinion to what extent		ential risk for th	ne world econo	omy could resul	t from the Ru	ssian-Ukrainian	conflict and			
	Financi	ial market co	ntagion	no risk [1]	low risk [2]	moderate risk [3]	high risk [4]				
				<u> </u>							
	n of the varia										
Гime spa 1983	n of the varia	ble 1985	1986	1987	1988	1989	1990	1991	1992		
			1986	1987	1988	1989	1990	1991 2001	1992		
1983	1984	1985									
1983 1993	1984	1985 1995	1996	1997	1998	1999	2000	2001	2002		
1983 1993	1984	1985 1995	1996	1997	1998	1999	2000	2001	2002		

Nr. Name Label Survey period Survey	ey frequency
-------------------------------------	--------------

sq_201407_13 2014 Jul 3.275)

risk from Russian_Ukrainian conflict: military escalation

7/2014										Variable description
	In your opinio to what exten		ntial risk for th	e world econc	omy could resu	lt from the Ru	ssian-Ukrainia	n conflict and		
	M	ilitary escalatio	on	no risk [1]	low risk [2]	moderate risk [3]	high risk [4]			
l										
me span	of the varia	ble								
1983	1984	1985	1986	1987	1988	1989	1990	1991	1992	
1993	1994	1995	1996	1997	1998	1999	2000	2001	2002	
2003	2004	2005	2006	2007	2008	2009	2010	2011	2012	
2013	2014	2015	2016	2017	2018	2019	2020	2021	2022	

	Nr.	Name	Label	Survey period	Survey frequency
	3.276)	sq_201410_1	TTIP: influences demand for final goods exports to EU &	2014	Oct
			US		
	Wording o	of the question			
ŗ			-		
					Variable description
	10/2014				

	With success	th successfull implementation of TTIP								
		or final goods e ry to the US an influenced		positively [1]	no impact [2]	negatively [3]				
	of the varia	ible								
1983	1984	1985	1986	1987	1988	1989	1990	1991	1992	
1983	1984	1985	1986	1987	1988	1989	1990	1991	1992	
1983 1993	1984	1985	1986 1996	1987 1997	1988 1998	1989 1999	1990 2000	1991 2001	1992 2002	

Nr.	Name	Label	Survey period	Survey frequency
3.277)	sq_201410_2	TTIP: influences demand for intermediate goods	2014	Oct
		exports to EU & US		
Wording of	of the question			
				Variable description

		Variable description
10/2014		
	ne United States and the EU are negotiating a Transatlantic Trade and Investment Partnership (TTIP) whiich ill potentially have an impact on other countries	

	exports (e.g from your co	for intermedi . copper, mach untry to the U	ninery parts) S and EU will	positively [1]	no impact [2]	negatively [3]			
	L t	pe influenced							
me span	of the varia	ble							
1983	1984	1985	1986	1987	1988	1989	1990	1991	1992
1993	1994	1995	1996	1997	1998	1999	2000	2001	2002
2003	2004	2005	2006	2007	2008	2009	2010	2011	2012
2013	2014	2015	2016	2017	2018	2019	2020	2021	2022

Nr.	Name	Label	Survey period	Survey frequency
3.278)	sq_201410_3	TTIP: influences overall worldwide exports	2014	Oct

/2014										Variable description
	The United St will potential			ating a Transati countries	antic Trade ar	nd Investment	Partnership (FTIP) whiich		
	With success	full implement	ation of TTIP	·						
		ntry's overall s will be influe		positively [1]	no impact [2]	negatively [3]				
me span 1983	of the varia	ible 1985	1986	1987	1988	1989	1990	1991	1992	
1993	1994	1995	1996	1997	1998	1999	2000	2001	2002	
2003	2004	2005	2006	2007	2008	2009	2010	2011	2012	
2013	2014	2015	2016	2017	2018	2019	2020	2021	2022	

Nr.	Name	Label	Survey period	Survey frequency	
3.279	sq_201501_1	bank asset quality reviews in the past 5 years	2015	Jan	

2015					Variable description	
	It is often argued that asset quality reviews capital shortfalls among private banks are					
	a) Have regulatory authorities in your country conducted a bank asset quality review in the past 5 years?	yes [1]	no [2]	don't know [3]		
e spai	n of the variable					

1983	1984	1985	1986	1987	1988	1989	1990	1991	1992
1993	1994	1995	1996	1997	1998	1999	2000	2001	2002
2003	2004	2005	2006	2007	2008	2009	2010	2011	2012
2013	2014	2015	2016	2017	2018	2019	2020	2021	2022

Nr.	Name	Label	Survey period	Survey frequency
3.280)	sq_201501_2	bank stress test in the past 5 years	2015	Jan
		_		

2015										Variable descrip	ION
		ued that asset alls among priv									
	country con	ulatory author ducted a bank he past 5 years	stress test in	yes [1]	no [2]	don't know [3]					
e span	of the varia	able									
ie span 1983	of the varia	able 1985	1986	1987	1988	1989	1990	1991	1992		
			1986	1987 1997	1988	1989	1990	1991 2001	1992 2002		

201	13	2014	2015	2016	2017	2018	2019	2020	2021	2022

Nr.	Name		Label				Survey per	iod		Survey frequency
3.281)	sq_201501_	_3	increased tran asset quality r			idence due to	2015			Jan
Wording	of the question	on								
01/2015	It is often argu capital shortfa									Variable description
	If a) and/or b)									
	increased tra		ese measures and investor country?	yes [1]	no [2]	don't know [3]				
Time spa	n of the varial	ole								
1000	1004									
1983	1984	1985	1986	1987	1988	1989	1990	1991	1992	
1983	1984	1985 1995	1986 1996	1987 1997	1988 1998	1989	1990 2000	2001	1992 2002	

2013	2014	2015	2016	2017	2018	2019	2020	2021	2022

Nr.	Name	Label	Survey period	Survey frequency
3.282)	sq_201504_1	oil price by the end of 2015	2014	Apr
,		. ,		•

04/2015	a) What is yo	-2014 oil prices our forecast for barrel) by the e	the oil price	from about 1	.10\$/barrel to		50 US \$			Variable description	
Time span 1983	of the varia	ible 1985	1986	1987	1988	1989	1990	1991	1992		
1993	1994	1995	1996	1997	1998	1999	2000	2001	2002		
2003	2004	2005	2006	2007	2008	2009	2010	2011	2012		
2013	2014	2015	2016	2017	2018	2019	2020	2021	2022		

Nr. Name Label Survey period Survey frequency	
3.283) sq_201504_2 effect of oil price decline on real GDP growth 2014 Apr	

/2015										Variable description	
	11. From mid-	-2014 oil prices	nearly halve	d from about 1	10\$/barrel to	recently near (50 US \$				
	Please indicat GDP growth a	and 10 you we we whether you nd inflation; ar lower due to th	expected the nd by how ma	decline in oil _l ny percentage	prices to have	a net effect or	1	year.			
	b)	Real GDP grow	th	higher [1]	lower [2]						
20 5020	of the varia	blo									
	of the varia		1000	4007	1000	4000	1000	1001	1002		
1983	1984	1985	1986	1987	1988	1989	1990	1991	1992		
1993	1994	1995	1996	1997	1998	1999	2000	2001	2002		
2003	2004	2005	2006	2007	2008	2009	2010	2011	2012		
2013	2014	2015	2016	2017	2018	2019	2020	2021	2022		

Nr.	Name	Label	Survey period	Survey frequency
3.284	sq_201504_3	effect of oil price decline on real GDP growth in	2015	Apr

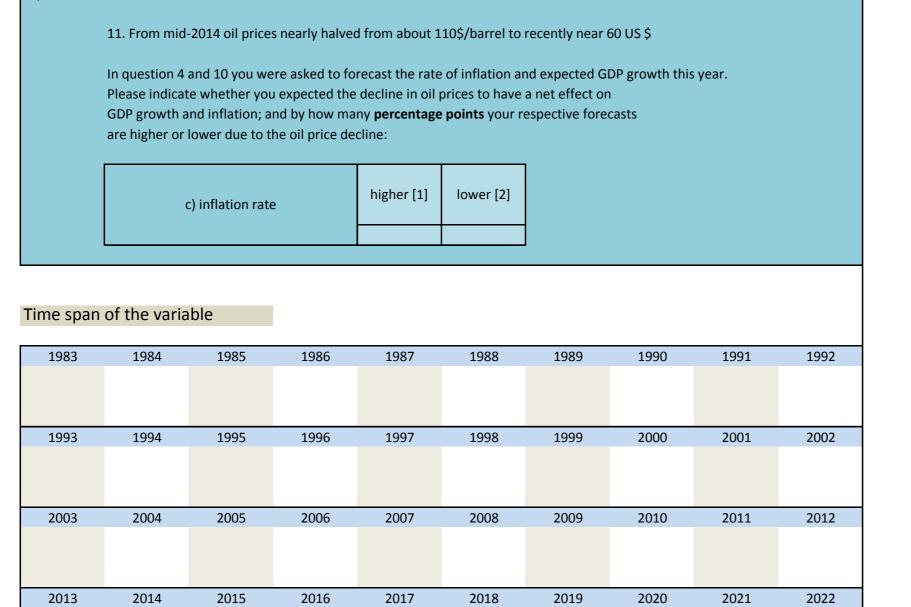
percentage points


Wording of the question

2015										Variable description
	11. From mid	-2014 oil prices	nearly halve							
	Please indicat GDP growth a	and 10 you we e whether you nd inflation; ar lower due to th								
	b)	Real GDP grow	rth	contributi	on in percenta	age points				
ne span 1983	of the varia	ble 1985	1986	1987	1988	1989	1990	1991	1992	
1993	1994	1995	1996	1997	1998	1999	2000	2001	2002	
2003	2004	2005	2006	2007	2008	2009	2010	2011	2012	

Nr.	Name	Label	Survey period	Survey frequency
		_		
3.285)	sq_201504_4	effect of oil price decline on inflation rate	2015	Apr

	Variable description
04/2015	
11. From mid 2014 oil prices nearly belowd from about 110¢/berrel to recently near C0.US ¢	





11. From mid-2014 oil prices nearly halved from about 110\$/barrel to recently near 60 US \$								
In question 4 and 10 you were asked to forecast the rate of inflation and expected GDP growth this year. Please indicate whether you expected the decline in oil prices to have a net effect on GDP growth and inflation; and by how many percentage points your respective forecasts are higher or lower due to the oil price decline:								
c) inflation rate	contribution in percentage points							

Time span of the variable

1983	1984	1985	1986	1987	1988	1989	1990	1991	1992
1993	1994	1995	1996	1997	1998	1999	2000	2001	2002
1555	1994	1995	1990	1557	1990	1999	2000	2001	2002
2003	2004	2005	2006	2007	2008	2009	2010	2011	2012
2013	2014	2015	2016	2017	2018	2019	2020	2021	2022

Nr.	Name	Label			Survey per	iod	Survey frequency	
3.287)	sq_201510_1	Greece and the	Eurozone: G	reece should e	xit (earlier assessment)		Oct	
Wording o	f the question	I						
							Variable description	
10/2015								Π
	11. WES special question or	n Greece						
	Were you in favour of Gree Eurozone in the cours		yes [1]	no [2]				
	negotiations in June/J							

	of the varia								
1983	1984	1985	1986	1987	1988	1989	1990	1991	1992
1993	1994	1995	1996	1997	1998	1999	2000	2001	2002
2003	2004	2005	2006	2007	2008	2009	2010	2011	2012
2013	2014	2015	2016	2017	2018	2019	2020	2021	2022

Nr.	Name	Label	Survey period	Survey frequency
3.288)	sq_201510_2	Greece and the Eurozone: Greece should exit		Oct

				Variable description
.0/2015				
	11. WES special question on Greece			
	What is your position now?			
	Greece should exit the Eurozone	yes [1]	no [2]	

Time spa	n of the varia	able							
1983	1984	1985	1986	1987	1988	1989	1990	1991	1992
1905	1964	1965	1900	1907	1900	1969	1990	1991	1992
1000	4004	4005	4000	4007	4000	4000	2000	2004	2002
1993	1994	1995	1996	1997	1998	1999	2000	2001	2002
2003	2004	2005	2006	2007	2008	2009	2010	2011	2012
2013	2014	2015	2016	2017	2018	2019	2020	2021	2022

Nr.	Name	Label	Survey period	Survey frequency
3.289)	sq_201510_3	Greece and the Eurozone: IMF should provide credit	2015	Oct

										Variable description
10/2015										
	11. WES speci	al question on	Greece							
	What is your p	position now?								
	The IMF shou	ıld provide cre	dit to Greece	yes [1]	no [2]					
Time span	of the varia	ble								
1983	1984	1985	1986	1987	1988	1989	1990	1991	1992	
1993	1994	1995	1996	1997	1998	1999	2000	2001	2002	
1995	1554	1993	1990	1997	1330	1999	2000	2001	2002	

2003	2004	2005	2006	2007	2008	2009	2010	2011	2012
2013	2014	2015	2016	2017	2018	2019	2020	2021	2022

Nr.	Name	Label	Survey period	Survey frequency
3.290)	sq_201510_4		2015	Oct
		Greece and the Eurozone: economic reform programs		
Wording	of the question			

.0/2015										Variable descripti	on	
	11. WES spec	ial question on	Greece									
	What is your	position now?										
		uld engage in t n programs in C		yes [1]	no [2]							
	n of the varia	able										
4000												
1983	1984	1985	1986	1987	1988	1989	1990	1991	1992			
1983	1984	1985	1986 1996	1987 1997	1988 1998	1989 1999	1990 2000	1991 2001	1992 2002			

2013 2014 2015 2016 2017 2018 2019 2020 2021 2022										
	2013	2014	2015	2016	2017	2018	2019	2020	2021	2022

Nr.	Name	Label	Survey period	Survey frequency
3.291)	sq_201601_1	terrorism affects the world economy	2016	Jan

2016										Variable description	n
	11. WES										
	business cycle		demand show			experts see no, ess and consume					
		ssess the effec your country r		, or the potent	ial fear of atta	cks, on econom	nic sentiment	for the world			
	N	Norld economy	y	absent [1]	low [2]	moderate [3]	high [4]				
	of the varia		1986	1987	1988	1989	1990	1991	1992		
ne span 1983	of the varia	ible 1985	1986	1987	1988	1989	1990	1991	1992		
			1986	1987 1997	1988	1989 1999	1990	1991	1992 2002		
1983 1993	1984 1994	1985 1995	1996	1997	1998	1999	2000	2001	2002		
1983	1984	1985									

Nr.	•	Name	Label	Survey period	Survey frequency
3.29	92)	sq_201601_2	terrorism affects your country	2016	Jan
5.23	92)	34_201001_2		2010	Jan

/2016										Variable description	
	11. WES speci	ial question									
	business cycle		demand sho	sm are divided: ck or strong effo							
		ssess the effect your country r		, or the potenti	al fear of atta	cks, on econon	nic sentiment	for the world			
		your country		absent [1]	low [2]	moderate [3]	high [4]				
								- -			
-	n of the varia										
me spar 1983	n of the varia 1984	ible 1985	1986	1987	1988	1989	1990	1991	1992		
			1986	1987	1988	1989	1990	1991	1992		

2013	2014	2015	2016	2017	2018	2019	2020	2021	2022

Nr.	Name	Label	Survey period	Survey frequency
3.293)	sq_201604_1	exp. Immigration policies wrt high skill	2016	Apr

16										Variable descriptio	n	
	11. WES spec	cial question										
	Immigration	policies are cur	rrently debate	d in many cou	ntries							
	What do you next 5 years?		open in your c	ountry, regard	ing iimigration	policies for the	e following gro	oups in the				
	Highly-sk	killed economic	: migrants	More open [1]	No changes [2]	More restrictive [3]						
					-							
span	of the varia	able										
	n of the varia	able 1985	1986	1987	1988	1989	1990	1991	1992			
983			1986 1996	1987	1988	1989 1999	1990 2000	1991 2001	1992 2002			
983	1984	1985										
983 993	1984	1985										
983 993	1984 1994	1985 1995	1996	1997	1998	1999	2000	2001	2002			
ne span 1983 1993 2003 2013	1984 1994	1985 1995	1996	1997	1998	1999	2000	2001	2002			

3.294) sq_201604_2 exp. Immigration policies wrt low skill 2016 Apr	

04/2016										Variable descripti
	11. WES spec	ial question								
	Immigration p	policies are cur	rently debate	ed in many cou	ntries					
	What do you next 5 years?		open in your c	country, regard	ing iimigration	policies for the	e following gr	oups in the		
	Low-skil	led economic i	migrants	More open [1]	No changes [2]	More restrictive [3]				
	n of the varia	ible								
1983	1984	1985	1986	1987	1988	1989	1990	1991	1992	
1993	1994	1995	1996	1997	1998	1999	2000	2001	2002	
2003	2004	2005	2006	2007	2008	2009	2010	2011	2012	
2013	2014	2015	2016	2017	2018	2019	2020	2021	2022	

Nr.	Name	Label	Survey period	Survey frequency
3.295)	sq_201604_3	exp. Immigration policies wrt refugees	2016	Apr

/2016										Variable description	
	11. WES specia	al question									
	Immigration p	olicies are cur	rently debate	d in many cou	ntries						
	What do you e next 5 years?	expect will hap	open in your c	ountry, regard	ing iimigration	policies for the	e following gro	oups in the			
		Refugees		More open [1]	No changes [2]	More restrictive [3]					
Lange Lang											
me span	of the varia	ble									
me span 1983	of the varia 1984	ble 1985	1986	1987	1988	1989	1990	1991	1992		
			1986	1987	1988	1989	1990	1991	1992		
			1986	1987	1988	1989 1999	1990	1991 2001	1992 2002		
1983	1984	1985									
1983	1984	1985									
1983 1993	1984 1994	1985 1995	1996	1997	1998	1999	2000	2001	2002		

Nr.	Name	Label	Survey period	Survey frequency	

hat do you exp xt 5 years?	icies are curr		d in many cour ountry, regardi						
hat do you exp xt 5 years?									
xt 5 years?	pect will happ	oen in your co	ountry, regardi	ing iimigration					
					policies for th	e following gr	oups in the		
Fam	nily members	i	More open [1]	No changes [2]	More restrictive [3]				
the variabl	e								
1984	1985	1986	1987	1988	1989	1990	1991	1992	
1994	1995	1996	1997	1998	1999	2000	2001	2002	
2004	2005	2006	2007	2008	2009	2010	2011	2012	
2014	2015	2016	2017	2018	2019	2020	2021	2022	
	1984 / / / / / / / / / / / / / / / / / / /	1994 1995 2004 2005	1984 1985 1986 1994 1995 1996 1994 1995 1996 2004 2005 2006	1984 1985 1986 1987 1994 1995 1996 1997 1994 2005 2006 2007	1984 1985 1986 1987 1988 1994 1995 1996 1997 1998 2004 2005 2006 2007 2008	1984 1985 1986 1987 1988 1989 1994 1995 1996 1997 1998 1999 2004 2005 2006 2007 2008 2009	1984 1985 1986 1987 1988 1989 1990 1994 1995 1996 1997 1998 1999 2000 2004 2005 2006 2007 2008 2009 2010	1984 1985 1986 1987 1988 1989 1990 1991 1994 1995 1996 1997 1998 1999 2000 2001 2004 2005 2006 2007 2008 2009 2010 2011	1984 1985 1986 1987 1988 1989 1990 1991 1992 1994 1995 1996 1997 1998 1999 2000 2001 2002 2004 2005 2006 2007 2008 2009 2010 2012

		Nr.	Name	Label	Survey period	Survey frequency	
--	--	-----	------	-------	---------------	------------------	--

sq_201604_5 3.297) suggested immigration policies wrt high skill

2016

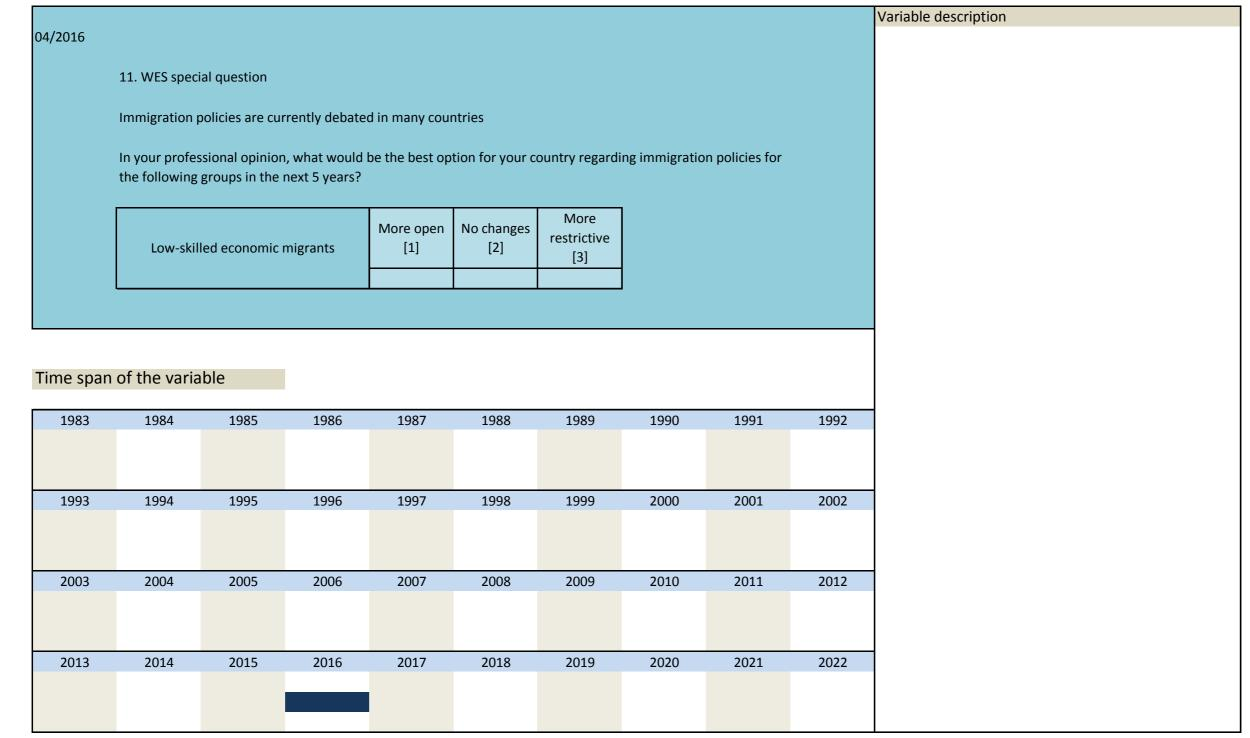
Apr

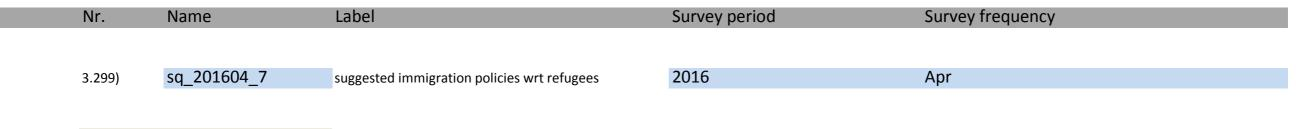
Wording of the question

4/2016										Variable description	
+/2010	11. WES spec	cial question									
	Immigration	policies are cur	rently debate	d in many cou	ntries						
		ssional opinion g groups in the i		be the best op	tion for your c	ountry regardir	ng immigratio	n policies for			
	Highly-sk	killed economic	migrants	More open [1]	No changes [2]	More restrictive [3]					
						I					
me span	n of the varia	able									
me span 1983	n of the varia	able 1985	1986	1987	1988	1989	1990	1991	1992		
			1986	1987	1988	1989	1990	1991	1992		
			1986	1987	1988	1989 1999	1990 2000	1991	1992 2002		
1983	1984	1985									
1983	1984	1985									
1983 1993	1984	1985 1995	1996	1997	1998	1999	2000	2001	2002		
1983 1993	1984	1985 1995	1996	1997	1998	1999	2000	2001	2002		
1983 1993 2003	1984 1994 2004	1985 1995 2005	1996 2006	1997 2007	1998 2008	1999 2009	2000 2010	2001 2011	2002		

Nr.	Name	Label	Survey period	Survey frequency
3.298)	sq_201604_6	suggested immigration policies wrt low skill	2016	Apr

V	V	0	d	ing	ot	t	he	qu	Jes	tio	n
---	---	---	---	-----	----	---	----	----	-----	-----	---



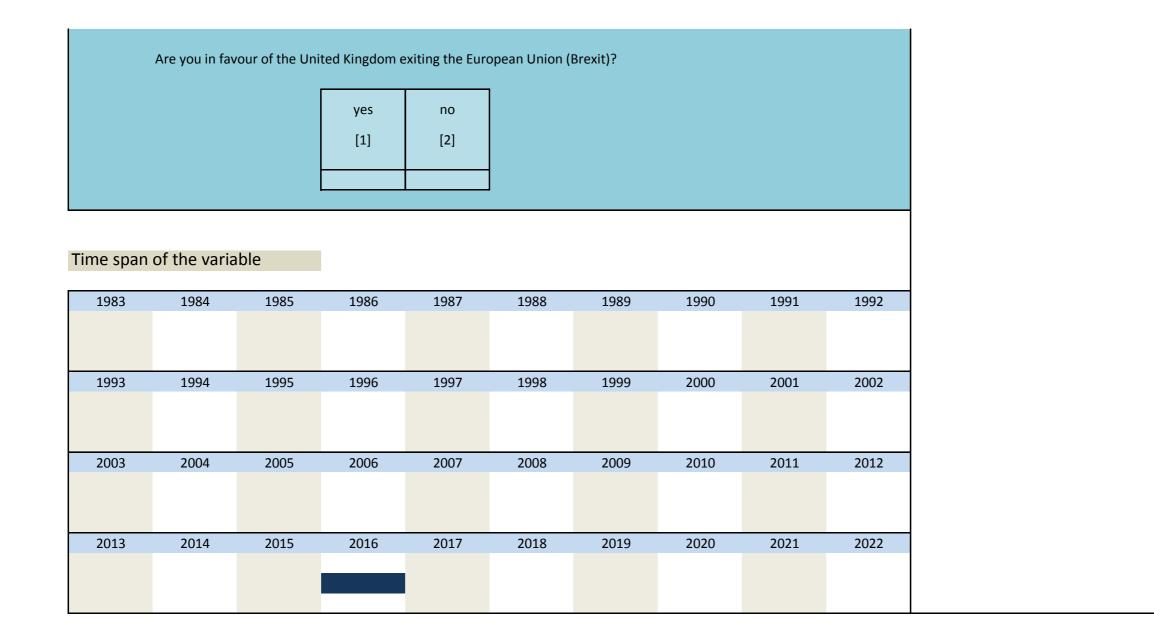


2016										Variable description	
	11. WES speci	ial question									
	Immigration p	policies are cur	rrently debate	d in many cou	ntries						
	In your profes the following			be the best op	tion for your c	ountry regardir	ng immigratio	n policies for			
		Refugees		More open [1]	No changes [2]	More restrictive [3]					
										1	
e span	of the varia	ible									
	of the varia	1985	1986	1987	1988	1989	1990	1991	1992		
			1986	1987	1988	1989	1990	1991	1992		
1983			1986	1987	1988 1998	1989 1999	1990 2000	1991	1992 2002		
1983	1984	1985									
1983 1993	1984	1985									
1983 1993	1984 1994	1985 1995	1996	1997	1998	1999	2000	2001	2002		
me span 1983 1993 2003 2013	1984 1994	1985 1995	1996	1997	1998	1999	2000	2001	2002		

Nr.	Name	Label	Survey period	Survey frequency
3.300)	sq_201604_8	suggested immigration policies wrt family members	2016	Apr
,				
Wording	f the question			
worung o	i the question			
				Variable description
04/2016				
	11. WES special question			

	F					More			
		amily member	S	More open [1]	No changes [2]	restrictive [3]			
le snan	of the varia	hle							
ie spuli									
1983	1984	1985	1986	1987	1988	1989	1990	1991	1992
1993	1994	1995	1996	1997	1998	1999	2000	2001	2002
2003	2004	2005	2006	2007	2008	2009	2010	2011	2012
2013	2014	2015	2016	2017	2018	2019	2020	2021	2022

Nr.	Name	Label	Survey period	Survey frequency
3.301)	sq_201604_9	favouring UK leaving EU (Brexit)	2016	Apr
5.501)	34_201004_5	lavouring on leaving EO (Brexit)	2010	Αμ
Wording of	of the question			
				Variable description
04/2016				
	11. WES special question			I I



Nr.	Name	Label	Survey period	Survey frequency
3.302)	sq_201607_1	public opinion ranking:	2016	Jul
		promoting economic growth		
Wording	of the question			

										Variable description	
/2016											
ease rank in order of priority (each rank can only be assigned once) [1										Ranking: 1] most important	
. = most imp	portant to 5 =	least importai	nt):							[2] [3]	
										[4]	
			promoting eco		Rank					[5] least important	
	improvin	g public goods									
		ronmental iss									
				limate change							
			inequality of in	icome/wealth							
_			_								
ime span	of the varia	able									
ime span 1983	of the varia	able 1985	1986	1987	1988	1989	1990	1991	1992		
			1986	1987	1988	1989	1990	1991	1992		
			1986	1987	1988	1989	1990	1991	1992		
			1986	1987	1988	1989	1990	1991	1992 2002		
1983	1984	1985									
1983	1984	1985									
1983	1984	1985 1995	1996		1998						
1983 1993	1984 1994	1985		1997		1999	2000	2001	2002		
1983 1993	1984 1994	1985 1995	1996	1997	1998	1999	2000	2001	2002		
1983 1993 2003	1984 1994 2004	1985 1995 2005	1996 2006	1997 2007	1998 2008	1999 2009	2000	2001 2011	2002 2012		
1983 1993	1984 1994	1985 1995	1996	1997	1998	1999	2000	2001	2002		
1983 1993 2003	1984 1994 2004	1985 1995 2005	1996 2006	1997 2007	1998 2008	1999 2009	2000	2001 2011	2002 2012		

Nr.	Name	Label	Survey period	Survey frequency
3.303)	sq_201607_2	public opinion ranking:	2016	Jul
		improving public goods		

	Variable description
07/2016	
How important are the following issues for your country, according to public opinion?	Ranking:
Please rank in order of priority (each rank can only be assigned once)	[1] most important
(1 = most important to 5 = least important):	[2]
	[3]
	[4]
Rank	[5] least important
promoting economic growth	
improving public goods (e.g. healthcare, education)	

local environmental issues (e.g. air or water quality) limiting climate change inequality of income/wealth											
me span	of the varia	ble									
1983	1984	1985	1986	1987	1988	1989	1990	1991	1992		
1993	1994	1995	1996	1997	1998	1999	2000	2001	2002		
2003	2004	2005	2006	2007	2008	2009	2010	2011	2012		
2013	2014	2015	2016	2017	2018	2019	2020	2021	2022		

Nr.	Name	Label	Survey period	Survey frequency
3.304)	sq_201607_3	public opinion ranking:	2016	Jul
		local environmental issues		

	Variable description
07/2016	
How important are the following issues for your country, according to public opinion?	Ranking:
Please rank in order of priority (each rank can only be assigned once)	[1] most important
1 = most important to 5 = least important):	[2]
	[3]
	[4]
Rank	[5] least important
promoting economic growth	
improving public goods (e.g. healthcare, education)	
local environmental issues (e.g. air or water quality)	
limiting climate change	
inequality of income/wealth	

983	1984	1985	1986	1987	1988	1989	1990	1991	1992	
1993	1994	1995	1996	1997	1998	1999	2000	2001	2002	
2003	2004	2005	2006	2007	2008	2009	2010	2011	2012	
2013	2014	2015	2016	2017	2018	2019	2020	2021	2022	

Nr.	Name	Label	Survey period	Survey frequency
3.305)	sq_201607_4	public opinion ranking:	2016	Jul
		limiting climate change		
Wording o	of the question			
		Variable description		
07/2016				
How importa	ant are the following issues fo	or your country, according to public opinion?		Ranking:
Please rank in	n order of priority (each rank	can only be assigned once)		[1] most important
(1 = most im	portant to 5 = least importar	nt):		[2]
				[3]
				[4]
		Rank		[5] least important
	I	promoting economic growth		
	improving public goods	(e.g. healthcare, education)		
	local environmental issu	ues (e.g. air or water quality)		
		limiting climate change		
		inequality of income/wealth		

e span	of the varia	ble								
1983	1984	1985	1986	1987	1988	1989	1990	1991	1992	
1993	1994	1995	1996	1997	1998	1999	2000	2001	2002	
2003	2004	2005	2006	2007	2008	2009	2010	2011	2012	
2013	2014	2015	2016	2017	2018	2019	2020	2021	2022	

Nr.	Name	Label	Survey period	Survey frequency
3.306	sq_201607_5	public opinion ranking:	2016	Jul
		inequality of income/wealth		

	Variable description
07/2016	
How important are the following issues for your country, according to public opinion?	Ranking:
Please rank in order of priority (each rank can only be assigned once)	[1] most important
(1 = most important to 5 = least important):	[2]
	[3]
	[4]
Rank	[5] least important
promoting economic growth	
improving public goods (e.g. healthcare, education)	
local environmental issues (e.g. air or water quality)	
limiting climate change	
inequality of income/wealth	

Time spar	n of the varia	able								
1983	1984	1985	1986	1987	1988	1989	1990	1991	1992	
1993	1994	1995	1996	1997	1998	1999	2000	2001	2002	
2003	2004	2005	2006	2007	2008	2009	2010	2011	2012	
2013	2014	2015	2016	2017	2018	2019	2020	2021	2022	
Nr.	Name		Label				Survey per	riod		Survey frequency
3.307)	sq_201607	′_6	investment d interest rates	ecision ranking	; :		2016			Jul
Wording	of the questi	on	1							
07/2016										Variable description
Think of som How importa	neone in your co ant are the follo portant to 5 = l		Ranking: [1] most important [2] [3] [4] [5] least important							
		polit		nd institutions climate policy limate change						

me span o	of the varia	ble							
1983	1984	1985	1986	1987	1988	1989	1990	1991	1992
1993	1994	1995	1996	1997	1998	1999	2000	2001	2002
2003	2004	2005	2006	2007	2008	2009	2010	2011	2012
2013	2014	2015	2016	2017	2018	2019	2020	2021	2022

Nr.	Name	Label	Survey period	Survey frequency
3.308)	sq_201607_7	investment decision ranking:	2016	Jul
		political stability and institutions		

7/2016										Variable description	
)7/2016											
hink of som	neone in your co	ountry conside	ring longlastin	g capital inve	stment (e.g. fa	ctories, infrast	ructure).			Ranking:	
low importa	ant are the follo	wing factors t	o the investme	ent decision?(each rank can	only be assigne	ed once)			[1] most important	
1 = most im	portant to 5 = l	east importar	nt):							[2]	
										[3]	
										[4]	
					Rank	//				[5] least important	
		nolit		interest rates		<u>//</u>					
		point	ical stability ar	ia institutions	>						
			future	climate nolicy		T,					
				climate policy							
			impacts of cl	limate change							
			impacts of cl								
			impacts of cl	limate change							
			impacts of cl	limate change							
			impacts of cl	limate change							
	- C al-		impacts of cl	limate change							
ïme span	n of the varia	ble	impacts of cl	limate change							
ime span	n of the varia	ble 1985	impacts of cl	limate change		1989	1990	1991	1992		

1000	1001	1000	1900	1007	1900	1909	1000	1991	1002
1993	1994	1995	1996	1997	1998	1999	2000	2001	2002
2003	2004	2005	2006	2007	2008	2009	2010	2011	2012
2013	2014	2015	2016	2017	2018	2019	2020	2021	2022

Nr.	Name	Label	Survey period	Survey frequency
3.309)	sq_201607_8	investment decision ranking:	2016	Jul
		future climate policy		

	Variable description
07/2016	
Thisk of company in your country considering longlasting conital investment (a.g. factoring informative)	Depleiner
Think of someone in your country considering longlasting capital investment (e.g. factories, infrastructure).	Ranking:
How important are the following factors to the investment decision?(each rank can only be assigned once)	[1] most important
(1 = most important to 5 = least important):	[2]
	[3]
	[4]
Rank	[5] least important
interest rates	
political stability and institutions	
future climate policy	
impacts of climate change	
changes in global trade	
	-
Time span of the variable	

1983	1984	1985	1986	1987	1988	1989	1990	1991	1992
1993	1994	1995	1996	1997	1998	1999	2000	2001	2002
2003	2004	2005	2006	2007	2008	2009	2010	2011	2012
2013	2014	2015	2016	2017	2018	2019	2020	2021	2022

Nr.	Name	Label	Survey period	Survey frequency
3.310)	sq_201607_9	investment decision ranking:	2016	Jul
		impacts of climate change		

	political stability futu impacts o	ment decision?(e interest rates	Rank					Ranking: [1] most important [2] [3] [4] [5] least important
	futu impacts o	interest rates and institutions re climate policy f climate change						
he variable	1985 1986	1987	1988	1989	1990	1991	1992	
1994 1	1995 1996	1997	1998	1999	2000	2001	2002	
2004 2	2005 2006	2007	2008	2009	2010	2011	2012	
2014 2	2015 2016	2017	2018	2019	2020	2021	2022	
-	1984 : 1994 : 2004 : 2004 :	1984 1985 1986 1994 1995 1996 2004 2005 2006	1984 1985 1986 1987 1994 1995 1996 1997 2004 2005 2006 2007	1984 1985 1986 1987 1988 1994 1995 1996 1997 1998 2004 2005 2006 2007 2008	1984 1985 1986 1987 1988 1989 1994 1995 1996 1997 1998 1999 2004 2005 2006 2007 2008 2009	1984 1985 1986 1987 1988 1989 1990 1994 1995 1996 1997 1998 1999 2000 2004 2005 2006 2007 2008 2009 2010	1984 1985 1986 1987 1988 1989 1990 1991 1994 1995 1996 1997 1998 1999 2000 2001 2004 2005 2006 2007 2008 2009 2010 2011	1984 1985 1986 1987 1988 1989 1990 1991 1992 1994 1995 1996 1997 1998 1999 2000 2001 2002 2004 2005 2006 2007 2008 2009 2010 2011 2012

Nr.	Name	Label		Survey period	ł	Survey frequency
3.311)	sq_201607_10	investment decision ranking: changes in global trade		2016		Jul
Wording	of the question					
How import		dering longlasting capital investr s to the investment decision?(ea a nt): Finterest rates		Variable description Ranking: [1] most important [2] [3] [4] [5] least important		
	pc					
Time spa	n of the variable					
1983	1984 1985	1986 1987	1988 1989	1990	1991 1992	

1993	1994	1995	1996	1997	1998	1999	2000	2001	2002
2003	2004	2005	2006	2007	2008	2009	2010	2011	2012
2013	2014	2015	2016	2017	2018	2019	2020	2021	2022

Nr.	Name	Label	Survey period	Survey frequency	
3.312)	sq_201607_11	expected year of emission reductions	2016	Jul	

										Variable description
07/2016										
Vhen do you	expect your co	ountry's climat	te policies to re	esult in signific	ant emission r	eductions?				
	(please state									
ime span	of the varia	ble								
1983	1984	1985	1986	1987	1988	1989	1990	1991	1992	
1000	1001	1905	1,000	1007	1,00	1909	1000	1,5,1	1992	
1993	1994	1995	1996	1997	1998	1999	2000	2001	2002	
2003	2004	2005	2006	2007	2008	2009	2010	2011	2012	
2013	2014	2015	2016	2017	2018	2019	2020	2021	2022	

Nr.	Name	Label	Survey period	Survey frequency
3.313)	sq_201607_12	affected by Brexit this year	2016	Jul
,				

										Variable description
07/2016										
Will your cour	ntry be affecte	ed by Britain's o	exit from the E	uropean Unio	n ("Brexit")?					Question was only posed online
	This year									
		[0] negatively	,	[50] unaffecte	d	[100] positively			
Time span	of the varia	able								
1983	1984	1985	1986	1987	1988	1989	1990	1991	1992	
1993	1994	1995	1996	1997	1998	1999	2000	2001	2002	
2003	2004	2005	2006	2007	2008	2009	2010	2011	2012	
2013	2014	2015	2016	2017	2018	2019	2020	2021	2022	

Nr Namo	Labol	Survey period	Survey frequency	
Nr. Name	Label	Survey period	Survey nequency	

3.314) sq_201607_12_clicks clicks - affected by Brexit this year 2016 Jul	
---	--

1983	1984	1985	1986	1987	1988	1989	1990	1991	1992	Variable description
										only online
1993	1994	1995	1996	1997	1998	1999	2000	2001	2002	
2003	2004	2005	2006	2007	2008	2009	2010	2011	2012	
2013	2014	2015	2016	2017	2018	2019	2020	2021	2022	

Nr.	Name	Label	Survey period	Survey frequency
3.315)	sq_201607_13	affected by Brexit next 3 to 5 years	2016	Jul

Wording of the question	
-------------------------	--

07/2016			Variable description							
Will your cou	intry be affecte	ed by Britain's e	Question was only posed online							
	In the next 3 to 5 years									
		[0] negatively			[50] unaffected	b	[1	.00] positively		
Time span	of the varia	able								
1983	1984	1985	1986	1987	1988	1989	1990	1991	1992	

2003	2004	2005	2006	2007	2008	2009	2010	2011	2012
2013	2014	2015	2016	2017	2018	2019	2020	2021	2022

Nr.	Name			Label				iod		Survey frequency
3.316)	sq_201607	_13_clicks		clicks - affected by Brexit next						Jul
				3 to 5 years						
Time span	of the varia	ble								
1000	1001	4005	4000	4007	4000	4000	4000	1001	4000	
1983	1984	1985	1986	1987	1988	1989	1990	1991	1992	Variable description
										only online
1993	1994	1995	1996	1997	1998	1999	2000	2001	2002	
2003	2004	2005	2006	2007	2008	2009	2010	2011	2012	
										4
2013	2014	2015	2016	2017	2018	2019	2020	2021	2022	