

List of variables

Ifo Architects Survey

Data: Q1/2002-Q4/2015

As of July 2016

Contents Description of variables Page 1 Page 2-15

LMU-ifo Economics & Business Data Center (EBDC)

Poschingerstr. 5 81679 Munich





List of variables - Ifo Architects Survey

1. Identification variables

Nr.	Name	Label	German description
1.1)	year	year	Jahr
1.2)	quarter	quarter	Quartal
1.3)	idnum	idnum	Identifikationsnummer
1.4)	fedstaifo	federal state (ifo-code)	Bundesland (ifo-Kodierung)

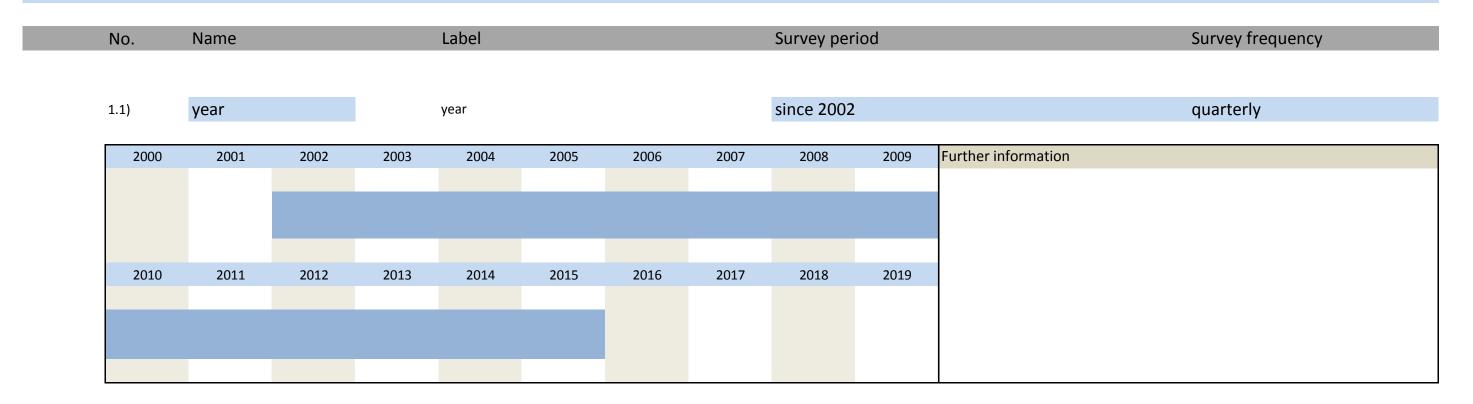
2. Standard questions

2.1)	contr	contracts concluded during last quarter	Vertragsabschlüsse im vergangenen Quartal
2.2)	nb_12fam_c	new buildings: single- and double-family houses (costs in T€)	Neubauten: 1- und 2-Familiengebäude (Kosten in T€)
2.3)	nb_multfam_c	new buildings: multi-family houses (costs in T€)	Neubauten: Mehrfamiliengebäude (Kosten in T€)
2.4)	nb_ind_c	new buildings: industrial buildings (costs in T€)	Neubauten: Wirtschaftsbauten (Kosten in T€)
2.5)	nb_pub_c	new buildings: public buildings (costs in T€)	Neubauten: Öffentliche Hochbauten(Kosten in T€)
2.6)	nb_tot_c	new buildings: in total (costs in T€)	Neubauten: insgesamt (Kosten in T€)
2.7)	nb_12fam_gc	new buildings: single- and double-family houses (gross cubature in CBM)	Neubauten: 1- und 2-Familiengebäude (BRI in qm)
2.8)	nb_multfam_gc	new buildings: multi-family houses (gross cubature in CBM)	Neubauten: Mehrfamiliengebäude (BRI in qm)
2.9)	nb_ind_gc	new buildings: industrial buildings (gross cubature in CBM)	Neubauten: Wirtschaftsbauten (BRI in qm)
2.10)	nb_pub_gc	new buildings: public buildings (gross cubature in CBM)	Neubauten: Öffentliche Hochbauten (BRI in qm)
2.11)	nb_tot_gc	new buildings: in total (gross cubature in CBM)	Neubauten: insgesamt (BRI in qm)
2.12)	alt_12fam_c	alterations: single- and double-family houses (costs in T€)	Umbauten: 1- und 2-Familiengebäude (Kosten in T€)
2.13)	alt_multfam_c	alterations: multi-family houses (costs in T€)	Umbauten: Mehrfamiliengebäude (Kosten in T€)
2.14)	alt_ind_c	alterations: industrial buildings (costs in T€)	Umbauten: Wirtschaftsbauten (Kosten in T€)
2.15)	alt_pub_c	alterations: public buildings (costs in T€)	Umbauten: Öffentliche Hochbauten(Kosten in T€)
2.16)	alt_tot_c	alterations: in total (costs in T€)	Umbauten: insgesamt (Kosten in T€)
2.17)	csit_contr	current situation: construction contracts	Derzeitige Auftragssituation
2.18)	fsit_contr	future situation: construction contracts (next 6 months)	Voraussichtliche Auftragssituation
2.19)	bookord	booked orders (in months)	Auftragsbestand in Monaten

3.1)	empl	current number of employees	Derzeitige Anzahl an Beschäftigten
3.2)	tecstaff	current number of technical employees	Derzeitige Anzahl an technischen Mitarbeitern
3.3)	comstaff	current number of commercial employees	Derzeitige Anzahl an kaufmännischen Mitarbeitern
3.4)	othstaff	current number of other employees	Derzeitige Anzahl an sonstigen Mitarbeitern
3.5)	pttime	current number of part-time employments	Derzeitige Anzahl an Teilzeitkräften
3.6)	rev	revenue from professional fees (last year)	Honorarumsatz im vergangenen Jahr
3.7)	firmstrc	structure of the firm	Bürostruktur



1. Identification variables



No.	Name			Label				Survey per	iod		Survey frequency
1.2)	quarter			quarter				since 2002			quarterly
2000	2001	2002	2003	2004	2005	2006	2007	2008	2009	Further information	
2010	2011	2012	2013	2014	2015	2016	2017	2018	2019		


No.	Name			Label				Survey per	iod		Survey frequency
1.3)	idnum			idnum				since 2002			quarterly
2000	2001	2002	2003	2004	2005	2006	2007	2008	2009	Further information	

2010 2011 2012 2013 2014 2015 2016 2017 2018 2019	2010 2011 2012 2013 2014 2015 2016 2017 2018 2019												
2010 2011 2012 2013 2014 2015 2016 2017 2018 2019	2010 2011 2012 2013 2014 2015 2016 2017 2018 2019 Image: Comparison of the compari												
2010 2012 2013 2014 2015 2016 2017 2018 2019 1 <	2010 2012 2013 2014 2015 2016 2017 2018 2019 1 <												
		2010	2011	2012	2013	2014	2015	2016	2017	2018	2019		

No.	Name			Label				Survey per	iod		Survey frequency
1.4)	fedstaifo			federal state	(ifo-code)			since 2002			quarterly
2000	2001	2002	2003	2004	2005	2006	2007	2008	2009	Further information	
										1 "[01] Berlin"	9 "[09] Baden-Wuerttemberg"
2010	2011	2012	2013	2014	2015	2016	2017	2018	2019	2 "[02] Schleswig-Holstein"	10 "[10] Bavaria"
										3 "[03] Hamburg"	11 "[11] Saarland"
										4 "[04] Bremen"	12 "[12] Mecklenburg-Western Pomerania
										5 "[05] Lower Saxony"	13 "[13] Brandenburg"
										6 "[06] Nordrhine-Westphalia"	14 "[14] Saxony-Anhalt"
										7 "[07] Rhineland-Palatinate"	15 "[15] Saxony"
										8 "[08] Hesse"	16 "[16] Thueringia"



2. Standard questions



No. Nam	ne	Label	Survey period	Survey frequency
2.2) nb_	_	new buildings: single- and double-family houses (costs in T€)	since 2002	quarterly



	vious quarter I		cluded - writte	en or oral - cor	tracts for								
	cordance with												
(Please don't	take contracts	into account	that only refer	to the service	phases (5) - (9	9)!)							
		yes											
		no											
If yos: those y	were following	huildings											
	wiothout foreig												
		j											
- New buildi	w buildings/reconstruction, extension buildings												
	Costs of buildings in 1000												
						UR							
	- residential k	ouildings: sing	le- and double	-family houses		(costs	s in 1000€)						
T :	af												
Time span	of variable												
2000	2001	2002	2003	2004	2005	2006	2007	2008	2009				
2010	2011	2012	2013	2014	2015	2016	2017	2018	2019				



No.	Name	Label	Survey period	Survey frequency
2.3)	nb_multfam_c	new buildings: multi-family houses	since 2002	quarterly
		(costs in T€)		

1. In the prev	vious quarter I/	we have conc	luded - writte	n or oral - cor	tracts for				
	cordance with								
(Please don't	take contracts	into account t	that only refer	to the service	phases (5) - (9	Ə)!)			
		l							
		yes							
		no							
		no							
lf ves: those v	were following	buildings:							
	wiothout foreig								
- New buildi	ngs/reconstruc	tion, extensio	n buildings						
						dings in 1000			
						UR			
	- residential k	ouildings: mult	i-family house	S		(costs in 1	000€)		
Timo coon	ofvariable								
nine span	of variable								
2000	2001	2002	2003	2004	2005	2006	2007	2008	2009
2010	2011	2012	2013	2014	2015	2016	2017	2018	2019

Ν	No.	Name	Label	Survey period	Survey frequency
2.	.4)	nb_ind_c	new buildings: industrial buildings	since 2002	quarterly
			(costs in T€)		

1. In the prev	ious quarter I/	we have conc	luded - writte	en or oral - con	tracts for				
services in ac	cordance with	§33 HOAI:							
(Please don't	take contracts	into account t	hat only refer	to the service	phases (5) - (9	9)!)			
		yes							
		no							
If yes: those w	vere following	huildings							
	viothout foreig								
(1 10050 11010.1	wornour joreig	in Sunanigs.)							
- New buildin	ngs/reconstruc	tion, extensio	n buildings						
					Costs of buil	dings in 1000			
					EL	UR			
	- non-residen	tial buildings:	industrial buil	dings		(co	osts in 1000€)		
T :	of wariable.								
nme span	of variable								
2000	2001	2002	2003	2004	2005	2006	2007	2008	2009
2010	2011	2012	2013	2014	2015	2016	2017	2018	2019



No.	Name			Label				Survey per	iod	Survey frequency
2.5)	nb_pub_c			new building: (costs in T€)	s: public buildi	ngs		since 2002	2	quarterly
Wording	of question									
										Further information
. In the pre	evious quarter I/	we have conc	luded - writte	n or oral - cor	ntracts for					
services in a	accordance with	§33 HOAI:								
Please don	't take contracts	into account t	hat only refer	to the service	phases (5) - (9	9)!)				
		yes								
		no								
vos: those	e were following	huildings								
	e:wiothout foreig									
New build	lings /reconstruc	tion, extensior	n buildings							
					Costs of buil	dings in 1000				
						JR				
	- non-residen	tial buildings:	public building	gs		(costs	; in 1000€)			
Time spa	n of variable									
2000	2001	2002	2003	2004	2005	2006	2007	2008	2009	
2010	2011	2012	2013	2014	2015	2016	2017	2018	2019	

No.	Name	Label	Survey period	Survey frequency
2.6)	nb_tot_c	new buildings: in total	since 2002	quarterly
		(costs in T€)		

1. In the prev	ious quarter I/	we have conc	luded - writte	n or oral - con	tracts for								
services in ac	cordance with	§33 HOAI:											
(Please don't	take contracts	into account t	hat only refer	to the service	phases (5) - (9))!)							
		yes											
		no											
If yes: those v	vere following	buildings:											
	viothout foreig												
- New buildir	ngs/reconstruc	tion, extension	n buildings										
			dings in 1000 JR										
	- total			(costs in 1000#	5)								
				(00010 11 2000)	-)								
Time span	of variable												
			-										
2000	2001	2002	2003	2004	2005	2006	2007	2008	2009				
2010	2011	2012	2013	2014	2015	2016	2017	2018	2019				
2010	2011	2012	2013	2011	2015	2010	2017	2010	2013				



No.	Name	Label	Survey period	Survey frequency
2.7)	nb_12fam_gc	new buildings: single- and double-family houses (costs in T€)	since 2002	quarterly

1. In the prev	vious quarter I/	we have conc	cluded - writte	n or oral - cor	ntracts for				
	cordance with								
(Please don't	take contracts	into account t	that only refer	to the service	phases (5) - (9	9)!)			
		yes							
		no							
		110							
If yes: those \	were following	buildings:							
	wiothout foreig								
- New buildi	ngs/reconstruc	tion, extensio	n buildings						
						ure (CBM) in n³			
	racidantial k		la and doubla	family house		(CBM	$1 \text{ in } m^3$		
		Juliulings. singi		-ranning nouses		(CDIV			
Time span	of variable								
-									
2000	2001	2002	2003	2004	2005	2006	2007	2008	2009
2010	2011	2012	2013	2014	2015	2016	2017	2018	2019
2010	2011	2012	2015	2014	2015	2010	2017	2018	2019

No).	Name	Label	Survey period	Survey frequency
2.8))	nb_multfam_gc	new buildings: multi-family houses	since 2002	quarterly
			(costs in T€)		

	ious quarter I/		luded - writte	n or oral - con	tracts for				
	cordance with								
(Please don't	take contracts	into account t	that only refer	to the service	phases (5) - (9	9)!)			
		yes							
		yes							
		no							
	vere following								
(Please note:	wiothout foreig	n buildings!)							
- New buildir	ngs/reconstruc	tion, extensio	n huildings						
new bundin	150 /10001131140		in bundings						
					Gross cubat	ure (CBM) in			
					n	n³			
	- residential b	uildings: mult	i-family house	S		(CBM in m	1 ³)		
Time snan	of variable								
Three Span									
2000	2001	2002	2003	2004	2005	2006	2007	2008	2009
2010	2011	2012	2013	2014	2015	2016	2017	2018	2019
2010	2011	2012	2015	2011	2013	2010	2017	2010	2015



No.	Name			Label				Survey per	iod	Survey frequency	
2.9)	nb_ind_gc	2		new building: (costs in T€)	s: industrial bu	ildings		since 2002		quarterly	
Wordin	g of question										
										Further information	
1. In the p	revious quarter l	/we have cond	cluded - writte	n or oral - cor	ntracts for						
	accordance with										
(Please do	on't take contracts	s into account	that only refer	to the service	e phases (5) - (9	9)!)					
		1									
		yes									
		no									
		4									
If yes: tho	se were following	gbuildings:									
(Please no	te:wiothout forei	gn buildings!)									
- New bui	ldings/reconstrue	ction, extensio	n buildings								
						ure (CBM) in					
						n³					
	- non-resider	ntial buildings:	industrial buil	dings		(C	BM in m³)				
Time sp	an of variable	9									
2000	2001	2002	2003	2004	2005	2006	2007	2008	2009		
2010	2011	2012	2013	2014	2015	2016	2017	2018	2019		

٩	No.	Name	Label	Survey period	Survey frequency
2	10)	nb_pub_gc	new buildings: public buildings	since 2002	quarterly
			(costs in T€)		

1. In the previ	ious quarter I/	we have conc	luded - writte	n or oral - con	tracts for				
services in ac	cordance with	§33 HOAI:							
(Please don't i	take contracts	into account t	hat only refer	to the service	phases (5) - (9	9)!)			
		yes							
		20							
		no							
If ves: those w	vere following	buildings:							
	viothout foreig								
- New buildin	igs /reconstruc	tion, extensior	n buildings						
						ure (CBM) in			
						1 ³	: 3)		
	- non-residen	tial buildings:	public building	gs		(CBM	in m°)		
Time span	of variable								
2000	2001	2002	2003	2004	2005	2006	2007	2008	2009
2010	2011	2012	2013	2014	2015	2016	2017	2018	2019



No.	Name			Label				Survey per	iod	Survey frequency
2.11)	nb_tot_gc			new buildings	s: in total	2	quarterly			
				(costs in T€)						
Wording o	of question									
										Further information
l. In the prev	/ious quarter I/	we have conc	luded - writte	en or oral - con	ntracts for					
	cordance with									
Please don't	take contracts	into account t	hat only refer	to the service	phases (5) - (9	9)!)				
		yes								
		20								
		no								
yes: those v	were following	buildings:								
Please note:	wiothout foreig	gn buildings!)								
New buildiı	ngs /reconstruc	tion, extensior	n buildings							
		Gross cubatu m								
	- total			(CBM in m³)						
				. ,						
	C • 11									
lime span	of variable									
2000	2001	2002	2003	2004	2005	2006	2007	2008	2009	
2010	2011	2012	2013	2014	2015	2016	2017	2018	2019	

No.	Name	Label	Survey period	Survey frequency
2.12)	alt_12fam_c	alterations: single- and double-family houses	since 2002	quarterly
		(costs in T€)		

	/ious quarter I/		luded - writte	n or oral - con	tracts for				
	cordance with								
(Please don't	take contracts	into account t	hat only refer:	to the service	phases (5) - (9	9)!)			
		yes							
		no							
	were following wiothout foreig								
		sunungs:)							
- Planning ar	nd construction	in existing bui	ildings/ refurb	ishments, moo	dernisations, re	estorations			
						building in 1000 Euro			
	- residential b	uildings: singl	e- and double	-family houses		(costs	s in 1000€)		
				·		·			
Time span	of variable								
2000	2001	2002	2003	2004	2005	2006	2007	2008	2009
2010	2011	2012	2012	2014	2015	2016	2017	2010	2010
2010	2011	2012	2013	2014	2015	2016	2017	2018	2019



No.	Name	Label	Survey period	Survey frequency
2.13)	alt_multfam_c	alterations: multi-family houses	since 2002	quarterly
		(costs in T€)		

I. In the previ	ous quarter I/	we have conc	luded - writte	n or oral - con	tracts for				
	cordance with								
Please don't t	take contracts	into account t	hat only refer	to the service	phases (5) - (9	Ə)!)			
f		l							
		yes							
		no							
Ê		no							
f yes: those w	vere following	buildings:							
		gn buildings!)							
Planning and	d construction	in existing bui	ildings/ refurb	ishments, moo	dernisations, re	estorations			
						f building			
			: f:	_		in 1000 Euro	0000)		
	- residential c	oulidings: mult	i-tamily house	S		(costs in 1	000€)		
Time span	of variable								
2000	2001	2002	2003	2004	2005	2006	2007	2008	2009
								_	
2010	2011	2012	2013	2014	2015	2016	2017	2018	2019

No.	Name	Label	Survey period	Survey frequency
2.14)	alt_ind_c	alterations: industrial buildings (costs in T€)	since 2002	quarterly
		(costs in T€)		

	ious quarter I/		luded - writte	n or oral - cor	tracts for				
	cordance with								
(Please don't	take contracts	into account t	hat only refer	to the service	phases (5) - (9)!)			
		yes							
		yes							
		no							
	vere following								
(Please note:	wiothout foreig	n buildings!)							
- Planning an	d construction	in existing hui	ildings/ refurbi	ishments, mo	dernisations re	estorations			
					Costs of	building			
					operations i	n 1000 Euro			
	- non-residen	tial buildings:	industrial build	dings		(co	osts in 1000€)		
Time snan	of variable								
inite span									
2000	2001	2002	2003	2004	2005	2006	2007	2008	2009
2010	2011	2012	2013	2014	2015	2016	2017	2018	2019
2010	2011	2012	2013	2011	2013	2010	2017	2010	2013



1.10 alt_pub_c guarterly quarterly determine on pressure building: guarterly		Name			Label				Survey per	iod		Survey frequency
1. In the previous guarter I/We have concluded - written or oral - contracts for services in accordance with \$33 HOAR: (Please don't take contracts into account that only refer to the service phases (5) - (9)!) <pre></pre>	2.15)	alt_pub_c				ublic buildings			since 2002			quarterly
1. In the previous quarter I/we have concluded - written or oral - contracts for services in accordance with \$33 HOAI: (Please don't take contracts into account that only refer to the service phases (5) - (9)!)	Wording	of question										
<pre>services in accordance with \$33 HOA!: (Please don't take contracts into account that only refer to the service phases (5) - (9)!) if yes: those were following buildings: (Please note:without foreign buildings): - Planning and construction in existing buildings/ refurbishments, modernisations, restorations - Planning and construction in existing buildings: - non-residential buildings: public buildings</pre>											Further information	
(Please don't take contracts into account that only refer to the service phases (5) - (9)!) (Please don't take contracts into account that only refer to the service phases (5) - (9)!) (If yes: those were following buildings: (Please not: wirthout foreign buildings!) - Planning and construction in existing buildings! refurbishments, modernisations, restorators - costs of building - non-residential buildings: public buildings				uded - writter	n or oral - con	ntracts for						
<pre> ves ves</pre>												
If yes: those were following buildings: (Please note::wiothout foreign buildings/) - Planning and construction in existing buildings/ refurbishments, modernisations, restorations - rom-residential buildings: public buildings	(Please doi	n't take contracts in	to account th	nat only refer	to the service	phases (5) - (9	9)!)					
If yes: those were following buildings: (Please note::wiothout foreign buildings/) - Planning and construction in existing buildings/ refurbishments, modernisations, restorations - rom-residential buildings: public buildings												
If yes: those were following buildings: (Please note::wiothout foreign buildings/) - Planning and construction in existing buildings/ refurbishments, modernisations, restorations - rom-residential buildings: public buildings		ve	25									
If yes: those were following buildings: (Please note: wiothout foreign buildings()) - Planning and construction in existing buildings/ refurbishments, modernisations, restorations - non-residential buildings: public buildings - non-residential buildings: public buildings 2000 2001 2002 2003 2004 2005 2006 2007 2008 2009 2000 2001 0002 2003 2004 0005 2006 2007 2008 2009												
(Please note: wiothout foreign buildings!) - Planning and construction in existing buildings/ refurbishments, modernisations, restorations - costs of building operations in 1000 Euro - non-residential buildings: public buildings		nc	D									
(Please note: wiothout foreign buildings!) - Planning and construction in existing buildings/ refurbishments, modernisations, restorations - costs of building operations in 1000 Euro - non-residential buildings: public buildings												
- Planning and construction in existing buildings/ refurbishments, modernisations, restorations Costs of building operations in 1000 Euro - non-residential buildings: public buildings	If yes: thos	e were following bu	uildings:									
Costs of building operations in 1000 Euro - non-residential buildings: public buildings	(Please not	te:wiothout foreign	buildings!)									
Costs of building operations in 1000 Euro - non-residential buildings: public buildings												
Costs of building operations in 1000 Euro - non-residential buildings: public buildings	- Planning	and construction in	ovisting built	dings / rofurbi	shmonts mo	dornisations re	storations					
operations in 1000 Euro - non-residential buildings: public buildings (costs in 1000€) Time span of variable 2000 2001 2002 2003 2004 2005 2006 2007 2008 2009 A DA	- rianning				siments, mot	uernisations,re						
operations in 1000 Euro - non-residential buildings: public buildings (costs in 1000€) Time span of variable 2000 2001 2002 2003 2004 2005 2006 2007 2008 2009 A DA												
Time span of variable 2000 2001 2002 2003 2004 2005 2006 2007 2008 2009 Image: Im						Costs of	building					
2000 2001 2002 2003 2004 2005 2006 2007 2008 2009 1 1 1 1 1 1 1 1 1 1 1 1 1 1 1 1 1 1 1 1 1 1 1 1 1 1 1												
2000 2001 2002 2003 2004 2005 2006 2007 2008 2009 1 1 1 1 1 1 1 1 1 1 1 1 1 1 1 1 1 1 1 1 1 1 1 1 1 1 1		- non-residentia	al buildings: p	oublic building	S	operations	in 1000 Euro	s in 1000€)				
2000 2001 2002 2003 2004 2005 2006 2007 2008 2009 1 1 1 1 1 1 1 1 1 1 1 1 1 1 1 1 1 1 1 1 1 1 1 1 1 1 1		- non-residentia	al buildings: p	oublic building	S	operations	in 1000 Euro	s in 1000€)				
			al buildings: p	oublic building	S	operations	in 1000 Euro	s in 1000€)				
	Time spa		al buildings: p	oublic building	S	operations	in 1000 Euro	ain 1000€)				
2010 2011 2012 2013 2014 2015 2016 2017 2018 2019 2010 2011 2012 2013 2014 2015 2016 2017 2018 2019		an of variable				operations	in 1000 Euro (costs		2008	2009		
2010 2011 2012 2013 2014 2015 2016 2017 2018 2019		an of variable				operations	in 1000 Euro (costs		2008	2009		
2010201120122013201420152016201720182019		an of variable				operations	in 1000 Euro (costs		2008	2009		
2010 2011 2012 2013 2014 2015 2016 2017 2018 2019		an of variable				operations	in 1000 Euro (costs		2008	2009		
	2000	an of variable 2001	2002	2003	2004	operations 2005	in 1000 Euro (costs 2006	2007				
	2000	an of variable 2001	2002	2003	2004	operations 2005	in 1000 Euro (costs 2006	2007				
	2000	an of variable 2001	2002	2003	2004	operations 2005	in 1000 Euro (costs 2006	2007				
	2000	an of variable 2001	2002	2003	2004	operations 2005	in 1000 Euro (costs 2006	2007				

No.	Name	Label	Survey period	Survey frequency
2.16)	alt_tot_c	alterations: in total	since 2002	quarterly
		(costs in T€)		

1. In the previ	ous quarter I/	we have conc	luded - writte	n or oral - con	tracts for				
services in acc	ordance with	§33 HOAI:							
(Please don't t	ake contracts	into account t	hat only refer	to the service	phases (5) - (9	9)!)			
I									
I		yes							
		no							
l									
If yes: those w	vere following	buildings:							
(Please note:v	viothout foreig	n buildings!)							
- Planning and	d construction	in existing bui	ldings/ refurb	ishments, moo	lernisations, re	estorations			
		Costs of	huilding						
		Costs of operations in							
	- total			(costs in 1000€	E)				
Time span	of variable								
2000	2001	2002	2002	2004	2005	2000	2007	2000	2000
2000	2001	2002	2003	2004	2005	2006	2007	2008	2009
2010	2011	2012	2013	2014	2015	2016	2017	2018	2019



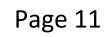
	Name			Label				Survey per	iod		Survey frequency
2.17)	csit_contr			current situati	on: construct	ion contracts		since 2002	2		quarterly
Wording	of question										
2			- f i - i - i - i							Further information	
2. a) I/we c	onsider our curre	ent situation (of orders to be	2							
	[4]			I							
	good [1] satisfactory [2]]									
	bad [3]	•]					
Time spa	n of variable										
										-	
2000	2001	2002	2003	2004	2005	2006	2007	2008	2009		
2010	2011	2012	2013	2014	2015	2016	2017	2018	2019		
2010	2011	2012	2013	2014	2015	2016	2017	2018	2019		
2010	2011	2012	2013	2014	2015	2016	2017	2018	2019		
2010	2011	2012	2013	2014	2015	2016	2017	2018	2019		
2010	2011	2012	2013	2014	2015	2016	2017	2018	2019		
		2012			2015	2016	2017				6
2010 No.	2011	2012		2014 Label	2015	2016	2017	2018			Survey frequency
	Name	2012			2015	2016	2017	Survey per	iod		Survey frequency
		2012		Label future situatio	n: constructio		2017		iod		Survey frequency quarterly
No. 2.18)	Name	2012		Label	n: constructio		2017	Survey per	iod		

	Further information
2. b) During the next 6 months my/our expected situation of orders will be	
rather better [1]	

	rather better				1				
	about the san	ne [2]				_			
	rather worse	[3]							
						J			
Time snan	of variable								
inte span	of variable								
2000	2001	2002	2003	2004	2005	2006	2007	2008	2009
2010	2011	2012	2013	2014	2015	2016	2017	2018	2019

No.	Name	Label	Survey period	Survey frequency
2.19)	bookord	booked orders (in months)	since 2002	quarterly
Wording	g of question			
Tronulla				
			Further info	ormation
3. With the	e order backlog of 01/01/200X	X* and today's number of employees		
my/our of	ffice will be occupied for:			
•	•			
			*20XX deno	tes the year under review
			*20XX deno	tes the year under review

Time span of variable



3. Special questions

No.	Name			Label				Survey per	iod	Survey frequency
3.1)	empl			current numb	er of employe	es		since 2002	<u>.</u>	annual, 1st quarter
Mording	of question									
wording	, or question									
Committee										Further information
General inf	rormation									
Currently in	n my/our office th	ere are emplo	oyed (including	me as well as	partners and	freelancers):				
]		1 Person [1]							
	-		2-3 people [2]							
	-		4-5 people [3] 6-7 people [4]							
	-		8-10 people [5							
	-		11-15 people [
	-		16-20 people [21-50 people [
	-		more than 50							
Time spa	an of variable									
2000	2001	2002	2003	2004	2005	2006	2007	2008	2009	
2010	2011	2012	2013	2014	2015	2016	2017	2018	2019	

No.	Name	Label	Survey period	Survey frequency
3.2)	tecstaff	current number of technical employees	since 2002	annual, 1st quarter
,		······································	0	

General infor			1 Person 2-3 people 4-5 people 6-7 people 8-10 people 11-15 people 16-20 people 21-50 people		s partners and	freelancers):				Further information
Thereof are:			more than 50		25					
Time span	of variable									
2000	2001	2002	2003	2004	2005	2006	2007	2008	2009	
2010	2011	2012	2013	2014	2015	2016	2017	2018	2019	



No.	Name			Label				Survey per	iod	Survey frequency
3.3) Wording	comstaff of question			current numb	per of commer	cial employees	5	since 2002		annual, 1st quarter
General info Currently in Thereof are	my/our office th		1 Person 2-3 people 4-5 people 6-7 people 8-10 people 11-15 people 16-20 people 21-50 people more than 50	people		freelancers):				Further information
	n of variable									
2000	2001	2002	2003	2004	2005	2006	2007	2008	2009	
2010	2011	2012	2013	2014	2015	2016	2017	2018	2019	

No.	Name	Label	Survey period	Survey frequency
110.	T turne	Eusci		Survey nequency

3.4)	othstaff
3.4)	othstaff

16:20 people 16:20 people 21:50 people 21:50 people 21:50 people 21:50 people Thereof are:	General inforr Currently in m			1 Person 2-3 people 4-5 people 6-7 people 8-10 people	g me as well as	s partners and	freelancers):				Further information
				21-50 people more than 50) people						
2010 2011 2012 2013 2014 2015 2016 2017 2018 2019 2010 2011 2012 2013 2014 2015 2016 2017 2018 2019	2000	2001	2002	2003	2004	2005	2006	2007	2008	2009	
2010 2012 2013 2014 2015 2016 2017 2018 2019 1 1 1 1 1 1 1 1 1 1 1											
	2010	2011	2012	2012	2014	2015	2016	2017	2010	2010	
	2010	2011	2012	2013	2014	2015	2016	2017	2018	2019	



	Name			Label				Survey per	iod		Survey frequency
3.5)	pttime			current numb	per of part-tim	e employment	.s	since 2002	2		annual, 1st quarter
Wording	of question										
										Further information	
General info	ormation										
Of the total	employed peopl	e are									
		Part-tim	e employees								
		Part-tim	e employees								
Time spar			e employees								
	n of variable										
Time spar			e employees	2004	2005	2006	2007	2008	2009		
	n of variable			2004	2005	2006	2007	2008	2009		
	n of variable			2004	2005	2006	2007	2008	2009		
	n of variable			2004	2005	2006	2007	2008	2009		
2000	n of variable 2001	2002	2003								
2000	n of variable 2001	2002	2003								

Label Survey period Survey frequency No. Name rev since 2002 3.6) revenue from professional fees annual, 1st quarter (last year) Wording of question Further information General information The revvenues from professional fees of my/our office was: *20YY denotes the previous year In 20YY*

		_							
		less than 20.0	000 EUR [1]						
		20.000 EUR to	o 30.000 EUR [2]					
		30.000 EUR to	o 40.000 EUR [3]					
		40.000 EUR to	o 50.000 EUR [4]					
		50.000 EUR to	o 75.000 EUR [5]					
		75.000 EUR to	o 100.000 EUR	[6]					
		100.000 EUR	to 125.000 EU	R [7]					
		125.000 EUR	to 250.000 EU	R [8]					
		250.000 EUR	to 500.00 EUR	[9]					
		500.000 EUR	to 1 M EUR [10	D]					
		1 M EUR to 2	M EUR [11]						
		more than 2 I	M EUR [12]						
Time span			2002	2004	2005	2006	2007	2008	2000
2000	2001	2002	2003	2004	2005	2006	2007	2008	2009
2010	2011	2012	2012	2014	2015	2016	2017	2019	2010
2010	2011	2012	2013	2014	2015	2016	2017	2018	2019
2010	2011	2012	2013	2014	2015	2016	2017	2018	2019
2010	2011	2012	2013	2014	2015	2016	2017	2018	2019
2010	2011	2012	2013	2014	2015	2016	2017	2018	2019



	Name			Label				Survey per	iod		Survey frequency
3.7)	firmstrc			structure of tl	he firm			since 2002			annual, 1st quarter
Wording o	of question										
										Further information	
General infor	mation										
firm structure	e:										
		1									
		sole owner [1]									
		nartnershin, e	tc [2]								
		partnership, e	tc [2]								
		partnership, e	tc [2]								
Time coon			tc [2]								
Time span	of variable		tc [2]								
Time span 2000			tc [2] 2003	2004	2005	2006	2007	2008	2009		
	of variable			2004	2005	2006	2007	2008	2009		
	of variable			2004	2005	2006	2007	2008	2009		
	of variable			2004	2005	2006	2007	2008	2009		
	of variable			2004	2005	2006	2007	2008	2009 2019		
2000	of variable 2001	2002	2003								
2000	of variable 2001	2002	2003								

