

ifo Business Climate Index Rises

Munich, December 19, 2022 – Sentiment in the German economy has brightened considerably. The ifo Business Climate Index rose to 88.6 points in December, up from 86.4 points¹ in November. Companies assessed their current situation as better again. This comes on the heels of six consecutive falls in the indicator for the current situation. Expectations also improved noticeably. German business is entering the holiday season with a sense of hope.

In *manufacturing*, the index rose substantially. The business climate improved in almost all areas of manufacturing. The expectations indicator climbed particularly strongly. Companies were also more satisfied with their current business. Uncertainty reduced, while the order backlog declined.

In the *service sector*, the business climate improved markedly once again. This was due above all to dwindling pessimism concerning the coming six months. Service providers also assessed their current business situation as better.

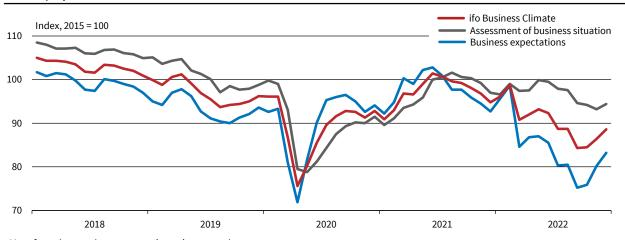
In *trade*, the index rose to its highest level since June. Businesses assessed their current situation as mildly positive for the first time since August. While the outlook is still pessimistic, it is less so than in November.

In *construction*, the business climate worsened slightly. Businesses were a little less satisfied with their current situation. Expectations brightened marginally, but remained very pessimistic.

Clemens Fuest President of the ifo Institute

ifo Business Climate Germanya

Seasonally adjusted



^a Manufacturing, service sector, trade, and construction. Source: ifo Business Survey, December 2022.

© ifo Institute

ifo Business Climate Germany (Index, 2015 = 100, seasonally adjusted)

Month/year	12/21	01/22	02/22	03/22	04/22	05/22	06/22	07/22	08/22	09/22	10/22	11/22	12/22
Climate	94.8	96.1	98.8	90.8	92.0	93.2	92.3	88.7	88.7	84.3	84.5	86.4	88.6
Situation	97.0	96.6	99.0	97.4	97.5	99.9	99.5	97.9	97.6	94.6	94.2	93.2	94.4
Expectations	92.7	95.6	98.6	84.6	86.8	87.0	85.5	80.3	80.5	75.2	75.9	80.2	83.2

Source: ifo Business Survey, December 2022

© ifo Institute

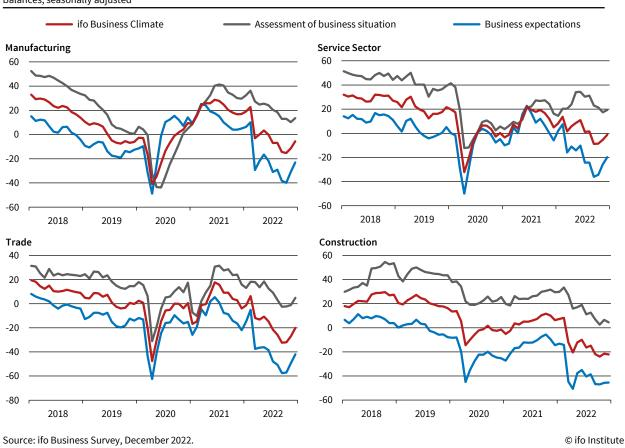
For long time-series in Excel format, please see https://www.ifo.de/en/umfragen/time-series.

¹ Seasonally adjusted



ifo Business Climate, Business Situation, and Expectations by Sector

Balances, seasonally adjusted



ifo Business Climate Germany by Sector (Balances, seasonally adjusted)

Month/year	12/21	01/22	02/22	03/22	04/22	05/22	06/22	07/22	08/22	09/22	10/22	11/22	12/22
Germany	7.3	10.1	16.0	-1.5	1.2	3.8	1.7	-6.2	-6.2	-15.6	-15.2	-11.0	-6.3
Manufacturing	17.0	19.0	22.8	-3.0	0.0	3.4	0.1	-7.0	-6.8	-14.4	-15.3	-11.5	-5.6
Service sector	4.9	8.2	13.7	1.5	5.8	8.6	10.9	1.2	1.6	-8.8	-8.5	-5.3	-1.2
Trade	-3.9	-1.3	6.3	-11.8	-13.1	-10.7	-14.7	-21.6	-25.8	-32.3	-31.9	-26.9	-20.0
Construction	6.3	7.3	8.2	-12.1	-20.5	-12.2	-10.0	-16.4	-14.8	-21.9	-23.9	-21.5	-22.2

Source: ifo Business Survey, December 2022.

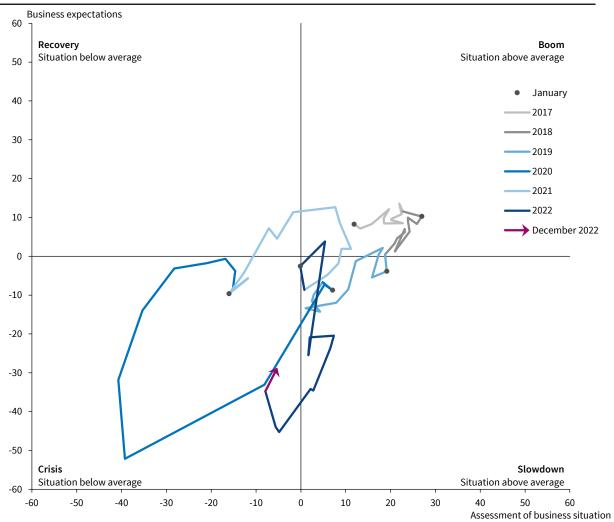
© ifo Institute

The ifo Business Climate is based on approx. 9,000 monthly responses from businesses in manufacturing, the service sector, trade, and construction. Companies are asked to give their assessments of the **current business situation** and their **expectations** for the next six months. They can describe their situation as "good," "satisfactory," or "poor" and their business expectations for the next six months as "more favorable," "unchanged," or "less favorable." The **balance value** of the current business situation is the difference in the percentage shares of the responses "good" and "poor"; the balance value of expectations is the difference in the percentage shares of the responses "more favorable" and "less favorable." The **business climate** is a transformed mean of the balances of the business situation and the expectations. To calculate the **index values**, the transformed balances are all normalized to the average for the year 2015.



ifo Business Cycle Clock Germany^a

Balances adjusted for mean value, seasonally adjusted



^a Manufacturing, service sector, trade, and construction. Source: ifo Business Survey, December 2022.

© ifo Institute

The ifo Business Cycle Clock shows the cyclical relationship between the current business situation and business expectations in a four-quadrant diagram. In this diagram, economic activity – shown on a graph plotting the current situation against expectations – passes through quadrants labeled with the different phases of activity, namely recovery, boom, slowdown, and crisis; provided that the expectations indicator sufficiently precedes the current business situation indicator. If survey participants' assessments of the current business situation and their business expectations are both below average on balance, economic activity is plotted in the "crisis" quadrant. If the expectations indicator is above average (with an improving but below average business situation on balance), economic activity moves to the "recovery" quadrant. If the business situation and expectations are both above average on balance, economic activity appears in the "boom" quadrant. If, however, the expectations indicator falls below average (with a deteriorating but above average business situation on balance), economic activity slips into the "slowdown" quadrant.



ifo Business Uncertainty Germany^a

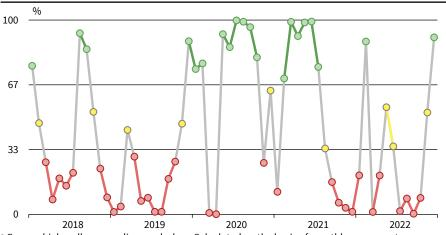
Original values



The ifo Business Uncertainty measures how difficult it is for managers to predict the development of their company's business situation over the next six months. The measure is calculated based on the weighted fractions of companies that fall into the answer options "easy," "fairly easy," "fairly difficult," and "difficult" of a corresponding question in the ifo Business Survey. To this end, the answer categories are mapped onto a numerical scale with equally spaced intervals. Theoretically, the ifo Business Uncertainty can range from 0 to 100. Higher values indicate higher uncertainty: the future business situation is more difficult to predict.

ifo Business Cycle Traffic Lights Germany

Monthly probability for economic expansion^a



^a Green = high, yellow = medium, red = low. Calculated on the basis of monthly movements in the ifo Business Climate Index Germany.

Source: ifo Business Survey, December 2022.

Monthly movements in the ifo Business Climate Index Germany can be translated into probabilities for the two cyclical regimes expansion and contraction using a Markov switching model. The ifo Business Cycle Traffic Lights show the monthly regime probabilities for the expansion phase. Probabilities exceeding the 66 percent mark signal an economic expansion (green lights); probabilities under the 33 percent mark signal a contraction (red lights); probabilities in the range in between those two marks signal indifference (yellow lights). This indifference can be interpreted as a buffer zone between the regimes expansion and contraction, in which particularly great uncertainty exists about the state of the economy.